



Munich Personal RePEc Archive

Modern currency exchange rate behaviour and proposed trend-like forecasting model

Tweneboah Senzu, Emmanuel

Monarch Business School, Switzerland, University of Makeni, Sierra Leone, Frederic Bastiat Institute Africa

1 May 2020

Online at <https://mpra.ub.uni-muenchen.de/110312/>
MPRA Paper No. 110312, posted 02 Nov 2021 00:11 UTC

MODERN CURRENCY EXCHANGE RATE BEHAVIOUR AND PROPOSED TREND-LIKE FORECASTING MODEL

Emmanuel TWENEBOAH SENZU, Ph.D.
Professor of Economics & Finance
University of Makeni, Sierra Leone
Monarch Business School, Switzerland
Frederic Bastiat Institute Africa
Tsenzu@fbiresearchedu.org

ABSTRACT

The study examined high volatile assets, specifically the currency exchange rate of the open financial market. Takes into consideration the five most traded paired currencies of the global financial market. And observed, generally, the dataset of the unit currency exchange rate exhibits homoscedastic qualities, making its dataset appropriate in the modelling adoption of auto-regression integrated moving average, as a reliable forecasting method for future pricing of the volatile assets. However, the current model prediction does address only the magnitude of asset price, ignoring its direction vector, which is the paramount interest and challenge of modern forecasters. Hence, the paper strives to solve such weaknesses of the model by introducing a momentum model as a complementary tool to the ARIMA model, to determine not only the price magnitude but the vector direction of volatile asset pricing, relative to the market, dependent on its lagged values.

Keywords: Forecast, Momentum-model, Exchange rate, Homoscedacity, ARIMA, GARCH, Hard-currency

JEL Code: G02, G11, G12, G13, G15, G17

CONTENT

A. Background of the trade of currencies exchange.....	03
B. Literature review.....	05
C. Theory and Empirical analysis.....	07
C1. Structural homoscedasticity test of dataset.....	08
C2. Stationarity test result.....	17
C3. The vulnerability of existing mathematical tool for currency exchange rate forecast.....	22
D. Theoretical proposed momentum forecasting model for high volatile asset.....	25
E. Findings, conclusion and recommendation.....	29
F. Reference.....	30
G. Appendix.....	33-487

FIGURES & TABLES

Table 1. Homogeneity test of (USD/JPY) exchange rate data.....	09
Table 2. Pettitt's test (USD/JPY).....	09
Figure 1. Graphic of USD/JPY pettitt's test.....	10
Table 3. SNH test (USD/JPY).....	10
Table 4. Summary of Probability test of (USD/JPY).....	10
Table 5. Homogeneity test of (GBP/USD) exchange rate data.....	10
Figure 2. Graphic of (GBP/USD) pettitt's test.....	11
Table 6. SNH Test (GBP/USD).....	12
Table 7. Homogeneity test of (EUR/USD) exchange rate data.....	13
Figure 3. Graphic of (EUR/USD) pettit's test.....	13
Figure 4. SNH test (EUR/USD).....	13
Table 8. Homogeneity test of (USD/CHF) exchange rate data.....	14
Figure 5. Graphic of (USD/CHF) pettitt's test.....	14
Table 9. SNH test (USD/CHF).....	15
Table 10. Homogeneity test of (AUD/USD) pettitt's test.....	15
Figure 6. Graphic of (AUD/USD) pettitt's test.....	16
Table 11. SNH test (AUD/USD).....	16
Table 12. DF-test for (USD/JPY).....	17
Figure 7. Graphic of first difference test (USD/JPY).....	17
Table.13 DF-test for (GBP/USD).....	18
Figure 8. Graphic of first difference test (GBP/USD).....	18
Table 14. DF-test for (EUR/USD).....	19
Figure 9. Graphic of first difference test (EUR/USD).....	19
Table 15. DF-test for (USD/CHF).....	20
Figure 10. Graphic of first difference test (USD/CHF).....	20
Table 16. DF-test for (AUD/USD).....	21
Figure 11. Graphic of first difference test (AUD/USD).....	21
Figure 12. Proposed momentum model indicator.....	26

A. BACKGROUND OF THE TRADE OF CURRENCIES EXCHANGE

Currency trading and exchange have been a practice since ancient times. With evidence of coinage exchange in ancient Egypt as early as 259 BC, in accordance to the study of Von Reden (2017). In the period of 1899 to 1913, the less desire for Gold coinage circulation and its instant availability for trade comparable to paper currency as an alternative option gave birth to the modern style of the forex market. De Roover (1948) argued, during the 15th Century, the Medici family opened Banks in foreign locations to facilitate trade and exchange currencies on behalf of textile merchants. These Banks relied on banknotes and different types of securities without a dominant currency. As Atkin (2005) exposed, at the end of 1913 nearly half of the world's foreign exchange was conducted in pound sterling and operated by two foreign exchange brokers in London, with the most active trading centers being Paris, New York, and Berlin. By 1928 foreign exchange trading became an integral part of the financial system. At the end of the middle ages, currencies began being traded through the first network of International Banks. Fast forward to the 17th and 18th Century, Atkin (2005) submitted that Amsterdam City was actively managing a forex market with exchange taking place between the agents from England and Holland. In 1944, when the first Bretton Woods accord was signed, it allowed different forms of currencies into the basket of exchange and allowed to fluctuate within a range of +/- 1% at par with each other, as put forward by Copeland (2008). But then all currencies existing were pegged to the US-dollar due to its high gold standard status better than any other country after the Second World War.

However, modern currency trading started taking-up on shape in the 19th Century. It around this time a USA based firm Alexander Brown & Sons became a leading currency trader in the 1950s. Then, afterward new businesses began to engage in the business of foreign exchange trading around the 1980s, which is purely believed to have been influenced by the Gold Standard monetary system created in the 1970s with the US dollar. However, the latter unanticipated inefficiencies of the accord of the dollar value, struggling to stabilize with time due to the lending, and spending of US-government, the joint float of Europe brought the forex market to a closure for a year from 1972 to March 1973. When the closure was re-opened, it gave birth to another modern form of the forex market, this time involving the State in its management with relatively free market conditions. Geisst (2009) observed, in the 1980s the dollar exchange price began to appreciate against other major currencies due to the vibrancy performance of the US

economy, which resulted in high debt to the developing nations, and to resolve such deficiency led to the plaza accord. While the Maastricht treaty of 1992 led to the European Union and Euro-currency to give the European Banks and businesses in the EU zone a distinct edge in the global economy.

Until the mid-1990s the currency trading market was slow. To get an accurate price, it will require you an army of brokers and traders. In the late 1990s brought the internet and advances in communication that changed everything, ushering us into the current sophisticated currency trading market, which allows Bankers to easily create the platforms, which led to a market that trades in high liquidity. And observed to be the largest financial market in the world, followed by the credit market.

Starting from the 1970s, a greater portion of the transactions of the exchange market has migrated to electronic trading platforms. Which include electronic communication networks, trading systems like retail forex platform, single-dealer platform, stock market data system, and others.

However, the fundamental study focus of this paper is the behaviour of the modern currency exchange rate dynamics. Appreciating the fact that in the Securities and Exchange market, there are other divisional markets like the stocks, bond, and commodity market, which has attracted sufficient scientific study around their operating performance. However, the researcher contends that the growing sophistication of the exchange market due to the agencies performance experience and investors complex emotional appetite to the trading floors requires modern study into the currency trading market, which is noted to have the highest trading volume yet with a decline in terms of the efficiency of its technical tools for forecasting.

Currencies are traded in pairs in their market and therefore hold no absolute value but rather determines its relative value per the market. In April 2019, the Bank of International Settlements submitted a report of its triennial central bank survey of foreign exchange and the OTC derivatives markets, concluding that \$108 billion comes from currency swaps a day, \$1 trillion in outright forwards, \$2 trillion in spot transactions, \$3.2 trillion in foreign exchange swaps and \$294 billion in options and other product. Given a total of \$6.6 trillion currency trading per day.

B. LITERATURE REVIEW

In the forex market, there are two types of currencies for trade. Which the classification is established based on the characteristics of the relative value of the currency at the open market with time. These are hard and soft currencies. Chen (2019) defined hard currency as money issued by a nation and seen as politically and economically stable. And outlined major outstanding hard currencies as US-dollar, British Pound, Swiss Franc, Canadian dollar, Australian dollar, and New Zealand dollar. (MBN, 2020) did define soft currency as money with ultra-sensitive to internal and external harmful events and often fluctuates sharply. And sometimes termed as weak currency. It is easier for any trader to forecast the relative price direction and value in a relationship pair between a hard and a soft currency in both short and long term but not that easy to analyze and forecast pairs of the same group of hard currency or soft currency within a certain time range. Venturing into the forex exchange business is a lucrative business to only those who have the competence and the ability to forecast the price direction of the exchange rate of currencies to the future with a high degree of certainty, in other to take advantage of price differencing betting. The desire of modern investors to understand how currencies pairing, behaves on modern sophisticated platforms in terms of the exchange rate of yesterday relating to today is supreme in the forecasting profession. And the mathematical tools required as a method to forecast the price changes accurately into the future became a new theoretical school termed as Technical Analysis.

Schulmeister (2005) submitted technical analysis is widely used in the currency market. And argued from his market survey that 90% of market participants in the forex trading industry base their trading forecast in technical analysis. He further stated between 30-40% of trading professionals use technical analysis as their most trading technique. The next critical concern was to examine whether following a set of trading rules, meaning the use of indicators could be profitable to the trader? As a result, different researchers have conducted investigative studies in this area. (Sweeny, 1986: Schulmeister, 1988: Levich & Thomas, 1993: Menkhoff & Schlumberger, 1995: Neely, Weller & Dittmar, 1997: Curcio et.al, 1997: Gencay & Stengos, 1998: Chang & Osler, 1999: Ohlsen, 2004). The findings from all these works of literature came to a single conclusion that to have a technical trading system as a set of rules for the market is profitable but mostly on a sample-based, on daily exchange rates.

Some of the researchers like (Marsh, 2000: LeBaron, 2002: Ohlson, 2004) did further put forward that the profitability of trading rules has declined over time.

(Dempster and Jones, 2002) concluded from their studies that the performance of technical currency trading based on intraday data was very profitable. However, Curcio et.al, 1997 and Neely & Weller, 2003 suggested a contrarily view against Dempster and Jones's studies. Even though some of the studies points in the direction of profitability in reliance on technical analysis is in decline, Schulmeister (2005) posits that the trading professionals' adoption to technical analysis has grown over the years. This puzzle was addressed by (Cheung et.al, 2004: Cheung & Wong, 2000: Gehrig & Menkhoff, 2005) that professional dealers and fund managers do not blindly follow technical models but use the technical models to identify market signals together with other information like news of the market as the fundamental analysis to improve their overall trading performance. Schulmeister (2005) further gave an insight into how traders might use technical analysis less mechanically by sorting out the reason why some of the previous studies concluded technical analysis yielded profitable outcomes, yet other studies held a contrary view. He conducted an experiment on the profitability of 1024 moving average and momentum models used for market forecast. Basing the study on the daily exchange rate in the single most active foreign exchange market the DM/\$ market between 1973 and 1999. Then an out-of-Sample test of the performance of all the 1024 models between 2000 and 2004 (Euro/USD) was conducted as a complementary study. These were his findings (Schulmeister, 2005, p.2);

- i. Each of these models [would have been] [*sic*] profitable over the entire sample period. 91.7% of the models [would have] [*sic*] remained profitable out-of-sample tests between 2000 and 2004.
- ii. The number of profitable trades is lower than the number of unprofitable trades.
- iii. The average return per day during profitable positions is smaller than the average loss per day during unprofitable positions.
- iv. Profitable positions last 3 to 5 times longer than unprofitable positions. Hence, the overall profitability of technical currency trading is exclusively due to the exploitation of persistent exchange rate trends

- v. The 25 best performing models in each [of the] in-sample period examined were profitable, [and] also out-of-sample in most cases.
- vi. The profitability of technical trading has been significantly lower since the late 1980s as compared to the first 15 years of the floating rate period.

And further observed, the distribution of the exchange rates dataset of the United currency trading, satisfy these properties as a type of statistical distribution

1. The media is negative
2. The Standard deviation is several times higher than the mean
3. The distribution is skewed to the right side and leptokurtic.

And concluded the best performing models produce an annual return of roughly 12% and the worst models roughly 4%.

C. THEORY AND EMPIRICAL ANALYSIS

Since 1985 up to date, there is an estimated amount of 1,500 mainstream models in the technical analytical community for varied assets forecasting, which are collectively termed as indicators. However, the various approach to forecasting of price changes in asset relative to the market highly depends in the use of the Moving Average (MA) models (trend indicators) and Momentum models (oscillating indicators). Yet it is observed, as year's passes by the efficiency and effectiveness of the models as a forecasting tool has declined, which is a suggestive reason for market advancement and the sophistication of investors' actions in the market. As Schulmeister, 2005 posts, there is still a higher desire in the use of the models by professionals in the trading community but does so not mechanically rather on cautionary measures. As a result, the effort of the researcher is to propose a new efficient model as a tool for the forecasting field of study in the currency exchange market precisely, taken cognizant to the complexity of the modern trading market and the sophistication of current price trend dynamics. Addressing the weakness of some of the old models to generate a new theoretical model highly effective in the modern currency market forecast to reduce the burden of model 'mining' among professionals in their choice of searching for their desired model that will meet their 'taste' of risk absorption threshold in the market, with a corresponding investment return. In the school of forecasting,

both the classical academicians and the competent investment professionals accept that all efficient forecasting models depend on their past dataset analysis to guide future prediction.

However, the difference observed among this two classified group into investment Banking study and practice is, the academic community focus in the study of the past behaviour of underlying assets relative to its market to conduct the forecast analysis, while the Investment professionals in vice versa focus in the general market behaviour relative to the underlying assets to make a probable future prediction of the asset. The different types of approaches produce a slight difference in the outcome result as well as accuracies of the prediction of both short and long term forecast. Which the researcher will consider both experimental conditions to submit a proposed model equation for currency exchange rate forecast.

In other to avoid a complex iteration in data analysis and graphical exposition, the study will limit it sample on hard currency pairing, using the US-dollar either as a base or quoted currency as listed below;

I. USD/JPY II. GBP/USD III. EUR/USD IV. USD/CHF V. USD/AUD

C1. Structural homoscedasticity test of dataset

The researcher began the empirical analysis by conducting a structural homogeneity test for the five labelled variable dataset starting from 1st April 1971 to 31st December 2019, a period of 48 years of exchange rate of daily dataset records to take into consideration, if there is data breaks or the entire data set is heteroscedastic to theoretically guide the forecasting model tool development, for the currencies exchange rate trading dynamics among the hard currency group, outlined as follows JPY/USD; GBP/USD; EUR/USD; AUD/USD; USD/CHF. However, it must be noted some of the Currencies like the CHF and AUD join the foreign exchange market around 1991, with the EUR currency actively participating in the market in 1999, which defines how the researcher collected the data of the aforementioned currency pairing with the USD in respect to their inception date to the targeted date of study as 2019. The researcher is of the view that, the quality application of the proposed theoretical model, for this paper, used as an indicative tool for the currency forecast, could effectively apply to the trading relation dynamics among soft-currency groups as well. And believe the proposition, could also be a guide towards a common currency development program among the countries with fragile economies on the continent of Africa. For instance the case-study of Eco-currency of the ECOWAS zone of Africa.

The following are the experimental outcome of the homogeneity test:

All the five underlying assets of hard-currency pairing were subjected to the following tests as different confirmation approach to time series homogeneity test of variance.

The first test was Pettitt's test, is a nonparametric test, which uses the rank-based Mann-Whitney test to identify, where there is a data break-out of homogeneity or there is a shift between two part of the time series as a means to accept or reject the null hypothesis that the data is purely homogeneous.

The Second test of confirmation is Standard Normal Homogeneity Test (SNH), is a test to measure a series of ratios of the observational data and compare to an average in a form of standardization. Therefore, if some of the obtained ratios fail to conform to the standardize distribution then the homogeneity test has failed. Which is observed as a good test to detect breaks more easily at the beginning and the end of the data set.

The third test was the Buishand's test (1982), this test examines whether the variables are following one or more distribution that has the same mean. As soon as there is a change of mean then the homogeneity of the test will fail. This type of test is observed to be sensitive to detect breaks of dataset more easily in the middle of the series.

Table.1

I. Homogeneity Test of USD/JPY Exchange rate data

Summary statistics:							
Variable	Observations	Obs. with missing data	Obs. without missing data	Minimum	Maximum	Mean	Std. deviation
USD/JPY	12442	0	12442	75.720	358.440	158.607	72.286

Table.2

Pettitt's test (USD/JPY):	
K	37690421.000
t	2/8/1993
p-value (Two-tailed)	< 0.0001
alpha	0.05
The p-value has been computed using 10000 Monte Carlo simulations. Time elapsed: 51 s.	
99% confidence interval on the p-value: [0.000, 0.000]	

Fig.1

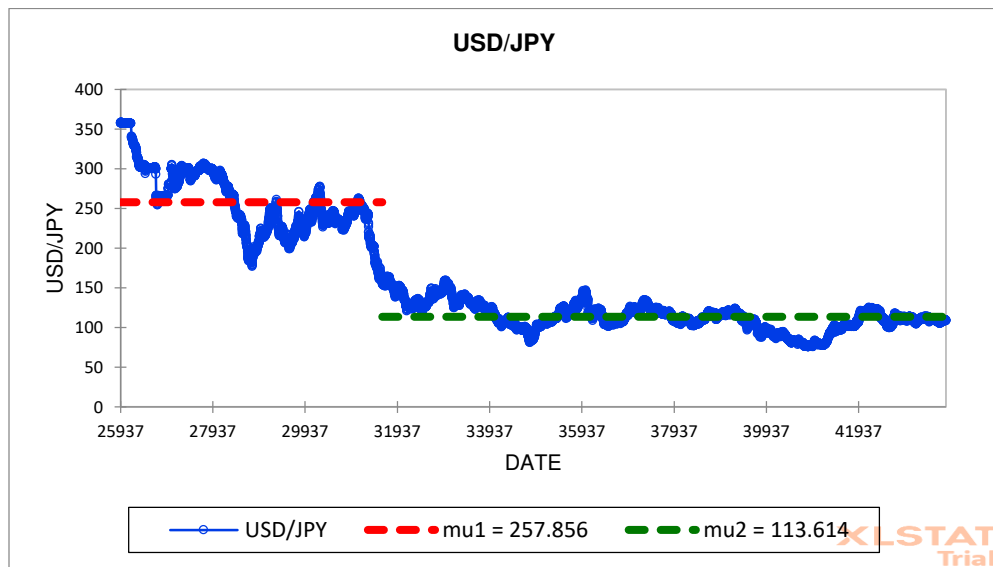


Table 3.

<i>R</i>	5328.849
<i>p</i> -value (Two-tailed)	< 0.0001
<i>alpha</i>	0.05
The <i>p</i> -value has been computed using 10000 Monte Carlo simulations. Time elapsed: 120s.	
99% confidence interval on the <i>p</i> -value:	
] 0.000,	0.000 [

Table.4

SUMMARY:

	Pettitt	SNHT test	Buishand
USD/JPY	<0.0001	<0.0001	<0.0001

The outcome of the various test suggests that the dataset of USD/JPY does not meet pure homogeneity conditions and requires the data to be treated to meet the homoscedasticity requirement for the modelling.

Table.5

II. Homogeneity Test of GBP/USD Exchange rate data

Summary statistics:

Variable	Observations	Obs. with missing data	Obs. without missing data	Minimum	Maximum	Mean	Std. deviation
GBP/USD	12448	0	12448	1.050	2.640	1.719	0.321
Pettitt's test (GBP/USD):							
K	25172614.000						
t	11/12/1982						
p-value (Two-tailed)	< 0.0001						
alpha	0.05						
The p-value has been computed using 10000 Monte Carlo simulations. Time elapsed: 51 s.							
99% confidence interval on the p-value:							
] 0.000,	0.000 [

Fig.2

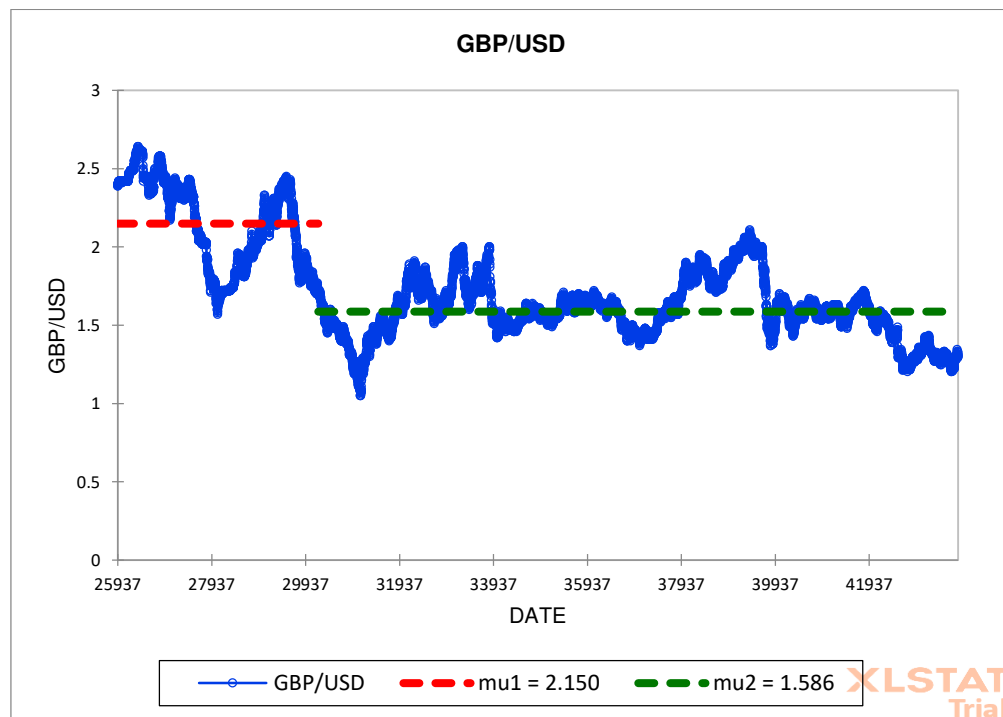


Table.6

R	3927.371
p-value (Two-tailed)	< 0.0001
alpha	0.05
The p-value has been computed using 10000 Monte Carlo simulations. Time elapsed: 124s.	
99% confidence interval on the p-value:	
] 0.000,	0.000 [
Summary:	
	Pettitt SNHT test Buishand
GBP/USD	<0.0001 <0.0001 <0.0001

The conclusion of the GBP/USD dataset suggests a lack of homogeneous distribution within the dataset, hence dataset required to be treated to meet the requirement of homoscedasticity for the modeling purpose.

Table.7

III. Homogeneity Test of EUR/USD Exchange rate data

Summary statistics:							
Variable	Observations	Obs. with missing data	Obs. without missing data	Minimum	Maximum	Mean	Std. deviation
EUR/USD	5455	0	5455	0.827	1.599	1.201	0.164
Pettitt's test (EUR/USD):							
K	4824691.000						
t	12/1/2003						
p-value (Two-tailed)	< 0.0001						
alpha	0.05						
The p-value has been computed using 10000 Monte Carlo simulations. Time elapsed: 23s.							
99% confidence interval on the p-value:							
] 0.000,	0.000 [

Fig.3

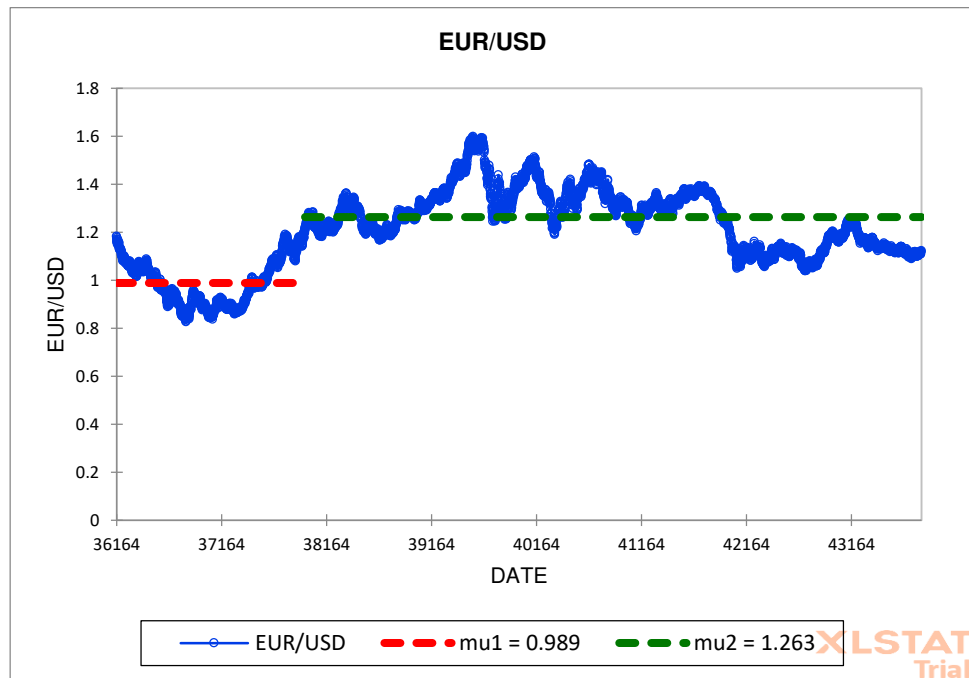


Table.8

R	2210.851
p-value (Two-tailed)	< 0.0001
alpha	0.05
The p-value has been computed using 10000 Monte Carlo simulations. Time elapsed: 53s.	
99% confidence interval on the p-value:	
] 0.000,	0.000 [
Summary:	
	Pettitt SNHT test Buishand
EUR/USD	<0.0001 <0.0001 <0.0001

The conclusion of the EUR/USD dataset suggests of lack of homogeneous distribution within the dataset, hence the dataset required to be treated to meet the requirement of homoscedasticity for the modeling purpose.

Table .9

IV. Homogeneity Test of USD/CHF Exchange rate data

Summary statistics:							
Variable	Observations	Obs. with missing data	Obs. without missing data	Minimum	Maximum	Mean	Std. deviation
USD/CHF	7473	0	7473	0.723	1.820	1.219	0.244
Pettitt's test (USD/CHF):							
K	13674553.000						
t	7/9/2007						
p-value (Two-tailed)	< 0.0001						
alpha	0.05						
The p-value has been computed using 10000 Monte Carlo simulations. Time elapsed: 30s.							
99% confidence interval on the p-value:							
] 0.000, 0.000 [

Fig. 4

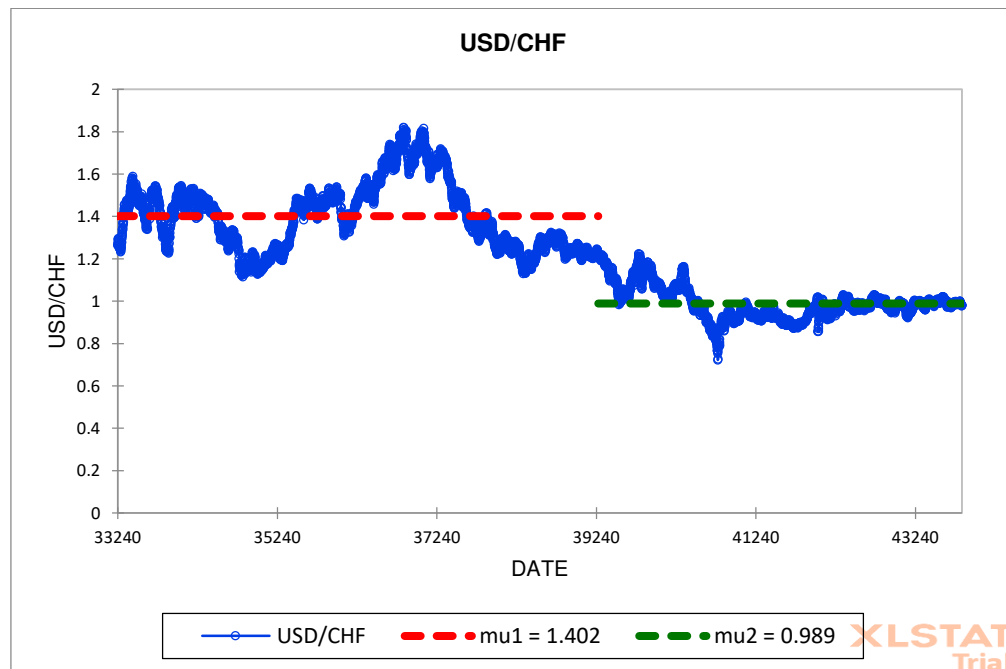


Table.10

R		3125.823					
<i>p</i> -value (Two-tailed)	< 0.0001						
alpha	0.05						
The <i>p</i> -value has been computed using 10000 Monte Carlo simulations. Time elapsed: 71 s.							
99% confidence interval on the <i>p</i> -value:							
] 0.000,	0.000 [
Summary:							
	Pettitt	SNHT test	Buishand				
USD/CHF	<0.0001	<0.0001	<0.0001				

The conclusion of the USD/CHF dataset suggests of lack of homogeneous distribution within the data, hence the dataset required to be treated to meet the requirement of homoscedasticity for the modeling purpose.

Table 11.

V. Homogeneity Test of AUD/USD Exchange rate data

Summary statistics:

Variable	Observations	Obs. with missing data	Obs. without missing data	Minimum	Maximum	Mean	Std. deviation
AUD/USD	7479	0	7479	0.479	1.102	0.760	0.129
Pettitt's test (AUD/USD):							
K	9510085.000						
t	11/2/2004						
<i>p</i> -value (Two-tailed)	< 0.0001						
alpha	0.05						
The <i>p</i> -value has been computed using 10000 Monte Carlo simulations. Time elapsed: 30s.							
99% confidence interval on the <i>p</i> -value:							
] 0.000,	0.000 [

Fig.5

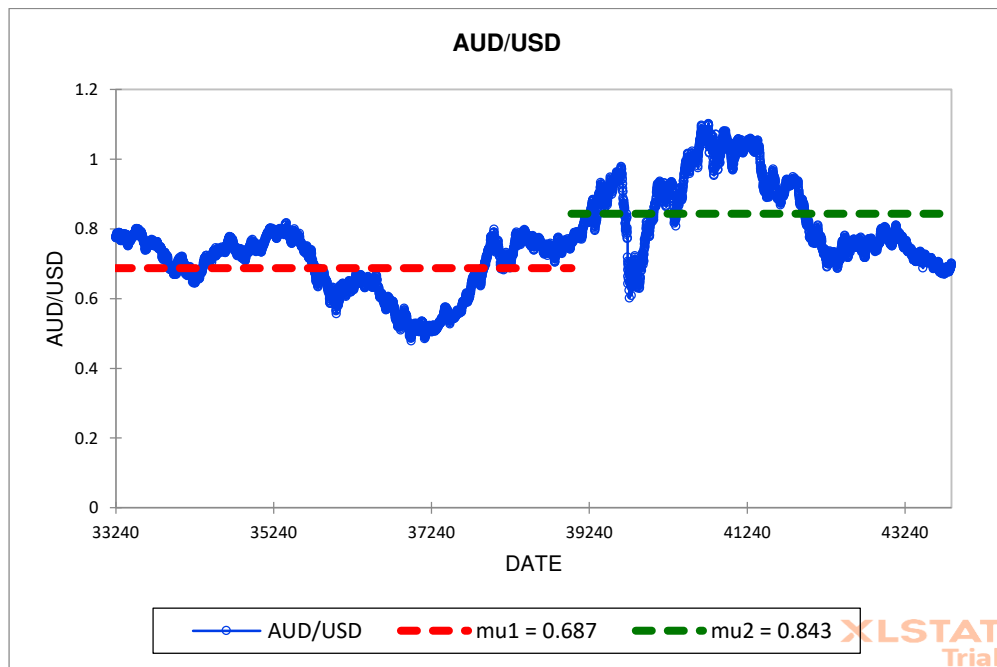


Table.12

R 2491.018							
<i>p</i> -value (Two-tailed)	< 0.0001						
<i>alpha</i>	0.05						
The <i>p</i> -value has been computed using 10000 Monte Carlo simulations. Time elapsed: 71 s.							
99% confidence interval on the <i>p</i> -value:							
] 0.000,	0.000 [
Summary:							
	Pettitt	SNHT test	Buishand				
AUD/USD	<0.0001	<0.0001	<0.0001				

The conclusion of the AUD/USD dataset suggests of lack of homogeneous distribution within the data, hence the dataset required to be treated to meet the requirement of homoscedasticity for the modeling purpose.

C2. Stationarity Test Result

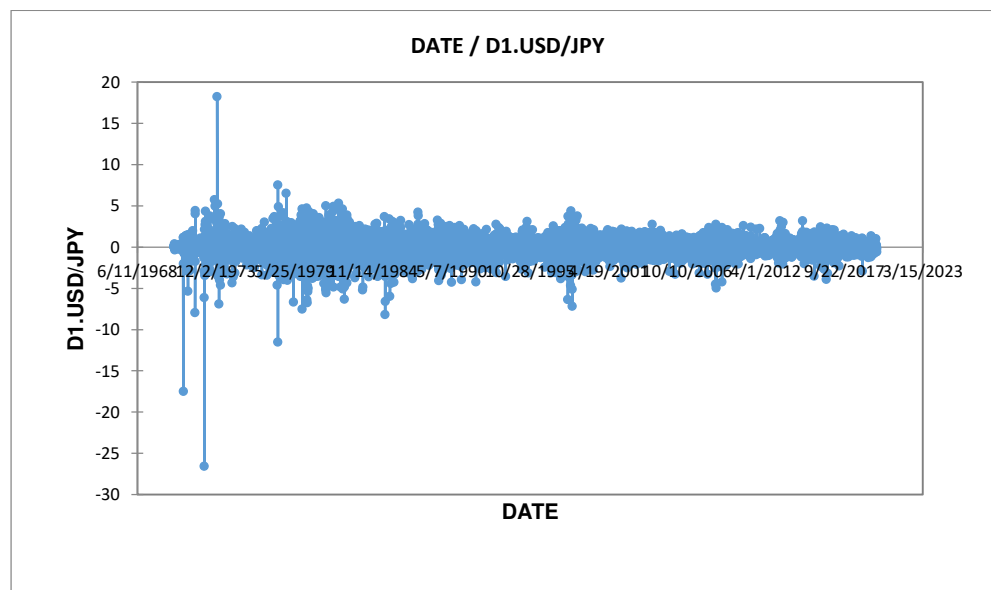
In order to achieve the homogeneity invariance of the dataset and obtain a constant mean, it required a method to iron-out the unit root from the dataset. Hence, the first differential ($\frac{\delta y}{\delta x}$) was applied to obtain stationarity of the dataset. To confirm the stationarity of the dataset, the Dickey-fuller test was run in the method accordance to Dickey & Fuller (1979). The findings and the graphical display is outlined below.

Table .13

I. DF-Test for USD/JPY Result

Summary statistics:							
Variable	Observations	Obs. with missing data	Obs. without missing data	Minimum	Maximum	Mean	Std. deviation
D1.USD/JPY	12442	0	12442	-26.590	18.210	-0.020	1.008
Dickey-Fuller test (ADF(stationary)) / k: 23 / D1.USD/JPY:							
Tau (Observed value)	-20.925						
Tau (Critical value)	-3.378						
p-value (one-tailed)	< 0.0001						
alpha	0.05						

Fig.6



Strong evidence that the USD/JPY dataset has been stationarized when the P-value of the DF-test is less than the critical level alpha (0.05). Including the graph display at the first differential.

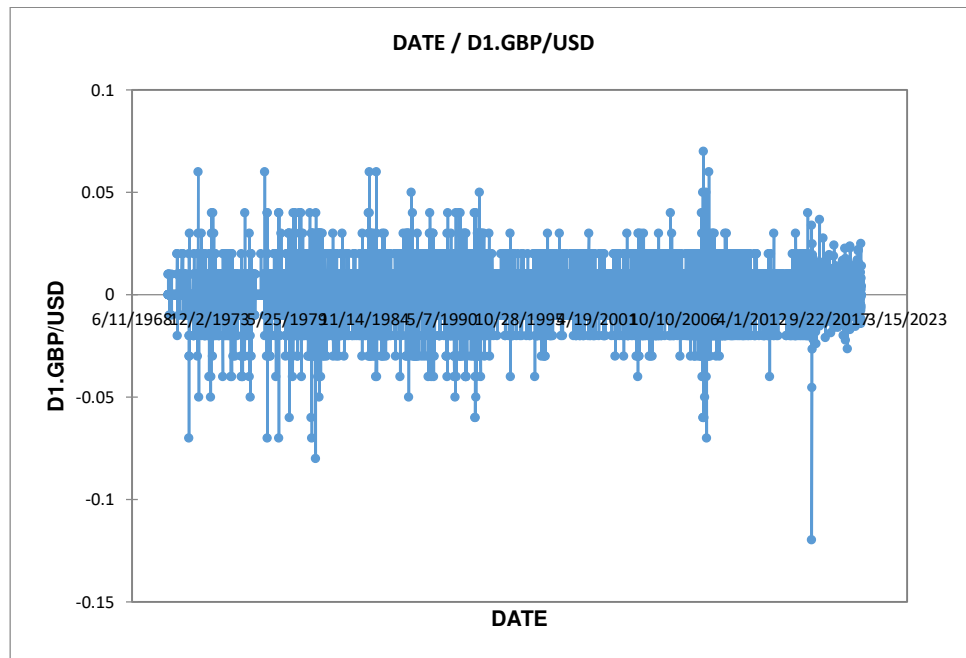
Table.14

II. DF-Test for GBP/USD Result

Summary statistics:

Variable	Observations	Obs. with missing data	Obs. without missing data	Minimum	Maximum	Mean	Std. deviation
D1.GBP/USD	12448	0	12448	-0.120	0.070	0.000	0.011
Dickey-Fuller test (ADF(stationary) / k: 23 / D1.GBP/USD):							
Tau (Observed value)	-21.634						
Tau (Critical value)	-3.378						
p-value (one-tailed)	< 0.0001						
alpha	0.05						

Fig.7



Strong evidence that the GBP/USD dataset has been stationarized when the P-value of the DF-test is less than the significant level alpha (0.05). Including the graph display at the first differential.

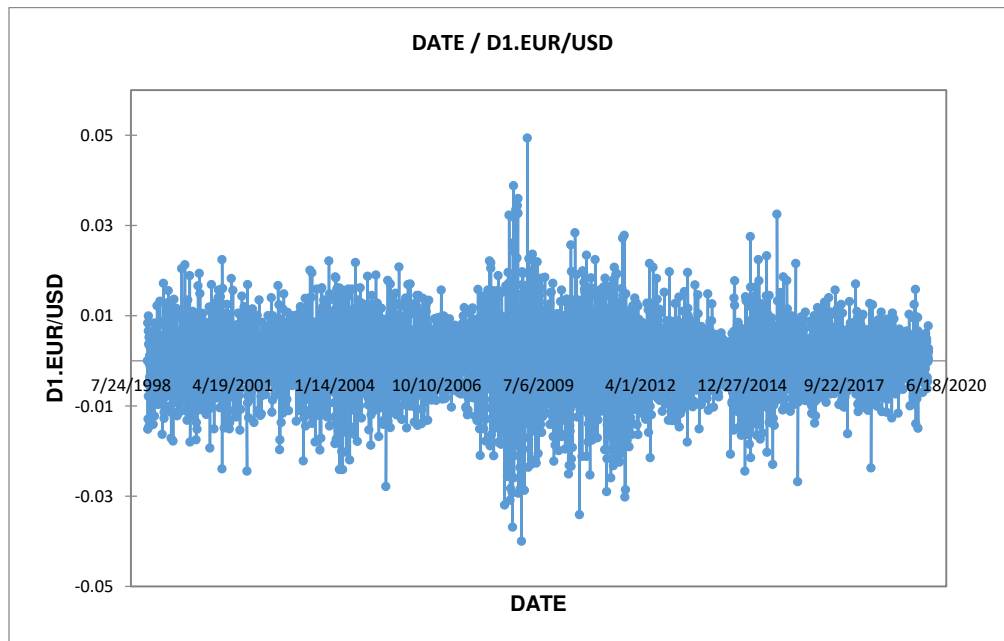
Table.15

III. DF-Test for EUR/USD Result

Summary statistics:

Variable	Observations	Obs. with missing data	Obs. without missing data	Minimum	Maximum	Mean	Std. deviation
D1.EUR/USD	5455	0	5455	-0.040	0.049	0.000	0.007
Dickey-Fuller test (ADF(stationary) / k: 17 / D1.EUR/USD):							
Tau (Observed value)	-16.901						
Tau (Critical value)	-3.390						
p-value (one-tailed)	< 0.0001						
alpha	0.05						

Fig.8



Strong evidence that the EUR/USD dataset has been stationarized when the P-value of the DF-test is less than the significant level alpha (0.05). Including the graph display at the first differential.

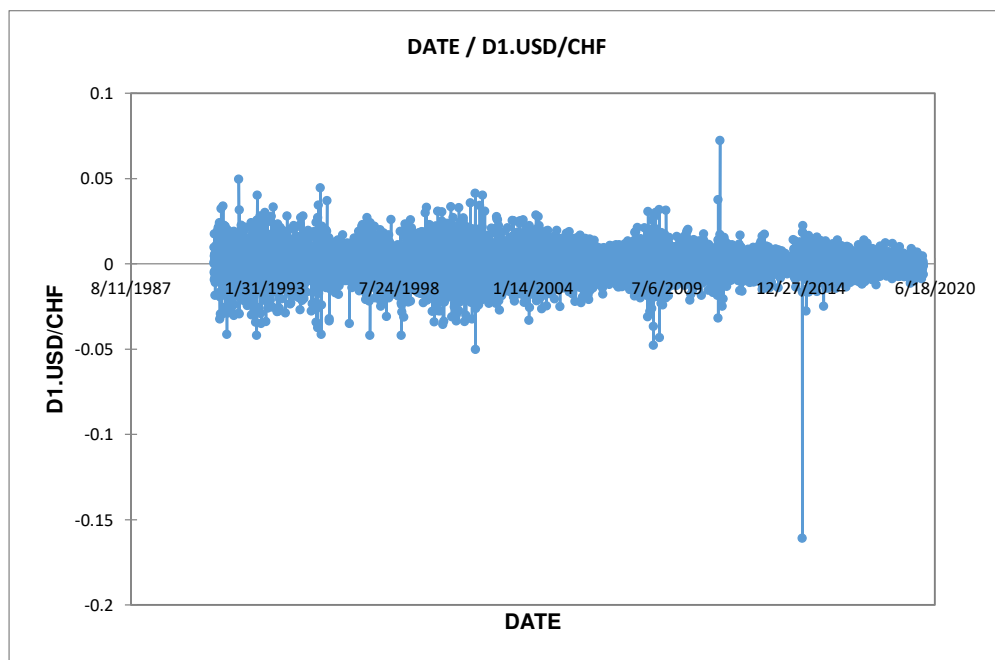
Table.16

IV. DF-Test for USD/CHF Result

Summary statistics:

Variable	Observations	Obs. with missing data	Obs. without missing data	Minimum	Maximum	Mean	Std. deviation
D1.USD/CHF	7478	0	7478	-0.161	0.072	0.000	0.009
Dickey-Fuller test (ADF(stationary) / k: 19 / D1.USD/CHF):							
Tau (Observed value)	-18.909						
Tau (Critical value)	-3.407						
p-value (one-tailed)	< 0.0001						
alpha	0.05						

Fig.9



Strong evidence that the USD/CHF dataset has been stationarized when the P-value of the DF-test is less than the significant level alpha (0.05). Including the graph display at the first differential.

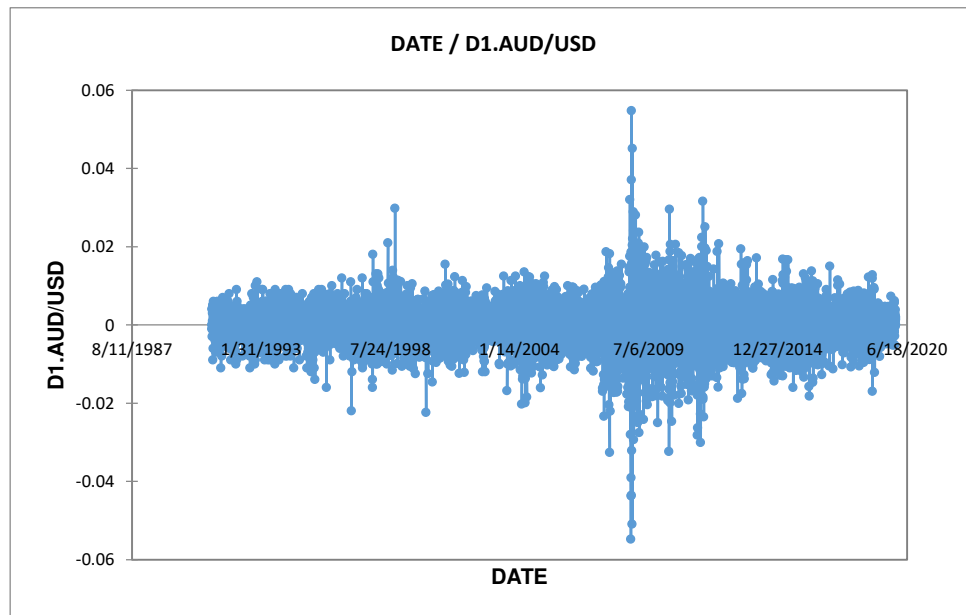
Table.17

V. DF-Test for AUD/USD Result

Summary statistics:

Variable	Observations	Obs. with missing data	Obs. without missing data	Minimum	Maximum	Mean	Std. deviation
D1.AUD/USD	7479	0	7479	-0.055	0.055	0.000	0.006
Dickey-Fuller test (ADF(stationary) / k: 19 / D1.AUD/USD):							
Tau (Observed value)	-19.172						
Tau (Critical value)	-3.407						
p-value (one-tailed)	< 0.0001						
alpha	0.05						

Fig.10



Strong evidence that the AUD/USD dataset has been stationarized when the P-value of the DF-test is less than the significant level α (0.05). Including the graph display at the first differential.

C3. The vulnerability of existing mathematical tool for currency exchange rate forecast

Over the years, the most prominent statistical tool to forecast time series dataset of the financial market with regression characteristics has been the use of either Auto-regression Integrated Moving Average by Box-Jenkins method (Box & Jenkins, 1970) or Generalized Autoregressive Conditional Heteroskedasticity as a method by Bollerslev (1986) along with varied developed features around these models to address peculiar analytical situations of the forecast. However, in observance to the characteristics of the dataset of the exchange rate of currency trading market, which is the strict study focus of this paper, it was realized, the unit currencies pairs at the exchange market, both hard and soft currencies, their price exhibit the following characteristics as probabilistic distribution at both micro and macrostructure of the market, which are

[i.] Leptokurtic in distribution

[ii.] Positively skewed distribution

[iii.] Hold partial homogeneity, which requires dataset to go through first integration at least.

[iv.] Do not comply with monotonicity function as other assets and portfolios category may uphold such criterion at the exchange market.

These outcomes fulfill theoretical conditions of homoscedasticity, hence makes Box-Jenkins, ARIMA model as currently the best forecasting model equation in currencies exchange rate analysis. Senzu (2020a), concluded from his study that cross-pairing of hard-currency and soft-currency equally uphold homoscedasticity conditions by analyzing the pairing of the US dollar against the leone currency (USD/LL).

ARIMA equation of the five (5) dependent variables under study by this paper as sample representation are outlined below;

$$|\frac{USD}{JPY}|_t = \mu + \beta_p \sum_{i=(t-p)}^{n=p} |\frac{USD}{JPY}| + \varepsilon_t + \phi_q \sum_{i=(t-q)}^{n=q} |\varepsilon| \dots \dots \dots Eq. 1$$

$$|\frac{GBP}{USD}|_t = \mu + \beta_p \sum_{i=(t-p)}^{n=p} |\frac{GBP}{USD}| + \varepsilon_t + \phi_q \sum_{i=(t-q)}^{n=q} |\varepsilon| \dots \dots \dots Eq. 2$$

$$|\frac{EUR}{USD}|_t = \mu + \beta_p \sum_{i=(t-p)}^{n=p} |\frac{EUR}{USD}| + \varepsilon_t + \phi_q \sum_{i=(t-q)}^{n=q} |\varepsilon| \dots \dots \dots Eq. 3$$

$$|\frac{USD}{CHF}|_t = \mu + \beta_p \sum_{i=(t-p)}^{n=p} |\frac{USD}{CHF}| + \varepsilon_t + \phi_q \sum_{i=(t-q)}^{n=q} |\varepsilon| \dots \dots \dots Eq. 4$$

$$|\frac{AUD}{USD}|_t = \mu + \beta_p \sum_{i=(t-p)}^{n=p} |\frac{AUD}{USD}| + \varepsilon_t + \phi_q \sum_{i=(t-q)}^{n=q} |\varepsilon| \dots \dots \dots Eq. 5$$

After conducting the ACF and PACF test to establish the AIC and BIC figures for a suitable model among the series, below are the listed equation model, best fit for the forecasting of the dependent variables, with the models verified to have residuals of Gaussian white noise. Below is outlined model equations from Eq.6-10

$$|\frac{USD}{JPY}|_t = \mu + \beta_1 [\frac{\delta y}{\delta x} (\frac{USD}{JPY})]_{t-1} + \beta_2 [\frac{\delta y}{\delta x} (\frac{USD}{JPY})]_{t-2} + \varepsilon_t + \phi_1 \varepsilon_{t-1} \dots \dots \dots Eq. 1 - 6$$

$$|\frac{GBP}{USD}|_t = \mu + \beta_1 [\frac{\delta y}{\delta x} (\frac{USD}{JPY})]_{t-1} + \varepsilon_t + \phi_1 \varepsilon_{t-1} \dots \dots \dots Eq. 2 - 7$$

$$|\frac{EUR}{USD}|_t = \mu + \beta_1[\frac{\delta y}{\delta x}(\frac{EUR}{USD})]_{t-1} + \varepsilon_t + \phi_1\varepsilon_{t-1} + \phi_2\varepsilon_{t-2} \dots \dots \dots Eq.3 - 8$$

$$|\frac{USD}{CHF}|_t = \mu + \beta_1[\frac{\delta y}{\delta x}(\frac{USD}{JPY})]_{t-1} + \varepsilon_t + \phi_1\varepsilon_{t-1} \dots \dots \dots Eq.4 - 9$$

$$|\frac{AUD}{USD}|_t = \mu + \beta_1[\frac{\delta y}{\delta x}(\frac{AUD}{USD})]_{t-1} + \beta_2[\frac{\delta y}{\delta x}(\frac{AUD}{USD})]_{t-2} + \beta_3[\frac{\delta y}{\delta x}(\frac{AUD}{USD})]_{t-3} + \varepsilon_t + \phi_1\varepsilon_{t-1} \\ + \phi_2\varepsilon_{t-2} + \phi_3\varepsilon_{t-3} \dots \dots \dots Eq.5 - 10$$

After the forecasting experiment of the five exchange rate variables under study by the researcher, the following are the observation of the weakness of the ARIMA modeling, after complying with all of the parametric conditions.

[1] ARIMA model becomes a good forecasting tool in the financial market when the asset holds low volatility in its price fluctuation. As the volatility rate level of underlying asset price rises, the ARIMA tool forecasting ability declines in its accuracy to the future price prediction of the asset. As a result, ARIMA as a mathematical forecasting tool for the currency exchange rate with high volatility produces some level of misleading result.

[2] ARIMA model holds a strong assumption that the level of volatility of underlying asset price of yesterday translates to the state of the volatility of the asset price today and compute the unpredictable effect as white noise, ignoring the vector direction of the state of volatility which has the significant effect in the price direction of the underlying asset at any point in time of the forecast. As a result, it predicts price magnitude and ignores the price direction of a volatile asset from its lagging period, which is the paramount interest of a forecaster or a fund manager.

[3] The architecture of the ARIMA model does ignore the relevant forces of the market that define the underlying asset price of the past to the present and hold on to the assumption that such factors are to be considered constant, hence, does affect the model accuracy in prediction especially with an extremely volatile market.

Therefore, the striven effort of this study was to address such a forecasting error by theoretically proposing a new mathematical model to address such an error effect.

D. THEORITICAL PROPOSED MOMENTUM FORECASTING MODEL FOR HIGH VOLATILE ASSET

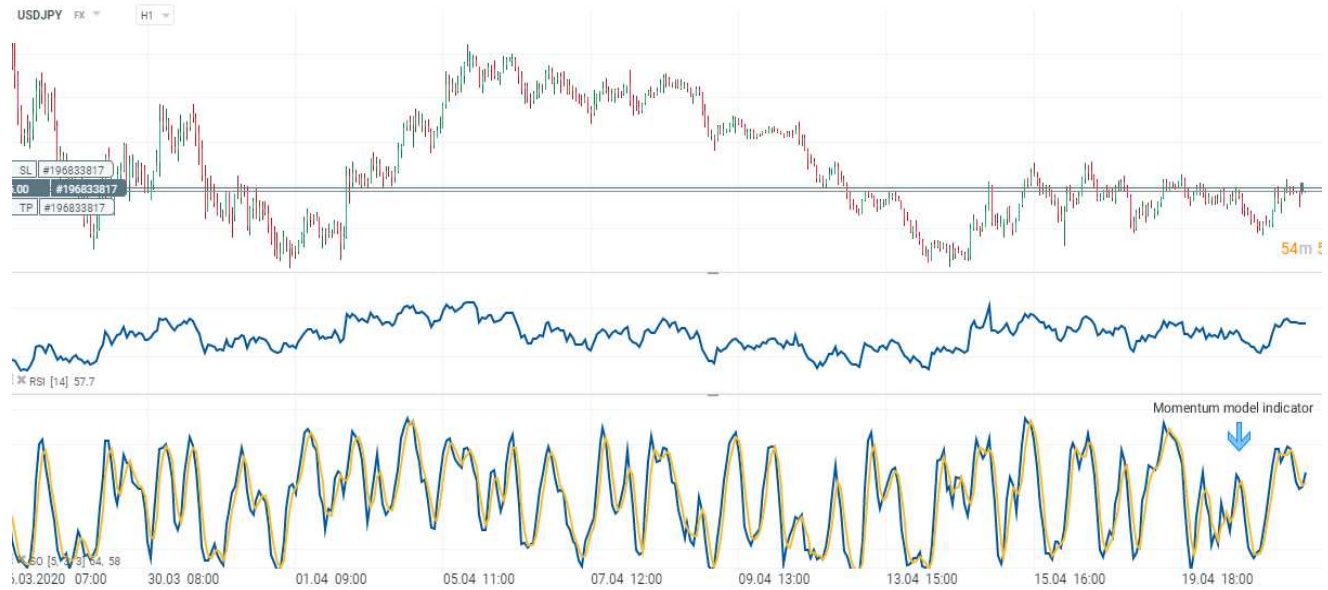
A very critical observation of an open market exchange rate microcosm will deduce to forecasters that, the price evolution of all assets oscillate, and the rate of this oscillation defines the state of underlying asset volatility in relative to the market. The vector direction of this volatility has a significant effect on today's price based on yesterday's asset price by the tool of forecasting. Therefore, if the practice of asset future price prediction is not just an abstract for academic exercise solely but an effort to generate accurate price magnitude and direction as an approximate to the real market pricing for professionals then the current forecasting model, the ARIMA requires a model structural upgrade to the benefit of volatile market forecasters and investment decision-makers.

It is very difficult to predict accurately the random direction of the oscillating prices of a currency, and its exchange at micro-seconds to establish a mathematical computation for grand exchange rate within a particular period, either daily, weekly, monthly, or yearly. Therefore to stationarize the data concludes, all external dynamics and causal effect on the underlying asset dataset in respect to time are subdue to constant. And if the requirement of the homoscedasticity is met for the dataset time series, then the application of ARIMA model to predict the mean price range defined by the researcher as price magnitude is the best method, however, the model lacks the ability to determine the directional vector of price, which is the most important challenge among forecasters towards decision making, and a problem the study sought to solve for traders and investors in decision making.

In other to translate the directional trend of yesterday's price into today's price of an underlying asset will require the need to understand the 'momentum flow' of the exchange rate of yesterday to today. It is the only mathematical compass to determine the direction of the price of today from yesterday.

Fig.11

Below is Momentum model indicator



In order to compute for the Momentum of the exchange rate of the market, the following symbolic terms to be used are defined below;

P *Momentum flow of exchange rate of asset relative to the market*

ψ *Velocity of price of the exchange rate*

X *Exchange rate of underlying asset*

V *Volume of traded asset*

$$|\text{Momentum}| = |\text{Volume}| \times |\text{Price Velocity}| \dots \dots \dots \text{i}$$

$$|\text{Price Velocity}| = [Price_{today} - Price_{yesterday}] \dots \dots \dots \text{ii}$$

$$P = V [\Delta\psi] \dots \dots \dots Eq. 1$$

$$\frac{\Delta\psi}{n} = \frac{\left[\frac{dX}{dt}\right]}{n} \dots \dots \dots Eq. 2$$

Therefore a summation of average price velocity of exchange rate over lagged period of time is equationally, presented below:

$$\sum_{i=(t-p)}^{n=p} |\Delta\psi|/n = \sum_{i=(t-p)}^{n=p} \left[\frac{dX}{dt}\right] \frac{1}{n} \dots \dots \dots Eq. 3$$

Hence, momentum flow over a lagged period of time series is equationally, presented below;

$$P_t = [V] \left[\sum_{i=(t-p)}^{n=p} \left(\frac{dX}{dt}\right) \frac{1}{n} \right] \dots \dots \dots Eq. 4$$

The result of the equation is a momentum obtained from a lagged period of time series. However, to determine the direction of the price of today from yesterday, you need to understand the highest and lowest momentum of that lagged period to draw inferences. Then the below integral formula is required.

$$\int_{Min(b)}^{Max(a)} P_t d(\psi) = [V][(\psi)]_{Min(b)}^{Max(a)} \dots \dots \dots Eq. 5$$

The rule that guides in selecting ‘a’ and ‘b’ from the lagged values of the asset for the momentum model computation, in respect to equation 5 state;

“The Choice of selecting the ‘N’-lagged time series of the asset in which the value of ‘a’ and ‘b’ of the momentum model will be chosen from for the integral computation of equation 5, should be the same as the ‘N’-time series to predict the future asset price using the ARIMA model.”

These are the various interpretations of the probable results:

1. When the value obtained from Eq.4 is greater than the value obtained from Eq.5, | Eq.4 > Eq.5 | as a lagged values of time series, then the future price prediction of the ARIMA model will take a bearish trend of the market.
2. However, if the value of equation (4) is less than the value obtained from equation (5) | Eq.4 < Eq.5 | of the lagged values of time series, then the future price prediction of the ARIMA model will take a bullish trend of the market.
3. Thirdly, if the value of the equation (4) is equal to the value obtained from equation (5) | Eq.4 = Eq.5 | of the lagged values of time series, then the future price prediction of the ARIMA model will take a lateral view of the market as trend direction.

It must be noted, the additional pre-requisite conditions for the ‘momentum model’ to hold in its effective functioning depends on the symmetrical information flow of the market in defining the asset and the constant of the volume of the asset from yesterday to today.

The Volume of asset is easy to be scaled-out from a choice of a market. Which could mathematically be determined as:

$$Volume_{(asset)} = \left[\frac{\text{Total asset traded within a time period}}{\text{the length of the time period}} \right]$$

E. FINDINGS, CONCLUSION AND RECOMMENDATION

The study takes a critical interest of volatile asset price behaviour of the past, and the current, under analytical studies. And the outcome findings indicate that, generally, all forms of unit currency exchange rate uphold the homoscedastic character of their dataset. This makes it appropriate for *Auto-regression integrated moving average model* to be relied on as a predictive model. But the model price predictions fall within the mean range of the lagged price, defined by this paper as a price magnitude ignoring the unsolved questions of professional trading forecasters and investment decision-makers of the accurate price direction of today based on yesterday. Which the ARIMA model lacks the capacity to address such a question hence the researcher developed a complementary model called *momentum indicator* as a compass of price direction from the past to present, a means in deepening the forecasting decision.

The researcher further recommends extensive study in high volatile asset portfolio management. Concluding that a deep understanding of high volatile asset direction at any particular time period guides how to design and compute for a basket of currency selection that will yield a high-profit return curve.

F. REFERENCE

1. Atkin, J. (2005), “The foreign exchange market of London: development since 1900”.
2. Bollerslev, T. (1982), “Generalized auto-regressive condition heteroskedasticity. *Journal of Econometrics*”. Vol.31, Issue 3, pp.307-327
3. Box, G. & Jenkins, G. (1970), “Time series analysis: forecasting and control”. San Francisco: Holden-Day.
4. Bushard, T. (1982), “Some methods for testing the homogeneity of rainfall records. *Journal of hydrology*”. Vol.58, Issues 1-2, pp.11-27.
5. Chang, K. & Osler, L. (1999), “Methodical madness: technical analysis and the irrationality of exchange rate forecast.” *The Economic Journal* 109, 636-661.
6. Chen, J. (2019), “Hard currency.” Investopedia.
7. Cheung, W. & Wong, P. (2000), “A survey of market practitioners, views on exchange rate dynamics”. *Journal of International Economics* 51, 401-419.
8. Cheung, W., Chinn, D. & Marsh, W. (2004), “How do UK-Based foreign exchange dealers think their market operates”. *International Journal of Finance and Economics*, 1997, 2(4), 289-306.
9. Curcio, R., Goodhart, C., Guilliciume, D. & Payne, R. (1997), “Do technical trading rules generate profits; conclusions from the intra-day foreign exchange market”. *International Journal of Finance and Economics*, 1997, 2(4), 267-280.
10. Copeland, S. L. (2008), “Exchange rates and international finance”. Pearson Education. ISBN.0273710273.
11. Dickey, A & Fuller, A. (1979), “Distribution of the estimators for Auto-regressive time series with a unit root”. *Journal of the American Statistical Association*. 74 (366): 427-431.
12. De Rover, R. (1948), “The Medici Bank: its organization management, operations and decline”. New York University Press.

13. Exchange rate data, 1971-2019. "www.macrotrend.net
14. Geisst, C. R. (2009), "Encyclopedia of America Business history". Infobase Publishing. ISBN.1438109873.
15. Gehrig, T. & Menkhoff, L. (2004), "The rise of fund managers in foreign exchange; will the fundamentals ultimately dominate". The World Economy, 28(4), 519-541.
16. Gencay, R. & Stengos, T. (1998), "Moving average rules: volume and the predictability of security returns with feedforward networks". Journal of Forecasting, Vol.17, 401-414.
17. LeBaron, B. (2002), "Trading rule profitable in the 1990s, unpublished manuscript". Brandeis University.
18. Levich, R. & Thomas, L. (1993), "The significance of technical trading rules, profit in the foreign exchange market: a bootstrap approach". Journal of International money and finance. 12, 451-474.
19. Marsh, W. (2000), "High frequency Markov switching models in the foreign exchange market". Journal of forecasting. 123-134.
20. Market Business News (2020). Retrieved from www.marketbusinessnews.com
21. Menkhoff, L. & Schlumberger, M. (1995), "Persistent profitability of technical analysis on foreign exchange market. Banca Nazionale del Lavoro quarterly review. June, 189-216.
22. Neely, J., Weller, A. & Dittmar, R. (1997), "Is technical analysis in the foreign exchange market profitable: a genetic programming approach". Journal of Finance and Quantitative Analysis".
23. Neely, J. & Weller, A. (2003), "Intraday technical trading in the foreign exchange market". Journal of International money and finance, 22(2), 223-237.
24. Ohlson, D. (2004), "Having trade rule profits in the currency markets declined over time". Journal of Banking and Finance. 85-105
25. Pettitt, A. (1979), "A non-parametric approach to the change-point problem". Journal of the Royal Statistical Society. Vol.28, No.2, pp.126-135

26. Senzu, T. E. (2020a), “Theoretically proposed policy instrument to resolve the negative effect of inflation flow into a positive macroeconomic growth: the case of Sierra Leone economy”. Retrieved from https://papers.ssrn.com/sol3/papers.cfm?abstract_id=3565882
27. Sweeney, J. (1986), “Beating the foreign exchange market”. *Journal of Finance*, 41 (1), 163-182.
28. Schulmeister, S. (2005), “Components of the profitability of technical currency trading”. WIFO working papers, No.263, Austrian Institute of Economic Research.
29. Triennial Central Bank Survey (2019), “Foreign exchange turnover”. Basel, Switzerland.
30. Von Reden, S. (2007), *Money in Ptolemaic Egypt: From the Macedonian conquest to the end of the third century BC*. Cambridge University Press. December, 7.

G. APPENDIX

Data used for the study and outsourced from macrotrend.net

Open-market exchange rate prices.

DATE	USD/JPY	DATE	GBP/USD	DATE	EUR/USD
1/4/1971	357.73	1/4/1971	2.39	1/4/1999	1.1825
1/5/1971	357.81	1/5/1971	2.39	1/5/1999	1.1774
1/6/1971	357.86	1/6/1971	2.4	1/6/1999	1.1622
1/7/1971	357.87	1/7/1971	2.4	1/7/1999	1.1706
1/8/1971	357.82	1/8/1971	2.4	1/8/1999	1.1577
1/11/1971	357.95	1/11/1971	2.4	1/11/1999	1.1498
1/12/1971	358.06	1/12/1971	2.4	1/12/1999	1.1564
1/13/1971	358.44	1/13/1971	2.4	1/13/1999	1.1663
1/14/1971	358.4	1/14/1971	2.41	1/14/1999	1.17
1/15/1971	358.4	1/15/1971	2.41	1/15/1999	1.1553
1/18/1971	358.29	1/18/1971	2.41	1/19/1999	1.1605
1/19/1971	358.35	1/19/1971	2.41	1/20/1999	1.1557
1/20/1971	358.4	1/20/1971	2.41	1/21/1999	1.1591
1/21/1971	358.27	1/21/1971	2.41	1/22/1999	1.1585
1/22/1971	357.9	1/22/1971	2.41	1/25/1999	1.1549
1/25/1971	357.73	1/25/1971	2.41	1/26/1999	1.156
1/26/1971	357.78	1/26/1971	2.42	1/27/1999	1.1423
1/27/1971	357.79	1/27/1971	2.42	1/28/1999	1.1412
1/28/1971	357.83	1/28/1971	2.42	1/29/1999	1.1357
1/29/1971	357.72	1/29/1971	2.42	2/1/1999	1.1298
2/1/1971	357.67	2/1/1971	2.42	2/2/1999	1.1339
2/2/1971	357.55	2/2/1971	2.42	2/3/1999	1.13
2/3/1971	357.54	2/3/1971	2.42	2/4/1999	1.1328
2/4/1971	357.51	2/4/1971	2.42	2/5/1999	1.1259
2/5/1971	357.53	2/5/1971	2.41	2/8/1999	1.1324
2/8/1971	357.49	2/8/1971	2.42	2/9/1999	1.1303
2/9/1971	357.5	2/9/1971	2.42	2/10/1999	1.1326
2/10/1971	357.5	2/10/1971	2.42	2/11/1999	1.1233
2/11/1971	357.5	2/11/1971	2.42	2/12/1999	1.1275
2/16/1971	357.53	2/16/1971	2.42	2/16/1999	1.1205
2/17/1971	357.53	2/17/1971	2.42	2/17/1999	1.1245
2/18/1971	357.53	2/18/1971	2.42	2/18/1999	1.12
2/19/1971	357.56	2/19/1971	2.42	2/19/1999	1.1076
2/22/1971	357.6	2/22/1971	2.42	2/22/1999	1.103
2/23/1971	357.55	2/23/1971	2.42	2/23/1999	1.101

2/24/1971	357.6	2/24/1971	2.42	2/24/1999	1.1
2/25/1971	357.56	2/25/1971	2.42	2/25/1999	1.104
2/26/1971	357.56	2/26/1971	2.42	2/26/1999	1.1026
3/1/1971	357.63	3/1/1971	2.42	3/1/1999	1.0885
3/2/1971	357.56	3/2/1971	2.42	3/2/1999	1.0933
3/3/1971	357.49	3/3/1971	2.42	3/3/1999	1.0889
3/4/1971	357.45	3/4/1971	2.42	3/4/1999	1.0807
3/5/1971	357.59	3/5/1971	2.42	3/5/1999	1.0825
3/8/1971	357.55	3/8/1971	2.42	3/8/1999	1.0883
3/9/1971	357.46	3/9/1971	2.42	3/9/1999	1.0885
3/10/1971	357.59	3/10/1971	2.42	3/10/1999	1.0946
3/11/1971	357.56	3/11/1971	2.42	3/11/1999	1.103
3/12/1971	357.58	3/12/1971	2.42	3/12/1999	1.0907
3/15/1971	357.54	3/15/1971	2.42	3/15/1999	1.0933
3/16/1971	357.49	3/16/1971	2.42	3/16/1999	1.0996
3/17/1971	357.53	3/17/1971	2.42	3/17/1999	1.0994
3/18/1971	357.56	3/18/1971	2.42	3/18/1999	1.0966
3/19/1971	357.56	3/19/1971	2.42	3/19/1999	1.0893
3/22/1971	357.44	3/22/1971	2.42	3/22/1999	1.0911
3/23/1971	357.53	3/23/1971	2.42	3/23/1999	1.0911
3/24/1971	357.53	3/24/1971	2.42	3/24/1999	1.0888
3/25/1971	357.47	3/25/1971	2.42	3/25/1999	1.0841
3/26/1971	357.47	3/26/1971	2.42	3/26/1999	1.0765
3/29/1971	357.44	3/29/1971	2.42	3/29/1999	1.073
3/30/1971	357.49	3/30/1971	2.42	3/30/1999	1.0713
3/31/1971	357.42	3/31/1971	2.42	3/31/1999	1.0766
4/1/1971	357.49	4/1/1971	2.41	4/1/1999	1.078
4/2/1971	357.53	4/2/1971	2.41	4/5/1999	1.0713
4/5/1971	357.5	4/5/1971	2.42	4/6/1999	1.0835
4/6/1971	357.46	4/6/1971	2.42	4/7/1999	1.0773
4/7/1971	357.55	4/7/1971	2.42	4/8/1999	1.0743
4/8/1971	357.55	4/8/1971	2.42	4/9/1999	1.0791
4/9/1971	357.5	4/9/1971	2.42	4/12/1999	1.0813
4/12/1971	357.5	4/12/1971	2.42	4/13/1999	1.0769
4/13/1971	357.62	4/13/1971	2.42	4/14/1999	1.08
4/14/1971	357.58	4/14/1971	2.42	4/15/1999	1.0703
4/15/1971	357.5	4/15/1971	2.42	4/16/1999	1.07
4/16/1971	357.54	4/16/1971	2.42	4/19/1999	1.0658
4/19/1971	357.49	4/19/1971	2.42	4/20/1999	1.0631
4/20/1971	357.49	4/20/1971	2.42	4/21/1999	1.061
4/21/1971	357.49	4/21/1971	2.42	4/22/1999	1.0642
4/22/1971	357.49	4/22/1971	2.42	4/23/1999	1.0613
4/23/1971	357.49	4/23/1971	2.42	4/26/1999	1.0585
4/26/1971	357.5	4/26/1971	2.42	4/27/1999	1.0664

4/27/1971	357.49	4/27/1971	2.42	4/28/1999	1.0633
4/28/1971	357.5	4/28/1971	2.42	4/29/1999	1.0587
4/29/1971	357.41	4/29/1971	2.42	4/30/1999	1.058
4/30/1971	357.4	4/30/1971	2.42	5/3/1999	1.0571
5/3/1971	357.41	5/3/1971	2.42	5/4/1999	1.0623
5/4/1971	357.4	5/4/1971	2.42	5/5/1999	1.0755
5/5/1971	357.4	5/5/1971	2.42	5/6/1999	1.0799
5/6/1971	357.41	5/6/1971	2.42	5/7/1999	1.0756
5/7/1971	357.41	5/7/1971	2.42	5/10/1999	1.0785
5/10/1971	357.14	5/10/1971	2.42	5/11/1999	1.0714
5/11/1971	357.44	5/11/1971	2.42	5/12/1999	1.065
5/12/1971	357.53	5/12/1971	2.42	5/13/1999	1.0661
5/13/1971	357.49	5/13/1971	2.42	5/14/1999	1.0661
5/14/1971	357.49	5/14/1971	2.42	5/17/1999	1.0669
5/17/1971	357.4	5/17/1971	2.42	5/18/1999	1.0672
5/18/1971	357.44	5/18/1971	2.42	5/19/1999	1.0661
5/19/1971	357.4	5/19/1971	2.42	5/20/1999	1.0623
5/20/1971	357.46	5/20/1971	2.42	5/21/1999	1.0575
5/21/1971	357.4	5/21/1971	2.42	5/24/1999	1.0594
5/24/1971	357.4	5/24/1971	2.42	5/25/1999	1.0603
5/25/1971	357.4	5/25/1971	2.42	5/26/1999	1.044
5/26/1971	357.44	5/26/1971	2.42	5/27/1999	1.0432
5/27/1971	357.4	5/27/1971	2.42	5/28/1999	1.041
5/28/1971	357.4	5/28/1971	2.42	6/1/1999	1.0452
6/1/1971	357.46	6/1/1971	2.42	6/2/1999	1.0355
6/2/1971	357.4	6/2/1971	2.42	6/3/1999	1.0324
6/3/1971	357.46	6/3/1971	2.42	6/4/1999	1.0372
6/4/1971	357.4	6/4/1971	2.42	6/7/1999	1.0288
6/7/1971	357.4	6/7/1971	2.42	6/8/1999	1.046
6/8/1971	357.4	6/8/1971	2.42	6/9/1999	1.047
6/9/1971	357.4	6/9/1971	2.42	6/10/1999	1.0479
6/10/1971	357.4	6/10/1971	2.42	6/11/1999	1.0535
6/11/1971	357.4	6/11/1971	2.42	6/14/1999	1.0421
6/14/1971	357.4	6/14/1971	2.42	6/15/1999	1.0426
6/15/1971	357.46	6/15/1971	2.42	6/16/1999	1.0298
6/16/1971	357.46	6/16/1971	2.42	6/17/1999	1.0335
6/17/1971	357.46	6/17/1971	2.42	6/18/1999	1.0388
6/18/1971	357.4	6/18/1971	2.42	6/21/1999	1.0348
6/21/1971	357.4	6/21/1971	2.42	6/22/1999	1.0323
6/22/1971	357.4	6/22/1971	2.42	6/23/1999	1.033
6/23/1971	357.4	6/23/1971	2.42	6/24/1999	1.0421
6/24/1971	357.4	6/24/1971	2.42	6/25/1999	1.043
6/25/1971	357.4	6/25/1971	2.42	6/28/1999	1.0349
6/28/1971	357.37	6/28/1971	2.42	6/29/1999	1.0328

6/29/1971	357.39	6/29/1971	2.42	6/30/1999	1.0338
6/30/1971	357.4	6/30/1971	2.42	7/1/1999	1.0233
7/1/1971	357.4	7/1/1971	2.42	7/2/1999	1.0255
7/2/1971	357.4	7/2/1971	2.42	7/6/1999	1.0236
7/6/1971	357.45	7/6/1971	2.42	7/7/1999	1.0215
7/7/1971	357.46	7/7/1971	2.42	7/8/1999	1.0217
7/8/1971	357.46	7/8/1971	2.42	7/9/1999	1.0176
7/9/1971	357.4	7/9/1971	2.42	7/12/1999	1.0145
7/12/1971	357.41	7/12/1971	2.42	7/13/1999	1.0165
7/13/1971	357.44	7/13/1971	2.42	7/14/1999	1.0204
7/14/1971	357.4	7/14/1971	2.42	7/15/1999	1.0191
7/15/1971	357.4	7/15/1971	2.42	7/16/1999	1.0196
7/16/1971	357.4	7/16/1971	2.42	7/19/1999	1.0295
7/19/1971	357.39	7/19/1971	2.42	7/20/1999	1.0408
7/20/1971	357.39	7/20/1971	2.42	7/21/1999	1.0537
7/21/1971	357.4	7/21/1971	2.42	7/22/1999	1.0514
7/22/1971	357.37	7/22/1971	2.42	7/23/1999	1.0495
7/23/1971	357.36	7/23/1971	2.42	7/26/1999	1.065
7/26/1971	357.4	7/26/1971	2.42	7/27/1999	1.0621
7/27/1971	357.37	7/27/1971	2.42	7/28/1999	1.0665
7/28/1971	357.4	7/28/1971	2.42	7/29/1999	1.0724
7/29/1971	357.4	7/29/1971	2.42	7/30/1999	1.0697
7/30/1971	357.39	7/30/1971	2.42	8/2/1999	1.0693
8/2/1971	357.41	8/2/1971	2.42	8/3/1999	1.0682
8/3/1971	357.37	8/3/1971	2.42	8/4/1999	1.0772
8/4/1971	357.37	8/4/1971	2.42	8/5/1999	1.0754
8/5/1971	357.37	8/5/1971	2.42	8/6/1999	1.0745
8/6/1971	357.37	8/6/1971	2.42	8/9/1999	1.0715
8/9/1971	357.35	8/9/1971	2.42	8/10/1999	1.0707
8/10/1971	357.39	8/10/1971	2.42	8/11/1999	1.0652
8/11/1971	357.35	8/11/1971	2.42	8/12/1999	1.0668
8/12/1971	357.4	8/12/1971	2.42	8/13/1999	1.0568
8/13/1971	357.35	8/13/1971	2.42	8/16/1999	1.058
8/31/1971	339.85	8/23/1971	2.44	8/17/1999	1.0512
9/1/1971	341.01	8/24/1971	2.44	8/18/1999	1.0519
9/2/1971	338.98	8/25/1971	2.46	8/19/1999	1.0638
9/3/1971	340.14	8/26/1971	2.47	8/20/1999	1.0665
9/7/1971	339.79	8/27/1971	2.47	8/23/1999	1.0493
9/8/1971	339.39	8/30/1971	2.47	8/24/1999	1.0531
9/9/1971	339.07	8/31/1971	2.45	8/25/1999	1.0416
9/10/1971	338.81	9/1/1971	2.45	8/26/1999	1.0435
9/13/1971	338.98	9/2/1971	2.46	8/27/1999	1.0457
9/14/1971	338.24	9/3/1971	2.46	8/30/1999	1.0466
9/15/1971	338.41	9/7/1971	2.46	8/31/1999	1.0573

9/16/1971	337.84	9/8/1971	2.46	9/1/1999	1.0586
9/17/1971	337.95	9/9/1971	2.46	9/2/1999	1.0679
9/20/1971	337.27	9/10/1971	2.46	9/3/1999	1.0613
9/21/1971	337.34	9/13/1971	2.46	9/7/1999	1.0586
9/22/1971	337.44	9/14/1971	2.47	9/8/1999	1.0592
9/23/1971	337.27	9/15/1971	2.47	9/9/1999	1.0541
9/24/1971	336.98	9/16/1971	2.47	9/10/1999	1.0363
9/27/1971	336.25	9/17/1971	2.47	9/13/1999	1.0417
9/28/1971	336.36	9/20/1971	2.47	9/14/1999	1.0352
9/29/1971	335.57	9/21/1971	2.47	9/15/1999	1.0392
9/30/1971	335.35	9/22/1971	2.47	9/16/1999	1.0378
10/1/1971	333.39	9/23/1971	2.48	9/17/1999	1.0408
10/4/1971	333.17	9/24/1971	2.48	9/20/1999	1.0352
10/5/1971	333.14	9/27/1971	2.48	9/21/1999	1.0488
10/6/1971	332.65	9/28/1971	2.48	9/22/1999	1.0436
10/7/1971	332.61	9/29/1971	2.48	9/23/1999	1.0485
10/8/1971	332.37	9/30/1971	2.48	9/24/1999	1.0442
10/12/1971	330.52	10/1/1971	2.49	9/27/1999	1.0469
10/13/1971	331.4	10/4/1971	2.49	9/28/1999	1.053
10/14/1971	330.85	10/5/1971	2.49	9/29/1999	1.0644
10/15/1971	330.58	10/6/1971	2.49	9/30/1999	1.0695
10/18/1971	329.6	10/7/1971	2.49	10/1/1999	1.0724
10/19/1971	330.85	10/8/1971	2.48	10/4/1999	1.0737
10/20/1971	331.07	10/12/1971	2.49	10/5/1999	1.0734
10/21/1971	330.79	10/13/1971	2.49	10/6/1999	1.0689
10/22/1971	330.36	10/14/1971	2.48	10/7/1999	1.0714
10/26/1971	329	10/15/1971	2.49	10/8/1999	1.063
10/27/1971	329.54	10/18/1971	2.49	10/11/1999	1.0643
10/28/1971	329.71	10/19/1971	2.49	10/12/1999	1.0759
10/29/1971	329.5	10/20/1971	2.49	10/13/1999	1.0802
11/1/1971	329.45	10/21/1971	2.49	10/14/1999	1.0785
11/3/1971	329.5	10/22/1971	2.49	10/15/1999	1.0887
11/4/1971	330.87	10/26/1971	2.49	10/18/1999	1.083
11/5/1971	329.16	10/27/1971	2.49	10/19/1999	1.0832
11/8/1971	329.22	10/28/1971	2.49	10/20/1999	1.0739
11/9/1971	329.16	10/29/1971	2.49	10/21/1999	1.0806
11/10/1971	329.11	11/1/1971	2.49	10/22/1999	1.0684
11/11/1971	329.11	11/3/1971	2.49	10/25/1999	1.0667
11/12/1971	329.49	11/4/1971	2.49	10/26/1999	1.0587
11/15/1971	328.73	11/5/1971	2.49	10/27/1999	1.0505
11/16/1971	328.62	11/8/1971	2.49	10/28/1999	1.0512
11/17/1971	328.8	11/9/1971	2.49	10/29/1999	1.0541
11/18/1971	328.68	11/10/1971	2.49	11/1/1999	1.0503
11/19/1971	328.4	11/11/1971	2.49	11/2/1999	1.0518

11/22/1971	328.41	11/12/1971	2.49	11/3/1999	1.0484
11/23/1971	328.19	11/15/1971	2.49	11/4/1999	1.0372
11/24/1971	328.04	11/16/1971	2.49	11/5/1999	1.0419
11/26/1971	327.6	11/17/1971	2.49	11/8/1999	1.0384
11/29/1971	327.06	11/18/1971	2.49	11/9/1999	1.0402
11/30/1971	327.44	11/19/1971	2.49	11/10/1999	1.0442
12/1/1971	327.6	11/22/1971	2.49	11/11/1999	1.0412
12/2/1971	326	11/23/1971	2.49	11/12/1999	1.0315
12/3/1971	325.1	11/24/1971	2.49	11/15/1999	1.033
12/6/1971	326.53	11/26/1971	2.49	11/16/1999	1.0309
12/7/1971	323.62	11/29/1971	2.49	11/17/1999	1.0407
12/8/1971	323.5	11/30/1971	2.49	11/18/1999	1.0294
12/9/1971	323.52	12/1/1971	2.49	11/19/1999	1.0304
12/10/1971	323.1	12/2/1971	2.49	11/22/1999	1.0315
12/13/1971	322.79	12/3/1971	2.5	11/23/1999	1.0279
12/14/1971	322.58	12/6/1971	2.5	11/24/1999	1.0188
12/15/1971	321.54	12/7/1971	2.5	11/26/1999	1.0162
12/16/1971	320	12/8/1971	2.51	11/29/1999	1.0095
12/17/1971	320.36	12/9/1971	2.52	11/30/1999	1.0089
12/21/1971	314.98	12/10/1971	2.52	12/1/1999	1.0081
12/22/1971	314.96	12/13/1971	2.52	12/2/1999	1.0012
12/23/1971	315.01	12/14/1971	2.52	12/3/1999	1.002
12/24/1971	315.21	12/15/1971	2.52	12/6/1999	1.0224
12/27/1971	314.96	12/16/1971	2.52	12/7/1999	1.0255
12/28/1971	315.01	12/17/1971	2.53	12/8/1999	1.0276
12/29/1971	315.21	12/21/1971	2.55	12/9/1999	1.0206
12/30/1971	315.01	12/22/1971	2.55	12/10/1999	1.0125
12/31/1971	315.01	12/23/1971	2.55	12/13/1999	1.0138
1/3/1972	314.86	12/24/1971	2.55	12/14/1999	1.0055
1/4/1972	314.96	12/27/1971	2.55	12/15/1999	1.0063
1/5/1972	314.86	12/28/1971	2.55	12/16/1999	1.0162
1/6/1972	312.01	12/29/1971	2.55	12/17/1999	1.0086
1/7/1972	312.5	12/30/1971	2.55	12/20/1999	1.0137
1/10/1972	312.99	12/31/1971	2.55	12/21/1999	1.0098
1/11/1972	314.47	1/3/1972	2.55	12/22/1999	1.0087
1/12/1972	313.48	1/4/1972	2.55	12/23/1999	1.0153
1/13/1972	313.97	1/5/1972	2.55	12/27/1999	1.0121
1/14/1972	312.99	1/6/1972	2.55	12/28/1999	1.0066
1/17/1972	313.38	1/7/1972	2.55	12/29/1999	1.004
1/18/1972	312.89	1/10/1972	2.55	12/30/1999	1.0066
1/19/1972	312.79	1/11/1972	2.55	12/31/1999	1.0088
1/20/1972	312.01	1/12/1972	2.55	1/3/2000	1.0088
1/21/1972	312.3	1/13/1972	2.55	1/4/2000	1.0301
1/24/1972	312.21	1/14/1972	2.57	1/5/2000	1.0315

1/25/1972	311.82	1/17/1972	2.59	1/6/2000	1.0315
1/26/1972	311.53	1/18/1972	2.58	1/7/2000	1.0296
1/27/1972	310.08	1/19/1972	2.58	1/10/2000	1.0254
1/28/1972	310.46	1/20/1972	2.58	1/11/2000	1.0331
1/31/1972	310.56	1/21/1972	2.58	1/12/2000	1.0308
2/1/1972	310.37	1/24/1972	2.59	1/13/2000	1.0252
2/2/1972	308.55	1/25/1972	2.59	1/14/2000	1.0142
2/3/1972	309.12	1/26/1972	2.59	1/18/2000	1.0135
2/4/1972	308.64	1/27/1972	2.59	1/19/2000	1.0125
2/7/1972	308.17	1/28/1972	2.59	1/20/2000	1.0175
2/8/1972	307.69	1/31/1972	2.59	1/21/2000	1.0085
2/9/1972	304.79	2/1/1972	2.6	1/24/2000	1.007
2/10/1972	304.69	2/2/1972	2.61	1/25/2000	1.0009
2/11/1972	304.69	2/3/1972	2.6	1/26/2000	1.0014
2/14/1972	304.23	2/4/1972	2.6	1/27/2000	0.9882
2/15/1972	304.14	2/7/1972	2.6	1/28/2000	0.9769
2/16/1972	303.95	2/8/1972	2.6	1/31/2000	0.9688
2/17/1972	303.95	2/9/1972	2.61	2/1/2000	0.9721
2/18/1972	303.49	2/10/1972	2.61	2/2/2000	0.9765
2/22/1972	302.85	2/11/1972	2.61	2/3/2000	0.99
2/23/1972	302.48	2/14/1972	2.6	2/4/2000	0.9821
2/24/1972	302.11	2/15/1972	2.59	2/7/2000	0.98
2/25/1972	302.48	2/16/1972	2.6	2/8/2000	0.986
2/28/1972	303.95	2/17/1972	2.61	2/9/2000	0.9927
2/29/1972	303.4	2/18/1972	2.61	2/10/2000	0.9851
3/1/1972	303.21	2/22/1972	2.61	2/11/2000	0.9866
3/2/1972	303.03	2/23/1972	2.61	2/14/2000	0.98
3/3/1972	302.66	2/24/1972	2.61	2/15/2000	0.981
3/6/1972	302.75	2/25/1972	2.61	2/16/2000	0.9865
3/7/1972	302.3	2/28/1972	2.61	2/17/2000	0.988
3/8/1972	302.02	2/29/1972	2.61	2/18/2000	0.9848
3/9/1972	301.66	3/1/1972	2.61	2/22/2000	1.0037
3/10/1972	301.93	3/2/1972	2.61	2/23/2000	1.0034
3/13/1972	302.3	3/3/1972	2.61	2/24/2000	0.9924
3/14/1972	302.21	3/6/1972	2.61	2/25/2000	0.9744
3/15/1972	302.11	3/7/1972	2.62	2/28/2000	0.9714
3/16/1972	302.02	3/8/1972	2.63	2/29/2000	0.9645
3/17/1972	302.11	3/9/1972	2.64	3/1/2000	0.9732
3/20/1972	302.3	3/10/1972	2.64	3/2/2000	0.9651
3/21/1972	302.11	3/13/1972	2.64	3/3/2000	0.9582
3/22/1972	302.11	3/14/1972	2.63	3/6/2000	0.9586
3/23/1972	301.93	3/15/1972	2.62	3/7/2000	0.9581
3/24/1972	302.3	3/16/1972	2.62	3/8/2000	0.9607
3/27/1972	302.57	3/17/1972	2.61	3/9/2000	0.9667

3/28/1972	302.85	3/20/1972	2.61	3/10/2000	0.9632
3/29/1972	303.77	3/21/1972	2.62	3/13/2000	0.9633
3/30/1972	303.77	3/22/1972	2.62	3/14/2000	0.9681
3/31/1972	304.32	3/23/1972	2.61	3/15/2000	0.9668
4/3/1972	304.14	3/24/1972	2.61	3/16/2000	0.969
4/4/1972	304.97	3/27/1972	2.61	3/17/2000	0.9718
4/5/1972	305.16	3/28/1972	2.62	3/20/2000	0.9729
4/6/1972	304.88	3/29/1972	2.62	3/21/2000	0.9608
4/7/1972	303.21	3/30/1972	2.62	3/22/2000	0.9606
4/10/1972	302.11	3/31/1972	2.62	3/23/2000	0.9715
4/11/1972	302.3	4/3/1972	2.62	3/24/2000	0.9753
4/12/1972	302.43	4/4/1972	2.61	3/27/2000	0.9671
4/13/1972	302.57	4/5/1972	2.61	3/28/2000	0.9594
4/14/1972	302.94	4/6/1972	2.61	3/29/2000	0.9512
4/17/1972	302.57	4/7/1972	2.61	3/30/2000	0.9615
4/18/1972	302.39	4/10/1972	2.61	3/31/2000	0.9554
4/19/1972	302.94	4/11/1972	2.61	4/3/2000	0.9555
4/20/1972	303.03	4/12/1972	2.61	4/4/2000	0.9592
4/21/1972	303.21	4/13/1972	2.61	4/5/2000	0.9623
4/24/1972	305.16	4/14/1972	2.61	4/6/2000	0.9583
4/25/1972	304.32	4/17/1972	2.61	4/7/2000	0.9545
4/26/1972	303.77	4/18/1972	2.61	4/10/2000	0.9623
4/27/1972	304.23	4/19/1972	2.61	4/11/2000	0.959
4/28/1972	304.88	4/20/1972	2.61	4/12/2000	0.9587
5/1/1972	304.41	4/21/1972	2.61	4/13/2000	0.9528
5/2/1972	304.23	4/24/1972	2.61	4/14/2000	0.962
5/3/1972	304.32	4/25/1972	2.61	4/17/2000	0.9523
5/4/1972	304.23	4/26/1972	2.61	4/18/2000	0.9453
5/5/1972	304.32	4/27/1972	2.61	4/19/2000	0.9401
5/8/1972	305.06	4/28/1972	2.61	4/20/2000	0.9383
5/9/1972	304.97	5/1/1972	2.61	4/24/2000	0.9378
5/10/1972	303.77	5/2/1972	2.61	4/25/2000	0.9203
5/11/1972	303.58	5/3/1972	2.61	4/26/2000	0.923
5/12/1972	303.86	5/4/1972	2.61	4/27/2000	0.9093
5/15/1972	304.32	5/5/1972	2.61	4/28/2000	0.9113
5/16/1972	304.41	5/8/1972	2.61	5/1/2000	0.9154
5/17/1972	304.51	5/9/1972	2.61	5/2/2000	0.9093
5/18/1972	304.6	5/10/1972	2.62	5/3/2000	0.8941
5/19/1972	304.04	5/11/1972	2.61	5/4/2000	0.8896
5/22/1972	304.41	5/12/1972	2.61	5/5/2000	0.8971
5/23/1972	304.23	5/15/1972	2.61	5/8/2000	0.8974
5/24/1972	304.32	5/16/1972	2.61	5/9/2000	0.9073
5/25/1972	304.32	5/17/1972	2.61	5/10/2000	0.9065
5/26/1972	304.41	5/18/1972	2.61	5/11/2000	0.9014

5/30/1972	305.34	5/19/1972	2.61	5/12/2000	0.918
5/31/1972	304.69	5/22/1972	2.61	5/15/2000	0.9112
6/1/1972	304.41	5/23/1972	2.61	5/16/2000	0.9003
6/2/1972	304.23	5/24/1972	2.61	5/17/2000	0.8948
6/5/1972	304.69	5/25/1972	2.61	5/18/2000	0.8945
6/6/1972	304.51	5/26/1972	2.61	5/19/2000	0.897
6/7/1972	304.41	5/30/1972	2.61	5/22/2000	0.9028
6/8/1972	304.32	5/31/1972	2.61	5/23/2000	0.9066
6/9/1972	304.23	6/1/1972	2.61	5/24/2000	0.9038
6/12/1972	304.51	6/2/1972	2.61	5/25/2000	0.9113
6/13/1972	304.04	6/5/1972	2.61	5/26/2000	0.9307
6/14/1972	303.95	6/6/1972	2.61	5/30/2000	0.9301
6/15/1972	304.04	6/7/1972	2.61	5/31/2000	0.9373
6/16/1972	303.95	6/8/1972	2.61	6/1/2000	0.9309
6/19/1972	303.86	6/9/1972	2.61	6/2/2000	0.9458
6/20/1972	303.4	6/12/1972	2.61	6/5/2000	0.9477
6/21/1972	302.94	6/13/1972	2.61	6/6/2000	0.9542
6/22/1972	302.07	6/14/1972	2.61	6/7/2000	0.9613
6/23/1972	294.12	6/15/1972	2.6	6/8/2000	0.9559
6/26/1972	298.51	6/16/1972	2.59	6/9/2000	0.953
6/27/1972	298.51	6/19/1972	2.59	6/12/2000	0.9532
6/28/1972	296.74	6/20/1972	2.59	6/13/2000	0.9594
6/29/1972	300.75	6/21/1972	2.58	6/14/2000	0.9577
6/30/1972	300.93	6/22/1972	2.57	6/15/2000	0.9544
7/3/1972	300.84	6/23/1972	2.5	6/16/2000	0.9645
7/5/1972	300.03	6/26/1972	2.52	6/19/2000	0.9564
7/6/1972	300.57	6/27/1972	2.49	6/20/2000	0.9545
7/7/1972	300.93	6/28/1972	2.49	6/21/2000	0.9443
7/10/1972	301.3	6/29/1972	2.46	6/22/2000	0.9354
7/11/1972	301.57	6/30/1972	2.44	6/23/2000	0.9351
7/12/1972	301.2	7/3/1972	2.42	6/26/2000	0.9365
7/13/1972	301.02	7/5/1972	2.45	6/27/2000	0.9452
7/14/1972	301.2	7/6/1972	2.44	6/28/2000	0.941
7/17/1972	301.02	7/7/1972	2.44	6/29/2000	0.9515
7/18/1972	300.75	7/10/1972	2.44	6/30/2000	0.9525
7/19/1972	301.2	7/11/1972	2.44	7/3/2000	0.95
7/20/1972	300.93	7/12/1972	2.45	7/5/2000	0.9527
7/21/1972	301.11	7/13/1972	2.45	7/6/2000	0.9507
7/24/1972	301.2	7/14/1972	2.45	7/7/2000	0.9481
7/25/1972	300.75	7/17/1972	2.44	7/10/2000	0.9549
7/26/1972	301.2	7/18/1972	2.44	7/11/2000	0.9524
7/27/1972	301.2	7/19/1972	2.45	7/12/2000	0.9423
7/28/1972	301.2	7/20/1972	2.45	7/13/2000	0.9371
7/31/1972	301.39	7/21/1972	2.45	7/14/2000	0.938

8/1/1972	301.2	7/24/1972	2.45	7/17/2000	0.9361
8/2/1972	301.2	7/25/1972	2.45	7/18/2000	0.9251
8/3/1972	301.2	7/26/1972	2.45	7/19/2000	0.9244
8/4/1972	300.93	7/27/1972	2.45	7/20/2000	0.933
8/7/1972	301.11	7/28/1972	2.45	7/21/2000	0.9369
8/8/1972	301.2	7/31/1972	2.45	7/24/2000	0.9332
8/9/1972	301.2	8/1/1972	2.45	7/25/2000	0.9382
8/10/1972	301.11	8/2/1972	2.45	7/26/2000	0.9429
8/11/1972	301.11	8/3/1972	2.45	7/27/2000	0.9314
8/14/1972	301.11	8/4/1972	2.45	7/28/2000	0.9231
8/15/1972	301.2	8/7/1972	2.45	7/31/2000	0.926
8/16/1972	301.2	8/8/1972	2.45	8/1/2000	0.9141
8/17/1972	301.2	8/9/1972	2.45	8/2/2000	0.9135
8/18/1972	301.2	8/10/1972	2.45	8/3/2000	0.9065
8/21/1972	301.11	8/11/1972	2.45	8/4/2000	0.9079
8/22/1972	301.2	8/14/1972	2.45	8/7/2000	0.9069
8/23/1972	301.2	8/15/1972	2.45	8/8/2000	0.902
8/24/1972	301.2	8/16/1972	2.45	8/9/2000	0.9006
8/25/1972	301.2	8/17/1972	2.45	8/10/2000	0.9083
8/28/1972	301.2	8/18/1972	2.45	8/11/2000	0.9034
8/29/1972	301.2	8/21/1972	2.45	8/14/2000	0.9056
8/30/1972	301.11	8/22/1972	2.45	8/15/2000	0.913
8/31/1972	301.11	8/23/1972	2.45	8/16/2000	0.9158
9/1/1972	301.11	8/24/1972	2.45	8/17/2000	0.9162
9/5/1972	301.2	8/25/1972	2.45	8/18/2000	0.9063
9/6/1972	301.2	8/28/1972	2.45	8/21/2000	0.9016
9/7/1972	301.11	8/29/1972	2.45	8/22/2000	0.8963
9/8/1972	301.11	8/30/1972	2.45	8/23/2000	0.9016
9/11/1972	301.2	8/31/1972	2.45	8/24/2000	0.9024
9/12/1972	301.11	9/1/1972	2.45	8/25/2000	0.902
9/13/1972	301.11	9/5/1972	2.45	8/28/2000	0.8997
9/14/1972	301.11	9/6/1972	2.45	8/29/2000	0.8921
9/15/1972	301.11	9/7/1972	2.45	8/30/2000	0.8938
9/18/1972	301.11	9/8/1972	2.45	8/31/2000	0.8877
9/19/1972	301.11	9/11/1972	2.45	9/1/2000	0.8996
9/20/1972	301.11	9/12/1972	2.45	9/5/2000	0.8895
9/21/1972	301.11	9/13/1972	2.45	9/6/2000	0.8701
9/22/1972	301.11	9/14/1972	2.45	9/7/2000	0.8712
9/25/1972	301.11	9/15/1972	2.45	9/8/2000	0.8666
9/26/1972	301.11	9/18/1972	2.45	9/11/2000	0.8574
9/27/1972	301.02	9/19/1972	2.44	9/12/2000	0.8637
9/28/1972	301.11	9/20/1972	2.44	9/13/2000	0.8592
9/29/1972	301.11	9/21/1972	2.44	9/14/2000	0.8643
10/2/1972	301.11	9/22/1972	2.43	9/15/2000	0.8538

10/3/1972	301.11	9/25/1972	2.43	9/18/2000	0.8534
10/4/1972	301.11	9/26/1972	2.43	9/19/2000	0.8505
10/5/1972	301.11	9/27/1972	2.43	9/20/2000	0.8488
10/6/1972	300.93	9/28/1972	2.42	9/21/2000	0.8595
10/10/1972	300.93	9/29/1972	2.42	9/22/2000	0.8764
10/11/1972	301.02	10/2/1972	2.42	9/25/2000	0.8743
10/12/1972	301.02	10/3/1972	2.42	9/26/2000	0.883
10/13/1972	301.11	10/4/1972	2.42	9/27/2000	0.8831
10/16/1972	301.11	10/5/1972	2.42	9/28/2000	0.8785
10/17/1972	301.11	10/6/1972	2.42	9/29/2000	0.8831
10/18/1972	301.11	10/10/1972	2.42	10/2/2000	0.8765
10/19/1972	301.02	10/11/1972	2.42	10/3/2000	0.8755
10/20/1972	300.75	10/12/1972	2.42	10/4/2000	0.8748
10/24/1972	301.02	10/13/1972	2.42	10/5/2000	0.869
10/25/1972	301.2	10/16/1972	2.41	10/6/2000	0.8683
10/26/1972	300.84	10/17/1972	2.41	10/9/2000	0.8683
10/27/1972	300.48	10/18/1972	2.41	10/10/2000	0.8717
10/30/1972	301.02	10/19/1972	2.39	10/11/2000	0.8682
10/31/1972	301.11	10/20/1972	2.39	10/12/2000	0.863
11/1/1972	301.02	10/24/1972	2.38	10/13/2000	0.855
11/2/1972	300.66	10/25/1972	2.36	10/16/2000	0.8495
11/3/1972	299.94	10/26/1972	2.34	10/17/2000	0.854
11/6/1972	301.02	10/27/1972	2.35	10/18/2000	0.8389
11/8/1972	301.02	10/30/1972	2.33	10/19/2000	0.8432
11/9/1972	301.02	10/31/1972	2.34	10/20/2000	0.8414
11/10/1972	300.93	11/1/1972	2.36	10/23/2000	0.8357
11/13/1972	301.02	11/2/1972	2.35	10/24/2000	0.8355
11/14/1972	301.02	11/3/1972	2.35	10/25/2000	0.8271
11/15/1972	301.11	11/6/1972	2.36	10/26/2000	0.8295
11/16/1972	301.11	11/8/1972	2.35	10/27/2000	0.8389
11/17/1972	301.02	11/9/1972	2.34	10/30/2000	0.8405
11/20/1972	301.11	11/10/1972	2.35	10/31/2000	0.8485
11/21/1972	301.11	11/13/1972	2.35	11/1/2000	0.8613
11/22/1972	301.11	11/14/1972	2.35	11/2/2000	0.858
11/24/1972	301.02	11/15/1972	2.36	11/3/2000	0.8668
11/27/1972	301.11	11/16/1972	2.36	11/6/2000	0.8619
11/28/1972	301.2	11/17/1972	2.35	11/7/2000	0.8603
11/29/1972	301.11	11/20/1972	2.35	11/8/2000	0.8552
11/30/1972	301.11	11/21/1972	2.35	11/9/2000	0.8672
12/1/1972	301.11	11/22/1972	2.35	11/10/2000	0.8596
12/4/1972	301.11	11/24/1972	2.35	11/13/2000	0.8568
12/5/1972	301.11	11/27/1972	2.35	11/14/2000	0.8582
12/6/1972	301.11	11/28/1972	2.35	11/15/2000	0.8576
12/7/1972	301.11	11/29/1972	2.35	11/16/2000	0.8533

12/8/1972	301.11	11/30/1972	2.35	11/17/2000	0.8481
12/11/1972	301.07	12/1/1972	2.35	11/20/2000	0.8508
12/12/1972	301.11	12/4/1972	2.35	11/21/2000	0.8432
12/13/1972	301.11	12/5/1972	2.34	11/22/2000	0.8448
12/14/1972	301.11	12/6/1972	2.34	11/24/2000	0.8383
12/15/1972	301.11	12/7/1972	2.34	11/27/2000	0.8523
12/18/1972	301.11	12/8/1972	2.34	11/28/2000	0.8561
12/19/1972	301.11	12/11/1972	2.34	11/29/2000	0.8569
12/20/1972	301.11	12/12/1972	2.34	11/30/2000	0.8726
12/21/1972	301.11	12/13/1972	2.34	12/1/2000	0.8793
12/22/1972	301.11	12/14/1972	2.34	12/4/2000	0.887
12/26/1972	301.39	12/15/1972	2.35	12/5/2000	0.8797
12/27/1972	302.02	12/18/1972	2.35	12/6/2000	0.8921
12/28/1972	302.02	12/19/1972	2.34	12/7/2000	0.8899
12/29/1972	301.66	12/20/1972	2.35	12/8/2000	0.8879
1/2/1973	301.39	12/21/1972	2.34	12/11/2000	0.8775
1/3/1973	301.43	12/22/1972	2.35	12/12/2000	0.8794
1/4/1973	301.2	12/26/1972	2.35	12/13/2000	0.8767
1/5/1973	301.3	12/27/1972	2.35	12/14/2000	0.8921
1/8/1973	302.21	12/28/1972	2.35	12/15/2000	0.8943
1/9/1973	302.07	12/29/1972	2.35	12/18/2000	0.8948
1/10/1973	301.84	1/2/1973	2.35	12/19/2000	0.8952
1/11/1973	301.48	1/3/1973	2.35	12/20/2000	0.9094
1/12/1973	301.66	1/4/1973	2.35	12/21/2000	0.9166
1/15/1973	301.66	1/5/1973	2.35	12/22/2000	0.9231
1/16/1973	301.93	1/8/1973	2.35	12/26/2000	0.9307
1/17/1973	302.11	1/9/1973	2.35	12/27/2000	0.9304
1/18/1973	302.21	1/10/1973	2.35	12/28/2000	0.9295
1/19/1973	302.57	1/11/1973	2.35	12/29/2000	0.9422
1/22/1973	302.48	1/12/1973	2.35	1/2/2001	0.951
1/23/1973	301.66	1/15/1973	2.35	1/3/2001	0.927
1/24/1973	302.11	1/16/1973	2.35	1/4/2001	0.9494
1/25/1973	301.84	1/17/1973	2.35	1/5/2001	0.9573
1/26/1973	301.75	1/18/1973	2.35	1/8/2001	0.9469
1/29/1973	301.66	1/19/1973	2.35	1/9/2001	0.9438
1/30/1973	301.39	1/22/1973	2.35	1/10/2001	0.9363
1/31/1973	301.39	1/23/1973	2.36	1/11/2001	0.9523
2/1/1973	300.93	1/24/1973	2.36	1/12/2001	0.9515
2/2/1973	299.58	1/25/1973	2.36	1/16/2001	0.942
2/5/1973	300.75	1/26/1973	2.36	1/17/2001	0.9356
2/6/1973	299.85	1/29/1973	2.37	1/18/2001	0.9429
2/7/1973	299.85	1/30/1973	2.38	1/19/2001	0.9338
2/8/1973	299.4	1/31/1973	2.38	1/22/2001	0.9384
2/9/1973	293.26	2/1/1973	2.39	1/23/2001	0.9364

2/13/1973	266.67	2/2/1973	2.36	1/24/2001	0.9215
2/14/1973	265.96	2/5/1973	2.38	1/25/2001	0.9239
2/15/1973	263.02	2/6/1973	2.38	1/26/2001	0.9238
2/16/1973	263.85	2/7/1973	2.38	1/29/2001	0.9165
2/20/1973	265.96	2/8/1973	2.38	1/30/2001	0.9263
2/21/1973	264.9	2/9/1973	2.38	1/31/2001	0.9368
2/22/1973	265.46	2/13/1973	2.44	2/1/2001	0.938
2/23/1973	264.9	2/14/1973	2.47	2/2/2001	0.9358
2/26/1973	265.6	2/15/1973	2.45	2/5/2001	0.9373
2/27/1973	265.96	2/16/1973	2.43	2/6/2001	0.9311
2/28/1973	265.67	2/20/1973	2.44	2/7/2001	0.9283
3/1/1973	265.6	2/21/1973	2.44	2/8/2001	0.9178
3/2/1973	262.12	2/22/1973	2.46	2/9/2001	0.9244
3/5/1973	259.07	2/23/1973	2.47	2/12/2001	0.9316
3/6/1973	261.78	2/26/1973	2.47	2/13/2001	0.9195
3/7/1973	261.92	2/27/1973	2.47	2/14/2001	0.9176
3/8/1973	261.44	2/28/1973	2.49	2/15/2001	0.9047
3/9/1973	260.42	3/1/1973	2.5	2/16/2001	0.9141
3/12/1973	257.07	3/2/1973	2.5	2/20/2001	0.9121
3/13/1973	254.97	3/5/1973	2.45	2/21/2001	0.9087
3/14/1973	254.45	3/6/1973	2.46	2/22/2001	0.9048
3/15/1973	255.75	3/7/1973	2.47	2/23/2001	0.9173
3/16/1973	260.08	3/8/1973	2.47	2/26/2001	0.9104
3/19/1973	263.16	3/9/1973	2.47	2/27/2001	0.9186
3/20/1973	263.16	3/12/1973	2.47	2/28/2001	0.9232
3/21/1973	263.16	3/13/1973	2.47	3/1/2001	0.9298
3/22/1973	263.5	3/14/1973	2.46	3/2/2001	0.9354
3/23/1973	266.03	3/15/1973	2.46	3/5/2001	0.9284
3/26/1973	265.53	3/16/1973	2.46	3/6/2001	0.934
3/27/1973	265.39	3/19/1973	2.46	3/7/2001	0.9294
3/28/1973	265.6	3/20/1973	2.47	3/8/2001	0.9324
3/29/1973	265.67	3/21/1973	2.47	3/9/2001	0.933
3/30/1973	265.96	3/22/1973	2.47	3/12/2001	0.9279
4/2/1973	266.03	3/23/1973	2.47	3/13/2001	0.9149
4/3/1973	265.46	3/26/1973	2.48	3/14/2001	0.9116
4/4/1973	264.97	3/27/1973	2.48	3/15/2001	0.8965
4/5/1973	264.55	3/28/1973	2.48	3/16/2001	0.8972
4/6/1973	264.76	3/29/1973	2.48	3/19/2001	0.899
4/9/1973	265.53	3/30/1973	2.48	3/20/2001	0.9093
4/10/1973	265.53	4/2/1973	2.48	3/21/2001	0.8956
4/11/1973	265.67	4/3/1973	2.48	3/22/2001	0.8886
4/12/1973	266.03	4/4/1973	2.48	3/23/2001	0.8901
4/13/1973	265.89	4/5/1973	2.48	3/26/2001	0.896
4/16/1973	265.6	4/6/1973	2.48	3/27/2001	0.893

4/17/1973	265.46	4/9/1973	2.48	3/28/2001	0.886
4/18/1973	265.46	4/10/1973	2.49	3/29/2001	0.883
4/19/1973	265.53	4/11/1973	2.49	3/30/2001	0.8759
4/20/1973	265.6	4/12/1973	2.48	4/2/2001	0.8794
4/23/1973	265.6	4/13/1973	2.48	4/3/2001	0.8976
4/24/1973	265.46	4/16/1973	2.48	4/4/2001	0.901
4/25/1973	265.46	4/17/1973	2.48	4/5/2001	0.8961
4/26/1973	265.6	4/18/1973	2.48	4/6/2001	0.9042
4/27/1973	265.6	4/19/1973	2.48	4/9/2001	0.8968
4/30/1973	265.53	4/20/1973	2.48	4/10/2001	0.8888
5/1/1973	265.53	4/23/1973	2.48	4/11/2001	0.888
5/2/1973	265.53	4/24/1973	2.48	4/12/2001	0.8915
5/3/1973	265.53	4/25/1973	2.49	4/16/2001	0.888
5/4/1973	265.53	4/26/1973	2.49	4/17/2001	0.8834
5/7/1973	265.53	4/27/1973	2.49	4/18/2001	0.8824
5/8/1973	265.67	4/30/1973	2.49	4/19/2001	0.898
5/9/1973	265.04	5/1/1973	2.49	4/20/2001	0.9018
5/10/1973	265.04	5/2/1973	2.49	4/23/2001	0.8976
5/11/1973	265.46	5/3/1973	2.49	4/24/2001	0.8939
5/14/1973	264.76	5/4/1973	2.49	4/25/2001	0.8968
5/15/1973	262.47	5/7/1973	2.49	4/26/2001	0.9029
5/16/1973	262.95	5/8/1973	2.5	4/27/2001	0.8918
5/17/1973	264.48	5/9/1973	2.5	4/30/2001	0.8868
5/18/1973	264.27	5/10/1973	2.51	5/1/2001	0.8933
5/21/1973	262.95	5/11/1973	2.51	5/2/2001	0.8939
5/22/1973	263.57	5/14/1973	2.54	5/3/2001	0.8896
5/23/1973	264.2	5/15/1973	2.56	5/4/2001	0.8924
5/24/1973	264.55	5/16/1973	2.54	5/7/2001	0.8905
5/25/1973	264.83	5/17/1973	2.55	5/8/2001	0.8846
5/29/1973	264.9	5/18/1973	2.55	5/9/2001	0.8853
5/30/1973	264.83	5/21/1973	2.57	5/10/2001	0.8813
5/31/1973	264.69	5/22/1973	2.56	5/11/2001	0.8752
6/1/1973	264.06	5/23/1973	2.56	5/14/2001	0.8742
6/4/1973	262.88	5/24/1973	2.55	5/15/2001	0.8785
6/5/1973	262.88	5/25/1973	2.54	5/16/2001	0.8833
6/6/1973	264.13	5/29/1973	2.56	5/17/2001	0.8828
6/7/1973	264.27	5/30/1973	2.56	5/18/2001	0.8804
6/8/1973	264.41	5/31/1973	2.57	5/21/2001	0.8772
6/11/1973	264.69	6/1/1973	2.57	5/22/2001	0.8647
6/12/1973	264.69	6/4/1973	2.58	5/23/2001	0.8568
6/13/1973	264.62	6/5/1973	2.58	5/24/2001	0.856
6/14/1973	264.69	6/6/1973	2.57	5/25/2001	0.8604
6/15/1973	264.69	6/7/1973	2.57	5/29/2001	0.8552
6/18/1973	264.69	6/8/1973	2.57	5/30/2001	0.8568

6/19/1973	264.83	6/11/1973	2.57	5/31/2001	0.8458
6/20/1973	264.97	6/12/1973	2.57	6/1/2001	0.846
6/21/1973	265.04	6/13/1973	2.57	6/4/2001	0.8462
6/22/1973	265.04	6/14/1973	2.58	6/5/2001	0.8542
6/25/1973	265.18	6/15/1973	2.58	6/6/2001	0.8482
6/26/1973	265.18	6/18/1973	2.58	6/7/2001	0.8502
6/27/1973	265.18	6/19/1973	2.57	6/8/2001	0.8504
6/28/1973	265.18	6/20/1973	2.57	6/11/2001	0.843
6/29/1973	263.16	6/21/1973	2.57	6/12/2001	0.8536
7/2/1973	265.25	6/22/1973	2.57	6/13/2001	0.8545
7/3/1973	265.04	6/25/1973	2.58	6/14/2001	0.8625
7/5/1973	265.11	6/26/1973	2.58	6/15/2001	0.861
7/6/1973	262.12	6/27/1973	2.58	6/18/2001	0.8612
7/9/1973	259.4	6/28/1973	2.58	6/19/2001	0.8535
7/10/1973	263.16	6/29/1973	2.58	6/20/2001	0.8547
7/11/1973	264.83	7/2/1973	2.58	6/21/2001	0.8548
7/12/1973	264.76	7/3/1973	2.58	6/22/2001	0.8571
7/13/1973	265.04	7/5/1973	2.57	6/25/2001	0.8591
7/16/1973	265.11	7/6/1973	2.56	6/26/2001	0.8631
7/17/1973	265.25	7/9/1973	2.56	6/27/2001	0.8593
7/18/1973	265.11	7/10/1973	2.55	6/28/2001	0.8439
7/19/1973	265.18	7/11/1973	2.55	6/29/2001	0.8493
7/20/1973	265.6	7/12/1973	2.54	7/2/2001	0.8471
7/23/1973	266.17	7/13/1973	2.54	7/3/2001	0.8477
7/24/1973	265.6	7/16/1973	2.55	7/5/2001	0.8369
7/25/1973	265.53	7/17/1973	2.54	7/6/2001	0.8469
7/26/1973	265.6	7/18/1973	2.54	7/9/2001	0.8512
7/27/1973	264.76	7/19/1973	2.53	7/10/2001	0.855
7/30/1973	263.57	7/20/1973	2.54	7/11/2001	0.8598
7/31/1973	263.44	7/23/1973	2.54	7/12/2001	0.8536
8/1/1973	263.44	7/24/1973	2.52	7/13/2001	0.8547
8/2/1973	264.76	7/25/1973	2.5	7/16/2001	0.8529
8/3/1973	265.39	7/26/1973	2.49	7/17/2001	0.8588
8/6/1973	265.11	7/27/1973	2.5	7/18/2001	0.8731
8/7/1973	265.25	7/30/1973	2.5	7/19/2001	0.8704
8/8/1973	265.18	7/31/1973	2.5	7/20/2001	0.8714
8/9/1973	265.11	8/1/1973	2.52	7/23/2001	0.8685
8/10/1973	265.25	8/2/1973	2.52	7/24/2001	0.8746
8/13/1973	265.46	8/3/1973	2.51	7/25/2001	0.8803
8/14/1973	265.46	8/6/1973	2.49	7/26/2001	0.878
8/15/1973	265.46	8/7/1973	2.5	7/27/2001	0.8777
8/16/1973	265.39	8/8/1973	2.5	7/30/2001	0.8742
8/17/1973	265.53	8/9/1973	2.48	7/31/2001	0.8756
8/20/1973	265.6	8/10/1973	2.48	8/1/2001	0.881

8/21/1973	265.18	8/13/1973	2.48	8/2/2001	0.8834
8/22/1973	265.25	8/14/1973	2.47	8/3/2001	0.8839
8/23/1973	265.25	8/15/1973	2.46	8/6/2001	0.8816
8/24/1973	265.25	8/16/1973	2.46	8/7/2001	0.8774
8/27/1973	265.32	8/17/1973	2.46	8/8/2001	0.8802
8/28/1973	265.32	8/20/1973	2.48	8/9/2001	0.8921
8/29/1973	265.32	8/21/1973	2.47	8/10/2001	0.893
8/30/1973	265.39	8/22/1973	2.47	8/13/2001	0.8959
8/31/1973	265.39	8/23/1973	2.46	8/14/2001	0.9029
9/4/1973	265.46	8/24/1973	2.46	8/15/2001	0.9148
9/5/1973	265.39	8/27/1973	2.46	8/16/2001	0.9119
9/6/1973	265.39	8/28/1973	2.46	8/17/2001	0.918
9/7/1973	265.39	8/29/1973	2.47	8/20/2001	0.9143
9/10/1973	265.39	8/30/1973	2.46	8/21/2001	0.9176
9/11/1973	265.46	8/31/1973	2.46	8/22/2001	0.9148
9/12/1973	265.6	9/4/1973	2.44	8/23/2001	0.9151
9/13/1973	265.6	9/5/1973	2.42	8/24/2001	0.9137
9/14/1973	265.6	9/6/1973	2.42	8/27/2001	0.9112
9/17/1973	265.53	9/7/1973	2.42	8/28/2001	0.9122
9/18/1973	265.53	9/10/1973	2.41	8/29/2001	0.909
9/19/1973	265.46	9/11/1973	2.41	8/30/2001	0.9161
9/20/1973	265.39	9/12/1973	2.41	8/31/2001	0.9125
9/21/1973	265.25	9/13/1973	2.41	9/4/2001	0.888
9/24/1973	265.39	9/14/1973	2.41	9/5/2001	0.885
9/25/1973	265.46	9/17/1973	2.41	9/6/2001	0.8964
9/26/1973	265.53	9/18/1973	2.42	9/7/2001	0.9071
9/27/1973	265.6	9/19/1973	2.42	9/10/2001	0.8977
9/28/1973	265.6	9/20/1973	2.42	9/11/2001	0.9146
10/1/1973	265.6	9/21/1973	2.42	9/12/2001	0.9069
10/2/1973	265.75	9/24/1973	2.42	9/13/2001	0.9113
10/3/1973	265.89	9/25/1973	2.42	9/14/2001	0.921
10/4/1973	265.96	9/26/1973	2.42	9/17/2001	0.9235
10/5/1973	266.17	9/27/1973	2.42	9/18/2001	0.9273
10/9/1973	266.31	9/28/1973	2.41	9/19/2001	0.9275
10/10/1973	266.31	10/1/1973	2.41	9/20/2001	0.9273
10/11/1973	266.24	10/2/1973	2.41	9/21/2001	0.9147
10/12/1973	266.24	10/3/1973	2.41	9/24/2001	0.9167
10/15/1973	266.45	10/4/1973	2.41	9/25/2001	0.9223
10/16/1973	266.45	10/5/1973	2.41	9/26/2001	0.923
10/17/1973	266.38	10/9/1973	2.41	9/27/2001	0.9178
10/18/1973	266.31	10/10/1973	2.42	9/28/2001	0.9112
10/19/1973	266.38	10/11/1973	2.43	10/1/2001	0.9171
10/23/1973	266.45	10/12/1973	2.43	10/2/2001	0.9188
10/24/1973	266.38	10/15/1973	2.43	10/3/2001	0.9143

10/25/1973	266.45	10/16/1973	2.44	10/4/2001	0.9181
10/26/1973	266.67	10/17/1973	2.45	10/5/2001	0.9181
10/29/1973	266.74	10/18/1973	2.44	10/8/2001	0.921
10/30/1973	266.95	10/19/1973	2.44	10/9/2001	0.9125
10/31/1973	266.95	10/23/1973	2.45	10/10/2001	0.9102
11/1/1973	270.27	10/24/1973	2.44	10/11/2001	0.9021
11/2/1973	276.01	10/25/1973	2.44	10/12/2001	0.911
11/5/1973	275.18	10/26/1973	2.44	10/15/2001	0.9086
11/7/1973	275.18	10/29/1973	2.42	10/16/2001	0.9082
11/8/1973	275.25	10/30/1973	2.43	10/17/2001	0.9035
11/9/1973	275.33	10/31/1973	2.44	10/18/2001	0.9039
11/12/1973	275.25	11/1/1973	2.43	10/19/2001	0.8987
11/13/1973	280.19	11/2/1973	2.43	10/22/2001	0.8919
11/14/1973	280.66	11/5/1973	2.43	10/23/2001	0.8903
11/15/1973	280.27	11/7/1973	2.42	10/24/2001	0.8936
11/16/1973	280.11	11/8/1973	2.42	10/25/2001	0.8923
11/19/1973	280.11	11/9/1973	2.4	10/26/2001	0.893
11/20/1973	280.43	11/12/1973	2.39	10/29/2001	0.9045
11/21/1973	280.11	11/13/1973	2.39	10/30/2001	0.9045
11/23/1973	280.66	11/14/1973	2.4	10/31/2001	0.8996
11/26/1973	280.11	11/15/1973	2.4	11/1/2001	0.9017
11/27/1973	280.11	11/16/1973	2.39	11/2/2001	0.9029
11/28/1973	279.8	11/19/1973	2.39	11/5/2001	0.8978
11/29/1973	280.11	11/20/1973	2.39	11/6/2001	0.8943
11/30/1973	280.11	11/21/1973	2.39	11/7/2001	0.8983
12/3/1973	280.11	11/23/1973	2.35	11/8/2001	0.8923
12/4/1973	280.11	11/26/1973	2.34	11/9/2001	0.8941
12/5/1973	280.11	11/27/1973	2.36	11/12/2001	0.8939
12/6/1973	280.11	11/28/1973	2.34	11/13/2001	0.8802
12/7/1973	280.11	11/29/1973	2.34	11/14/2001	0.8824
12/10/1973	280.11	11/30/1973	2.34	11/15/2001	0.8817
12/11/1973	280.11	12/3/1973	2.34	11/16/2001	0.8842
12/12/1973	280.03	12/4/1973	2.33	11/19/2001	0.8784
12/13/1973	280.11	12/5/1973	2.34	11/20/2001	0.8833
12/14/1973	280.11	12/6/1973	2.34	11/21/2001	0.8783
12/17/1973	280.11	12/7/1973	2.33	11/23/2001	0.8775
12/18/1973	280.11	12/10/1973	2.31	11/26/2001	0.88
12/19/1973	280.11	12/11/1973	2.31	11/27/2001	0.8831
12/20/1973	280.11	12/12/1973	2.31	11/28/2001	0.8877
12/21/1973	280.11	12/13/1973	2.32	11/29/2001	0.8872
12/24/1973	280.35	12/14/1973	2.31	11/30/2001	0.8964
12/26/1973	280.27	12/17/1973	2.31	12/3/2001	0.8913
12/27/1973	280.66	12/18/1973	2.31	12/4/2001	0.8901
12/28/1973	280.43	12/19/1973	2.31	12/5/2001	0.8883

12/31/1973	280.27	12/20/1973	2.31	12/6/2001	0.8948
1/2/1974	280.82	12/21/1973	2.31	12/7/2001	0.8897
1/3/1974	283.69	12/24/1973	2.31	12/10/2001	0.8906
1/4/1974	282.09	12/26/1973	2.31	12/11/2001	0.8927
1/7/1974	300.3	12/27/1973	2.31	12/12/2001	0.8983
1/8/1974	299.94	12/28/1973	2.32	12/13/2001	0.893
1/9/1974	299.94	12/31/1973	2.32	12/14/2001	0.9031
1/10/1974	299.94	1/2/1974	2.3	12/17/2001	0.9019
1/11/1974	300.03	1/3/1974	2.29	12/18/2001	0.9033
1/14/1974	300.12	1/4/1974	2.28	12/19/2001	0.9007
1/15/1974	300.12	1/7/1974	2.23	12/20/2001	0.8997
1/16/1974	300.12	1/8/1974	2.23	12/21/2001	0.8886
1/17/1974	300.12	1/9/1974	2.24	12/24/2001	0.8772
1/18/1974	300.12	1/10/1974	2.24	12/26/2001	0.8802
1/21/1974	305.34	1/11/1974	2.25	12/27/2001	0.8829
1/22/1974	304.88	1/14/1974	2.23	12/28/2001	0.8851
1/23/1974	303.58	1/15/1974	2.19	12/31/2001	0.8898
1/24/1974	300.12	1/16/1974	2.18	1/2/2002	0.9033
1/25/1974	299.8	1/17/1974	2.18	1/3/2002	0.8981
1/28/1974	299.85	1/18/1974	2.19	1/4/2002	0.8943
1/29/1974	300.03	1/21/1974	2.17	1/7/2002	0.8934
1/30/1974	299.22	1/22/1974	2.18	1/8/2002	0.893
1/31/1974	298.77	1/23/1974	2.19	1/9/2002	0.891
2/1/1974	298.86	1/24/1974	2.2	1/10/2002	0.8911
2/4/1974	297	1/25/1974	2.2	1/11/2002	0.8922
2/5/1974	293.69	1/28/1974	2.21	1/14/2002	0.8944
2/6/1974	297.62	1/29/1974	2.22	1/15/2002	0.8823
2/7/1974	296.82	1/30/1974	2.26	1/16/2002	0.8821
2/8/1974	296.3	1/31/1974	2.29	1/17/2002	0.8811
2/11/1974	295.51	2/1/1974	2.28	1/18/2002	0.8842
2/13/1974	291.89	2/4/1974	2.26	1/22/2002	0.8861
2/14/1974	291.55	2/5/1974	2.25	1/23/2002	0.8782
2/15/1974	293.17	2/6/1974	2.23	1/24/2002	0.8777
2/19/1974	290.11	2/7/1974	2.24	1/25/2002	0.8659
2/20/1974	289.02	2/8/1974	2.24	1/28/2002	0.8619
2/21/1974	282.09	2/11/1974	2.24	1/29/2002	0.8654
2/22/1974	280.58	2/13/1974	2.27	1/30/2002	0.8611
2/25/1974	283.37	2/14/1974	2.27	1/31/2002	0.8582
2/26/1974	286.53	2/15/1974	2.28	2/1/2002	0.8617
2/27/1974	287.03	2/19/1974	2.28	2/4/2002	0.8702
2/28/1974	288.43	2/20/1974	2.29	2/5/2002	0.8666
3/1/1974	292.06	2/21/1974	2.3	2/6/2002	0.8676
3/4/1974	292.74	2/22/1974	2.32	2/7/2002	0.8703
3/5/1974	289.44	2/25/1974	2.29	2/8/2002	0.8728

3/6/1974	287.03	2/26/1974	2.31	2/11/2002	0.8765
3/7/1974	286.86	2/27/1974	2.3	2/12/2002	0.877
3/8/1974	287.19	2/28/1974	2.3	2/13/2002	0.8712
3/11/1974	285.71	3/1/1974	2.29	2/14/2002	0.8737
3/12/1974	281.69	3/4/1974	2.28	2/15/2002	0.8734
3/13/1974	282.33	3/5/1974	2.32	2/19/2002	0.8766
3/14/1974	282.89	3/6/1974	2.33	2/20/2002	0.8691
3/15/1974	282.49	3/7/1974	2.32	2/21/2002	0.8698
3/18/1974	281.93	3/8/1974	2.32	2/22/2002	0.8756
3/19/1974	280.98	3/11/1974	2.32	2/25/2002	0.8689
3/20/1974	280.19	3/12/1974	2.33	2/26/2002	0.8638
3/21/1974	279.1	3/13/1974	2.35	2/27/2002	0.8654
3/22/1974	276.78	3/14/1974	2.35	2/28/2002	0.8688
3/25/1974	275.18	3/15/1974	2.33	3/1/2002	0.8652
3/26/1974	274.88	3/18/1974	2.33	3/4/2002	0.8694
3/27/1974	275.48	3/19/1974	2.33	3/5/2002	0.8716
3/28/1974	274.42	3/20/1974	2.35	3/6/2002	0.8764
3/29/1974	276.09	3/21/1974	2.36	3/7/2002	0.8814
4/1/1974	280.11	3/22/1974	2.34	3/8/2002	0.8739
4/2/1974	275.48	3/25/1974	2.37	3/11/2002	0.875
4/3/1974	275.86	3/26/1974	2.37	3/12/2002	0.876
4/4/1974	278.32	3/27/1974	2.38	3/13/2002	0.8756
4/5/1974	279.33	3/28/1974	2.4	3/14/2002	0.8824
4/8/1974	278.01	3/29/1974	2.39	3/15/2002	0.8824
4/9/1974	279.25	4/1/1974	2.4	3/18/2002	0.8825
4/10/1974	278.01	4/2/1974	2.4	3/19/2002	0.8823
4/11/1974	276.78	4/3/1974	2.4	3/20/2002	0.8854
4/12/1974	278.55	4/4/1974	2.39	3/21/2002	0.8821
4/15/1974	278.55	4/5/1974	2.39	3/22/2002	0.8772
4/16/1974	276.93	4/8/1974	2.39	3/25/2002	0.8769
4/17/1974	276.4	4/9/1974	2.38	3/26/2002	0.8769
4/18/1974	276.4	4/10/1974	2.36	3/27/2002	0.8724
4/19/1974	276.93	4/11/1974	2.36	3/28/2002	0.8704
4/22/1974	277.39	4/12/1974	2.36	4/1/2002	0.8804
4/23/1974	275.56	4/15/1974	2.36	4/2/2002	0.879
4/24/1974	276.24	4/16/1974	2.36	4/3/2002	0.8808
4/25/1974	278.16	4/17/1974	2.37	4/4/2002	0.8781
4/26/1974	279.8	4/18/1974	2.37	4/5/2002	0.878
4/29/1974	279.33	4/19/1974	2.38	4/8/2002	0.8748
4/30/1974	279.64	4/22/1974	2.39	4/9/2002	0.8804
5/1/1974	279.41	4/23/1974	2.4	4/10/2002	0.8799
5/2/1974	279.96	4/24/1974	2.41	4/11/2002	0.8826
5/3/1974	279.8	4/25/1974	2.4	4/12/2002	0.8791
5/6/1974	279.41	4/26/1974	2.41	4/15/2002	0.8792

5/7/1974	279.56	4/29/1974	2.43	4/16/2002	0.8828
5/8/1974	277.62	4/30/1974	2.42	4/17/2002	0.8904
5/9/1974	277.62	5/1/1974	2.42	4/18/2002	0.891
5/10/1974	277.62	5/2/1974	2.42	4/19/2002	0.8918
5/13/1974	277.62	5/3/1974	2.42	4/22/2002	0.8892
5/14/1974	277.78	5/6/1974	2.44	4/23/2002	0.8885
5/15/1974	277.39	5/7/1974	2.42	4/24/2002	0.8928
5/16/1974	277.62	5/8/1974	2.43	4/25/2002	0.8975
5/17/1974	277.7	5/9/1974	2.43	4/26/2002	0.9019
5/20/1974	278.24	5/10/1974	2.43	4/29/2002	0.9034
5/21/1974	279.1	5/13/1974	2.43	4/30/2002	0.8999
5/22/1974	279.88	5/14/1974	2.42	5/1/2002	0.9056
5/23/1974	279.56	5/15/1974	2.42	5/2/2002	0.9031
5/24/1974	279.49	5/16/1974	2.41	5/3/2002	0.9171
5/28/1974	279.33	5/17/1974	2.41	5/6/2002	0.9178
5/29/1974	279.72	5/20/1974	2.41	5/7/2002	0.9152
5/30/1974	280.9	5/21/1974	2.41	5/8/2002	0.9038
5/31/1974	281.93	5/22/1974	2.41	5/9/2002	0.9092
6/3/1974	283.69	5/23/1974	2.41	5/10/2002	0.9138
6/4/1974	282.89	5/24/1974	2.4	5/13/2002	0.9111
6/5/1974	281.85	5/28/1974	2.39	5/14/2002	0.9024
6/6/1974	281.93	5/29/1974	2.39	5/15/2002	0.9124
6/7/1974	282.65	5/30/1974	2.39	5/16/2002	0.9116
6/10/1974	282.17	5/31/1974	2.4	5/17/2002	0.9204
6/11/1974	282.25	6/3/1974	2.4	5/20/2002	0.9207
6/12/1974	282.97	6/4/1974	2.4	5/21/2002	0.9196
6/13/1974	282.49	6/5/1974	2.41	5/22/2002	0.9255
6/14/1974	282.57	6/6/1974	2.41	5/23/2002	0.9211
6/17/1974	282.73	6/7/1974	2.4	5/24/2002	0.9208
6/18/1974	282.73	6/10/1974	2.4	5/28/2002	0.9283
6/19/1974	282.65	6/11/1974	2.4	5/29/2002	0.9354
6/20/1974	282.89	6/12/1974	2.39	5/30/2002	0.937
6/21/1974	283.21	6/13/1974	2.39	5/31/2002	0.9338
6/24/1974	283.61	6/14/1974	2.39	6/3/2002	0.9404
6/25/1974	283.85	6/17/1974	2.39	6/4/2002	0.9392
6/26/1974	284.09	6/18/1974	2.39	6/5/2002	0.939
6/27/1974	283.93	6/19/1974	2.39	6/6/2002	0.9475
6/28/1974	284.25	6/20/1974	2.39	6/7/2002	0.9433
7/1/1974	285.31	6/21/1974	2.38	6/10/2002	0.9442
7/2/1974	286.61	6/24/1974	2.36	6/11/2002	0.948
7/3/1974	285.88	6/25/1974	2.37	6/12/2002	0.9435
7/5/1974	287.36	6/26/1974	2.38	6/13/2002	0.9431
7/8/1974	287.94	6/27/1974	2.39	6/14/2002	0.9455
7/9/1974	288.43	6/28/1974	2.39	6/17/2002	0.944

7/10/1974	290.7	7/1/1974	2.39	6/18/2002	0.9515
7/11/1974	291.97	7/2/1974	2.4	6/19/2002	0.957
7/12/1974	289.18	7/3/1974	2.4	6/20/2002	0.9649
7/15/1974	288.85	7/5/1974	2.39	6/21/2002	0.9713
7/16/1974	288.1	7/8/1974	2.39	6/24/2002	0.9702
7/17/1974	289.94	7/9/1974	2.39	6/25/2002	0.9792
7/18/1974	290.36	7/10/1974	2.39	6/26/2002	0.9799
7/19/1974	290.7	7/11/1974	2.38	6/27/2002	0.9886
7/22/1974	291.29	7/12/1974	2.39	6/28/2002	0.9916
7/23/1974	292.74	7/15/1974	2.39	7/1/2002	0.9913
7/24/1974	292.83	7/16/1974	2.39	7/2/2002	0.9859
7/25/1974	293.94	7/17/1974	2.39	7/3/2002	0.9801
7/26/1974	295.42	7/18/1974	2.39	7/5/2002	0.9728
7/29/1974	298.24	7/19/1974	2.39	7/8/2002	0.9895
7/30/1974	297.53	7/22/1974	2.39	7/9/2002	0.9933
7/31/1974	298.24	7/23/1974	2.39	7/10/2002	0.9888
8/1/1974	299.58	7/24/1974	2.39	7/11/2002	0.9893
8/2/1974	300.12	7/25/1974	2.39	7/12/2002	0.9912
8/5/1974	300.21	7/26/1974	2.39	7/15/2002	1.0036
8/6/1974	300.75	7/29/1974	2.39	7/16/2002	1.012
8/7/1974	302.11	7/30/1974	2.38	7/17/2002	1.007
8/8/1974	302.75	7/31/1974	2.39	7/18/2002	1.0112
8/9/1974	302.57	8/1/1974	2.38	7/19/2002	1.0117
8/12/1974	302.11	8/2/1974	2.38	7/22/2002	1.0082
8/13/1974	301.84	8/5/1974	2.38	7/23/2002	0.9885
8/14/1974	302.48	8/6/1974	2.38	7/24/2002	0.9951
8/15/1974	302.75	8/7/1974	2.38	7/25/2002	1.0044
8/16/1974	302.94	8/8/1974	2.36	7/26/2002	0.9869
8/19/1974	303.12	8/9/1974	2.37	7/29/2002	0.9806
8/20/1974	303.12	8/12/1974	2.37	7/30/2002	0.9832
8/21/1974	303.49	8/13/1974	2.36	7/31/2002	0.9771
8/22/1974	303.86	8/14/1974	2.36	8/1/2002	0.9844
8/23/1974	303.12	8/15/1974	2.34	8/2/2002	0.9864
8/26/1974	302.85	8/16/1974	2.34	8/5/2002	0.9799
8/27/1974	302.11	8/19/1974	2.32	8/6/2002	0.9662
8/28/1974	302.48	8/20/1974	2.32	8/7/2002	0.9749
8/29/1974	302.94	8/21/1974	2.32	8/8/2002	0.967
8/30/1974	302.94	8/22/1974	2.31	8/9/2002	0.9701
9/3/1974	302.66	8/23/1974	2.32	8/12/2002	0.9787
9/4/1974	302.75	8/26/1974	2.32	8/13/2002	0.984
9/5/1974	302.57	8/27/1974	2.31	8/14/2002	0.9797
9/6/1974	302.66	8/28/1974	2.32	8/15/2002	0.982
9/9/1974	302.48	8/29/1974	2.32	8/16/2002	0.9847
9/10/1974	302.75	8/30/1974	2.32	8/19/2002	0.9762

9/11/1974	302.11	9/3/1974	2.31	8/20/2002	0.9788
9/12/1974	301.2	9/4/1974	2.31	8/21/2002	0.9804
9/13/1974	299.58	9/5/1974	2.31	8/22/2002	0.9688
9/16/1974	299.4	9/6/1974	2.31	8/23/2002	0.973
9/17/1974	296.12	9/9/1974	2.31	8/26/2002	0.9715
9/18/1974	296.03	9/10/1974	2.32	8/27/2002	0.9829
9/19/1974	296.82	9/11/1974	2.32	8/28/2002	0.9791
9/20/1974	295.86	9/12/1974	2.32	8/29/2002	0.9847
9/23/1974	295.86	9/13/1974	2.31	8/30/2002	0.9821
9/24/1974	294.81	9/16/1974	2.31	9/3/2002	0.9969
9/25/1974	296.21	9/17/1974	2.32	9/4/2002	0.9929
9/26/1974	296.74	9/18/1974	2.32	9/5/2002	0.9916
9/27/1974	296.74	9/19/1974	2.32	9/6/2002	0.9816
9/30/1974	298.33	9/20/1974	2.31	9/9/2002	0.9793
10/1/1974	298.15	9/23/1974	2.32	9/10/2002	0.9752
10/2/1974	297.97	9/24/1974	2.31	9/11/2002	0.976
10/3/1974	299.04	9/25/1974	2.32	9/12/2002	0.9818
10/4/1974	299.04	9/26/1974	2.32	9/13/2002	0.9716
10/7/1974	300.03	9/27/1974	2.33	9/16/2002	0.9691
10/8/1974	299.76	9/30/1974	2.33	9/17/2002	0.9743
10/9/1974	298.69	10/1/1974	2.34	9/18/2002	0.9777
10/10/1974	298.77	10/2/1974	2.33	9/19/2002	0.9862
10/11/1974	299.13	10/3/1974	2.33	9/20/2002	0.9819
10/15/1974	299.13	10/4/1974	2.34	9/23/2002	0.9781
10/16/1974	299.04	10/7/1974	2.34	9/24/2002	0.9811
10/17/1974	298.95	10/8/1974	2.33	9/25/2002	0.9762
10/18/1974	299.31	10/9/1974	2.34	9/26/2002	0.976
10/21/1974	299.67	10/10/1974	2.33	9/27/2002	0.9802
10/22/1974	299.94	10/11/1974	2.33	9/30/2002	0.9874
10/23/1974	299.67	10/15/1974	2.33	10/1/2002	0.9825
10/24/1974	299.94	10/16/1974	2.33	10/2/2002	0.9865
10/25/1974	299.85	10/17/1974	2.33	10/3/2002	0.9876
10/28/1974	300.12	10/18/1974	2.33	10/4/2002	0.979
10/29/1974	299.94	10/21/1974	2.33	10/7/2002	0.9832
10/30/1974	299.94	10/22/1974	2.33	10/8/2002	0.9786
10/31/1974	299.94	10/23/1974	2.33	10/9/2002	0.9893
11/1/1974	300.48	10/24/1974	2.33	10/10/2002	0.9862
11/4/1974	300.48	10/25/1974	2.33	10/11/2002	0.9872
11/6/1974	300.48	10/28/1974	2.33	10/14/2002	0.9869
11/7/1974	299.76	10/29/1974	2.33	10/15/2002	0.9815
11/8/1974	299.67	10/30/1974	2.34	10/16/2002	0.9816
11/12/1974	300.3	10/31/1974	2.34	10/17/2002	0.9705
11/13/1974	300.12	11/1/1974	2.34	10/18/2002	0.9717
11/14/1974	300.3	11/4/1974	2.34	10/21/2002	0.9731

11/15/1974	299.94	11/6/1974	2.35	10/22/2002	0.9775
11/18/1974	299.67	11/7/1974	2.35	10/23/2002	0.9763
11/19/1974	299.94	11/8/1974	2.34	10/24/2002	0.9779
11/20/1974	299.94	11/12/1974	2.3	10/25/2002	0.9758
11/21/1974	299.94	11/13/1974	2.3	10/28/2002	0.9845
11/22/1974	299.85	11/14/1974	2.31	10/29/2002	0.983
11/25/1974	300.21	11/15/1974	2.31	10/30/2002	0.9837
11/26/1974	300.12	11/18/1974	2.33	10/31/2002	0.99
11/27/1974	299.85	11/19/1974	2.32	11/1/2002	0.9961
11/29/1974	300.3	11/20/1974	2.32	11/4/2002	0.9979
12/2/1974	300.39	11/21/1974	2.32	11/5/2002	0.9998
12/3/1974	300.03	11/22/1974	2.32	11/6/2002	1.0032
12/4/1974	299.76	11/25/1974	2.32	11/7/2002	1.009
12/5/1974	300.03	11/26/1974	2.32	11/8/2002	1.0137
12/6/1974	299.94	11/27/1974	2.32	11/11/2002	1.0107
12/9/1974	299.85	11/29/1974	2.33	11/12/2002	1.0126
12/10/1974	299.76	12/2/1974	2.32	11/13/2002	1.0081
12/11/1974	299.76	12/3/1974	2.32	11/14/2002	1.0041
12/12/1974	300.03	12/4/1974	2.33	11/15/2002	1.0095
12/13/1974	300.03	12/5/1974	2.33	11/18/2002	1.0088
12/16/1974	300.3	12/6/1974	2.33	11/19/2002	1.0037
12/17/1974	300.48	12/9/1974	2.34	11/20/2002	1.0017
12/18/1974	300.66	12/10/1974	2.32	11/21/2002	1.0018
12/19/1974	300.84	12/11/1974	2.32	11/22/2002	0.9963
12/20/1974	301.11	12/12/1974	2.31	11/25/2002	0.992
12/23/1974	301.02	12/13/1974	2.31	11/26/2002	0.9931
12/24/1974	301.2	12/16/1974	2.33	11/27/2002	0.9903
12/26/1974	301.11	12/17/1974	2.33	11/29/2002	0.9949
12/27/1974	300.75	12/18/1974	2.34	12/2/2002	0.9971
12/30/1974	300.57	12/19/1974	2.33	12/3/2002	0.9964
12/31/1974	301.02	12/20/1974	2.33	12/4/2002	1.0008
1/2/1975	300.66	12/23/1974	2.33	12/5/2002	1.0004
1/3/1975	300.84	12/24/1974	2.33	12/6/2002	1.0095
1/6/1975	301.02	12/26/1974	2.33	12/9/2002	1.0102
1/7/1975	300.93	12/27/1974	2.34	12/10/2002	1.0077
1/8/1975	300.75	12/30/1974	2.35	12/11/2002	1.0084
1/9/1975	300.84	12/31/1974	2.35	12/12/2002	1.0184
1/10/1975	300.84	1/2/1975	2.33	12/13/2002	1.0235
1/13/1975	300.93	1/3/1975	2.34	12/16/2002	1.0225
1/14/1975	300.93	1/6/1975	2.35	12/17/2002	1.028
1/15/1975	301.02	1/7/1975	2.35	12/18/2002	1.027
1/16/1975	300.75	1/8/1975	2.35	12/19/2002	1.0272
1/17/1975	300.84	1/9/1975	2.35	12/20/2002	1.0268
1/20/1975	301.02	1/10/1975	2.35	12/23/2002	1.0262

1/21/1975	300.84	1/13/1975	2.35	12/24/2002	1.03
1/22/1975	300.3	1/14/1975	2.35	12/26/2002	1.0375
1/23/1975	299.67	1/15/1975	2.35	12/27/2002	1.044
1/24/1975	295.33	1/16/1975	2.35	12/30/2002	1.049
1/27/1975	294.99	1/17/1975	2.35	12/31/2002	1.0487
1/28/1975	297.44	1/20/1975	2.36	1/2/2003	1.0353
1/29/1975	297.35	1/21/1975	2.36	1/3/2003	1.0422
1/30/1975	297.8	1/22/1975	2.38	1/6/2003	1.046
1/31/1975	297.97	1/23/1975	2.38	1/7/2003	1.041
2/3/1975	297.44	1/24/1975	2.38	1/8/2003	1.0494
2/4/1975	297.09	1/27/1975	2.4	1/9/2003	1.0487
2/5/1975	297.27	1/28/1975	2.39	1/10/2003	1.058
2/6/1975	297	1/29/1975	2.37	1/13/2003	1.0538
2/7/1975	295.6	1/30/1975	2.38	1/14/2003	1.0552
2/10/1975	292.4	1/31/1975	2.38	1/15/2003	1.0562
2/11/1975	291.63	2/3/1975	2.38	1/16/2003	1.0616
2/13/1975	292.83	2/4/1975	2.37	1/17/2003	1.0668
2/14/1975	293.26	2/5/1975	2.37	1/21/2003	1.0727
2/18/1975	293.34	2/6/1975	2.37	1/22/2003	1.0727
2/19/1975	291.55	2/7/1975	2.37	1/23/2003	1.0739
2/20/1975	291.12	2/10/1975	2.39	1/24/2003	1.0831
2/21/1975	289.52	2/11/1975	2.38	1/27/2003	1.0849
2/24/1975	285.88	2/13/1975	2.39	1/28/2003	1.0823
2/25/1975	285.96	2/14/1975	2.39	1/29/2003	1.0841
2/26/1975	285.63	2/18/1975	2.39	1/30/2003	1.0818
2/27/1975	285.88	2/19/1975	2.4	1/31/2003	1.0766
2/28/1975	286.45	2/20/1975	2.4	2/3/2003	1.0782
3/3/1975	285.39	2/21/1975	2.4	2/4/2003	1.0889
3/4/1975	284.66	2/24/1975	2.42	2/5/2003	1.0778
3/5/1975	285.23	2/25/1975	2.42	2/6/2003	1.0825
3/6/1975	285.71	2/26/1975	2.43	2/7/2003	1.0818
3/7/1975	285.96	2/27/1975	2.43	2/10/2003	1.0726
3/10/1975	286.21	2/28/1975	2.43	2/11/2003	1.0735
3/11/1975	286.12	3/3/1975	2.43	2/12/2003	1.0708
3/12/1975	287.27	3/4/1975	2.43	2/13/2003	1.0828
3/13/1975	288.85	3/5/1975	2.43	2/14/2003	1.0789
3/14/1975	288.1	3/6/1975	2.43	2/18/2003	1.0687
3/17/1975	286.53	3/7/1975	2.41	2/19/2003	1.0744
3/18/1975	287.19	3/10/1975	2.41	2/20/2003	1.0823
3/19/1975	288.18	3/11/1975	2.42	2/21/2003	1.0772
3/20/1975	287.19	3/12/1975	2.41	2/24/2003	1.0798
3/21/1975	287.44	3/13/1975	2.42	2/25/2003	1.0763
3/24/1975	287.77	3/14/1975	2.42	2/26/2003	1.0783
3/25/1975	290.02	3/17/1975	2.42	2/27/2003	1.0738

3/26/1975	290.53	3/18/1975	2.43	2/28/2003	1.0804
3/27/1975	292.06	3/19/1975	2.43	3/3/2003	1.0893
3/28/1975	292.48	3/20/1975	2.42	3/4/2003	1.0886
3/31/1975	294.03	3/21/1975	2.42	3/5/2003	1.0962
4/1/1975	290.87	3/24/1975	2.42	3/6/2003	1.0971
4/2/1975	291.55	3/25/1975	2.41	3/7/2003	1.1009
4/3/1975	292.31	3/26/1975	2.41	3/10/2003	1.1057
4/4/1975	292.23	3/27/1975	2.4	3/11/2003	1.1037
4/7/1975	291.97	3/28/1975	2.41	3/12/2003	1.0991
4/8/1975	291.89	3/31/1975	2.41	3/13/2003	1.0769
4/9/1975	291.89	4/1/1975	2.41	3/14/2003	1.0747
4/10/1975	291.8	4/2/1975	2.41	3/17/2003	1.0621
4/11/1975	291.12	4/3/1975	2.4	3/18/2003	1.0634
4/14/1975	291.29	4/4/1975	2.39	3/19/2003	1.0562
4/15/1975	290.95	4/7/1975	2.38	3/20/2003	1.0609
4/16/1975	291.38	4/8/1975	2.38	3/21/2003	1.0522
4/17/1975	291.72	4/9/1975	2.38	3/24/2003	1.0638
4/18/1975	291.8	4/10/1975	2.36	3/25/2003	1.0655
4/21/1975	292.83	4/11/1975	2.37	3/26/2003	1.0692
4/22/1975	292.83	4/14/1975	2.36	3/27/2003	1.0694
4/23/1975	292.74	4/15/1975	2.37	3/28/2003	1.0777
4/24/1975	292.83	4/16/1975	2.37	3/31/2003	1.0915
4/25/1975	293.69	4/17/1975	2.37	4/1/2003	1.0913
4/28/1975	294.55	4/18/1975	2.37	4/2/2003	1.0768
4/29/1975	293.86	4/21/1975	2.36	4/3/2003	1.0759
4/30/1975	292.23	4/22/1975	2.35	4/4/2003	1.0735
5/1/1975	292.14	4/23/1975	2.37	4/7/2003	1.0693
5/2/1975	290.36	4/24/1975	2.36	4/8/2003	1.0706
5/5/1975	290.44	4/25/1975	2.35	4/9/2003	1.0769
5/6/1975	291.38	4/28/1975	2.35	4/10/2003	1.0786
5/7/1975	291.21	4/29/1975	2.36	4/11/2003	1.0754
5/8/1975	291.38	4/30/1975	2.35	4/14/2003	1.0771
5/9/1975	291.46	5/1/1975	2.35	4/15/2003	1.0796
5/12/1975	291.29	5/2/1975	2.34	4/16/2003	1.0912
5/13/1975	291.46	5/5/1975	2.34	4/17/2003	1.0875
5/14/1975	291.8	5/6/1975	2.34	4/21/2003	1.0867
5/15/1975	291.63	5/7/1975	2.34	4/22/2003	1.0967
5/16/1975	291.55	5/8/1975	2.34	4/23/2003	1.097
5/19/1975	291.8	5/9/1975	2.32	4/24/2003	1.1028
5/20/1975	292.23	5/12/1975	2.3	4/25/2003	1.1035
5/21/1975	292.06	5/13/1975	2.31	4/28/2003	1.0984
5/22/1975	291.89	5/14/1975	2.31	4/29/2003	1.1075
5/23/1975	291.04	5/15/1975	2.3	4/30/2003	1.1171
5/27/1975	291.29	5/16/1975	2.3	5/1/2003	1.1235

5/28/1975	290.7	5/19/1975	2.3	5/2/2003	1.1227
5/29/1975	291.38	5/20/1975	2.3	5/5/2003	1.1288
5/30/1975	291.55	5/21/1975	2.31	5/6/2003	1.1424
6/2/1975	291.46	5/22/1975	2.33	5/7/2003	1.1354
6/3/1975	291.04	5/23/1975	2.33	5/8/2003	1.1493
6/4/1975	291.29	5/27/1975	2.33	5/9/2003	1.1487
6/5/1975	292.23	5/28/1975	2.32	5/12/2003	1.1557
6/6/1975	291.8	5/29/1975	2.32	5/13/2003	1.1528
6/9/1975	291.8	5/30/1975	2.32	5/14/2003	1.1491
6/10/1975	291.89	6/2/1975	2.32	5/15/2003	1.1381
6/11/1975	291.89	6/3/1975	2.32	5/16/2003	1.1582
6/12/1975	292.48	6/4/1975	2.32	5/19/2003	1.1652
6/13/1975	292.65	6/5/1975	2.32	5/20/2003	1.1705
6/16/1975	294.12	6/6/1975	2.32	5/21/2003	1.1631
6/17/1975	293.43	6/9/1975	2.32	5/22/2003	1.1694
6/18/1975	294.12	6/10/1975	2.32	5/23/2003	1.1833
6/19/1975	294.12	6/11/1975	2.28	5/27/2003	1.1812
6/20/1975	293.94	6/12/1975	2.28	5/28/2003	1.1762
6/23/1975	294.72	6/13/1975	2.28	5/29/2003	1.1903
6/24/1975	295.33	6/16/1975	2.28	5/30/2003	1.1782
6/25/1975	297	6/17/1975	2.27	6/2/2003	1.1752
6/26/1975	295.77	6/18/1975	2.27	6/3/2003	1.173
6/27/1975	296.03	6/19/1975	2.27	6/4/2003	1.1637
6/30/1975	295.68	6/20/1975	2.27	6/5/2003	1.1832
7/1/1975	295.68	6/23/1975	2.27	6/6/2003	1.1693
7/2/1975	295.51	6/24/1975	2.26	6/9/2003	1.1708
7/3/1975	295.42	6/25/1975	2.26	6/10/2003	1.1669
7/7/1975	295.51	6/26/1975	2.24	6/11/2003	1.1752
7/8/1975	295.68	6/27/1975	2.23	6/12/2003	1.1767
7/9/1975	295.95	6/30/1975	2.19	6/13/2003	1.1853
7/10/1975	296.12	7/1/1975	2.21	6/16/2003	1.1823
7/11/1975	296.12	7/2/1975	2.2	6/17/2003	1.1779
7/14/1975	295.86	7/3/1975	2.19	6/18/2003	1.1688
7/15/1975	295.86	7/7/1975	2.19	6/19/2003	1.1717
7/16/1975	296.03	7/8/1975	2.19	6/20/2003	1.1603
7/17/1975	296.3	7/9/1975	2.21	6/23/2003	1.1554
7/18/1975	296.21	7/10/1975	2.2	6/24/2003	1.1503
7/21/1975	296.12	7/11/1975	2.2	6/25/2003	1.1531
7/22/1975	296.47	7/14/1975	2.19	6/26/2003	1.1416
7/23/1975	296.82	7/15/1975	2.18	6/27/2003	1.1422
7/24/1975	297.62	7/16/1975	2.19	6/30/2003	1.1504
7/25/1975	296.65	7/17/1975	2.18	7/1/2003	1.1559
7/28/1975	297.8	7/18/1975	2.18	7/2/2003	1.1536
7/29/1975	297.35	7/21/1975	2.18	7/3/2003	1.1491

7/30/1975	297.44	7/22/1975	2.18	7/7/2003	1.1311
7/31/1975	297.71	7/23/1975	2.18	7/8/2003	1.1313
8/1/1975	297.89	7/24/1975	2.18	7/9/2003	1.1345
8/4/1975	297.97	7/25/1975	2.18	7/10/2003	1.1374
8/5/1975	297.97	7/28/1975	2.18	7/11/2003	1.1294
8/6/1975	298.06	7/29/1975	2.18	7/14/2003	1.1269
8/7/1975	297.97	7/30/1975	2.16	7/15/2003	1.1169
8/8/1975	297.62	7/31/1975	2.15	7/16/2003	1.1211
8/11/1975	297.8	8/1/1975	2.15	7/17/2003	1.1201
8/12/1975	298.06	8/4/1975	2.14	7/18/2003	1.1266
8/13/1975	297.97	8/5/1975	2.14	7/21/2003	1.1343
8/14/1975	297.97	8/6/1975	2.13	7/22/2003	1.1325
8/15/1975	297.97	8/7/1975	2.1	7/23/2003	1.1484
8/18/1975	298.15	8/8/1975	2.1	7/24/2003	1.1471
8/19/1975	298.06	8/11/1975	2.1	7/25/2003	1.1507
8/20/1975	297.97	8/12/1975	2.1	7/28/2003	1.1488
8/21/1975	297.89	8/13/1975	2.11	7/29/2003	1.1437
8/22/1975	297.97	8/14/1975	2.11	7/30/2003	1.1347
8/25/1975	298.06	8/15/1975	2.11	7/31/2003	1.1229
8/26/1975	298.15	8/18/1975	2.11	8/1/2003	1.1271
8/27/1975	297.97	8/19/1975	2.12	8/4/2003	1.1359
8/28/1975	298.06	8/20/1975	2.12	8/5/2003	1.1385
8/29/1975	297.97	8/21/1975	2.11	8/6/2003	1.1329
9/2/1975	297.97	8/22/1975	2.11	8/7/2003	1.137
9/3/1975	297.8	8/25/1975	2.11	8/8/2003	1.1306
9/4/1975	297.89	8/26/1975	2.11	8/11/2003	1.1349
9/5/1975	297.97	8/27/1975	2.11	8/12/2003	1.1279
9/8/1975	297.97	8/28/1975	2.11	8/13/2003	1.1321
9/9/1975	298.06	8/29/1975	2.11	8/14/2003	1.1265
9/10/1975	297.97	9/2/1975	2.11	8/15/2003	1.1264
9/11/1975	298.06	9/3/1975	2.11	8/18/2003	1.1142
9/12/1975	298.06	9/4/1975	2.11	8/19/2003	1.1133
9/15/1975	298.06	9/5/1975	2.11	8/20/2003	1.1118
9/16/1975	298.06	9/8/1975	2.11	8/21/2003	1.092
9/17/1975	298.33	9/9/1975	2.11	8/22/2003	1.0879
9/18/1975	300.48	9/10/1975	2.11	8/25/2003	1.087
9/19/1975	301.57	9/11/1975	2.11	8/26/2003	1.0853
9/22/1975	302.94	9/12/1975	2.11	8/27/2003	1.0878
9/23/1975	303.31	9/15/1975	2.11	8/28/2003	1.0878
9/24/1975	303.12	9/16/1975	2.09	8/29/2003	1.0979
9/25/1975	302.66	9/17/1975	2.08	9/2/2003	1.0807
9/26/1975	301.75	9/18/1975	2.08	9/3/2003	1.0845
9/29/1975	303.21	9/19/1975	2.08	9/4/2003	1.0943
9/30/1975	302.85	9/22/1975	2.07	9/5/2003	1.1102

10/1/1975	302.57	9/23/1975	2.04	9/8/2003	1.1062
10/2/1975	302.66	9/24/1975	2.04	9/9/2003	1.1224
10/3/1975	303.03	9/25/1975	2.05	9/10/2003	1.1209
10/6/1975	303.12	9/26/1975	2.04	9/11/2003	1.1205
10/7/1975	302.94	9/29/1975	2.04	9/12/2003	1.1286
10/8/1975	303.12	9/30/1975	2.04	9/15/2003	1.1279
10/9/1975	303.03	10/1/1975	2.04	9/16/2003	1.1172
10/10/1975	302.94	10/2/1975	2.04	9/17/2003	1.1283
10/14/1975	302.66	10/3/1975	2.04	9/18/2003	1.1253
10/15/1975	302.94	10/6/1975	2.04	9/19/2003	1.1372
10/16/1975	302.94	10/7/1975	2.04	9/22/2003	1.1455
10/17/1975	302.76	10/8/1975	2.04	9/23/2003	1.1437
10/20/1975	302.48	10/9/1975	2.05	9/24/2003	1.1493
10/21/1975	301.11	10/10/1975	2.06	9/25/2003	1.1484
10/22/1975	301.57	10/14/1975	2.05	9/26/2003	1.146
10/23/1975	301.84	10/15/1975	2.06	9/29/2003	1.1595
10/24/1975	301.66	10/16/1975	2.06	9/30/2003	1.1651
10/27/1975	301.57	10/17/1975	2.06	10/1/2003	1.1715
10/28/1975	301.48	10/20/1975	2.06	10/2/2003	1.1691
10/29/1975	301.57	10/21/1975	2.06	10/3/2003	1.1576
10/30/1975	301.66	10/22/1975	2.07	10/6/2003	1.1705
10/31/1975	301.75	10/23/1975	2.07	10/7/2003	1.1756
11/3/1975	301.75	10/24/1975	2.07	10/8/2003	1.1807
11/5/1975	301.84	10/27/1975	2.07	10/9/2003	1.1745
11/6/1975	301.75	10/28/1975	2.07	10/10/2003	1.1793
11/7/1975	301.75	10/29/1975	2.07	10/13/2003	1.1702
11/10/1975	302.3	10/30/1975	2.07	10/14/2003	1.1722
11/12/1975	301.93	10/31/1975	2.08	10/15/2003	1.163
11/13/1975	302.21	11/3/1975	2.07	10/16/2003	1.1583
11/14/1975	302.57	11/5/1975	2.06	10/17/2003	1.1672
11/17/1975	302.66	11/6/1975	2.07	10/20/2003	1.1631
11/18/1975	302.94	11/7/1975	2.07	10/21/2003	1.1664
11/19/1975	303.12	11/10/1975	2.07	10/22/2003	1.1797
11/20/1975	302.94	11/12/1975	2.06	10/23/2003	1.1787
11/21/1975	303.12	11/13/1975	2.05	10/24/2003	1.1783
11/24/1975	302.94	11/14/1975	2.05	10/27/2003	1.1743
11/25/1975	303.12	11/17/1975	2.03	10/28/2003	1.1666
11/26/1975	303.21	11/18/1975	2.04	10/29/2003	1.1658
11/28/1975	303.12	11/19/1975	2.04	10/30/2003	1.1621
12/1/1975	304.41	11/20/1975	2.05	10/31/2003	1.1581
12/2/1975	304.41	11/21/1975	2.04	11/3/2003	1.1456
12/3/1975	305.06	11/24/1975	2.04	11/4/2003	1.1484
12/4/1975	304.97	11/25/1975	2.04	11/5/2003	1.1434
12/5/1975	306.75	11/26/1975	2.03	11/6/2003	1.1412

12/8/1975	306.84	11/28/1975	2.02	11/7/2003	1.1526
12/9/1975	306.19	12/1/1975	2.02	11/10/2003	1.1477
12/10/1975	306.09	12/2/1975	2.02	11/11/2003	1.1519
12/11/1975	305.9	12/3/1975	2.02	11/12/2003	1.163
12/12/1975	305.9	12/4/1975	2.03	11/13/2003	1.1732
12/15/1975	306	12/5/1975	2.02	11/14/2003	1.1775
12/16/1975	305.53	12/8/1975	2.02	11/17/2003	1.1747
12/17/1975	305.62	12/9/1975	2.02	11/18/2003	1.1968
12/18/1975	305.62	12/10/1975	2.02	11/19/2003	1.1874
12/19/1975	306.09	12/11/1975	2.02	11/20/2003	1.1909
12/22/1975	306.09	12/12/1975	2.02	11/21/2003	1.1913
12/23/1975	306	12/15/1975	2.02	11/24/2003	1.1768
12/24/1975	305.9	12/16/1975	2.02	11/25/2003	1.179
12/26/1975	305.9	12/17/1975	2.02	11/26/2003	1.1938
12/29/1975	305.25	12/18/1975	2.02	11/28/2003	1.1994
12/30/1975	305.06	12/19/1975	2.02	12/1/2003	1.1976
12/31/1975	305.16	12/22/1975	2.02	12/2/2003	1.2078
1/2/1976	305.06	12/23/1975	2.02	12/3/2003	1.2108
1/5/1976	305.16	12/24/1975	2.02	12/4/2003	1.208
1/6/1976	305.06	12/26/1975	2.02	12/5/2003	1.2164
1/7/1976	305.25	12/29/1975	2.02	12/8/2003	1.2218
1/8/1976	305.62	12/30/1975	2.02	12/9/2003	1.2249
1/9/1976	306	12/31/1975	2.02	12/10/2003	1.2215
1/12/1976	305.16	1/2/1976	2.02	12/11/2003	1.2221
1/13/1976	305.25	1/5/1976	2.03	12/12/2003	1.2276
1/14/1976	305.34	1/6/1976	2.03	12/15/2003	1.2319
1/15/1976	305.25	1/7/1976	2.03	12/16/2003	1.2324
1/16/1976	305.25	1/8/1976	2.03	12/17/2003	1.2408
1/19/1976	304.14	1/9/1976	2.03	12/18/2003	1.2422
1/20/1976	303.86	1/12/1976	2.03	12/19/2003	1.2371
1/21/1976	304.41	1/13/1976	2.03	12/22/2003	1.2395
1/22/1976	304.14	1/14/1976	2.03	12/23/2003	1.2393
1/23/1976	304.04	1/15/1976	2.03	12/24/2003	1.2446
1/26/1976	303.77	1/16/1976	2.03	12/26/2003	1.2425
1/27/1976	303.67	1/19/1976	2.03	12/29/2003	1.2491
1/28/1976	303.58	1/20/1976	2.03	12/30/2003	1.2549
1/29/1976	303.67	1/21/1976	2.02	12/31/2003	1.2594
1/30/1976	303.67	1/22/1976	2.02	1/2/2004	1.2581
2/2/1976	303.21	1/23/1976	2.02	1/5/2004	1.2677
2/3/1976	302.76	1/26/1976	2.03	1/6/2004	1.2723
2/4/1976	300.57	1/27/1976	2.03	1/7/2004	1.2629
2/5/1976	300.57	1/28/1976	2.03	1/8/2004	1.2764
2/6/1976	301.39	1/29/1976	2.03	1/9/2004	1.2815
2/9/1976	300.75	1/30/1976	2.03	1/12/2004	1.2746

2/10/1976	300.66	2/2/1976	2.03	1/13/2004	1.2772
2/11/1976	300.12	2/3/1976	2.03	1/14/2004	1.2647
2/13/1976	300.75	2/4/1976	2.03	1/15/2004	1.2577
2/17/1976	301.57	2/5/1976	2.03	1/16/2004	1.2393
2/18/1976	301.66	2/6/1976	2.03	1/20/2004	1.2579
2/19/1976	301.75	2/9/1976	2.03	1/21/2004	1.2641
2/20/1976	302.11	2/10/1976	2.03	1/22/2004	1.2717
2/23/1976	302.57	2/11/1976	2.03	1/23/2004	1.2579
2/24/1976	302.02	2/13/1976	2.02	1/26/2004	1.2457
2/25/1976	302.02	2/17/1976	2.02	1/27/2004	1.2641
2/26/1976	302.11	2/18/1976	2.02	1/28/2004	1.2467
2/27/1976	302.11	2/19/1976	2.02	1/29/2004	1.2406
3/1/1976	301.66	2/20/1976	2.02	1/30/2004	1.2475
3/2/1976	301.66	2/23/1976	2.03	2/2/2004	1.2423
3/3/1976	301.57	2/24/1976	2.03	2/3/2004	1.254
3/4/1976	301.66	2/25/1976	2.03	2/4/2004	1.2535
3/5/1976	301.57	2/26/1976	2.03	2/5/2004	1.2546
3/8/1976	300.75	2/27/1976	2.03	2/6/2004	1.2704
3/9/1976	301.11	3/1/1976	2.02	2/9/2004	1.2697
3/10/1976	301.3	3/2/1976	2.02	2/10/2004	1.2669
3/11/1976	301.3	3/3/1976	2.02	2/11/2004	1.2831
3/12/1976	300.84	3/4/1976	2.01	2/12/2004	1.2808
3/15/1976	300.66	3/5/1976	1.98	2/13/2004	1.2733
3/16/1976	300.57	3/8/1976	1.94	2/17/2004	1.2841
3/17/1976	299.94	3/9/1976	1.94	2/18/2004	1.2685
3/18/1976	299.94	3/10/1976	1.91	2/19/2004	1.2714
3/19/1976	299.67	3/11/1976	1.93	2/20/2004	1.2537
3/22/1976	299.85	3/12/1976	1.93	2/23/2004	1.2552
3/23/1976	299.76	3/15/1976	1.92	2/24/2004	1.2682
3/24/1976	299.76	3/16/1976	1.91	2/25/2004	1.25
3/25/1976	299.67	3/17/1976	1.92	2/26/2004	1.2437
3/26/1976	299.58	3/18/1976	1.92	2/27/2004	1.2491
3/29/1976	299.67	3/19/1976	1.92	3/1/2004	1.2456
3/30/1976	299.85	3/22/1976	1.92	3/2/2004	1.2215
3/31/1976	299.58	3/23/1976	1.93	3/3/2004	1.2203
4/1/1976	299.49	3/24/1976	1.93	3/4/2004	1.2202
4/2/1976	299.31	3/25/1976	1.92	3/5/2004	1.2363
4/5/1976	299.31	3/26/1976	1.92	3/8/2004	1.2402
4/6/1976	299.04	3/29/1976	1.92	3/9/2004	1.2323
4/7/1976	298.86	3/30/1976	1.92	3/10/2004	1.2225
4/8/1976	297.44	3/31/1976	1.92	3/11/2004	1.2357
4/9/1976	297.89	4/1/1976	1.88	3/12/2004	1.2219
4/12/1976	298.42	4/2/1976	1.87	3/15/2004	1.2262
4/13/1976	298.6	4/5/1976	1.86	3/16/2004	1.2271

4/14/1976	298.06	4/6/1976	1.86	3/17/2004	1.2234
4/15/1976	299.4	4/7/1976	1.87	3/18/2004	1.2382
4/16/1976	299.31	4/8/1976	1.83	3/19/2004	1.2284
4/19/1976	300.03	4/9/1976	1.84	3/22/2004	1.233
4/20/1976	299.49	4/12/1976	1.85	3/23/2004	1.2334
4/21/1976	299.58	4/13/1976	1.85	3/24/2004	1.2133
4/22/1976	299.67	4/14/1976	1.86	3/25/2004	1.2126
4/23/1976	299.76	4/15/1976	1.85	3/26/2004	1.2128
4/26/1976	299.85	4/16/1976	1.85	3/29/2004	1.2155
4/27/1976	299.31	4/19/1976	1.85	3/30/2004	1.2169
4/28/1976	299.22	4/20/1976	1.85	3/31/2004	1.2313
4/29/1976	299.31	4/21/1976	1.84	4/1/2004	1.2362
4/30/1976	299.04	4/22/1976	1.83	4/2/2004	1.2121
5/3/1976	298.95	4/23/1976	1.82	4/5/2004	1.2016
5/4/1976	297.89	4/26/1976	1.82	4/6/2004	1.2116
5/5/1976	297.97	4/27/1976	1.82	4/7/2004	1.2172
5/6/1976	298.24	4/28/1976	1.83	4/8/2004	1.2086
5/7/1976	298.51	4/29/1976	1.84	4/12/2004	1.2074
5/10/1976	298.42	4/30/1976	1.84	4/13/2004	1.1945
5/11/1976	298.42	5/3/1976	1.83	4/14/2004	1.1959
5/12/1976	298.69	5/4/1976	1.83	4/15/2004	1.198
5/13/1976	298.95	5/5/1976	1.82	4/16/2004	1.1985
5/14/1976	298.78	5/6/1976	1.82	4/19/2004	1.2022
5/17/1976	299.31	5/7/1976	1.82	4/20/2004	1.1864
5/18/1976	299.13	5/10/1976	1.83	4/21/2004	1.1839
5/19/1976	299.22	5/11/1976	1.83	4/22/2004	1.1903
5/20/1976	299.4	5/12/1976	1.84	4/23/2004	1.1847
5/21/1976	299.58	5/13/1976	1.83	4/26/2004	1.1863
5/24/1976	299.58	5/14/1976	1.82	4/27/2004	1.1922
5/25/1976	299.58	5/17/1976	1.8	4/28/2004	1.1836
5/26/1976	299.76	5/18/1976	1.81	4/29/2004	1.1959
5/27/1976	299.67	5/19/1976	1.81	4/30/2004	1.1973
5/28/1976	300.03	5/20/1976	1.81	5/3/2004	1.1941
6/1/1976	300.39	5/21/1976	1.78	5/4/2004	1.2097
6/2/1976	300.3	5/24/1976	1.79	5/5/2004	1.2174
6/3/1976	300.48	5/25/1976	1.79	5/6/2004	1.208
6/4/1976	300.39	5/26/1976	1.77	5/7/2004	1.1877
6/7/1976	300.3	5/27/1976	1.77	5/10/2004	1.1847
6/8/1976	300.12	5/28/1976	1.76	5/11/2004	1.1872
6/9/1976	299.94	6/1/1976	1.75	5/12/2004	1.19
6/10/1976	299.94	6/2/1976	1.72	5/13/2004	1.1817
6/11/1976	300.03	6/3/1976	1.71	5/14/2004	1.1884
6/14/1976	299.94	6/4/1976	1.72	5/17/2004	1.2026
6/15/1976	299.76	6/7/1976	1.76	5/18/2004	1.1948

6/16/1976	299.85	6/8/1976	1.77	5/19/2004	1.2008
6/17/1976	300.03	6/9/1976	1.77	5/20/2004	1.196
6/18/1976	299.31	6/10/1976	1.77	5/21/2004	1.198
6/21/1976	299.31	6/11/1976	1.77	5/24/2004	1.2002
6/22/1976	299.22	6/14/1976	1.77	5/25/2004	1.2104
6/23/1976	296.82	6/15/1976	1.78	5/26/2004	1.2102
6/24/1976	297.27	6/16/1976	1.78	5/27/2004	1.2261
6/25/1976	297.8	6/17/1976	1.78	5/28/2004	1.222
6/28/1976	296.03	6/18/1976	1.77	6/1/2004	1.2244
6/29/1976	297	6/21/1976	1.77	6/2/2004	1.2212
6/30/1976	297.97	6/22/1976	1.77	6/3/2004	1.2227
7/1/1976	296.91	6/23/1976	1.77	6/4/2004	1.228
7/2/1976	297.18	6/24/1976	1.77	6/7/2004	1.2319
7/6/1976	296.38	6/25/1976	1.77	6/8/2004	1.2267
7/7/1976	296.65	6/28/1976	1.77	6/9/2004	1.2047
7/8/1976	296.47	6/29/1976	1.78	6/10/2004	1.2105
7/9/1976	296.74	6/30/1976	1.79	6/14/2004	1.2055
7/12/1976	296.38	7/1/1976	1.79	6/15/2004	1.2157
7/13/1976	294.9	7/2/1976	1.79	6/16/2004	1.2011
7/14/1976	292.65	7/6/1976	1.8	6/17/2004	1.205
7/15/1976	293.17	7/7/1976	1.8	6/18/2004	1.2135
7/16/1976	294.03	7/8/1976	1.78	6/21/2004	1.2112
7/19/1976	293.69	7/9/1976	1.78	6/22/2004	1.2105
7/20/1976	293.34	7/12/1976	1.79	6/23/2004	1.2091
7/21/1976	293.6	7/13/1976	1.79	6/24/2004	1.2166
7/22/1976	293.69	7/14/1976	1.78	6/25/2004	1.2175
7/23/1976	293.94	7/15/1976	1.78	6/28/2004	1.2182
7/26/1976	293.51	7/16/1976	1.78	6/29/2004	1.208
7/27/1976	293.86	7/19/1976	1.77	6/30/2004	1.2193
7/28/1976	293.51	7/20/1976	1.78	7/1/2004	1.2157
7/29/1976	293.6	7/21/1976	1.78	7/2/2004	1.2316
7/30/1976	293.26	7/22/1976	1.78	7/6/2004	1.2278
8/2/1976	292.91	7/23/1976	1.78	7/7/2004	1.237
8/3/1976	292.91	7/26/1976	1.78	7/8/2004	1.2382
8/4/1976	292.83	7/27/1976	1.78	7/9/2004	1.2413
8/5/1976	293	7/28/1976	1.79	7/12/2004	1.2404
8/6/1976	293	7/29/1976	1.79	7/13/2004	1.2326
8/9/1976	292.65	7/30/1976	1.79	7/14/2004	1.2378
8/10/1976	292.83	8/2/1976	1.79	7/15/2004	1.2354
8/11/1976	292.57	8/3/1976	1.79	7/16/2004	1.2451
8/12/1976	292.65	8/4/1976	1.79	7/19/2004	1.2439
8/13/1976	291.12	8/5/1976	1.79	7/20/2004	1.2329
8/16/1976	290.36	8/6/1976	1.79	7/21/2004	1.2257
8/17/1976	287.85	8/9/1976	1.79	7/22/2004	1.2255

8/18/1976	288.27	8/10/1976	1.79	7/23/2004	1.2092
8/19/1976	288.77	8/11/1976	1.79	7/26/2004	1.214
8/20/1976	289.35	8/12/1976	1.79	7/27/2004	1.2055
8/23/1976	289.77	8/13/1976	1.78	7/28/2004	1.2055
8/24/1976	288.43	8/16/1976	1.78	7/29/2004	1.2042
8/25/1976	288.85	8/17/1976	1.79	7/30/2004	1.2019
8/26/1976	288.93	8/18/1976	1.78	8/2/2004	1.2023
8/27/1976	288.6	8/19/1976	1.78	8/3/2004	1.2056
8/30/1976	288.77	8/20/1976	1.78	8/4/2004	1.2049
8/31/1976	289.35	8/23/1976	1.78	8/5/2004	1.2058
9/1/1976	288.93	8/24/1976	1.78	8/6/2004	1.2276
9/2/1976	288.68	8/25/1976	1.77	8/9/2004	1.2269
9/3/1976	287.77	8/26/1976	1.77	8/10/2004	1.2234
9/7/1976	287.77	8/27/1976	1.77	8/11/2004	1.2216
9/8/1976	287.6	8/30/1976	1.78	8/12/2004	1.2252
9/9/1976	286.04	8/31/1976	1.78	8/13/2004	1.237
9/10/1976	286.94	9/1/1976	1.78	8/16/2004	1.2361
9/13/1976	286.62	9/2/1976	1.77	8/17/2004	1.2352
9/14/1976	286.53	9/3/1976	1.77	8/18/2004	1.2335
9/15/1976	286.12	9/7/1976	1.77	8/19/2004	1.2363
9/16/1976	286.7	9/8/1976	1.77	8/20/2004	1.2317
9/17/1976	287.27	9/9/1976	1.75	8/23/2004	1.2138
9/20/1976	287.11	9/10/1976	1.75	8/24/2004	1.208
9/21/1976	288.02	9/13/1976	1.75	8/25/2004	1.208
9/22/1976	287.11	9/14/1976	1.74	8/26/2004	1.21
9/23/1976	287.77	9/15/1976	1.73	8/27/2004	1.2007
9/24/1976	287.85	9/16/1976	1.74	8/30/2004	1.2044
9/27/1976	287.6	9/17/1976	1.73	8/31/2004	1.2179
9/28/1976	287.52	9/20/1976	1.72	9/1/2004	1.2188
9/29/1976	287.77	9/21/1976	1.72	9/2/2004	1.2174
9/30/1976	286.86	9/22/1976	1.72	9/3/2004	1.2056
10/1/1976	287.11	9/23/1976	1.71	9/7/2004	1.2102
10/4/1976	287.27	9/24/1976	1.71	9/8/2004	1.2181
10/5/1976	287.44	9/27/1976	1.68	9/9/2004	1.2215
10/6/1976	288.02	9/28/1976	1.64	9/10/2004	1.2258
10/7/1976	288.1	9/29/1976	1.67	9/13/2004	1.2258
10/8/1976	288.77	9/30/1976	1.66	9/14/2004	1.2249
10/12/1976	289.86	10/1/1976	1.67	9/15/2004	1.2149
10/13/1976	290.36	10/4/1976	1.67	9/16/2004	1.2179
10/14/1976	292.31	10/5/1976	1.66	9/17/2004	1.2185
10/15/1976	293	10/6/1976	1.65	9/20/2004	1.2175
10/18/1976	292.48	10/7/1976	1.66	9/21/2004	1.2337
10/19/1976	292.23	10/8/1976	1.66	9/22/2004	1.2265
10/20/1976	292.14	10/12/1976	1.65	9/23/2004	1.2269

10/21/1976	292.74	10/13/1976	1.65	9/24/2004	1.2275
10/22/1976	293.69	10/14/1976	1.64	9/27/2004	1.2288
10/25/1976	293.34	10/15/1976	1.65	9/28/2004	1.2326
10/26/1976	293.77	10/18/1976	1.65	9/29/2004	1.2332
10/27/1976	293.17	10/19/1976	1.65	9/30/2004	1.2435
10/28/1976	293.6	10/20/1976	1.65	10/1/2004	1.2413
10/29/1976	294.38	10/21/1976	1.65	10/4/2004	1.2286
11/1/1976	295.86	10/22/1976	1.65	10/5/2004	1.2312
11/3/1976	295.16	10/25/1976	1.6	10/6/2004	1.2285
11/4/1976	295.33	10/26/1976	1.6	10/7/2004	1.2281
11/5/1976	294.99	10/27/1976	1.58	10/8/2004	1.2409
11/8/1976	293.77	10/28/1976	1.57	10/11/2004	1.2382
11/9/1976	294.29	10/29/1976	1.59	10/12/2004	1.2326
11/10/1976	294.38	11/1/1976	1.59	10/13/2004	1.2344
11/12/1976	294.64	11/3/1976	1.61	10/14/2004	1.2383
11/15/1976	294.72	11/4/1976	1.63	10/15/2004	1.2467
11/16/1976	295.16	11/5/1976	1.63	10/18/2004	1.2489
11/17/1976	295.07	11/8/1976	1.62	10/19/2004	1.2509
11/18/1976	295.16	11/9/1976	1.63	10/20/2004	1.2587
11/19/1976	295.42	11/10/1976	1.63	10/21/2004	1.2614
11/22/1976	295.07	11/12/1976	1.63	10/22/2004	1.268
11/23/1976	295.42	11/15/1976	1.64	10/25/2004	1.2804
11/24/1976	295.42	11/16/1976	1.64	10/26/2004	1.2764
11/26/1976	295.51	11/17/1976	1.66	10/27/2004	1.2709
11/29/1976	295.68	11/18/1976	1.67	10/28/2004	1.2744
11/30/1976	297.09	11/19/1976	1.68	10/29/2004	1.2794
12/1/1976	296.91	11/22/1976	1.65	11/1/2004	1.2751
12/2/1976	296.82	11/23/1976	1.64	11/2/2004	1.2741
12/3/1976	297.89	11/24/1976	1.65	11/3/2004	1.2821
12/6/1976	296.56	11/26/1976	1.65	11/4/2004	1.2868
12/7/1976	296.38	11/29/1976	1.65	11/5/2004	1.2963
12/8/1976	296.3	11/30/1976	1.65	11/8/2004	1.2917
12/9/1976	295.77	12/1/1976	1.66	11/9/2004	1.2897
12/10/1976	294.81	12/2/1976	1.66	11/10/2004	1.2887
12/13/1976	294.72	12/3/1976	1.66	11/11/2004	1.2904
12/14/1976	295.33	12/6/1976	1.66	11/12/2004	1.297
12/15/1976	294.72	12/7/1976	1.67	11/15/2004	1.2948
12/16/1976	295.51	12/8/1976	1.67	11/16/2004	1.2954
12/17/1976	294.64	12/9/1976	1.67	11/17/2004	1.3031
12/20/1976	293.6	12/10/1976	1.67	11/18/2004	1.2959
12/21/1976	293.94	12/13/1976	1.68	11/19/2004	1.3023
12/22/1976	293.86	12/14/1976	1.68	11/22/2004	1.3046
12/23/1976	293.43	12/15/1976	1.67	11/23/2004	1.3085
12/24/1976	293.51	12/16/1976	1.66	11/24/2004	1.3184

12/27/1976	292.31	12/17/1976	1.67	11/26/2004	1.3295
12/28/1976	292.14	12/20/1976	1.68	11/29/2004	1.3274
12/29/1976	292.91	12/21/1976	1.68	11/30/2004	1.3278
12/30/1976	293	12/22/1976	1.69	12/1/2004	1.3343
12/31/1976	293.08	12/23/1976	1.68	12/2/2004	1.3265
1/3/1977	292.48	12/24/1976	1.69	12/3/2004	1.3452
1/4/1977	291.72	12/27/1976	1.69	12/6/2004	1.3406
1/5/1977	292.31	12/28/1976	1.7	12/7/2004	1.3419
1/6/1977	292.91	12/29/1976	1.71	12/8/2004	1.3336
1/7/1977	292.83	12/30/1976	1.7	12/9/2004	1.3301
1/10/1977	292.48	12/31/1976	1.7	12/10/2004	1.3203
1/11/1977	292.48	1/3/1977	1.7	12/13/2004	1.3307
1/12/1977	292.4	1/4/1977	1.71	12/14/2004	1.3294
1/13/1977	292.57	1/5/1977	1.71	12/15/2004	1.339
1/14/1977	292.06	1/6/1977	1.71	12/16/2004	1.3237
1/17/1977	291.72	1/7/1977	1.71	12/17/2004	1.3305
1/18/1977	291.21	1/10/1977	1.71	12/20/2004	1.3391
1/19/1977	289.6	1/11/1977	1.71	12/21/2004	1.337
1/20/1977	290.28	1/12/1977	1.71	12/22/2004	1.3387
1/21/1977	290.44	1/13/1977	1.71	12/23/2004	1.3511
1/24/1977	290.11	1/14/1977	1.71	12/27/2004	1.3614
1/25/1977	289.27	1/17/1977	1.71	12/28/2004	1.3611
1/26/1977	288.18	1/18/1977	1.72	12/29/2004	1.3607
1/27/1977	289.1	1/19/1977	1.72	12/30/2004	1.3633
1/28/1977	289.52	1/20/1977	1.72	12/31/2004	1.3552
1/31/1977	288.43	1/21/1977	1.72	1/3/2005	1.3465
2/1/1977	288.02	1/24/1977	1.72	1/4/2005	1.3278
2/2/1977	288.27	1/25/1977	1.72	1/5/2005	1.3259
2/3/1977	288.35	1/26/1977	1.72	1/6/2005	1.317
2/4/1977	288.1	1/27/1977	1.72	1/7/2005	1.305
2/7/1977	287.94	1/28/1977	1.71	1/10/2005	1.3068
2/8/1977	287.11	1/31/1977	1.72	1/11/2005	1.3105
2/9/1977	285.96	2/1/1977	1.72	1/12/2005	1.325
2/10/1977	285.63	2/2/1977	1.72	1/13/2005	1.3217
2/11/1977	285.06	2/3/1977	1.71	1/14/2005	1.3107
2/14/1977	281.69	2/4/1977	1.71	1/18/2005	1.3013
2/15/1977	283.93	2/7/1977	1.71	1/19/2005	1.3007
2/16/1977	283.77	2/8/1977	1.72	1/20/2005	1.2959
2/17/1977	282.97	2/9/1977	1.72	1/21/2005	1.3039
2/18/1977	283.45	2/10/1977	1.72	1/24/2005	1.3055
2/22/1977	283.37	2/11/1977	1.71	1/25/2005	1.297
2/23/1977	283.45	2/14/1977	1.7	1/26/2005	1.3071
2/24/1977	283.53	2/15/1977	1.7	1/27/2005	1.3043
2/25/1977	282.01	2/16/1977	1.71	1/28/2005	1.3037

2/28/1977	282.81	2/17/1977	1.71	1/31/2005	1.3035
3/1/1977	282.49	2/18/1977	1.7	2/1/2005	1.3043
3/2/1977	281.53	2/22/1977	1.71	2/2/2005	1.3023
3/3/1977	281.29	2/23/1977	1.71	2/3/2005	1.2973
3/4/1977	282.09	2/24/1977	1.71	2/4/2005	1.2866
3/7/1977	281.93	2/25/1977	1.71	2/7/2005	1.2756
3/8/1977	282.09	2/28/1977	1.71	2/8/2005	1.2758
3/9/1977	282.33	3/1/1977	1.71	2/9/2005	1.2802
3/10/1977	282.01	3/2/1977	1.71	2/10/2005	1.2872
3/11/1977	282.01	3/3/1977	1.71	2/11/2005	1.2862
3/14/1977	281.21	3/4/1977	1.71	2/14/2005	1.2971
3/15/1977	281.53	3/7/1977	1.72	2/15/2005	1.3024
3/16/1977	281.85	3/8/1977	1.72	2/16/2005	1.3029
3/17/1977	281.69	3/9/1977	1.72	2/17/2005	1.3068
3/18/1977	280.82	3/10/1977	1.72	2/18/2005	1.3069
3/21/1977	279.1	3/11/1977	1.72	2/22/2005	1.3259
3/22/1977	278.94	3/14/1977	1.72	2/23/2005	1.3214
3/23/1977	277.24	3/15/1977	1.72	2/24/2005	1.3195
3/24/1977	278.47	3/16/1977	1.72	2/25/2005	1.3244
3/25/1977	278.32	3/17/1977	1.72	2/28/2005	1.3225
3/28/1977	276.85	3/18/1977	1.72	3/1/2005	1.3185
3/29/1977	276.63	3/21/1977	1.72	3/2/2005	1.3139
3/30/1977	277.24	3/22/1977	1.72	3/3/2005	1.3108
3/31/1977	277.55	3/23/1977	1.72	3/4/2005	1.3235
4/1/1977	276.17	3/24/1977	1.72	3/7/2005	1.3212
4/4/1977	274.65	3/25/1977	1.72	3/8/2005	1.334
4/5/1977	273	3/28/1977	1.72	3/9/2005	1.3388
4/6/1977	273.22	3/29/1977	1.72	3/10/2005	1.3412
4/7/1977	273.6	3/30/1977	1.72	3/11/2005	1.3456
4/8/1977	273.22	3/31/1977	1.72	3/14/2005	1.3369
4/11/1977	271.3	4/1/1977	1.72	3/15/2005	1.3302
4/12/1977	270.71	4/4/1977	1.72	3/16/2005	1.3416
4/13/1977	272.55	4/5/1977	1.72	3/17/2005	1.3374
4/14/1977	273.37	4/6/1977	1.72	3/18/2005	1.3322
4/15/1977	273.82	4/7/1977	1.72	3/21/2005	1.3154
4/18/1977	275.33	4/8/1977	1.72	3/22/2005	1.3079
4/19/1977	275.79	4/11/1977	1.72	3/23/2005	1.2985
4/20/1977	278.78	4/12/1977	1.72	3/24/2005	1.2937
4/21/1977	276.85	4/13/1977	1.72	3/28/2005	1.2894
4/22/1977	277.78	4/14/1977	1.72	3/29/2005	1.2922
4/25/1977	278.01	4/15/1977	1.72	3/30/2005	1.2916
4/26/1977	278.32	4/18/1977	1.72	3/31/2005	1.2961
4/27/1977	278.01	4/19/1977	1.72	4/1/2005	1.2906
4/28/1977	277.09	4/20/1977	1.72	4/4/2005	1.2845

4/29/1977	277.78	4/21/1977	1.72	4/5/2005	1.2865
5/2/1977	278.01	4/22/1977	1.72	4/6/2005	1.2871
5/3/1977	278.16	4/25/1977	1.72	4/7/2005	1.2856
5/4/1977	276.7	4/26/1977	1.72	4/8/2005	1.293
5/5/1977	275.94	4/27/1977	1.72	4/11/2005	1.297
5/6/1977	276.85	4/28/1977	1.72	4/12/2005	1.2918
5/9/1977	278.01	4/29/1977	1.72	4/13/2005	1.2914
5/10/1977	277.47	5/2/1977	1.72	4/14/2005	1.281
5/11/1977	277.93	5/3/1977	1.72	4/15/2005	1.2926
5/12/1977	278.01	5/4/1977	1.72	4/18/2005	1.3019
5/13/1977	277.62	5/5/1977	1.72	4/19/2005	1.3058
5/16/1977	277.7	5/6/1977	1.72	4/20/2005	1.3083
5/17/1977	277.55	5/9/1977	1.72	4/21/2005	1.3048
5/18/1977	277.39	5/10/1977	1.72	4/22/2005	1.3063
5/19/1977	276.97	5/11/1977	1.72	4/25/2005	1.3002
5/20/1977	277.24	5/12/1977	1.72	4/26/2005	1.2985
5/23/1977	277.55	5/13/1977	1.72	4/27/2005	1.2929
5/24/1977	277.78	5/16/1977	1.72	4/28/2005	1.2896
5/25/1977	277.39	5/17/1977	1.72	4/29/2005	1.2871
5/26/1977	277.12	5/18/1977	1.72	5/2/2005	1.2861
5/27/1977	277.28	5/19/1977	1.72	5/3/2005	1.287
5/31/1977	277.28	5/20/1977	1.72	5/4/2005	1.2944
6/1/1977	277.32	5/23/1977	1.72	5/5/2005	1.2957
6/2/1977	276.55	5/24/1977	1.72	5/6/2005	1.2816
6/3/1977	276.28	5/25/1977	1.72	5/9/2005	1.284
6/6/1977	275.18	5/26/1977	1.72	5/10/2005	1.2878
6/7/1977	275.56	5/27/1977	1.72	5/11/2005	1.2812
6/8/1977	274.42	5/31/1977	1.72	5/12/2005	1.268
6/9/1977	273.75	6/1/1977	1.72	5/13/2005	1.2625
6/10/1977	273.67	6/2/1977	1.72	5/16/2005	1.2638
6/13/1977	271.81	6/3/1977	1.72	5/17/2005	1.2604
6/14/1977	272.33	6/6/1977	1.72	5/18/2005	1.2681
6/15/1977	272.78	6/7/1977	1.72	5/19/2005	1.2641
6/16/1977	272.44	6/8/1977	1.72	5/20/2005	1.2556
6/17/1977	272.7	6/9/1977	1.72	5/23/2005	1.2577
6/20/1977	272.78	6/10/1977	1.72	5/24/2005	1.2582
6/21/1977	272.44	6/13/1977	1.72	5/25/2005	1.2599
6/22/1977	271.74	6/14/1977	1.72	5/26/2005	1.2509
6/23/1977	271.81	6/15/1977	1.72	5/27/2005	1.2582
6/24/1977	272	6/16/1977	1.72	5/31/2005	1.2303
6/27/1977	271.48	6/17/1977	1.72	6/1/2005	1.2174
6/28/1977	270.86	6/20/1977	1.72	6/2/2005	1.2266
6/29/1977	267.45	6/21/1977	1.72	6/3/2005	1.2231
6/30/1977	267.59	6/22/1977	1.72	6/6/2005	1.2256

7/1/1977	267.13	6/23/1977	1.72	6/7/2005	1.2283
7/5/1977	264.9	6/24/1977	1.72	6/8/2005	1.2232
7/6/1977	265.39	6/27/1977	1.72	6/9/2005	1.2227
7/7/1977	264.69	6/28/1977	1.72	6/10/2005	1.2115
7/8/1977	264.76	6/29/1977	1.72	6/13/2005	1.2108
7/11/1977	263.09	6/30/1977	1.72	6/14/2005	1.2029
7/12/1977	264.48	7/1/1977	1.72	6/15/2005	1.2114
7/13/1977	264.27	7/5/1977	1.72	6/16/2005	1.2105
7/15/1977	265.32	7/6/1977	1.72	6/17/2005	1.2283
7/18/1977	263.99	7/7/1977	1.72	6/20/2005	1.2149
7/19/1977	264.27	7/8/1977	1.72	6/21/2005	1.2181
7/20/1977	264.83	7/11/1977	1.72	6/22/2005	1.2128
7/21/1977	264.76	7/12/1977	1.72	6/23/2005	1.2032
7/22/1977	264.24	7/13/1977	1.72	6/24/2005	1.2089
7/25/1977	264.34	7/15/1977	1.72	6/27/2005	1.2159
7/26/1977	264.41	7/18/1977	1.72	6/28/2005	1.2051
7/27/1977	264.76	7/19/1977	1.72	6/29/2005	1.207
7/28/1977	265.96	7/20/1977	1.72	6/30/2005	1.2099
7/29/1977	266.81	7/21/1977	1.72	7/1/2005	1.1953
8/1/1977	267.13	7/22/1977	1.72	7/5/2005	1.1909
8/2/1977	266.52	7/25/1977	1.72	7/6/2005	1.1931
8/3/1977	265.57	7/26/1977	1.72	7/7/2005	1.1949
8/4/1977	265.53	7/27/1977	1.74	7/8/2005	1.1964
8/5/1977	265.85	7/28/1977	1.74	7/11/2005	1.207
8/8/1977	266.24	7/29/1977	1.74	7/12/2005	1.224
8/9/1977	265.96	8/1/1977	1.74	7/13/2005	1.2092
8/10/1977	266.06	8/2/1977	1.74	7/14/2005	1.208
8/11/1977	265.96	8/3/1977	1.74	7/15/2005	1.2032
8/12/1977	266.38	8/4/1977	1.74	7/18/2005	1.2048
8/15/1977	267.92	8/5/1977	1.74	7/19/2005	1.2032
8/16/1977	267.67	8/8/1977	1.74	7/20/2005	1.2137
8/17/1977	266.74	8/9/1977	1.74	7/21/2005	1.217
8/18/1977	266.74	8/10/1977	1.74	7/22/2005	1.206
8/19/1977	267.27	8/11/1977	1.74	7/25/2005	1.2057
8/22/1977	266.7	8/12/1977	1.74	7/26/2005	1.2015
8/23/1977	266.77	8/15/1977	1.74	7/27/2005	1.2065
8/24/1977	266.21	8/16/1977	1.74	7/28/2005	1.2133
8/25/1977	267.31	8/17/1977	1.74	7/29/2005	1.2119
8/26/1977	267.09	8/18/1977	1.74	8/1/2005	1.2172
8/29/1977	267.06	8/19/1977	1.74	8/2/2005	1.219
8/30/1977	267.4	8/22/1977	1.74	8/3/2005	1.2334
8/31/1977	267.5	8/23/1977	1.74	8/4/2005	1.2382
9/1/1977	268.17	8/24/1977	1.74	8/5/2005	1.2358
9/2/1977	267.97	8/25/1977	1.74	8/8/2005	1.235

9/6/1977	267.59	8/26/1977	1.74	8/9/2005	1.2367
9/7/1977	266.81	8/29/1977	1.74	8/10/2005	1.238
9/8/1977	266.88	8/30/1977	1.74	8/11/2005	1.2468
9/9/1977	266.84	8/31/1977	1.74	8/12/2005	1.2437
9/12/1977	266.67	9/1/1977	1.74	8/15/2005	1.2364
9/13/1977	266.84	9/2/1977	1.74	8/16/2005	1.2362
9/14/1977	267.13	9/6/1977	1.74	8/17/2005	1.2269
9/15/1977	267.06	9/7/1977	1.74	8/18/2005	1.217
9/16/1977	267.09	9/8/1977	1.74	8/19/2005	1.2148
9/19/1977	266.92	9/9/1977	1.74	8/22/2005	1.2229
9/20/1977	266.88	9/12/1977	1.74	8/23/2005	1.2234
9/21/1977	266.88	9/13/1977	1.74	8/24/2005	1.2271
9/22/1977	266.81	9/14/1977	1.74	8/25/2005	1.2297
9/23/1977	266.81	9/15/1977	1.74	8/26/2005	1.2284
9/26/1977	266.7	9/16/1977	1.74	8/29/2005	1.2233
9/27/1977	266.63	9/19/1977	1.74	8/30/2005	1.2216
9/28/1977	266.67	9/20/1977	1.74	8/31/2005	1.2343
9/29/1977	265.11	9/21/1977	1.74	9/1/2005	1.2493
9/30/1977	263.71	9/22/1977	1.74	9/2/2005	1.2528
10/3/1977	260.72	9/23/1977	1.74	9/6/2005	1.2466
10/4/1977	260.82	9/26/1977	1.74	9/7/2005	1.2415
10/5/1977	261.1	9/27/1977	1.74	9/8/2005	1.2398
10/6/1977	258.55	9/28/1977	1.74	9/9/2005	1.2403
10/7/1977	257.6	9/29/1977	1.74	9/12/2005	1.2283
10/11/1977	257.8	9/30/1977	1.75	9/13/2005	1.2263
10/12/1977	256.81	10/3/1977	1.76	9/14/2005	1.2286
10/13/1977	254.97	10/4/1977	1.76	9/15/2005	1.222
10/14/1977	253	10/5/1977	1.76	9/16/2005	1.2233
10/17/1977	252.53	10/6/1977	1.76	9/19/2005	1.2136
10/18/1977	252.21	10/7/1977	1.76	9/20/2005	1.2113
10/19/1977	254.45	10/11/1977	1.76	9/21/2005	1.2215
10/20/1977	254.19	10/12/1977	1.76	9/22/2005	1.2149
10/21/1977	254.32	10/13/1977	1.76	9/23/2005	1.2037
10/24/1977	251.95	10/14/1977	1.77	9/26/2005	1.2069
10/25/1977	252.33	10/17/1977	1.77	9/27/2005	1.2009
10/26/1977	251.6	10/18/1977	1.77	9/28/2005	1.2041
10/27/1977	250.31	10/19/1977	1.77	9/29/2005	1.2027
10/28/1977	250.5	10/20/1977	1.77	9/30/2005	1.2023
10/31/1977	249.13	10/21/1977	1.77	10/3/2005	1.1916
11/1/1977	246.73	10/24/1977	1.77	10/4/2005	1.1914
11/2/1977	248.32	10/25/1977	1.78	10/5/2005	1.197
11/3/1977	247.74	10/26/1977	1.78	10/6/2005	1.2178
11/4/1977	249	10/27/1977	1.78	10/7/2005	1.2124
11/7/1977	248.69	10/28/1977	1.78	10/10/2005	1.2065

11/9/1977	247.1	10/31/1977	1.84	10/11/2005	1.1989
11/10/1977	246.18	11/1/1977	1.84	10/12/2005	1.2021
11/14/1977	245.1	11/2/1977	1.83	10/13/2005	1.2022
11/15/1977	245.28	11/3/1977	1.81	10/14/2005	1.2073
11/16/1977	245.25	11/4/1977	1.81	10/17/2005	1.2023
11/17/1977	245.4	11/7/1977	1.8	10/18/2005	1.1957
11/18/1977	243.49	11/9/1977	1.81	10/19/2005	1.1988
11/21/1977	242.78	11/10/1977	1.82	10/20/2005	1.2019
11/22/1977	240.64	11/14/1977	1.82	10/21/2005	1.195
11/23/1977	239.75	11/15/1977	1.82	10/24/2005	1.1982
11/25/1977	239.98	11/16/1977	1.82	10/25/2005	1.2103
11/28/1977	240.24	11/17/1977	1.82	10/26/2005	1.2067
11/29/1977	243.66	11/18/1977	1.82	10/27/2005	1.214
11/30/1977	244.02	11/21/1977	1.82	10/28/2005	1.2066
12/1/1977	243.07	11/22/1977	1.82	10/31/2005	1.1989
12/2/1977	242.51	11/23/1977	1.82	11/1/2005	1.2019
12/5/1977	242.01	11/25/1977	1.82	11/2/2005	1.2071
12/6/1977	241.6	11/28/1977	1.82	11/3/2005	1.1941
12/7/1977	241.43	11/29/1977	1.81	11/4/2005	1.1811
12/8/1977	241.72	11/30/1977	1.82	11/7/2005	1.1799
12/9/1977	242.37	12/1/1977	1.82	11/8/2005	1.1778
12/12/1977	241.78	12/2/1977	1.82	11/9/2005	1.1763
12/13/1977	240.53	12/5/1977	1.83	11/10/2005	1.1684
12/14/1977	237.81	12/6/1977	1.82	11/11/2005	1.1731
12/15/1977	239.12	12/7/1977	1.83	11/14/2005	1.1684
12/16/1977	240.59	12/8/1977	1.83	11/15/2005	1.172
12/19/1977	241.02	12/9/1977	1.83	11/16/2005	1.1669
12/20/1977	240.5	12/12/1977	1.83	11/17/2005	1.1746
12/21/1977	240.38	12/13/1977	1.84	11/18/2005	1.1772
12/22/1977	241.55	12/14/1977	1.85	11/21/2005	1.1726
12/23/1977	241.66	12/15/1977	1.85	11/22/2005	1.1813
12/27/1977	241.37	12/16/1977	1.85	11/23/2005	1.1818
12/28/1977	240.44	12/19/1977	1.87	11/25/2005	1.172
12/29/1977	240.04	12/20/1977	1.88	11/28/2005	1.1849
12/30/1977	239.98	12/21/1977	1.88	11/29/2005	1.1777
1/3/1978	237.59	12/22/1977	1.85	11/30/2005	1.1789
1/4/1978	237.42	12/23/1977	1.87	12/1/2005	1.1732
1/5/1978	241.08	12/27/1977	1.88	12/2/2005	1.1713
1/6/1978	240.38	12/28/1977	1.89	12/5/2005	1.1785
1/9/1978	241.46	12/29/1977	1.91	12/6/2005	1.1778
1/10/1978	241.49	12/30/1977	1.92	12/7/2005	1.1722
1/11/1978	240.5	1/3/1978	1.96	12/8/2005	1.1821
1/12/1978	241.6	1/4/1978	1.96	12/9/2005	1.1811
1/13/1978	241.49	1/5/1978	1.89	12/12/2005	1.195

1/16/1978	241.6	1/6/1978	1.93	12/13/2005	1.1943
1/17/1978	242.01	1/9/1978	1.92	12/14/2005	1.1996
1/18/1978	242.42	1/10/1978	1.92	12/15/2005	1.1976
1/19/1978	242.13	1/11/1978	1.94	12/16/2005	1.2012
1/20/1978	241.85	1/12/1978	1.93	12/19/2005	1.2003
1/23/1978	241.46	1/13/1978	1.93	12/20/2005	1.1854
1/24/1978	241.66	1/16/1978	1.93	12/21/2005	1.1837
1/25/1978	241.25	1/17/1978	1.92	12/22/2005	1.1863
1/26/1978	240.56	1/18/1978	1.92	12/23/2005	1.1863
1/27/1978	241.37	1/19/1978	1.93	12/27/2005	1.1824
1/30/1978	241.78	1/20/1978	1.93	12/28/2005	1.1834
1/31/1978	241.6	1/23/1978	1.94	12/29/2005	1.1837
2/1/1978	241.6	1/24/1978	1.95	12/30/2005	1.1846
2/2/1978	241.81	1/25/1978	1.95	1/3/2006	1.2015
2/3/1978	241.84	1/26/1978	1.95	1/4/2006	1.2124
2/6/1978	241.14	1/27/1978	1.95	1/5/2006	1.2103
2/7/1978	241.43	1/30/1978	1.95	1/6/2006	1.215
2/8/1978	241.49	1/31/1978	1.95	1/9/2006	1.2081
2/9/1978	241.55	2/1/1978	1.95	1/10/2006	1.2065
2/10/1978	241.58	2/2/1978	1.95	1/11/2006	1.2125
2/14/1978	240.7	2/3/1978	1.94	1/12/2006	1.2035
2/15/1978	240.67	2/6/1978	1.94	1/13/2006	1.2135
2/16/1978	240.15	2/7/1978	1.93	1/17/2006	1.2105
2/17/1978	239.81	2/8/1978	1.93	1/18/2006	1.2105
2/21/1978	238.41	2/9/1978	1.94	1/19/2006	1.2099
2/22/1978	238.83	2/10/1978	1.94	1/20/2006	1.2136
2/23/1978	238.15	2/14/1978	1.94	1/23/2006	1.2306
2/24/1978	240.21	2/15/1978	1.94	1/24/2006	1.228
2/27/1978	239.23	2/16/1978	1.94	1/25/2006	1.2241
2/28/1978	238.1	2/17/1978	1.94	1/26/2006	1.2202
3/1/1978	238.27	2/21/1978	1.94	1/27/2006	1.2101
3/2/1978	238.41	2/22/1978	1.95	1/30/2006	1.2087
3/3/1978	237.02	2/23/1978	1.95	1/31/2006	1.2155
3/6/1978	236.41	2/24/1978	1.93	2/1/2006	1.2057
3/7/1978	235.57	2/27/1978	1.93	2/2/2006	1.2097
3/8/1978	234.41	2/28/1978	1.94	2/3/2006	1.202
3/9/1978	235.02	3/1/1978	1.94	2/6/2006	1.1964
3/10/1978	235.9	3/2/1978	1.94	2/7/2006	1.1977
3/13/1978	234.03	3/3/1978	1.94	2/8/2006	1.1956
3/14/1978	233.05	3/6/1978	1.94	2/9/2006	1.1976
3/15/1978	233.05	3/7/1978	1.94	2/10/2006	1.19
3/16/1978	235.63	3/8/1978	1.93	2/13/2006	1.1897
3/17/1978	231	3/9/1978	1.93	2/14/2006	1.1914
3/20/1978	231.16	3/10/1978	1.9	2/15/2006	1.1888

3/21/1978	230.63	3/13/1978	1.91	2/16/2006	1.1906
3/22/1978	230.36	3/14/1978	1.92	2/17/2006	1.193
3/23/1978	230.02	3/15/1978	1.91	2/21/2006	1.1912
3/24/1978	228	3/16/1978	1.91	2/22/2006	1.191
3/27/1978	225.23	3/17/1978	1.91	2/23/2006	1.1921
3/28/1978	225.02	3/20/1978	1.9	2/24/2006	1.1875
3/29/1978	222.27	3/21/1978	1.9	2/27/2006	1.1848
3/30/1978	222.37	3/22/1978	1.9	2/28/2006	1.1916
3/31/1978	229.89	3/23/1978	1.87	3/1/2006	1.1914
4/3/1978	218.34	3/24/1978	1.88	3/2/2006	1.204
4/4/1978	219.3	3/27/1978	1.88	3/3/2006	1.2039
4/5/1978	218.96	3/28/1978	1.88	3/6/2006	1.2018
4/6/1978	218.63	3/29/1978	1.88	3/7/2006	1.1882
4/7/1978	220.12	3/30/1978	1.86	3/8/2006	1.1923
4/10/1978	219.83	3/31/1978	1.86	3/9/2006	1.1914
4/11/1978	219.33	4/3/1978	1.86	3/10/2006	1.1914
4/12/1978	218.72	4/4/1978	1.87	3/13/2006	1.1958
4/13/1978	219.35	4/5/1978	1.87	3/14/2006	1.2015
4/14/1978	219.4	4/6/1978	1.87	3/15/2006	1.2069
4/17/1978	220.6	4/7/1978	1.87	3/16/2006	1.218
4/18/1978	221.53	4/10/1978	1.88	3/17/2006	1.2188
4/19/1978	221.88	4/11/1978	1.88	3/20/2006	1.2167
4/20/1978	226.76	4/12/1978	1.88	3/21/2006	1.2092
4/21/1978	225.89	4/13/1978	1.86	3/22/2006	1.2073
4/24/1978	228.1	4/14/1978	1.86	3/23/2006	1.1969
4/25/1978	227.58	4/17/1978	1.85	3/24/2006	1.2035
4/26/1978	225.63	4/18/1978	1.84	3/27/2006	1.2013
4/27/1978	222.22	4/19/1978	1.84	3/28/2006	1.2002
4/28/1978	224.97	4/20/1978	1.82	3/29/2006	1.2025
5/1/1978	225.78	4/21/1978	1.83	3/30/2006	1.217
5/2/1978	226.07	4/24/1978	1.82	3/31/2006	1.2113
5/3/1978	226.14	4/25/1978	1.81	4/3/2006	1.2136
5/4/1978	224.77	4/26/1978	1.82	4/4/2006	1.2256
5/5/1978	224.59	4/27/1978	1.83	4/5/2006	1.2289
5/8/1978	225.12	4/28/1978	1.82	4/6/2006	1.2231
5/9/1978	225.38	5/1/1978	1.83	4/7/2006	1.2088
5/10/1978	224.92	5/2/1978	1.83	4/10/2006	1.2106
5/11/1978	225.23	5/3/1978	1.83	4/11/2006	1.2146
5/12/1978	225.63	5/4/1978	1.83	4/12/2006	1.2102
5/15/1978	226.22	5/5/1978	1.83	4/13/2006	1.211
5/16/1978	228.41	5/8/1978	1.82	4/17/2006	1.2255
5/17/1978	227.95	5/9/1978	1.81	4/18/2006	1.2347
5/18/1978	227.53	5/10/1978	1.82	4/19/2006	1.2381
5/19/1978	228	5/11/1978	1.82	4/20/2006	1.2315

5/22/1978	228.83	5/12/1978	1.82	4/21/2006	1.234
5/23/1978	229.04	5/15/1978	1.82	4/24/2006	1.2385
5/24/1978	228.41	5/16/1978	1.81	4/25/2006	1.2433
5/25/1978	225.84	5/17/1978	1.81	4/26/2006	1.2451
5/26/1978	225.68	5/18/1978	1.82	4/27/2006	1.2528
5/29/1978	225.05	5/19/1978	1.81	4/28/2006	1.2631
5/31/1978	221.34	5/22/1978	1.81	5/1/2006	1.2586
6/1/1978	221.51	5/23/1978	1.81	5/2/2006	1.2609
6/2/1978	221.24	5/24/1978	1.81	5/3/2006	1.2631
6/5/1978	220.99	5/25/1978	1.81	5/4/2006	1.2691
6/6/1978	220.99	5/26/1978	1.81	5/5/2006	1.2722
6/7/1978	220.99	5/29/1978	1.82	5/8/2006	1.2709
6/8/1978	220.9	5/31/1978	1.83	5/9/2006	1.2757
6/9/1978	220.6	6/1/1978	1.83	5/10/2006	1.2781
6/12/1978	218.01	6/2/1978	1.82	5/11/2006	1.2835
6/13/1978	216.92	6/5/1978	1.82	5/12/2006	1.2933
6/14/1978	215.38	6/6/1978	1.82	5/15/2006	1.2793
6/15/1978	216.17	6/7/1978	1.82	5/16/2006	1.2854
6/16/1978	215.89	6/8/1978	1.82	5/17/2006	1.2746
6/19/1978	213.49	6/9/1978	1.83	5/18/2006	1.2843
6/20/1978	211.15	6/12/1978	1.84	5/19/2006	1.2774
6/21/1978	210.66	6/13/1978	1.83	5/22/2006	1.2866
6/22/1978	211.1	6/14/1978	1.83	5/23/2006	1.2819
6/23/1978	207.47	6/15/1978	1.83	5/24/2006	1.2754
6/26/1978	206.06	6/16/1978	1.83	5/25/2006	1.2803
6/27/1978	205.93	6/19/1978	1.83	5/26/2006	1.2736
6/28/1978	205.97	6/20/1978	1.84	5/30/2006	1.2874
6/29/1978	205.21	6/21/1978	1.85	5/31/2006	1.2813
6/30/1978	203.71	6/22/1978	1.84	6/1/2006	1.2808
7/3/1978	202.43	6/23/1978	1.85	6/2/2006	1.2916
7/5/1978	201.61	6/26/1978	1.85	6/5/2006	1.2899
7/6/1978	203.09	6/27/1978	1.85	6/6/2006	1.2817
7/7/1978	202.35	6/28/1978	1.85	6/7/2006	1.2785
7/10/1978	201.69	6/29/1978	1.87	6/8/2006	1.2651
7/11/1978	202.86	6/30/1978	1.86	6/9/2006	1.2636
7/12/1978	203.29	7/3/1978	1.87	6/12/2006	1.2584
7/13/1978	202.65	7/5/1978	1.87	6/13/2006	1.2534
7/14/1978	202.59	7/6/1978	1.87	6/14/2006	1.2598
7/17/1978	203.79	7/7/1978	1.87	6/15/2006	1.2633
7/18/1978	202.55	7/10/1978	1.89	6/16/2006	1.2642
7/19/1978	201.53	7/11/1978	1.88	6/19/2006	1.2573
7/20/1978	201.57	7/12/1978	1.89	6/20/2006	1.2577
7/21/1978	200.94	7/13/1978	1.89	6/21/2006	1.2667
7/24/1978	198.02	7/14/1978	1.88	6/22/2006	1.2576

7/25/1978	195.47	7/17/1978	1.88	6/23/2006	1.2507
7/26/1978	194.1	7/18/1978	1.88	6/26/2006	1.2585
7/27/1978	193.65	7/19/1978	1.9	6/27/2006	1.2579
7/28/1978	190.59	7/20/1978	1.9	6/28/2006	1.255
7/31/1978	189.14	7/21/1978	1.91	6/29/2006	1.2659
8/1/1978	186.57	7/24/1978	1.92	6/30/2006	1.2784
8/2/1978	186.29	7/25/1978	1.93	7/3/2006	1.2796
8/3/1978	188.32	7/26/1978	1.91	7/5/2006	1.272
8/4/1978	190.19	7/27/1978	1.91	7/6/2006	1.2775
8/7/1978	188.79	7/28/1978	1.92	7/7/2006	1.2808
8/8/1978	187.34	7/31/1978	1.93	7/10/2006	1.2735
8/9/1978	187.62	8/1/1978	1.93	7/11/2006	1.2773
8/10/1978	186.67	8/2/1978	1.93	7/12/2006	1.2699
8/11/1978	185.53	8/3/1978	1.93	7/13/2006	1.2687
8/14/1978	183.76	8/4/1978	1.93	7/14/2006	1.265
8/15/1978	185.29	8/7/1978	1.93	7/17/2006	1.2518
8/16/1978	184.64	8/8/1978	1.93	7/18/2006	1.2506
8/17/1978	188.32	8/9/1978	1.95	7/19/2006	1.2585
8/18/1978	188.86	8/10/1978	1.95	7/20/2006	1.2625
8/21/1978	193.01	8/11/1978	1.96	7/21/2006	1.2694
8/22/1978	191.31	8/14/1978	1.98	7/24/2006	1.2635
8/23/1978	191.9	8/15/1978	1.97	7/25/2006	1.2578
8/24/1978	191.02	8/16/1978	1.98	7/26/2006	1.2712
8/25/1978	192.57	8/17/1978	1.94	7/27/2006	1.2698
8/28/1978	193.35	8/18/1978	1.94	7/28/2006	1.2759
8/29/1978	189.39	8/21/1978	1.93	7/31/2006	1.2765
8/30/1978	189.07	8/22/1978	1.93	8/1/2006	1.2825
8/31/1978	190.51	8/23/1978	1.93	8/2/2006	1.2787
9/1/1978	190.8	8/24/1978	1.93	8/3/2006	1.28
9/5/1978	190.15	8/25/1978	1.93	8/4/2006	1.2868
9/6/1978	190	8/28/1978	1.92	8/7/2006	1.2839
9/7/1978	191.05	8/29/1978	1.94	8/8/2006	1.2868
9/8/1978	192.9	8/30/1978	1.94	8/9/2006	1.2863
9/11/1978	191.9	8/31/1978	1.94	8/10/2006	1.2793
9/12/1978	191.5	9/1/1978	1.95	8/11/2006	1.2719
9/13/1978	189.9	9/5/1978	1.94	8/14/2006	1.2714
9/14/1978	190.15	9/6/1978	1.94	8/15/2006	1.2783
9/15/1978	189.85	9/7/1978	1.94	8/16/2006	1.2839
9/18/1978	190.8	9/8/1978	1.94	8/17/2006	1.2827
9/19/1978	190.3	9/11/1978	1.94	8/18/2006	1.2823
9/20/1978	188.8	9/12/1978	1.95	8/21/2006	1.2889
9/21/1978	187.75	9/13/1978	1.96	8/22/2006	1.2802
9/22/1978	188.25	9/14/1978	1.96	8/23/2006	1.2786
9/25/1978	187.65	9/15/1978	1.96	8/24/2006	1.2764

9/26/1978	189.15	9/18/1978	1.96	8/25/2006	1.2753
9/27/1978	189.1	9/19/1978	1.96	8/28/2006	1.2779
9/28/1978	189.2	9/20/1978	1.98	8/29/2006	1.2824
9/29/1978	189.19	9/21/1978	1.98	8/30/2006	1.2832
10/2/1978	188.85	9/22/1978	1.97	8/31/2006	1.2815
10/3/1978	187.5	9/25/1978	1.98	9/1/2006	1.2835
10/4/1978	187	9/26/1978	1.97	9/5/2006	1.2814
10/5/1978	187.3	9/27/1978	1.97	9/6/2006	1.2805
10/6/1978	188.4	9/28/1978	1.97	9/7/2006	1.2727
10/10/1978	187.9	9/29/1978	1.98	9/8/2006	1.2678
10/11/1978	185.85	10/2/1978	1.97	9/11/2006	1.2702
10/12/1978	186.6	10/3/1978	1.97	9/12/2006	1.2689
10/13/1978	185.9	10/4/1978	1.98	9/13/2006	1.2689
10/16/1978	183.85	10/5/1978	1.98	9/14/2006	1.2725
10/17/1978	182.25	10/6/1978	1.98	9/15/2006	1.2668
10/18/1978	182.3	10/10/1978	1.98	9/18/2006	1.2706
10/19/1978	183.25	10/11/1978	1.99	9/19/2006	1.2677
10/20/1978	181.8	10/12/1978	1.99	9/20/2006	1.2685
10/23/1978	181.55	10/13/1978	1.99	9/21/2006	1.2778
10/24/1978	182.55	10/16/1978	1.99	9/22/2006	1.2784
10/25/1978	179.55	10/17/1978	2	9/25/2006	1.2747
10/26/1978	178.3	10/18/1978	2	9/26/2006	1.269
10/27/1978	179	10/19/1978	1.99	9/27/2006	1.2701
10/30/1978	177.05	10/20/1978	2	9/28/2006	1.2701
10/31/1978	179.5	10/23/1978	2.01	9/29/2006	1.268
11/1/1978	186	10/24/1978	2.01	10/2/2006	1.2739
11/2/1978	187.85	10/25/1978	2.03	10/3/2006	1.2732
11/3/1978	189	10/26/1978	2.07	10/4/2006	1.2714
11/6/1978	190.25	10/27/1978	2.06	10/5/2006	1.2691
11/8/1978	187.25	10/30/1978	2.1	10/6/2006	1.2603
11/9/1978	187.9	10/31/1978	2.08	10/9/2006	1.2598
11/10/1978	188.6	11/1/1978	2.01	10/10/2006	1.2538
11/13/1978	188.45	11/2/1978	2	10/11/2006	1.2517
11/14/1978	188.95	11/3/1978	1.98	10/12/2006	1.2555
11/15/1978	191	11/6/1978	1.98	10/13/2006	1.2511
11/16/1978	194.1	11/8/1978	1.98	10/16/2006	1.2533
11/17/1978	195.6	11/9/1978	1.97	10/17/2006	1.2547
11/20/1978	194.8	11/10/1978	1.97	10/18/2006	1.2531
11/21/1978	195	11/13/1978	1.97	10/19/2006	1.2626
11/22/1978	194.2	11/14/1978	1.97	10/20/2006	1.2615
11/24/1978	195.05	11/15/1978	1.97	10/23/2006	1.2556
11/27/1978	196	11/16/1978	1.95	10/24/2006	1.2559
11/28/1978	196.75	11/17/1978	1.93	10/25/2006	1.26
11/29/1978	197	11/20/1978	1.94	10/26/2006	1.2694

11/30/1978	199.1	11/21/1978	1.94	10/27/2006	1.274
12/1/1978	201.7	11/22/1978	1.95	10/30/2006	1.2725
12/4/1978	197.65	11/24/1978	1.94	10/31/2006	1.2765
12/5/1978	197.5	11/27/1978	1.94	11/1/2006	1.2759
12/6/1978	197.55	11/28/1978	1.95	11/2/2006	1.2779
12/7/1978	198.65	11/29/1978	1.95	11/3/2006	1.272
12/8/1978	198.1	11/30/1978	1.94	11/6/2006	1.2726
12/11/1978	196	12/1/1978	1.94	11/7/2006	1.2776
12/12/1978	196.35	12/4/1978	1.95	11/8/2006	1.2757
12/13/1978	196.25	12/5/1978	1.95	11/9/2006	1.2831
12/14/1978	195.55	12/6/1978	1.95	11/10/2006	1.2842
12/15/1978	195.8	12/7/1978	1.95	11/13/2006	1.2807
12/18/1978	193.05	12/8/1978	1.96	11/14/2006	1.2811
12/19/1978	193.3	12/11/1978	1.98	11/15/2006	1.2829
12/20/1978	194.6	12/12/1978	1.97	11/16/2006	1.2795
12/21/1978	195.2	12/13/1978	1.98	11/17/2006	1.2843
12/22/1978	194.1	12/14/1978	1.98	11/20/2006	1.2816
12/26/1978	195	12/15/1978	1.98	11/21/2006	1.2844
12/27/1978	194.5	12/18/1978	2	11/22/2006	1.2941
12/28/1978	193.95	12/19/1978	2.01	11/24/2006	1.3098
12/29/1978	194.3	12/20/1978	2.01	11/27/2006	1.3133
1/2/1979	194.58	12/21/1978	2	11/28/2006	1.3201
1/3/1979	196.6	12/22/1978	2	11/29/2006	1.3155
1/4/1979	196.4	12/26/1978	2.01	11/30/2006	1.3242
1/5/1979	196.65	12/27/1978	2.04	12/1/2006	1.3335
1/8/1979	195.65	12/28/1978	2.03	12/4/2006	1.3343
1/9/1979	196.65	12/29/1978	2.04	12/5/2006	1.3317
1/10/1979	196.65	1/2/1979	2.03	12/6/2006	1.3285
1/11/1979	198.25	1/3/1979	2.03	12/7/2006	1.3287
1/12/1979	197.6	1/4/1979	2.02	12/8/2006	1.3202
1/15/1979	197.8	1/5/1979	2.02	12/11/2006	1.3238
1/16/1979	197.15	1/8/1979	2.03	12/12/2006	1.3286
1/17/1979	196.8	1/9/1979	2.02	12/13/2006	1.3213
1/18/1979	196.75	1/10/1979	2.01	12/14/2006	1.3143
1/19/1979	198.25	1/11/1979	2	12/15/2006	1.3075
1/22/1979	197.63	1/12/1979	2	12/18/2006	1.3098
1/23/1979	197.9	1/15/1979	1.99	12/19/2006	1.3197
1/24/1979	197.7	1/16/1979	2	12/20/2006	1.3177
1/25/1979	199	1/17/1979	2.01	12/21/2006	1.3176
1/26/1979	199.55	1/18/1979	2.01	12/22/2006	1.3129
1/29/1979	200.1	1/19/1979	2	12/26/2006	1.3097
1/30/1979	200.75	1/22/1979	2	12/27/2006	1.3115
1/31/1979	202.2	1/23/1979	2	12/28/2006	1.3151
2/1/1979	202.75	1/24/1979	2	12/29/2006	1.32

2/2/1979	201.6	1/25/1979	1.99	1/3/2007	1.3169
2/5/1979	199.85	1/26/1979	2	1/4/2007	1.3085
2/6/1979	199.05	1/29/1979	2	1/5/2007	1.3006
2/7/1979	196	1/30/1979	2	1/8/2007	1.3023
2/8/1979	197.7	1/31/1979	1.99	1/9/2007	1.3002
2/9/1979	198.8	2/1/1979	1.98	1/10/2007	1.2936
2/13/1979	199.7	2/2/1979	1.98	1/11/2007	1.2893
2/14/1979	200.4	2/5/1979	1.99	1/12/2007	1.2924
2/15/1979	200.25	2/6/1979	2	1/16/2007	1.2918
2/16/1979	200.7	2/7/1979	2.01	1/17/2007	1.2936
2/20/1979	201.05	2/8/1979	2	1/18/2007	1.2963
2/21/1979	201.85	2/9/1979	2	1/19/2007	1.2957
2/22/1979	201.4	2/13/1979	2	1/22/2007	1.2948
2/23/1979	201.4	2/14/1979	2.01	1/23/2007	1.3027
2/26/1979	202.08	2/15/1979	2	1/24/2007	1.2972
2/27/1979	201.9	2/16/1979	2	1/25/2007	1.2931
2/28/1979	202.65	2/20/1979	2	1/26/2007	1.2927
3/1/1979	203.75	2/21/1979	2.01	1/29/2007	1.2957
3/2/1979	204.9	2/22/1979	2.01	1/30/2007	1.297
3/5/1979	204.73	2/23/1979	2.01	1/31/2007	1.3032
3/6/1979	204.5	2/26/1979	2.02	2/1/2007	1.3022
3/7/1979	204	2/27/1979	2.02	2/2/2007	1.2959
3/8/1979	204.18	2/28/1979	2.02	2/5/2007	1.2928
3/9/1979	204.7	3/1/1979	2.02	2/6/2007	1.2984
3/12/1979	205.73	3/2/1979	2.02	2/7/2007	1.3012
3/13/1979	208.65	3/5/1979	2.02	2/8/2007	1.3041
3/14/1979	207.28	3/6/1979	2.02	2/9/2007	1.3007
3/15/1979	206.95	3/7/1979	2.03	2/12/2007	1.2967
3/16/1979	207.45	3/8/1979	2.04	2/13/2007	1.3038
3/19/1979	207	3/9/1979	2.04	2/14/2007	1.3131
3/20/1979	207.17	3/12/1979	2.04	2/15/2007	1.3141
3/21/1979	206.95	3/13/1979	2.04	2/16/2007	1.3143
3/22/1979	205.5	3/14/1979	2.04	2/20/2007	1.3138
3/23/1979	205.9	3/15/1979	2.04	2/21/2007	1.314
3/26/1979	206.8	3/16/1979	2.03	2/22/2007	1.3125
3/27/1979	207.15	3/19/1979	2.02	2/23/2007	1.3167
3/28/1979	207.88	3/20/1979	2.03	2/26/2007	1.3188
3/29/1979	208.37	3/21/1979	2.03	2/27/2007	1.3243
3/30/1979	209.58	3/22/1979	2.03	2/28/2007	1.3228
4/2/1979	211.65	3/23/1979	2.04	3/1/2007	1.3188
4/3/1979	214.4	3/26/1979	2.05	3/2/2007	1.3196
4/4/1979	215.28	3/27/1979	2.05	3/5/2007	1.3093
4/5/1979	215.23	3/28/1979	2.05	3/6/2007	1.3129
4/6/1979	214.9	3/29/1979	2.06	3/7/2007	1.3177

4/9/1979	213.5	3/30/1979	2.06	3/8/2007	1.3132
4/10/1979	212.75	4/2/1979	2.07	3/9/2007	1.3152
4/11/1979	213.5	4/3/1979	2.07	3/12/2007	1.3188
4/12/1979	215.75	4/4/1979	2.07	3/13/2007	1.3196
4/13/1979	215.9	4/5/1979	2.08	3/14/2007	1.3217
4/16/1979	216.45	4/6/1979	2.09	3/15/2007	1.3236
4/17/1979	218	4/9/1979	2.1	3/16/2007	1.3303
4/18/1979	215.4	4/10/1979	2.1	3/19/2007	1.33
4/19/1979	216.18	4/11/1979	2.09	3/20/2007	1.3316
4/20/1979	218.3	4/12/1979	2.07	3/21/2007	1.3384
4/23/1979	218.35	4/13/1979	2.08	3/22/2007	1.333
4/24/1979	218.45	4/16/1979	2.09	3/23/2007	1.3283
4/25/1979	218.2	4/17/1979	2.08	3/26/2007	1.3331
4/26/1979	218.1	4/18/1979	2.07	3/27/2007	1.335
4/27/1979	219.9	4/19/1979	2.07	3/28/2007	1.3317
4/30/1979	221.8	4/20/1979	2.07	3/29/2007	1.3331
5/1/1979	224.4	4/23/1979	2.07	3/30/2007	1.3354
5/2/1979	224.95	4/24/1979	2.07	4/2/2007	1.3365
5/3/1979	224.8	4/25/1979	2.04	4/3/2007	1.3332
5/4/1979	221.5	4/26/1979	2.05	4/4/2007	1.3372
5/7/1979	214.8	4/27/1979	2.06	4/5/2007	1.3421
5/8/1979	215.15	4/30/1979	2.07	4/9/2007	1.3355
5/9/1979	213.15	5/1/1979	2.06	4/10/2007	1.3434
5/10/1979	214.58	5/2/1979	2.07	4/11/2007	1.343
5/11/1979	215.13	5/3/1979	2.08	4/12/2007	1.3486
5/14/1979	214	5/4/1979	2.08	4/13/2007	1.3528
5/15/1979	214.2	5/7/1979	2.08	4/16/2007	1.3528
5/16/1979	214.35	5/8/1979	2.07	4/17/2007	1.3572
5/17/1979	216.7	5/9/1979	2.07	4/18/2007	1.3608
5/18/1979	218.8	5/10/1979	2.05	4/19/2007	1.3609
5/21/1979	218.8	5/11/1979	2.04	4/20/2007	1.3589
5/22/1979	219.4	5/14/1979	2.04	4/23/2007	1.3575
5/23/1979	219.15	5/15/1979	2.06	4/24/2007	1.3639
5/24/1979	218.65	5/16/1979	2.06	4/25/2007	1.3638
5/25/1979	219.75	5/17/1979	2.06	4/26/2007	1.3586
5/28/1979	220.45	5/18/1979	2.06	4/27/2007	1.365
5/29/1979	222.05	5/21/1979	2.04	4/30/2007	1.3643
5/31/1979	220.35	5/22/1979	2.04	5/1/2007	1.3602
6/1/1979	221.28	5/23/1979	2.06	5/2/2007	1.3588
6/4/1979	219.75	5/24/1979	2.05	5/3/2007	1.3552
6/5/1979	221.15	5/25/1979	2.05	5/4/2007	1.359
6/6/1979	220.35	5/28/1979	2.05	5/7/2007	1.3596
6/7/1979	219.55	5/29/1979	2.06	5/8/2007	1.3541
6/8/1979	218.6	5/31/1979	2.07	5/9/2007	1.3529

6/11/1979	218.83	6/1/1979	2.07	5/10/2007	1.3483
6/12/1979	219.7	6/4/1979	2.08	5/11/2007	1.3521
6/13/1979	220.15	6/5/1979	2.08	5/14/2007	1.3541
6/14/1979	220.18	6/6/1979	2.07	5/15/2007	1.3591
6/15/1979	218.8	6/7/1979	2.06	5/16/2007	1.352
6/18/1979	219.9	6/8/1979	2.06	5/17/2007	1.3492
6/19/1979	218.65	6/11/1979	2.07	5/18/2007	1.3507
6/20/1979	219	6/12/1979	2.09	5/21/2007	1.3464
6/21/1979	218.95	6/13/1979	2.1	5/22/2007	1.3448
6/22/1979	215.8	6/14/1979	2.1	5/23/2007	1.3459
6/25/1979	213.24	6/15/1979	2.11	5/24/2007	1.3427
6/26/1979	215.9	6/18/1979	2.11	5/25/2007	1.3442
6/27/1979	216.4	6/19/1979	2.12	5/29/2007	1.3447
6/28/1979	216.55	6/20/1979	2.13	5/30/2007	1.3425
6/29/1979	217.8	6/21/1979	2.14	5/31/2007	1.3453
7/2/1979	218.3	6/22/1979	2.14	6/1/2007	1.3447
7/3/1979	218.4	6/25/1979	2.16	6/4/2007	1.3489
7/5/1979	217	6/26/1979	2.15	6/5/2007	1.3518
7/6/1979	217.5	6/27/1979	2.16	6/6/2007	1.3501
7/9/1979	217.5	6/28/1979	2.17	6/7/2007	1.3427
7/10/1979	217.68	6/29/1979	2.18	6/8/2007	1.3372
7/11/1979	217.45	7/2/1979	2.19	6/11/2007	1.3358
7/12/1979	217.25	7/3/1979	2.2	6/12/2007	1.3303
7/13/1979	217.35	7/5/1979	2.23	6/13/2007	1.3311
7/16/1979	216.8	7/6/1979	2.22	6/14/2007	1.3311
7/17/1979	216.45	7/9/1979	2.2	6/15/2007	1.3387
7/18/1979	213.6	7/10/1979	2.22	6/18/2007	1.3415
7/19/1979	216	7/11/1979	2.23	6/19/2007	1.3423
7/20/1979	217.1	7/12/1979	2.23	6/20/2007	1.3406
7/23/1979	215.75	7/13/1979	2.23	6/21/2007	1.3385
7/24/1979	214.4	7/16/1979	2.24	6/22/2007	1.3468
7/25/1979	215.25	7/17/1979	2.27	6/25/2007	1.3461
7/26/1979	215.03	7/18/1979	2.28	6/26/2007	1.3454
7/27/1979	215.4	7/19/1979	2.29	6/27/2007	1.345
7/30/1979	215.8	7/20/1979	2.27	6/28/2007	1.3442
7/31/1979	216.7	7/23/1979	2.3	6/29/2007	1.3541
8/1/1979	216.05	7/24/1979	2.33	7/2/2007	1.3624
8/2/1979	216.55	7/25/1979	2.32	7/3/2007	1.361
8/3/1979	216.9	7/26/1979	2.33	7/5/2007	1.3595
8/6/1979	216.45	7/27/1979	2.31	7/6/2007	1.3627
8/7/1979	216.5	7/30/1979	2.31	7/9/2007	1.363
8/8/1979	216.5	7/31/1979	2.25	7/10/2007	1.3748
8/9/1979	216.05	8/1/1979	2.27	7/11/2007	1.3743
8/10/1979	215.9	8/2/1979	2.27	7/12/2007	1.3793

8/13/1979	216.58	8/3/1979	2.27	7/13/2007	1.3781
8/14/1979	216.8	8/6/1979	2.24	7/16/2007	1.377
8/15/1979	216.85	8/7/1979	2.22	7/17/2007	1.3787
8/16/1979	216.98	8/8/1979	2.22	7/18/2007	1.3803
8/17/1979	217.3	8/9/1979	2.23	7/19/2007	1.3795
8/20/1979	217.38	8/10/1979	2.25	7/20/2007	1.3826
8/21/1979	217.85	8/13/1979	2.24	7/23/2007	1.3812
8/22/1979	219.5	8/14/1979	2.23	7/24/2007	1.3826
8/23/1979	219.12	8/15/1979	2.23	7/25/2007	1.3723
8/24/1979	219.25	8/16/1979	2.22	7/26/2007	1.3741
8/27/1979	220.95	8/17/1979	2.22	7/27/2007	1.3635
8/28/1979	220.55	8/20/1979	2.22	7/30/2007	1.3691
8/29/1979	221.93	8/21/1979	2.21	7/31/2007	1.367
8/30/1979	219.95	8/22/1979	2.22	8/1/2007	1.3672
8/31/1979	220.4	8/23/1979	2.22	8/2/2007	1.37
9/4/1979	221.05	8/24/1979	2.23	8/3/2007	1.3773
9/5/1979	221.5	8/27/1979	2.24	8/6/2007	1.3785
9/6/1979	220.85	8/28/1979	2.25	8/7/2007	1.374
9/7/1979	220.8	8/29/1979	2.25	8/8/2007	1.3796
9/10/1979	220.9	8/30/1979	2.25	8/9/2007	1.3676
9/11/1979	221.55	8/31/1979	2.25	8/10/2007	1.3691
9/12/1979	222.2	9/4/1979	2.24	8/13/2007	1.3611
9/13/1979	223.6	9/5/1979	2.24	8/14/2007	1.3532
9/14/1979	223.4	9/6/1979	2.25	8/15/2007	1.3423
9/17/1979	223.48	9/7/1979	2.25	8/16/2007	1.3423
9/18/1979	223.8	9/10/1979	2.24	8/17/2007	1.3474
9/19/1979	223.43	9/11/1979	2.24	8/20/2007	1.3474
9/20/1979	220.3	9/12/1979	2.22	8/21/2007	1.346
9/21/1979	222.45	9/13/1979	2.2	8/22/2007	1.3543
9/24/1979	223.1	9/14/1979	2.17	8/23/2007	1.3565
9/25/1979	222.8	9/17/1979	2.15	8/24/2007	1.3674
9/26/1979	222.6	9/18/1979	2.15	8/27/2007	1.3641
9/27/1979	223.55	9/19/1979	2.14	8/28/2007	1.3601
9/28/1979	224.5	9/20/1979	2.16	8/29/2007	1.3676
10/1/1979	225.25	9/21/1979	2.16	8/30/2007	1.3635
10/2/1979	225.35	9/24/1979	2.16	8/31/2007	1.3628
10/3/1979	224.45	9/25/1979	2.16	9/4/2007	1.3603
10/4/1979	223.4	9/26/1979	2.19	9/5/2007	1.3647
10/5/1979	224.15	9/27/1979	2.2	9/6/2007	1.3688
10/9/1979	226	9/28/1979	2.2	9/7/2007	1.3766
10/10/1979	225.6	10/1/1979	2.19	9/10/2007	1.3797
10/11/1979	226.4	10/2/1979	2.19	9/11/2007	1.3837
10/12/1979	227.5	10/3/1979	2.18	9/12/2007	1.3902
10/15/1979	229.8	10/4/1979	2.19	9/13/2007	1.3863

10/16/1979	232	10/5/1979	2.18	9/14/2007	1.3873
10/17/1979	234.1	10/9/1979	2.15	9/17/2007	1.3866
10/18/1979	232.18	10/10/1979	2.17	9/18/2007	1.3981
10/19/1979	230.65	10/11/1979	2.16	9/19/2007	1.3958
10/22/1979	233.8	10/12/1979	2.16	9/20/2007	1.4069
10/23/1979	235.4	10/15/1979	2.16	9/21/2007	1.4089
10/24/1979	234.5	10/16/1979	2.15	9/24/2007	1.4087
10/25/1979	233.9	10/17/1979	2.14	9/25/2007	1.4141
10/26/1979	234.3	10/18/1979	2.15	9/26/2007	1.4128
10/29/1979	235.98	10/19/1979	2.15	9/27/2007	1.4149
10/30/1979	238.1	10/22/1979	2.15	9/28/2007	1.4266
10/31/1979	237.85	10/23/1979	2.11	10/1/2007	1.4232
11/1/1979	238.15	10/24/1979	2.11	10/2/2007	1.415
11/2/1979	234.55	10/25/1979	2.11	10/3/2007	1.4087
11/5/1979	237.1	10/26/1979	2.1	10/4/2007	1.413
11/7/1979	240.2	10/29/1979	2.1	10/5/2007	1.4134
11/8/1979	241.3	10/30/1979	2.07	10/8/2007	1.4057
11/9/1979	243.55	10/31/1979	2.07	10/9/2007	1.4101
11/13/1979	246.6	11/1/1979	2.07	10/10/2007	1.4146
11/14/1979	243.35	11/2/1979	2.07	10/11/2007	1.4198
11/15/1979	247.2	11/5/1979	2.07	10/12/2007	1.4176
11/16/1979	246.5	11/7/1979	2.11	10/15/2007	1.421
11/19/1979	245.25	11/8/1979	2.09	10/16/2007	1.4165
11/20/1979	246.2	11/9/1979	2.09	10/17/2007	1.4202
11/21/1979	248.1	11/13/1979	2.11	10/18/2007	1.4293
11/23/1979	249	11/14/1979	2.11	10/19/2007	1.43
11/26/1979	250.85	11/15/1979	2.14	10/22/2007	1.4177
11/27/1979	249.45	11/16/1979	2.16	10/23/2007	1.4263
11/28/1979	248.95	11/19/1979	2.18	10/24/2007	1.4266
11/29/1979	248.85	11/20/1979	2.17	10/25/2007	1.4326
11/30/1979	249.55	11/21/1979	2.17	10/26/2007	1.4391
12/3/1979	248.89	11/23/1979	2.16	10/29/2007	1.4424
12/4/1979	247.5	11/26/1979	2.16	10/30/2007	1.4429
12/5/1979	245.7	11/27/1979	2.16	10/31/2007	1.448
12/6/1979	243.6	11/28/1979	2.17	11/1/2007	1.442
12/7/1979	240.2	11/29/1979	2.18	11/2/2007	1.4503
12/10/1979	232.65	11/30/1979	2.2	11/5/2007	1.4464
12/11/1979	233.3	12/3/1979	2.21	11/6/2007	1.4555
12/12/1979	237.9	12/4/1979	2.19	11/7/2007	1.4642
12/13/1979	240.7	12/5/1979	2.18	11/8/2007	1.4671
12/14/1979	242.55	12/6/1979	2.19	11/9/2007	1.4667
12/17/1979	240.1	12/7/1979	2.17	11/12/2007	1.4534
12/18/1979	239.4	12/10/1979	2.17	11/13/2007	1.4604
12/19/1979	239	12/11/1979	2.19	11/14/2007	1.4653

12/20/1979	236.6	12/12/1979	2.19	11/15/2007	1.462
12/21/1979	239.9	12/13/1979	2.2	11/16/2007	1.4663
12/24/1979	239.8	12/14/1979	2.2	11/19/2007	1.4663
12/26/1979	239.05	12/17/1979	2.2	11/20/2007	1.4821
12/27/1979	239.8	12/18/1979	2.2	11/21/2007	1.4854
12/28/1979	240.55	12/19/1979	2.2	11/23/2007	1.4836
12/31/1979	240.3	12/20/1979	2.2	11/26/2007	1.4878
1/2/1980	238.45	12/21/1979	2.2	11/27/2007	1.4821
1/3/1980	238.35	12/24/1979	2.21	11/28/2007	1.4831
1/4/1980	234.8	12/26/1979	2.21	11/29/2007	1.474
1/7/1980	231.55	12/27/1979	2.25	11/30/2007	1.4628
1/8/1980	234.75	12/28/1979	2.23	12/3/2007	1.467
1/9/1980	234.95	12/31/1979	2.22	12/4/2007	1.4765
1/10/1980	235.8	1/2/1980	2.24	12/5/2007	1.4614
1/11/1980	236.05	1/3/1980	2.24	12/6/2007	1.4627
1/14/1980	236.2	1/4/1980	2.24	12/7/2007	1.4653
1/15/1980	239.65	1/7/1980	2.26	12/10/2007	1.4713
1/16/1980	238.15	1/8/1980	2.26	12/11/2007	1.4655
1/17/1980	239.9	1/9/1980	2.27	12/12/2007	1.4704
1/18/1980	239.65	1/10/1980	2.26	12/13/2007	1.4632
1/21/1980	241	1/11/1980	2.26	12/14/2007	1.4422
1/22/1980	239.7	1/14/1980	2.28	12/17/2007	1.4398
1/23/1980	237.25	1/15/1980	2.28	12/18/2007	1.4407
1/24/1980	239.35	1/16/1980	2.27	12/19/2007	1.4377
1/25/1980	239.6	1/17/1980	2.28	12/20/2007	1.4318
1/28/1980	240.22	1/18/1980	2.29	12/21/2007	1.4356
1/29/1980	239.35	1/21/1980	2.28	12/24/2007	1.4398
1/30/1980	239.5	1/22/1980	2.28	12/26/2007	1.449
1/31/1980	239.33	1/23/1980	2.28	12/27/2007	1.4611
2/1/1980	240.45	1/24/1980	2.28	12/28/2007	1.4714
2/4/1980	240.29	1/25/1980	2.26	12/31/2007	1.4588
2/5/1980	240.1	1/28/1980	2.25	1/2/2008	1.4726
2/6/1980	240.1	1/29/1980	2.25	1/3/2008	1.4743
2/7/1980	240.09	1/30/1980	2.26	1/4/2008	1.4751
2/8/1980	241.65	1/31/1980	2.27	1/7/2008	1.4685
2/11/1980	241.4	2/1/1980	2.27	1/8/2008	1.4707
2/13/1980	242.1	2/4/1980	2.29	1/9/2008	1.4662
2/14/1980	243.39	2/5/1980	2.29	1/10/2008	1.4805
2/15/1980	243.2	2/6/1980	2.31	1/11/2008	1.4776
2/19/1980	245.36	2/7/1980	2.3	1/14/2008	1.4867
2/20/1980	246.05	2/8/1980	2.3	1/15/2008	1.48
2/21/1980	246.09	2/11/1980	2.3	1/16/2008	1.4649
2/22/1980	247.45	2/13/1980	2.31	1/17/2008	1.4641
2/25/1980	248.35	2/14/1980	2.31	1/18/2008	1.4615

2/26/1980	248.08	2/15/1980	2.3	1/22/2008	1.4637
2/27/1980	248.45	2/19/1980	2.27	1/23/2008	1.4628
2/28/1980	248.4	2/20/1980	2.28	1/24/2008	1.4757
2/29/1980	251.65	2/21/1980	2.29	1/25/2008	1.4671
3/3/1980	247.85	2/22/1980	2.27	1/28/2008	1.4786
3/4/1980	246.4	2/25/1980	2.28	1/29/2008	1.4773
3/5/1980	246.88	2/26/1980	2.28	1/30/2008	1.4878
3/6/1980	248.1	2/27/1980	2.29	1/31/2008	1.4863
3/7/1980	247.85	2/28/1980	2.28	2/1/2008	1.4798
3/10/1980	247.93	2/29/1980	2.27	2/4/2008	1.4826
3/11/1980	247.3	3/3/1980	2.24	2/5/2008	1.4648
3/12/1980	247.5	3/4/1980	2.24	2/6/2008	1.4612
3/13/1980	248.1	3/5/1980	2.24	2/7/2008	1.4483
3/14/1980	249.05	3/6/1980	2.23	2/8/2008	1.4511
3/17/1980	248.9	3/7/1980	2.23	2/11/2008	1.4525
3/18/1980	249.1	3/10/1980	2.22	2/12/2008	1.4581
3/19/1980	248.65	3/11/1980	2.23	2/13/2008	1.4569
3/20/1980	248.7	3/12/1980	2.23	2/14/2008	1.4637
3/21/1980	248.92	3/13/1980	2.22	2/15/2008	1.4677
3/24/1980	249.15	3/14/1980	2.21	2/19/2008	1.4727
3/25/1980	249.07	3/17/1980	2.19	2/20/2008	1.4711
3/26/1980	249.1	3/18/1980	2.19	2/21/2008	1.4807
3/27/1980	249.9	3/19/1980	2.19	2/22/2008	1.4829
3/28/1980	249.65	3/20/1980	2.19	2/25/2008	1.4826
3/31/1980	249.95	3/21/1980	2.18	2/26/2008	1.4983
4/1/1980	254.65	3/24/1980	2.19	2/27/2008	1.5115
4/2/1980	257.15	3/25/1980	2.19	2/28/2008	1.5213
4/3/1980	257.2	3/26/1980	2.19	2/29/2008	1.518
4/4/1980	258.75	3/27/1980	2.17	3/3/2008	1.5204
4/7/1980	261.4	3/28/1980	2.17	3/4/2008	1.521
4/8/1980	258.2	3/31/1980	2.16	3/5/2008	1.5268
4/9/1980	251.8	4/1/1980	2.15	3/6/2008	1.5387
4/10/1980	249.5	4/2/1980	2.15	3/7/2008	1.5344
4/11/1980	252.5	4/3/1980	2.14	3/10/2008	1.5339
4/14/1980	251.35	4/4/1980	2.14	3/11/2008	1.533
4/15/1980	252.7	4/7/1980	2.14	3/12/2008	1.5551
4/16/1980	249.1	4/8/1980	2.18	3/13/2008	1.564
4/17/1980	248.7	4/9/1980	2.19	3/14/2008	1.5671
4/18/1980	249.4	4/10/1980	2.19	3/17/2008	1.5728
4/21/1980	249.8	4/11/1980	2.2	3/18/2008	1.5624
4/22/1980	250	4/14/1980	2.2	3/19/2008	1.5626
4/23/1980	243.25	4/15/1980	2.19	3/20/2008	1.5437
4/24/1980	244.65	4/16/1980	2.22	3/24/2008	1.5424
4/25/1980	246	4/17/1980	2.22	3/25/2008	1.5629

4/28/1980	241.3	4/18/1980	2.22	3/26/2008	1.5846
4/29/1980	239.3	4/21/1980	2.24	3/27/2008	1.5783
4/30/1980	239.35	4/22/1980	2.23	3/28/2008	1.5794
5/1/1980	240.5	4/23/1980	2.27	3/31/2008	1.5771
5/2/1980	240.35	4/24/1980	2.26	4/1/2008	1.5607
5/5/1980	237.2	4/25/1980	2.27	4/2/2008	1.5691
5/6/1980	231.8	4/28/1980	2.28	4/3/2008	1.5682
5/7/1980	231.85	4/29/1980	2.27	4/4/2008	1.5738
5/8/1980	233.6	4/30/1980	2.26	4/7/2008	1.5701
5/9/1980	231.8	5/1/1980	2.26	4/8/2008	1.5699
5/12/1980	226.8	5/2/1980	2.26	4/9/2008	1.5829
5/13/1980	227.75	5/5/1980	2.28	4/10/2008	1.5742
5/14/1980	227.2	5/6/1980	2.28	4/11/2008	1.5802
5/15/1980	227.8	5/7/1980	2.28	4/14/2008	1.5843
5/16/1980	229.6	5/8/1980	2.29	4/15/2008	1.5791
5/19/1980	229	5/9/1980	2.27	4/16/2008	1.5946
5/20/1980	226.75	5/12/1980	2.28	4/17/2008	1.5897
5/21/1980	224.4	5/13/1980	2.28	4/18/2008	1.5813
5/22/1980	224.05	5/14/1980	2.3	4/21/2008	1.5906
5/23/1980	221.25	5/15/1980	2.3	4/22/2008	1.5994
5/27/1980	219.2	5/16/1980	2.28	4/23/2008	1.5889
5/28/1980	223.5	5/19/1980	2.28	4/24/2008	1.5678
5/29/1980	223.8	5/20/1980	2.29	4/25/2008	1.5628
5/30/1980	223	5/21/1980	2.33	4/28/2008	1.5658
6/2/1980	223.55	5/22/1980	2.33	4/29/2008	1.5564
6/3/1980	222.7	5/23/1980	2.34	4/30/2008	1.5619
6/4/1980	221.4	5/27/1980	2.37	5/1/2008	1.5469
6/5/1980	220.35	5/28/1980	2.36	5/2/2008	1.5423
6/6/1980	219.3	5/29/1980	2.35	5/5/2008	1.5493
6/9/1980	216.35	5/30/1980	2.34	5/6/2008	1.5529
6/10/1980	215.8	6/2/1980	2.34	5/7/2008	1.5387
6/11/1980	217.75	6/3/1980	2.3	5/8/2008	1.5402
6/12/1980	216.5	6/4/1980	2.32	5/9/2008	1.5481
6/13/1980	216	6/5/1980	2.33	5/12/2008	1.5545
6/16/1980	216	6/6/1980	2.33	5/13/2008	1.546
6/17/1980	216	6/9/1980	2.35	5/14/2008	1.5475
6/18/1980	215.75	6/10/1980	2.33	5/15/2008	1.5439
6/19/1980	216.35	6/11/1980	2.33	5/16/2008	1.5575
6/20/1980	217.2	6/12/1980	2.34	5/19/2008	1.5514
6/23/1980	216.07	6/13/1980	2.34	5/20/2008	1.5654
6/24/1980	216.6	6/16/1980	2.34	5/21/2008	1.5795
6/25/1980	217.95	6/17/1980	2.33	5/22/2008	1.5729
6/26/1980	217.2	6/18/1980	2.33	5/23/2008	1.576
6/27/1980	217.55	6/19/1980	2.34	5/27/2008	1.5682

6/30/1980	219.9	6/20/1980	2.34	5/28/2008	1.5639
7/1/1980	219.5	6/23/1980	2.34	5/29/2008	1.5515
7/2/1980	218.8	6/24/1980	2.34	5/30/2008	1.5554
7/3/1980	219	6/25/1980	2.34	6/2/2008	1.5541
7/7/1980	217.9	6/26/1980	2.34	6/3/2008	1.5441
7/8/1980	219.1	6/27/1980	2.35	6/4/2008	1.5431
7/9/1980	218.15	6/30/1980	2.36	6/5/2008	1.5587
7/10/1980	216.85	7/1/1980	2.36	6/6/2008	1.5776
7/11/1980	217.7	7/2/1980	2.36	6/9/2008	1.5642
7/14/1980	218.25	7/3/1980	2.35	6/10/2008	1.5461
7/15/1980	219.4	7/7/1980	2.38	6/11/2008	1.5552
7/16/1980	218.8	7/8/1980	2.37	6/12/2008	1.5447
7/17/1980	218.5	7/9/1980	2.37	6/13/2008	1.538
7/18/1980	220.27	7/10/1980	2.38	6/16/2008	1.5467
7/21/1980	220.38	7/11/1980	2.38	6/17/2008	1.5507
7/22/1980	221	7/14/1980	2.38	6/18/2008	1.5524
7/23/1980	224.15	7/15/1980	2.37	6/19/2008	1.5502
7/24/1980	223.2	7/16/1980	2.37	6/20/2008	1.5604
7/25/1980	225.4	7/17/1980	2.38	6/23/2008	1.552
7/28/1980	227.4	7/18/1980	2.37	6/24/2008	1.5567
7/29/1980	226.8	7/21/1980	2.38	6/25/2008	1.5668
7/30/1980	227.05	7/22/1980	2.39	6/26/2008	1.5756
7/31/1980	227.4	7/23/1980	2.38	6/27/2008	1.5793
8/1/1980	227	7/24/1980	2.4	6/30/2008	1.5755
8/4/1980	226.05	7/25/1980	2.39	7/1/2008	1.5791
8/5/1980	226.25	7/28/1980	2.39	7/2/2008	1.5879
8/6/1980	225.3	7/29/1980	2.37	7/3/2008	1.5694
8/7/1980	225.7	7/30/1980	2.35	7/7/2008	1.572
8/8/1980	226.3	7/31/1980	2.34	7/8/2008	1.5667
8/11/1980	225.78	8/1/1980	2.33	7/9/2008	1.574
8/12/1980	222.9	8/4/1980	2.34	7/10/2008	1.5785
8/13/1980	224	8/5/1980	2.36	7/11/2008	1.5936
8/14/1980	224.4	8/6/1980	2.37	7/14/2008	1.5904
8/15/1980	225.75	8/7/1980	2.37	7/15/2008	1.5917
8/18/1980	226.3	8/8/1980	2.37	7/16/2008	1.5822
8/19/1980	224.38	8/11/1980	2.37	7/17/2008	1.5864
8/20/1980	224.15	8/12/1980	2.37	7/18/2008	1.5846
8/21/1980	224.75	8/13/1980	2.38	7/21/2008	1.5924
8/22/1980	223.8	8/14/1980	2.38	7/22/2008	1.5781
8/25/1980	223.2	8/15/1980	2.38	7/23/2008	1.5689
8/26/1980	219.4	8/18/1980	2.37	7/24/2008	1.5678
8/27/1980	219.68	8/19/1980	2.36	7/25/2008	1.5708
8/28/1980	218	8/20/1980	2.37	7/28/2008	1.5742
8/29/1980	219.1	8/21/1980	2.37	7/29/2008	1.5584

9/2/1980	215.93	8/22/1980	2.37	7/30/2008	1.5574
9/3/1980	216.7	8/25/1980	2.37	7/31/2008	1.5599
9/4/1980	217.2	8/26/1980	2.38	8/1/2008	1.5562
9/5/1980	218	8/27/1980	2.39	8/4/2008	1.5575
9/8/1980	216.7	8/28/1980	2.39	8/5/2008	1.5456
9/9/1980	216.8	8/29/1980	2.4	8/6/2008	1.541
9/10/1980	216.55	9/2/1980	2.42	8/7/2008	1.5324
9/11/1980	214.47	9/3/1980	2.42	8/8/2008	1.5004
9/12/1980	213.2	9/4/1980	2.42	8/11/2008	1.4897
9/15/1980	212.65	9/5/1980	2.41	8/12/2008	1.4917
9/16/1980	211.47	9/8/1980	2.42	8/13/2008	1.4922
9/17/1980	211.95	9/9/1980	2.4	8/14/2008	1.4807
9/18/1980	212.98	9/10/1980	2.4	8/15/2008	1.4686
9/19/1980	210.8	9/11/1980	2.41	8/18/2008	1.4695
9/22/1980	214.8	9/12/1980	2.41	8/19/2008	1.4792
9/23/1980	218.15	9/15/1980	2.4	8/20/2008	1.4738
9/24/1980	214.45	9/16/1980	2.39	8/21/2008	1.4904
9/25/1980	215	9/17/1980	2.39	8/22/2008	1.4792
9/26/1980	211.7	9/18/1980	2.38	8/25/2008	1.4752
9/29/1980	212.4	9/19/1980	2.39	8/26/2008	1.4649
9/30/1980	210.85	9/22/1980	2.4	8/27/2008	1.4714
10/1/1980	208.5	9/23/1980	2.4	8/28/2008	1.4694
10/2/1980	208.15	9/24/1980	2.4	8/29/2008	1.4671
10/3/1980	207.6	9/25/1980	2.4	9/2/2008	1.4515
10/6/1980	207.9	9/26/1980	2.39	9/3/2008	1.4488
10/7/1980	208.85	9/29/1980	2.39	9/4/2008	1.4231
10/8/1980	208.35	9/30/1980	2.39	9/5/2008	1.4267
10/9/1980	208.95	10/1/1980	2.39	9/8/2008	1.4127
10/10/1980	209	10/2/1980	2.39	9/9/2008	1.4129
10/14/1980	206.5	10/3/1980	2.39	9/10/2008	1.3968
10/15/1980	207.3	10/6/1980	2.4	9/11/2008	1.4025
10/16/1980	208.15	10/7/1980	2.39	9/12/2008	1.4221
10/17/1980	208.2	10/8/1980	2.39	9/15/2008	1.4263
10/20/1980	208.65	10/9/1980	2.4	9/16/2008	1.4132
10/21/1980	207.95	10/10/1980	2.4	9/17/2008	1.4304
10/22/1980	209.35	10/14/1980	2.41	9/18/2008	1.4316
10/23/1980	210.4	10/15/1980	2.41	9/19/2008	1.4466
10/24/1980	212.75	10/16/1980	2.42	9/22/2008	1.4789
10/27/1980	213.75	10/17/1980	2.41	9/23/2008	1.4645
10/28/1980	213.25	10/20/1980	2.43	9/24/2008	1.4612
10/29/1980	210	10/21/1980	2.44	9/25/2008	1.4617
10/30/1980	210.5	10/22/1980	2.43	9/26/2008	1.4612
10/31/1980	211.05	10/23/1980	2.44	9/29/2008	1.442
11/3/1980	210.8	10/24/1980	2.44	9/30/2008	1.4111

11/5/1980	211.35	10/27/1980	2.44	10/1/2008	1.401
11/6/1980	212.65	10/28/1980	2.43	10/2/2008	1.3819
11/7/1980	213.1	10/29/1980	2.44	10/3/2008	1.377
11/10/1980	209.5	10/30/1980	2.44	10/6/2008	1.3487
11/12/1980	213.1	10/31/1980	2.44	10/7/2008	1.3592
11/13/1980	212.3	11/3/1980	2.44	10/8/2008	1.3631
11/14/1980	212.9	11/5/1980	2.45	10/9/2008	1.3589
11/17/1980	213.6	11/6/1980	2.44	10/10/2008	1.3407
11/18/1980	213.3	11/7/1980	2.42	10/13/2008	1.3586
11/19/1980	212.65	11/10/1980	2.4	10/14/2008	1.3622
11/20/1980	213.7	11/12/1980	2.41	10/15/2008	1.3462
11/21/1980	213.8	11/13/1980	2.42	10/16/2008	1.3476
11/24/1980	213.35	11/14/1980	2.4	10/17/2008	1.3407
11/25/1980	213.65	11/17/1980	2.39	10/20/2008	1.3349
11/26/1980	216.45	11/18/1980	2.39	10/21/2008	1.3056
11/28/1980	216.6	11/19/1980	2.38	10/22/2008	1.2851
12/1/1980	217.85	11/20/1980	2.39	10/23/2008	1.2991
12/2/1980	216.55	11/21/1980	2.36	10/24/2008	1.2622
12/3/1980	213.55	11/24/1980	2.34	10/27/2008	1.2458
12/4/1980	211	11/25/1980	2.36	10/28/2008	1.2719
12/5/1980	211.6	11/26/1980	2.37	10/29/2008	1.2962
12/8/1980	208.5	11/28/1980	2.36	10/30/2008	1.2909
12/9/1980	209.1	12/1/1980	2.35	10/31/2008	1.2726
12/10/1980	210.1	12/2/1980	2.34	11/3/2008	1.2646
12/11/1980	210.45	12/3/1980	2.35	11/4/2008	1.3034
12/12/1980	210.5	12/4/1980	2.34	11/5/2008	1.2953
12/15/1980	209.4	12/5/1980	2.34	11/6/2008	1.2693
12/16/1980	208.75	12/8/1980	2.34	11/7/2008	1.2762
12/17/1980	208.9	12/9/1980	2.34	11/10/2008	1.2728
12/18/1980	209.5	12/10/1980	2.34	11/11/2008	1.2517
12/19/1980	208.2	12/11/1980	2.31	11/12/2008	1.2473
12/22/1980	207.65	12/12/1980	2.32	11/13/2008	1.279
12/23/1980	207.9	12/15/1980	2.33	11/14/2008	1.2689
12/24/1980	208	12/16/1980	2.31	11/17/2008	1.2646
12/26/1980	208.4	12/17/1980	2.33	11/18/2008	1.2624
12/29/1980	206.65	12/18/1980	2.32	11/19/2008	1.2521
12/30/1980	203.1	12/19/1980	2.34	11/20/2008	1.2464
12/31/1980	203.1	12/22/1980	2.35	11/21/2008	1.2574
1/2/1981	202.5	12/23/1980	2.37	11/24/2008	1.2909
1/5/1981	199.05	12/24/1980	2.36	11/25/2008	1.3058
1/6/1981	199.7	12/26/1980	2.38	11/26/2008	1.2887
1/7/1981	201.05	12/29/1980	2.37	11/28/2008	1.2698
1/8/1981	201.7	12/30/1980	2.39	12/1/2008	1.2622
1/9/1981	203	12/31/1980	2.39	12/2/2008	1.271

1/12/1981	204.1	1/2/1981	2.38	12/3/2008	1.2706
1/13/1981	203.3	1/5/1981	2.42	12/4/2008	1.2776
1/14/1981	203.05	1/6/1981	2.42	12/5/2008	1.2716
1/15/1981	201.75	1/7/1981	2.41	12/8/2008	1.2944
1/16/1981	202.9	1/8/1981	2.4	12/9/2008	1.2914
1/19/1981	202.3	1/9/1981	2.4	12/10/2008	1.3011
1/20/1981	200.65	1/12/1981	2.4	12/11/2008	1.3355
1/21/1981	199.2	1/13/1981	2.39	12/12/2008	1.3374
1/22/1981	200.85	1/14/1981	2.4	12/15/2008	1.37
1/23/1981	202.75	1/15/1981	2.4	12/16/2008	1.406
1/26/1981	203.55	1/16/1981	2.39	12/17/2008	1.4387
1/27/1981	202.5	1/19/1981	2.41	12/18/2008	1.4215
1/28/1981	204.5	1/20/1981	2.42	12/19/2008	1.3921
1/29/1981	204.6	1/21/1981	2.43	12/22/2008	1.3945
1/30/1981	206.7	1/22/1981	2.4	12/23/2008	1.3947
2/2/1981	203.15	1/23/1981	2.41	12/24/2008	1.4007
2/3/1981	204.05	1/26/1981	2.42	12/26/2008	1.4058
2/4/1981	202.9	1/27/1981	2.4	12/29/2008	1.3971
2/5/1981	202.95	1/28/1981	2.41	12/30/2008	1.4071
2/6/1981	203.8	1/29/1981	2.4	12/31/2008	1.3977
2/9/1981	203.9	1/30/1981	2.37	1/2/2009	1.3852
2/10/1981	203.9	2/2/1981	2.35	1/5/2009	1.3615
2/11/1981	203.9	2/3/1981	2.35	1/6/2009	1.3523
2/13/1981	207.45	2/4/1981	2.36	1/7/2009	1.3635
2/17/1981	206.8	2/5/1981	2.34	1/8/2009	1.3711
2/18/1981	206.55	2/6/1981	2.34	1/9/2009	1.3427
2/19/1981	206.8	2/9/1981	2.34	1/12/2009	1.3366
2/20/1981	206.8	2/10/1981	2.34	1/13/2009	1.3194
2/23/1981	208.05	2/11/1981	2.34	1/14/2009	1.3175
2/24/1981	207	2/13/1981	2.28	1/15/2009	1.3141
2/25/1981	207.3	2/17/1981	2.26	1/16/2009	1.3288
2/26/1981	207.9	2/18/1981	2.27	1/20/2009	1.2888
2/27/1981	209.7	2/19/1981	2.28	1/21/2009	1.3056
3/2/1981	211.1	2/20/1981	2.31	1/22/2009	1.3
3/3/1981	208.6	2/23/1981	2.24	1/23/2009	1.2983
3/4/1981	208.6	2/24/1981	2.23	1/26/2009	1.318
3/5/1981	208.9	2/25/1981	2.23	1/27/2009	1.3148
3/6/1981	209	2/26/1981	2.23	1/28/2009	1.3142
3/9/1981	206	2/27/1981	2.2	1/29/2009	1.2948
3/10/1981	207	3/2/1981	2.18	1/30/2009	1.2803
3/11/1981	207.6	3/3/1981	2.21	2/2/2009	1.2842
3/12/1981	207.6	3/4/1981	2.2	2/3/2009	1.3036
3/13/1981	207.55	3/5/1981	2.2	2/4/2009	1.2839
3/16/1981	207.27	3/6/1981	2.19	2/5/2009	1.2781

3/17/1981	207.7	3/9/1981	2.22	2/6/2009	1.2924
3/18/1981	207.6	3/10/1981	2.23	2/9/2009	1.3014
3/19/1981	208.75	3/11/1981	2.22	2/10/2009	1.2894
3/20/1981	208.25	3/12/1981	2.22	2/11/2009	1.2897
3/23/1981	208.6	3/13/1981	2.22	2/12/2009	1.2868
3/24/1981	208.55	3/16/1981	2.24	2/13/2009	1.2887
3/25/1981	208.85	3/17/1981	2.25	2/17/2009	1.26
3/26/1981	211.45	3/18/1981	2.28	2/18/2009	1.2537
3/27/1981	211.8	3/19/1981	2.28	2/19/2009	1.2666
3/30/1981	211.4	3/20/1981	2.26	2/20/2009	1.2833
3/31/1981	211.25	3/23/1981	2.25	2/23/2009	1.2697
4/1/1981	212.4	3/24/1981	2.27	2/24/2009	1.2838
4/2/1981	213.8	3/25/1981	2.26	2/25/2009	1.2706
4/3/1981	213.2	3/26/1981	2.25	2/26/2009	1.2727
4/6/1981	214	3/27/1981	2.23	2/27/2009	1.2676
4/7/1981	213.1	3/30/1981	2.24	3/2/2009	1.2576
4/8/1981	213.45	3/31/1981	2.23	3/3/2009	1.2562
4/9/1981	214.1	4/1/1981	2.25	3/4/2009	1.2647
4/10/1981	215.17	4/2/1981	2.22	3/5/2009	1.2556
4/13/1981	216.25	4/3/1981	2.2	3/6/2009	1.2635
4/14/1981	215.22	4/6/1981	2.18	3/9/2009	1.2606
4/15/1981	216.7	4/7/1981	2.2	3/10/2009	1.2674
4/16/1981	216.8	4/8/1981	2.2	3/11/2009	1.2828
4/17/1981	217.5	4/9/1981	2.19	3/12/2009	1.2913
4/20/1981	218.2	4/10/1981	2.19	3/13/2009	1.2927
4/21/1981	218.35	4/13/1981	2.16	3/16/2009	1.2975
4/22/1981	216.85	4/14/1981	2.18	3/17/2009	1.3015
4/23/1981	215.2	4/15/1981	2.15	3/18/2009	1.3509
4/24/1981	214.3	4/16/1981	2.15	3/19/2009	1.3662
4/27/1981	212.1	4/17/1981	2.15	3/20/2009	1.358
4/28/1981	212.3	4/20/1981	2.16	3/23/2009	1.3629
4/29/1981	214.7	4/21/1981	2.16	3/24/2009	1.3458
4/30/1981	215.78	4/22/1981	2.19	3/25/2009	1.3583
5/1/1981	215.75	4/23/1981	2.17	3/26/2009	1.3521
5/4/1981	217.1	4/24/1981	2.17	3/27/2009	1.3285
5/5/1981	217.8	4/27/1981	2.16	3/30/2009	1.3203
5/6/1981	216.9	4/28/1981	2.16	3/31/2009	1.3247
5/7/1981	217.9	4/29/1981	2.14	4/1/2009	1.3233
5/8/1981	217.6	4/30/1981	2.14	4/2/2009	1.3459
5/11/1981	217.95	5/1/1981	2.14	4/3/2009	1.3482
5/12/1981	219.75	5/4/1981	2.12	4/6/2009	1.3406
5/13/1981	220.45	5/5/1981	2.11	4/7/2009	1.3267
5/14/1981	222.35	5/6/1981	2.12	4/8/2009	1.3261
5/15/1981	223.05	5/7/1981	2.1	4/9/2009	1.3164

5/18/1981	221.97	5/8/1981	2.12	4/13/2009	1.3363
5/19/1981	221	5/11/1981	2.1	4/14/2009	1.3251
5/20/1981	220.8	5/12/1981	2.09	4/15/2009	1.3219
5/21/1981	222.5	5/13/1981	2.08	4/16/2009	1.3172
5/22/1981	222.5	5/14/1981	2.07	4/17/2009	1.3044
5/26/1981	224.35	5/15/1981	2.07	4/20/2009	1.2915
5/27/1981	224.95	5/18/1981	2.09	4/21/2009	1.2933
5/28/1981	224	5/19/1981	2.08	4/22/2009	1.2998
5/29/1981	223.9	5/20/1981	2.08	4/23/2009	1.3147
6/1/1981	222.5	5/21/1981	2.07	4/24/2009	1.324
6/2/1981	223.85	5/22/1981	2.07	4/27/2009	1.3011
6/3/1981	223.4	5/26/1981	2.07	4/28/2009	1.3146
6/4/1981	226.4	5/27/1981	2.06	4/29/2009	1.3261
6/5/1981	227.8	5/28/1981	2.07	4/30/2009	1.3226
6/8/1981	227.9	5/29/1981	2.07	5/1/2009	1.3269
6/9/1981	228.1	6/1/1981	2.06	5/4/2009	1.341
6/10/1981	225.45	6/2/1981	2.04	5/5/2009	1.3312
6/11/1981	226.1	6/3/1981	2.02	5/6/2009	1.3317
6/12/1981	224.15	6/4/1981	1.94	5/7/2009	1.3398
6/15/1981	219.7	6/5/1981	1.93	5/8/2009	1.3634
6/16/1981	220.15	6/8/1981	1.94	5/11/2009	1.3573
6/17/1981	220.9	6/9/1981	1.94	5/12/2009	1.3642
6/18/1981	222.1	6/10/1981	1.97	5/13/2009	1.36
6/19/1981	223.35	6/11/1981	1.95	5/14/2009	1.3633
6/22/1981	222.52	6/12/1981	1.96	5/15/2009	1.3493
6/23/1981	221.8	6/15/1981	2	5/18/2009	1.3558
6/24/1981	222.8	6/16/1981	1.99	5/19/2009	1.3628
6/25/1981	225.45	6/17/1981	2	5/20/2009	1.3766
6/26/1981	224.85	6/18/1981	1.98	5/21/2009	1.3895
6/29/1981	225.85	6/19/1981	1.97	5/22/2009	1.3996
6/30/1981	226.85	6/22/1981	1.99	5/26/2009	1.3989
7/1/1981	228.25	6/23/1981	2	5/27/2009	1.3833
7/2/1981	226.75	6/24/1981	1.98	5/28/2009	1.3938
7/3/1981	228.5	6/25/1981	1.95	5/29/2009	1.4157
7/6/1981	229.83	6/26/1981	1.95	6/1/2009	1.4157
7/7/1981	228.75	6/29/1981	1.94	6/2/2009	1.4302
7/8/1981	229.45	6/30/1981	1.93	6/3/2009	1.4149
7/9/1981	228.85	7/1/1981	1.9	6/4/2009	1.4186
7/10/1981	228.3	7/2/1981	1.88	6/5/2009	1.3967
7/13/1981	228.3	7/3/1981	1.89	6/8/2009	1.3896
7/14/1981	231	7/6/1981	1.9	6/9/2009	1.4068
7/15/1981	230.6	7/7/1981	1.9	6/10/2009	1.3976
7/16/1981	231.28	7/8/1981	1.88	6/11/2009	1.4105
7/17/1981	231.97	7/9/1981	1.88	6/12/2009	1.4015

7/20/1981	233	7/10/1981	1.89	6/15/2009	1.3788
7/21/1981	234.35	7/13/1981	1.88	6/16/2009	1.3834
7/22/1981	234.5	7/14/1981	1.86	6/17/2009	1.3946
7/23/1981	234.9	7/15/1981	1.89	6/18/2009	1.3904
7/24/1981	234.52	7/16/1981	1.88	6/19/2009	1.3939
7/27/1981	236.1	7/17/1981	1.88	6/22/2009	1.3858
7/28/1981	237.25	7/20/1981	1.87	6/23/2009	1.4077
7/29/1981	237.85	7/21/1981	1.85	6/24/2009	1.3926
7/30/1981	238.8	7/22/1981	1.86	6/25/2009	1.3992
7/31/1981	240.4	7/23/1981	1.85	6/26/2009	1.4052
8/3/1981	245.4	7/24/1981	1.86	6/29/2009	1.4075
8/4/1981	246.1	7/27/1981	1.86	6/30/2009	1.4032
8/5/1981	240.9	7/28/1981	1.86	7/1/2009	1.415
8/6/1981	239.9	7/29/1981	1.86	7/2/2009	1.3944
8/7/1981	234.9	7/30/1981	1.86	7/6/2009	1.3976
8/10/1981	236.1	7/31/1981	1.84	7/7/2009	1.3921
8/11/1981	235.75	8/3/1981	1.8	7/8/2009	1.3875
8/12/1981	230.2	8/4/1981	1.79	7/9/2009	1.4023
8/13/1981	231.7	8/5/1981	1.81	7/10/2009	1.3935
8/14/1981	233.75	8/6/1981	1.8	7/13/2009	1.3977
8/17/1981	229.8	8/7/1981	1.79	7/14/2009	1.3964
8/18/1981	229.2	8/10/1981	1.77	7/15/2009	1.4109
8/19/1981	230.35	8/11/1981	1.78	7/16/2009	1.4141
8/20/1981	228.9	8/12/1981	1.81	7/17/2009	1.41
8/21/1981	227.25	8/13/1981	1.8	7/20/2009	1.423
8/24/1981	228.4	8/14/1981	1.8	7/21/2009	1.4212
8/25/1981	230.6	8/17/1981	1.82	7/22/2009	1.4212
8/26/1981	230.1	8/18/1981	1.83	7/23/2009	1.4155
8/27/1981	230.95	8/19/1981	1.83	7/24/2009	1.4204
8/28/1981	229.1	8/20/1981	1.86	7/27/2009	1.424
8/31/1981	230.5	8/21/1981	1.88	7/28/2009	1.4175
9/1/1981	230.95	8/24/1981	1.85	7/29/2009	1.4034
9/2/1981	229.7	8/25/1981	1.82	7/30/2009	1.4072
9/3/1981	230.4	8/26/1981	1.85	7/31/2009	1.4255
9/4/1981	229.7	8/27/1981	1.84	8/3/2009	1.4415
9/8/1981	232.5	8/28/1981	1.85	8/4/2009	1.4394
9/9/1981	233.8	8/31/1981	1.85	8/5/2009	1.4408
9/10/1981	230.9	9/1/1981	1.83	8/6/2009	1.4341
9/11/1981	231.35	9/2/1981	1.84	8/7/2009	1.4182
9/14/1981	230.2	9/3/1981	1.84	8/10/2009	1.4135
9/15/1981	225.7	9/4/1981	1.84	8/11/2009	1.415
9/16/1981	226.95	9/8/1981	1.79	8/12/2009	1.4196
9/17/1981	226.3	9/9/1981	1.78	8/13/2009	1.4287
9/18/1981	226.3	9/10/1981	1.8	8/14/2009	1.42

9/21/1981	224.2	9/11/1981	1.78	8/17/2009	1.4076
9/22/1981	226.8	9/14/1981	1.8	8/18/2009	1.4131
9/23/1981	227.9	9/15/1981	1.83	8/19/2009	1.4235
9/24/1981	229.1	9/16/1981	1.85	8/20/2009	1.425
9/25/1981	229.7	9/17/1981	1.83	8/21/2009	1.4326
9/28/1981	232.45	9/18/1981	1.83	8/24/2009	1.4302
9/29/1981	231.9	9/21/1981	1.85	8/25/2009	1.4297
9/30/1981	232.3	9/22/1981	1.83	8/26/2009	1.4248
10/1/1981	233.1	9/23/1981	1.81	8/27/2009	1.4345
10/2/1981	232.05	9/24/1981	1.79	8/28/2009	1.4303
10/5/1981	227.6	9/25/1981	1.79	8/31/2009	1.4329
10/6/1981	230.4	9/28/1981	1.78	9/1/2009	1.4218
10/7/1981	228.5	9/29/1981	1.79	9/2/2009	1.4262
10/8/1981	228.35	9/30/1981	1.8	9/3/2009	1.4254
10/9/1981	226.55	10/1/1981	1.83	9/4/2009	1.4297
10/13/1981	228.6	10/2/1981	1.82	9/8/2009	1.4482
10/14/1981	228.75	10/5/1981	1.85	9/9/2009	1.456
10/15/1981	230.6	10/6/1981	1.85	9/10/2009	1.4575
10/16/1981	230.6	10/7/1981	1.87	9/11/2009	1.457
10/19/1981	232.35	10/8/1981	1.9	9/14/2009	1.4621
10/20/1981	232.7	10/9/1981	1.9	9/15/2009	1.466
10/21/1981	233.7	10/13/1981	1.86	9/16/2009	1.4716
10/22/1981	233.65	10/14/1981	1.85	9/17/2009	1.4739
10/23/1981	232.3	10/15/1981	1.85	9/18/2009	1.4711
10/26/1981	236.15	10/16/1981	1.83	9/21/2009	1.4675
10/27/1981	234.75	10/19/1981	1.84	9/22/2009	1.4789
10/28/1981	234.05	10/20/1981	1.82	9/23/2009	1.4728
10/29/1981	234.35	10/21/1981	1.82	9/24/2009	1.4657
10/30/1981	232.8	10/22/1981	1.81	9/25/2009	1.4688
11/2/1981	229.15	10/23/1981	1.82	9/28/2009	1.4619
11/4/1981	227.3	10/26/1981	1.81	9/29/2009	1.4582
11/5/1981	228.5	10/27/1981	1.81	9/30/2009	1.4632
11/6/1981	229.05	10/28/1981	1.82	10/1/2009	1.4537
11/9/1981	226.78	10/29/1981	1.83	10/2/2009	1.4575
11/10/1981	229.85	10/30/1981	1.86	10/5/2009	1.4648
11/12/1981	227.25	11/2/1981	1.87	10/6/2009	1.4715
11/13/1981	227.35	11/4/1981	1.88	10/7/2009	1.4688
11/16/1981	225.7	11/5/1981	1.87	10/8/2009	1.4788
11/17/1981	224.25	11/6/1981	1.88	10/9/2009	1.4727
11/18/1981	222.2	11/9/1981	1.89	10/12/2009	1.4774
11/19/1981	220.3	11/10/1981	1.87	10/13/2009	1.4853
11/20/1981	218.65	11/12/1981	1.89	10/14/2009	1.4926
11/23/1981	217.6	11/13/1981	1.91	10/15/2009	1.4943
11/24/1981	215.9	11/16/1981	1.91	10/16/2009	1.4902

11/25/1981	216.6	11/17/1981	1.89	10/19/2009	1.4962
11/27/1981	215.65	11/18/1981	1.91	10/20/2009	1.4937
11/30/1981	214.2	11/19/1981	1.91	10/21/2009	1.5008
12/1/1981	216.4	11/20/1981	1.9	10/22/2009	1.5024
12/2/1981	214.7	11/23/1981	1.9	10/23/2009	1.5006
12/3/1981	216.65	11/24/1981	1.92	10/26/2009	1.4865
12/4/1981	216.5	11/25/1981	1.93	10/27/2009	1.4802
12/7/1981	217.55	11/27/1981	1.96	10/28/2009	1.471
12/8/1981	218	11/30/1981	1.96	10/29/2009	1.4836
12/9/1981	218.4	12/1/1981	1.95	10/30/2009	1.4718
12/10/1981	218.6	12/2/1981	1.95	11/2/2009	1.4766
12/11/1981	219.3	12/3/1981	1.93	11/3/2009	1.4722
12/14/1981	220.75	12/4/1981	1.94	11/4/2009	1.4873
12/15/1981	217.5	12/7/1981	1.94	11/5/2009	1.4879
12/16/1981	218.3	12/8/1981	1.93	11/6/2009	1.4843
12/17/1981	218.45	12/9/1981	1.92	11/9/2009	1.4995
12/18/1981	219	12/10/1981	1.89	11/10/2009	1.4981
12/21/1981	220.05	12/11/1981	1.88	11/11/2009	1.4981
12/22/1981	219.35	12/14/1981	1.87	11/12/2009	1.4841
12/23/1981	220.7	12/15/1981	1.89	11/13/2009	1.492
12/24/1981	222.1	12/16/1981	1.89	11/16/2009	1.4969
12/28/1981	222.8	12/17/1981	1.89	11/17/2009	1.4873
12/29/1981	222.3	12/18/1981	1.88	11/18/2009	1.4962
12/30/1981	219.8	12/21/1981	1.87	11/19/2009	1.4917
12/31/1981	219.8	12/22/1981	1.89	11/20/2009	1.486
1/4/1982	218.75	12/23/1981	1.89	11/23/2009	1.4957
1/5/1982	219.7	12/24/1981	1.89	11/24/2009	1.4962
1/6/1982	219.6	12/28/1981	1.89	11/25/2009	1.5134
1/7/1982	222	12/29/1981	1.89	11/27/2009	1.4966
1/8/1982	221.4	12/30/1981	1.91	11/30/2009	1.5008
1/11/1982	223.3	12/31/1981	1.92	12/1/2009	1.5083
1/12/1982	223.05	1/4/1982	1.93	12/2/2009	1.5044
1/13/1982	224.35	1/5/1982	1.91	12/3/2009	1.5068
1/14/1982	224.5	1/6/1982	1.93	12/4/2009	1.4845
1/15/1982	224.5	1/7/1982	1.92	12/7/2009	1.4819
1/18/1982	225.35	1/8/1982	1.92	12/8/2009	1.4709
1/19/1982	224.5	1/11/1982	1.89	12/9/2009	1.4729
1/20/1982	225.5	1/12/1982	1.87	12/10/2009	1.473
1/21/1982	225.65	1/13/1982	1.87	12/11/2009	1.4619
1/22/1982	227.4	1/14/1982	1.86	12/14/2009	1.4653
1/25/1982	229.4	1/15/1982	1.87	12/15/2009	1.4533
1/26/1982	228.25	1/18/1982	1.88	12/16/2009	1.4528
1/27/1982	229.6	1/19/1982	1.89	12/17/2009	1.4341
1/28/1982	231	1/20/1982	1.88	12/18/2009	1.4337

1/29/1982	228.3	1/21/1982	1.88	12/21/2009	1.4279
2/1/1982	232.6	1/22/1982	1.87	12/22/2009	1.4253
2/2/1982	233.25	1/25/1982	1.85	12/23/2009	1.433
2/3/1982	234.8	1/26/1982	1.87	12/24/2009	1.4373
2/4/1982	233.15	1/27/1982	1.87	12/28/2009	1.4379
2/5/1982	233.5	1/28/1982	1.87	12/29/2009	1.4344
2/8/1982	234.75	1/29/1982	1.88	12/30/2009	1.4339
2/9/1982	236.5	2/1/1982	1.86	12/31/2009	1.4322
2/10/1982	236.35	2/2/1982	1.86	1/4/2010	1.441
2/11/1982	235.75	2/3/1982	1.86	1/5/2010	1.4371
2/16/1982	240.65	2/4/1982	1.87	1/6/2010	1.4415
2/17/1982	240.35	2/5/1982	1.86	1/7/2010	1.4313
2/18/1982	235.5	2/8/1982	1.86	1/8/2010	1.4417
2/19/1982	233.6	2/9/1982	1.84	1/11/2010	1.4512
2/22/1982	232.1	2/10/1982	1.85	1/12/2010	1.4492
2/23/1982	234.9	2/11/1982	1.85	1/13/2010	1.4509
2/24/1982	234.45	2/16/1982	1.83	1/14/2010	1.4499
2/25/1982	236.05	2/17/1982	1.84	1/15/2010	1.4379
2/26/1982	237.25	2/18/1982	1.85	1/19/2010	1.43
3/1/1982	238.3	2/19/1982	1.85	1/20/2010	1.4101
3/2/1982	237.7	2/22/1982	1.85	1/21/2010	1.4085
3/3/1982	236.6	2/23/1982	1.83	1/22/2010	1.4131
3/4/1982	236.55	2/24/1982	1.83	1/25/2010	1.4146
3/5/1982	233.9	2/25/1982	1.83	1/26/2010	1.4072
3/8/1982	234.3	2/26/1982	1.82	1/27/2010	1.402
3/9/1982	237.55	3/1/1982	1.82	1/28/2010	1.3969
3/10/1982	237.25	3/2/1982	1.81	1/29/2010	1.3862
3/11/1982	239.4	3/3/1982	1.82	2/1/2010	1.3927
3/12/1982	240.1	3/4/1982	1.83	2/2/2010	1.3957
3/15/1982	240.5	3/5/1982	1.84	2/3/2010	1.3897
3/16/1982	241.6	3/8/1982	1.83	2/4/2010	1.3736
3/17/1982	241.4	3/9/1982	1.8	2/5/2010	1.3662
3/18/1982	242.1	3/10/1982	1.81	2/8/2010	1.3657
3/19/1982	244	3/11/1982	1.81	2/9/2010	1.3788
3/22/1982	245.3	3/12/1982	1.8	2/10/2010	1.373
3/23/1982	244.9	3/15/1982	1.81	2/11/2010	1.3686
3/24/1982	243.6	3/16/1982	1.8	2/12/2010	1.3613
3/25/1982	245.35	3/17/1982	1.81	2/16/2010	1.377
3/26/1982	247.1	3/18/1982	1.81	2/17/2010	1.3602
3/29/1982	247.2	3/19/1982	1.8	2/18/2010	1.3616
3/30/1982	245.3	3/22/1982	1.8	2/19/2010	1.3593
3/31/1982	248.25	3/23/1982	1.8	2/22/2010	1.3594
4/1/1982	246.2	3/24/1982	1.8	2/23/2010	1.3509
4/2/1982	245.6	3/25/1982	1.8	2/24/2010	1.3535

4/5/1982	248.4	3/26/1982	1.79	2/25/2010	1.3548
4/6/1982	248.4	3/29/1982	1.78	2/26/2010	1.3618
4/7/1982	245.9	3/30/1982	1.78	3/1/2010	1.3556
4/8/1982	248.75	3/31/1982	1.78	3/2/2010	1.3604
4/9/1982	248.05	4/1/1982	1.79	3/3/2010	1.3701
4/12/1982	248	4/2/1982	1.79	3/4/2010	1.3578
4/13/1982	246.7	4/5/1982	1.77	3/5/2010	1.3617
4/14/1982	247.45	4/6/1982	1.75	3/8/2010	1.3633
4/15/1982	248.4	4/7/1982	1.76	3/9/2010	1.3597
4/16/1982	247.8	4/8/1982	1.75	3/10/2010	1.3655
4/19/1982	245	4/9/1982	1.75	3/11/2010	1.3675
4/20/1982	243.15	4/12/1982	1.77	3/12/2010	1.3758
4/21/1982	243.2	4/13/1982	1.77	3/15/2010	1.3675
4/22/1982	242.8	4/14/1982	1.76	3/16/2010	1.3775
4/23/1982	241.15	4/15/1982	1.76	3/17/2010	1.3736
4/26/1982	238.4	4/16/1982	1.76	3/18/2010	1.3604
4/27/1982	238	4/19/1982	1.77	3/19/2010	1.3527
4/28/1982	237.25	4/20/1982	1.77	3/22/2010	1.3556
4/29/1982	235.9	4/21/1982	1.78	3/23/2010	1.3505
4/30/1982	235.85	4/22/1982	1.78	3/24/2010	1.3309
5/3/1982	236.6	4/23/1982	1.77	3/25/2010	1.3279
5/4/1982	237.55	4/26/1982	1.78	3/26/2010	1.341
5/5/1982	234.1	4/27/1982	1.77	3/29/2010	1.3478
5/6/1982	233.55	4/28/1982	1.79	3/30/2010	1.3415
5/7/1982	232.92	4/29/1982	1.79	3/31/2010	1.3512
5/10/1982	233.3	4/30/1982	1.79	4/1/2010	1.358
5/11/1982	232.85	5/3/1982	1.81	4/5/2010	1.3484
5/12/1982	233.8	5/4/1982	1.79	4/6/2010	1.34
5/13/1982	235.2	5/5/1982	1.81	4/7/2010	1.3338
5/14/1982	235.25	5/6/1982	1.82	4/8/2010	1.3359
5/17/1982	236.85	5/7/1982	1.83	4/9/2010	1.3496
5/18/1982	237.25	5/10/1982	1.84	4/12/2010	1.3586
5/19/1982	238.95	5/11/1982	1.83	4/13/2010	1.3615
5/20/1982	238.3	5/12/1982	1.84	4/14/2010	1.3653
5/21/1982	237.6	5/13/1982	1.82	4/15/2010	1.3581
5/24/1982	238.4	5/14/1982	1.82	4/16/2010	1.3496
5/25/1982	240.2	5/17/1982	1.82	4/19/2010	1.3491
5/26/1982	240.4	5/18/1982	1.81	4/20/2010	1.3436
5/27/1982	242.9	5/19/1982	1.8	4/21/2010	1.3388
5/28/1982	243.3	5/20/1982	1.78	4/22/2010	1.3289
6/1/1982	244.3	5/21/1982	1.8	4/23/2010	1.3383
6/2/1982	244.7	5/24/1982	1.8	4/26/2010	1.3403
6/3/1982	243.2	5/25/1982	1.8	4/27/2010	1.3152
6/4/1982	243.65	5/26/1982	1.8	4/28/2010	1.3215

6/7/1982	245.65	5/27/1982	1.79	4/29/2010	1.3241
6/8/1982	247	5/28/1982	1.79	4/30/2010	1.329
6/9/1982	248.95	6/1/1982	1.79	5/3/2010	1.3194
6/10/1982	249.3	6/2/1982	1.79	5/4/2010	1.2962
6/11/1982	247.55	6/3/1982	1.8	5/5/2010	1.2808
6/14/1982	250.65	6/4/1982	1.8	5/6/2010	1.2634
6/15/1982	251.65	6/7/1982	1.79	5/7/2010	1.2759
6/16/1982	252.85	6/8/1982	1.78	5/10/2010	1.2778
6/17/1982	254.5	6/9/1982	1.77	5/11/2010	1.2634
6/18/1982	255.15	6/10/1982	1.76	5/12/2010	1.2624
6/21/1982	257.15	6/11/1982	1.77	5/13/2010	1.2516
6/22/1982	254.5	6/14/1982	1.76	5/14/2010	1.236
6/23/1982	256	6/15/1982	1.76	5/17/2010	1.2391
6/24/1982	252.4	6/16/1982	1.75	5/18/2010	1.2158
6/25/1982	257.7	6/17/1982	1.74	5/19/2010	1.2415
6/28/1982	258.95	6/18/1982	1.74	5/20/2010	1.2462
6/29/1982	255.55	6/21/1982	1.73	5/21/2010	1.257
6/30/1982	255	6/22/1982	1.74	5/24/2010	1.2336
7/1/1982	255.95	6/23/1982	1.73	5/25/2010	1.2379
7/2/1982	257	6/24/1982	1.73	5/26/2010	1.2161
7/6/1982	257.7	6/25/1982	1.72	5/27/2010	1.2359
7/7/1982	259	6/28/1982	1.72	5/28/2010	1.2271
7/8/1982	257.85	6/29/1982	1.74	6/1/2010	1.2214
7/9/1982	255.8	6/30/1982	1.74	6/2/2010	1.2248
7/12/1982	254.25	7/1/1982	1.74	6/3/2010	1.2161
7/13/1982	257.5	7/2/1982	1.73	6/4/2010	1.1969
7/14/1982	256.35	7/6/1982	1.72	6/7/2010	1.1911
7/15/1982	255.95	7/7/1982	1.71	6/8/2010	1.1968
7/16/1982	254.05	7/8/1982	1.71	6/9/2010	1.1984
7/19/1982	254.65	7/9/1982	1.72	6/10/2010	1.2111
7/20/1982	253.75	7/12/1982	1.73	6/11/2010	1.211
7/21/1982	252.05	7/13/1982	1.72	6/14/2010	1.2216
7/22/1982	251.85	7/14/1982	1.72	6/15/2010	1.2323
7/23/1982	249.2	7/15/1982	1.72	6/16/2010	1.2296
7/26/1982	250.95	7/16/1982	1.72	6/17/2010	1.2384
7/27/1982	252.3	7/19/1982	1.74	6/18/2010	1.2386
7/28/1982	254.8	7/20/1982	1.74	6/21/2010	1.231
7/29/1982	256.6	7/21/1982	1.76	6/22/2010	1.2262
7/30/1982	258.1	7/22/1982	1.75	6/23/2010	1.2316
8/2/1982	256.6	7/23/1982	1.77	6/24/2010	1.2328
8/3/1982	257.85	7/26/1982	1.76	6/25/2010	1.2368
8/4/1982	260.35	7/27/1982	1.76	6/28/2010	1.228
8/5/1982	259.85	7/28/1982	1.74	6/29/2010	1.2184
8/6/1982	260.1	7/29/1982	1.74	6/30/2010	1.2231

8/9/1982	262.3	7/30/1982	1.74	7/1/2010	1.2515
8/10/1982	263.9	8/2/1982	1.75	7/2/2010	1.2565
8/11/1982	263.4	8/3/1982	1.75	7/6/2010	1.2626
8/12/1982	263.2	8/4/1982	1.73	7/7/2010	1.2632
8/13/1982	262.1	8/5/1982	1.72	7/8/2010	1.2689
8/16/1982	264.05	8/6/1982	1.71	7/9/2010	1.2639
8/17/1982	264.05	8/9/1982	1.7	7/12/2010	1.2589
8/18/1982	259.2	8/10/1982	1.7	7/13/2010	1.2725
8/19/1982	258.35	8/11/1982	1.7	7/14/2010	1.274
8/20/1982	254.75	8/12/1982	1.7	7/15/2010	1.2931
8/23/1982	254.6	8/13/1982	1.7	7/16/2010	1.2929
8/24/1982	251.5	8/16/1982	1.7	7/19/2010	1.2935
8/25/1982	251	8/17/1982	1.71	7/20/2010	1.2883
8/26/1982	253.2	8/18/1982	1.72	7/21/2010	1.2758
8/27/1982	256.6	8/19/1982	1.72	7/22/2010	1.2884
8/30/1982	260.95	8/20/1982	1.74	7/23/2010	1.2909
8/31/1982	261.1	8/23/1982	1.74	7/26/2010	1.2994
9/1/1982	259.1	8/24/1982	1.77	7/27/2010	1.2994
9/2/1982	256.2	8/25/1982	1.76	7/28/2010	1.2988
9/3/1982	257.8	8/26/1982	1.76	7/29/2010	1.3076
9/7/1982	257.45	8/27/1982	1.74	7/30/2010	1.3049
9/8/1982	259.5	8/30/1982	1.71	8/2/2010	1.3177
9/9/1982	258.65	8/31/1982	1.72	8/3/2010	1.3225
9/10/1982	262.65	9/1/1982	1.72	8/4/2010	1.316
9/13/1982	264	9/2/1982	1.74	8/5/2010	1.3182
9/14/1982	263.25	9/3/1982	1.73	8/6/2010	1.3287
9/15/1982	263.4	9/7/1982	1.73	8/9/2010	1.3225
9/16/1982	263.4	9/8/1982	1.72	8/10/2010	1.3175
9/17/1982	263.2	9/9/1982	1.73	8/11/2010	1.2834
9/20/1982	264.5	9/10/1982	1.71	8/12/2010	1.2824
9/21/1982	265.1	9/13/1982	1.71	8/13/2010	1.2757
9/22/1982	262.65	9/14/1982	1.71	8/16/2010	1.2818
9/23/1982	264.95	9/15/1982	1.71	8/17/2010	1.2876
9/24/1982	266.25	9/16/1982	1.71	8/18/2010	1.2858
9/27/1982	269.8	9/17/1982	1.71	8/19/2010	1.2818
9/28/1982	270	9/20/1982	1.71	8/20/2010	1.271
9/29/1982	268.85	9/21/1982	1.71	8/23/2010	1.2662
9/30/1982	268.3	9/22/1982	1.72	8/24/2010	1.2621
10/1/1982	268.9	9/23/1982	1.71	8/25/2010	1.2657
10/4/1982	273.5	9/24/1982	1.71	8/26/2010	1.2715
10/5/1982	273.8	9/27/1982	1.7	8/27/2010	1.2767
10/6/1982	273.95	9/28/1982	1.69	8/30/2010	1.2661
10/7/1982	270.1	9/29/1982	1.7	8/31/2010	1.2682
10/8/1982	267.7	9/30/1982	1.69	9/1/2010	1.2806

10/12/1982	262.6	10/1/1982	1.7	9/2/2010	1.2821
10/13/1982	266.65	10/4/1982	1.68	9/3/2010	1.2895
10/14/1982	268.5	10/5/1982	1.69	9/7/2010	1.2683
10/15/1982	269.7	10/6/1982	1.69	9/8/2010	1.2722
10/18/1982	268.55	10/7/1982	1.7	9/9/2010	1.2695
10/19/1982	268.3	10/8/1982	1.7	9/10/2010	1.2678
10/20/1982	270.4	10/12/1982	1.72	9/13/2010	1.2877
10/21/1982	273	10/13/1982	1.71	9/14/2010	1.2994
10/22/1982	273.45	10/14/1982	1.71	9/15/2010	1.3007
10/25/1982	276.55	10/15/1982	1.7	9/16/2010	1.3077
10/26/1982	276.05	10/18/1982	1.71	9/17/2010	1.3046
10/27/1982	276.05	10/19/1982	1.71	9/20/2010	1.3066
10/28/1982	277.45	10/20/1982	1.7	9/21/2010	1.3261
10/29/1982	277.1	10/21/1982	1.7	9/22/2010	1.3398
11/1/1982	276.9	10/22/1982	1.7	9/23/2010	1.3313
11/3/1982	276.52	10/25/1982	1.68	9/24/2010	1.3487
11/4/1982	277.65	10/26/1982	1.69	9/27/2010	1.3454
11/5/1982	275.8	10/27/1982	1.68	9/28/2010	1.358
11/8/1982	276	10/28/1982	1.68	9/29/2010	1.3624
11/9/1982	271.15	10/29/1982	1.68	9/30/2010	1.3632
11/10/1982	268.1	11/1/1982	1.68	10/1/2010	1.3791
11/12/1982	268.5	11/3/1982	1.68	10/4/2010	1.3681
11/15/1982	267.35	11/4/1982	1.67	10/5/2010	1.3833
11/16/1982	263.7	11/5/1982	1.66	10/6/2010	1.3934
11/17/1982	263.3	11/8/1982	1.65	10/7/2010	1.3925
11/18/1982	262.7	11/9/1982	1.66	10/8/2010	1.3936
11/19/1982	257.85	11/10/1982	1.66	10/11/2010	1.3872
11/22/1982	254.65	11/12/1982	1.65	10/12/2010	1.3922
11/23/1982	257.05	11/15/1982	1.63	10/13/2010	1.3958
11/24/1982	250.7	11/16/1982	1.62	10/14/2010	1.4078
11/26/1982	250.2	11/17/1982	1.6	10/15/2010	1.3974
11/29/1982	250.35	11/18/1982	1.6	10/18/2010	1.3944
11/30/1982	249.2	11/19/1982	1.62	10/19/2010	1.3732
12/1/1982	248.6	11/22/1982	1.59	10/20/2010	1.3966
12/2/1982	248.1	11/23/1982	1.6	10/21/2010	1.3922
12/3/1982	246.6	11/24/1982	1.6	10/22/2010	1.3953
12/6/1982	245.1	11/26/1982	1.59	10/25/2010	1.3968
12/7/1982	242.75	11/29/1982	1.61	10/26/2010	1.3856
12/8/1982	242.15	11/30/1982	1.63	10/27/2010	1.3761
12/9/1982	245.7	12/1/1982	1.63	10/28/2010	1.3924
12/10/1982	244.25	12/2/1982	1.64	10/29/2010	1.3945
12/13/1982	247.3	12/3/1982	1.64	11/1/2010	1.3896
12/14/1982	244.3	12/6/1982	1.62	11/2/2010	1.4038
12/15/1982	244.95	12/7/1982	1.63	11/3/2010	1.4142

12/16/1982	243.3	12/8/1982	1.63	11/4/2010	1.4209
12/17/1982	244.15	12/9/1982	1.61	11/5/2010	1.4029
12/20/1982	244.45	12/10/1982	1.61	11/8/2010	1.3914
12/21/1982	242.1	12/13/1982	1.61	11/9/2010	1.3774
12/22/1982	240.5	12/14/1982	1.62	11/10/2010	1.3782
12/23/1982	238.1	12/15/1982	1.61	11/11/2010	1.3662
12/24/1982	238.1	12/16/1982	1.62	11/12/2010	1.3688
12/27/1982	237.5	12/17/1982	1.6	11/15/2010	1.3582
12/28/1982	234.65	12/20/1982	1.61	11/16/2010	1.3493
12/29/1982	232.8	12/21/1982	1.6	11/17/2010	1.352
12/30/1982	234.5	12/22/1982	1.61	11/18/2010	1.3639
12/31/1982	234.7	12/23/1982	1.6	11/19/2010	1.3684
1/3/1983	232	12/24/1982	1.6	11/22/2010	1.3619
1/4/1983	229.8	12/27/1982	1.61	11/23/2010	1.3366
1/5/1983	229.1	12/28/1982	1.62	11/24/2010	1.3329
1/6/1983	229.8	12/29/1982	1.63	11/26/2010	1.3245
1/7/1983	229.1	12/30/1982	1.62	11/29/2010	1.3121
1/10/1983	226.75	12/31/1982	1.62	11/30/2010	1.2983
1/11/1983	228.8	1/3/1983	1.62	12/1/2010	1.314
1/12/1983	230.55	1/4/1983	1.62	12/2/2010	1.3224
1/13/1983	229.1	1/5/1983	1.62	12/3/2010	1.3408
1/14/1983	230.5	1/6/1983	1.61	12/6/2010	1.3301
1/17/1983	229.6	1/7/1983	1.61	12/7/2010	1.3263
1/18/1983	232.15	1/10/1983	1.59	12/8/2010	1.3262
1/19/1983	234.95	1/11/1983	1.58	12/9/2010	1.3245
1/20/1983	235.3	1/12/1983	1.58	12/10/2010	1.3227
1/21/1983	236.35	1/13/1983	1.58	12/13/2010	1.3387
1/24/1983	240.2	1/14/1983	1.58	12/14/2010	1.3384
1/25/1983	235.85	1/17/1983	1.59	12/15/2010	1.3208
1/26/1983	235.35	1/18/1983	1.58	12/16/2010	1.3233
1/27/1983	235.85	1/19/1983	1.57	12/17/2010	1.3183
1/28/1983	236.4	1/20/1983	1.57	12/20/2010	1.3122
1/31/1983	239.85	1/21/1983	1.57	12/21/2010	1.3095
2/1/1983	239.4	1/24/1983	1.54	12/22/2010	1.3098
2/2/1983	242.2	1/25/1983	1.54	12/23/2010	1.3115
2/3/1983	238.85	1/26/1983	1.55	12/27/2010	1.3163
2/4/1983	240.3	1/27/1983	1.54	12/28/2010	1.3118
2/7/1983	237.45	1/28/1983	1.54	12/29/2010	1.3222
2/8/1983	237.45	1/31/1983	1.52	12/30/2010	1.3282
2/9/1983	236.6	2/1/1983	1.52	12/31/2010	1.3368
2/10/1983	235.1	2/2/1983	1.51	1/3/2011	1.3353
2/11/1983	234.7	2/3/1983	1.52	1/4/2011	1.3305
2/14/1983	234.8	2/4/1983	1.52	1/5/2011	1.3149
2/15/1983	234.1	2/7/1983	1.53	1/6/2011	1.3012

2/16/1983	232.6	2/8/1983	1.54	1/7/2011	1.2911
2/17/1983	233.2	2/9/1983	1.54	1/10/2011	1.2947
2/18/1983	233.6	2/10/1983	1.55	1/11/2011	1.2973
2/22/1983	233.8	2/11/1983	1.54	1/12/2011	1.313
2/23/1983	235.05	2/14/1983	1.54	1/13/2011	1.3354
2/24/1983	234.2	2/15/1983	1.54	1/14/2011	1.3376
2/25/1983	235.05	2/16/1983	1.55	1/18/2011	1.3383
2/28/1983	237.85	2/17/1983	1.54	1/19/2011	1.3469
3/1/1983	239	2/18/1983	1.54	1/20/2011	1.347
3/2/1983	237.3	2/22/1983	1.52	1/21/2011	1.3615
3/3/1983	236.4	2/23/1983	1.53	1/24/2011	1.3641
3/4/1983	235.8	2/24/1983	1.53	1/25/2011	1.3688
3/7/1983	235.7	2/25/1983	1.53	1/26/2011	1.3699
3/8/1983	238.7	2/28/1983	1.51	1/27/2011	1.3724
3/9/1983	237.7	3/1/1983	1.5	1/28/2011	1.3613
3/10/1983	237.05	3/2/1983	1.51	1/31/2011	1.369
3/11/1983	238.45	3/3/1983	1.51	2/1/2011	1.383
3/14/1983	237.5	3/4/1983	1.51	2/2/2011	1.3802
3/15/1983	237.25	3/7/1983	1.52	2/3/2011	1.3631
3/16/1983	237.25	3/8/1983	1.5	2/4/2011	1.3589
3/17/1983	239.1	3/9/1983	1.5	2/7/2011	1.3584
3/18/1983	240.3	3/10/1983	1.51	2/8/2011	1.3631
3/21/1983	240.85	3/11/1983	1.5	2/9/2011	1.373
3/22/1983	239.4	3/14/1983	1.51	2/10/2011	1.3599
3/23/1983	238.8	3/15/1983	1.51	2/11/2011	1.3544
3/24/1983	237.25	3/16/1983	1.51	2/14/2011	1.3486
3/25/1983	237.1	3/17/1983	1.5	2/15/2011	1.3488
3/28/1983	240.1	3/18/1983	1.49	2/16/2011	1.3562
3/29/1983	240.05	3/21/1983	1.47	2/17/2011	1.3605
3/30/1983	239.8	3/22/1983	1.47	2/18/2011	1.3697
3/31/1983	239	3/23/1983	1.46	2/22/2011	1.3651
4/1/1983	239.6	3/24/1983	1.46	2/23/2011	1.3742
4/4/1983	239	3/25/1983	1.46	2/24/2011	1.3802
4/5/1983	237.65	3/28/1983	1.45	2/25/2011	1.3747
4/6/1983	237.05	3/29/1983	1.45	2/28/2011	1.3801
4/7/1983	237.9	3/30/1983	1.47	3/1/2011	1.3776
4/8/1983	239.3	3/31/1983	1.48	3/2/2011	1.3863
4/11/1983	237.95	4/1/1983	1.48	3/3/2011	1.3966
4/12/1983	238.05	4/4/1983	1.49	3/4/2011	1.3983
4/13/1983	238.5	4/5/1983	1.51	3/7/2011	1.3972
4/14/1983	238.25	4/6/1983	1.52	3/8/2011	1.3903
4/15/1983	237.6	4/7/1983	1.5	3/9/2011	1.3904
4/18/1983	237.8	4/8/1983	1.51	3/10/2011	1.3792
4/19/1983	237.05	4/11/1983	1.53	3/11/2011	1.3906

4/20/1983	237.38	4/12/1983	1.54	3/14/2011	1.3987
4/21/1983	236.4	4/13/1983	1.54	3/15/2011	1.3993
4/22/1983	236.85	4/14/1983	1.54	3/16/2011	1.3895
4/25/1983	236.25	4/15/1983	1.55	3/17/2011	1.4022
4/26/1983	237.35	4/18/1983	1.56	3/18/2011	1.4181
4/27/1983	236.25	4/19/1983	1.55	3/21/2011	1.4223
4/28/1983	238.2	4/20/1983	1.54	3/22/2011	1.4194
4/29/1983	238.3	4/21/1983	1.55	3/23/2011	1.4089
5/2/1983	237.6	4/22/1983	1.54	3/24/2011	1.4173
5/3/1983	237.65	4/25/1983	1.57	3/25/2011	1.4084
5/4/1983	236.25	4/26/1983	1.57	3/28/2011	1.4089
5/5/1983	235.2	4/27/1983	1.57	3/29/2011	1.4106
5/6/1983	234.7	4/28/1983	1.56	3/30/2011	1.4129
5/9/1983	232.65	4/29/1983	1.56	3/31/2011	1.4155
5/10/1983	232.5	5/2/1983	1.57	4/1/2011	1.4225
5/11/1983	230.9	5/3/1983	1.58	4/4/2011	1.422
5/12/1983	231.5	5/4/1983	1.58	4/5/2011	1.4223
5/13/1983	231.3	5/5/1983	1.58	4/6/2011	1.4328
5/16/1983	233.3	5/6/1983	1.58	4/7/2011	1.4308
5/17/1983	233.4	5/9/1983	1.57	4/8/2011	1.4472
5/18/1983	232.75	5/10/1983	1.56	4/11/2011	1.4431
5/19/1983	234.4	5/11/1983	1.57	4/12/2011	1.4479
5/20/1983	234.1	5/12/1983	1.57	4/13/2011	1.4437
5/23/1983	235.4	5/13/1983	1.57	4/14/2011	1.4488
5/24/1983	236.6	5/16/1983	1.56	4/15/2011	1.4431
5/25/1983	236.3	5/17/1983	1.55	4/18/2011	1.4234
5/26/1983	236.55	5/18/1983	1.56	4/19/2011	1.4337
5/27/1983	237.97	5/19/1983	1.55	4/20/2011	1.452
5/31/1983	238.85	5/20/1983	1.56	4/21/2011	1.455
6/1/1983	239.85	5/23/1983	1.56	4/25/2011	1.4571
6/2/1983	238.35	5/24/1983	1.57	4/26/2011	1.4635
6/3/1983	239	5/25/1983	1.59	4/27/2011	1.4783
6/6/1983	240.5	5/26/1983	1.6	4/28/2011	1.4821
6/7/1983	240.35	5/27/1983	1.6	4/29/2011	1.4808
6/8/1983	241.38	5/31/1983	1.6	5/2/2011	1.4826
6/9/1983	242.7	6/1/1983	1.59	5/3/2011	1.4822
6/10/1983	242.18	6/2/1983	1.58	5/4/2011	1.4826
6/13/1983	242.55	6/3/1983	1.57	5/5/2011	1.4536
6/14/1983	243.05	6/6/1983	1.58	5/6/2011	1.4339
6/15/1983	242.45	6/7/1983	1.57	5/9/2011	1.4356
6/16/1983	240.55	6/8/1983	1.57	5/10/2011	1.441
6/17/1983	239.9	6/9/1983	1.58	5/11/2011	1.4193
6/20/1983	239.25	6/10/1983	1.57	5/12/2011	1.4243
6/21/1983	239.6	6/13/1983	1.55	5/13/2011	1.4101

6/22/1983	237.4	6/14/1983	1.52	5/16/2011	1.4161
6/23/1983	237.5	6/15/1983	1.52	5/17/2011	1.4234
6/24/1983	237.3	6/16/1983	1.53	5/18/2011	1.4235
6/27/1983	239.4	6/17/1983	1.52	5/19/2011	1.4309
6/28/1983	238.8	6/20/1983	1.53	5/20/2011	1.4152
6/29/1983	239.35	6/21/1983	1.53	5/23/2011	1.4047
6/30/1983	239.28	6/22/1983	1.53	5/24/2011	1.4098
7/1/1983	239.15	6/23/1983	1.54	5/25/2011	1.4084
7/5/1983	240.7	6/24/1983	1.55	5/26/2011	1.4138
7/6/1983	239.5	6/27/1983	1.54	5/27/2011	1.4299
7/7/1983	240.85	6/28/1983	1.53	5/31/2011	1.4392
7/8/1983	241.35	6/29/1983	1.53	6/1/2011	1.4327
7/11/1983	241.65	6/30/1983	1.53	6/2/2011	1.4492
7/12/1983	240.65	7/1/1983	1.53	6/3/2011	1.4636
7/13/1983	239.8	7/5/1983	1.53	6/6/2011	1.4573
7/14/1983	240.1	7/6/1983	1.54	6/7/2011	1.469
7/15/1983	241.25	7/7/1983	1.54	6/8/2011	1.4577
7/18/1983	240.8	7/8/1983	1.54	6/9/2011	1.4504
7/19/1983	240.8	7/11/1983	1.53	6/10/2011	1.4336
7/20/1983	239.3	7/12/1983	1.53	6/13/2011	1.4415
7/21/1983	239.6	7/13/1983	1.53	6/14/2011	1.444
7/22/1983	240.25	7/14/1983	1.53	6/15/2011	1.418
7/25/1983	240.55	7/15/1983	1.52	6/16/2011	1.4211
7/26/1983	240.6	7/18/1983	1.52	6/17/2011	1.4304
7/27/1983	240.87	7/19/1983	1.52	6/20/2011	1.4302
7/28/1983	240.8	7/20/1983	1.52	6/21/2011	1.4405
7/29/1983	241.75	7/21/1983	1.53	6/22/2011	1.4352
8/1/1983	243.7	7/22/1983	1.52	6/23/2011	1.4259
8/2/1983	243.15	7/25/1983	1.52	6/24/2011	1.4185
8/3/1983	243.25	7/26/1983	1.53	6/27/2011	1.4278
8/4/1983	243.6	7/27/1983	1.53	6/28/2011	1.4369
8/5/1983	243.9	7/28/1983	1.53	6/29/2011	1.4432
8/8/1983	244.25	7/29/1983	1.52	6/30/2011	1.4501
8/9/1983	243.98	8/1/1983	1.51	7/1/2011	1.453
8/10/1983	245.8	8/2/1983	1.51	7/5/2011	1.4416
8/11/1983	246.35	8/3/1983	1.51	7/6/2011	1.4316
8/12/1983	247.05	8/4/1983	1.49	7/7/2011	1.436
8/15/1983	246.9	8/5/1983	1.49	7/8/2011	1.4263
8/16/1983	243.15	8/8/1983	1.49	7/11/2011	1.403
8/17/1983	243.6	8/9/1983	1.49	7/12/2011	1.3973
8/18/1983	242.98	8/10/1983	1.48	7/13/2011	1.4153
8/19/1983	244	8/11/1983	1.48	7/14/2011	1.4141
8/22/1983	243.1	8/12/1983	1.48	7/15/2011	1.4158
8/23/1983	243.25	8/15/1983	1.49	7/18/2011	1.4119

8/24/1983	242.9	8/16/1983	1.51	7/19/2011	1.4149
8/25/1983	243.2	8/17/1983	1.51	7/20/2011	1.421
8/26/1983	245.65	8/18/1983	1.52	7/21/2011	1.4417
8/29/1983	246.15	8/19/1983	1.52	7/22/2011	1.4356
8/30/1983	246.25	8/22/1983	1.53	7/25/2011	1.4377
8/31/1983	246.45	8/23/1983	1.53	7/26/2011	1.4508
9/1/1983	246.5	8/24/1983	1.52	7/27/2011	1.4364
9/2/1983	246.8	8/25/1983	1.51	7/28/2011	1.4323
9/6/1983	245.85	8/26/1983	1.5	7/29/2011	1.4384
9/7/1983	245.7	8/29/1983	1.5	8/1/2011	1.425
9/8/1983	244.6	8/30/1983	1.5	8/2/2011	1.4201
9/9/1983	244.55	8/31/1983	1.49	8/3/2011	1.4318
9/12/1983	243.42	9/1/1983	1.5	8/4/2011	1.4103
9/13/1983	244.2	9/2/1983	1.5	8/5/2011	1.4293
9/14/1983	245.3	9/6/1983	1.5	8/8/2011	1.4173
9/15/1983	244.65	9/7/1983	1.49	8/9/2011	1.4367
9/16/1983	243.55	9/8/1983	1.49	8/10/2011	1.4179
9/19/1983	241.7	9/9/1983	1.49	8/11/2011	1.4221
9/20/1983	242.5	9/12/1983	1.5	8/12/2011	1.4246
9/21/1983	242.25	9/13/1983	1.49	8/15/2011	1.4439
9/22/1983	242.8	9/14/1983	1.49	8/16/2011	1.4406
9/23/1983	239.6	9/15/1983	1.5	8/17/2011	1.4429
9/26/1983	238.05	9/16/1983	1.5	8/18/2011	1.4334
9/27/1983	237.9	9/19/1983	1.51	8/19/2011	1.44
9/28/1983	236.9	9/20/1983	1.51	8/22/2011	1.4355
9/29/1983	236.8	9/21/1983	1.51	8/23/2011	1.4433
9/30/1983	235.65	9/22/1983	1.5	8/24/2011	1.4413
10/3/1983	234.15	9/23/1983	1.5	8/25/2011	1.4379
10/4/1983	234.1	9/26/1983	1.5	8/26/2011	1.4489
10/5/1983	232.9	9/27/1983	1.5	8/29/2011	1.4509
10/6/1983	232.4	9/28/1983	1.5	8/30/2011	1.4441
10/7/1983	230.85	9/29/1983	1.5	8/31/2011	1.4374
10/11/1983	232.05	9/30/1983	1.5	9/1/2011	1.4262
10/12/1983	234.28	10/3/1983	1.48	9/2/2011	1.4199
10/13/1983	233.15	10/4/1983	1.48	9/6/2011	1.3995
10/14/1983	232.8	10/5/1983	1.49	9/7/2011	1.4099
10/17/1983	232.95	10/6/1983	1.49	9/8/2011	1.3876
10/18/1983	232.3	10/7/1983	1.51	9/9/2011	1.3651
10/19/1983	232.65	10/11/1983	1.51	9/12/2011	1.3676
10/20/1983	232.5	10/12/1983	1.5	9/13/2011	1.368
10/21/1983	232.38	10/13/1983	1.5	9/14/2011	1.375
10/24/1983	233.5	10/14/1983	1.5	9/15/2011	1.3879
10/25/1983	232.45	10/17/1983	1.5	9/16/2011	1.3785
10/26/1983	232.95	10/18/1983	1.5	9/19/2011	1.3691

10/27/1983	232.6	10/19/1983	1.5	9/20/2011	1.3695
10/28/1983	232.7	10/20/1983	1.5	9/21/2011	1.3568
10/31/1983	234.05	10/21/1983	1.5	9/22/2011	1.3473
11/1/1983	234.77	10/24/1983	1.5	9/23/2011	1.3505
11/2/1983	234.45	10/25/1983	1.5	9/26/2011	1.3526
11/3/1983	234.35	10/26/1983	1.5	9/27/2011	1.359
11/4/1983	236.65	10/27/1983	1.49	9/28/2011	1.3537
11/7/1983	237	10/28/1983	1.5	9/29/2011	1.359
11/9/1983	235.4	10/31/1983	1.5	9/30/2011	1.3389
11/10/1983	234.45	11/1/1983	1.49	10/3/2011	1.3184
11/14/1983	234.65	11/2/1983	1.49	10/4/2011	1.3344
11/15/1983	234.45	11/3/1983	1.49	10/5/2011	1.3338
11/16/1983	235.4	11/4/1983	1.49	10/6/2011	1.3433
11/17/1983	236.25	11/7/1983	1.49	10/7/2011	1.3372
11/18/1983	235.95	11/9/1983	1.48	10/10/2011	1.3644
11/21/1983	235.2	11/10/1983	1.49	10/11/2011	1.3635
11/22/1983	234.5	11/14/1983	1.48	10/12/2011	1.378
11/23/1983	235.05	11/15/1983	1.49	10/13/2011	1.3781
11/25/1983	235.1	11/16/1983	1.48	10/14/2011	1.3879
11/28/1983	234.85	11/17/1983	1.48	10/17/2011	1.3727
11/29/1983	234.6	11/18/1983	1.47	10/18/2011	1.3751
11/30/1983	232.5	11/21/1983	1.47	10/19/2011	1.3757
12/1/1983	232.53	11/22/1983	1.47	10/20/2011	1.3782
12/2/1983	233.4	11/23/1983	1.47	10/21/2011	1.3894
12/5/1983	235.2	11/25/1983	1.46	10/24/2011	1.3925
12/6/1983	234.3	11/28/1983	1.46	10/25/2011	1.3908
12/7/1983	234.05	11/29/1983	1.46	10/26/2011	1.3907
12/8/1983	234.3	11/30/1983	1.46	10/27/2011	1.4185
12/9/1983	236.9	12/1/1983	1.46	10/28/2011	1.4155
12/12/1983	236.65	12/2/1983	1.46	10/31/2011	1.3853
12/13/1983	236.25	12/5/1983	1.45	11/1/2011	1.3703
12/14/1983	235.08	12/6/1983	1.45	11/2/2011	1.374
12/15/1983	234.9	12/7/1983	1.44	11/3/2011	1.3821
12/16/1983	235.5	12/8/1983	1.44	11/4/2011	1.3781
12/19/1983	236.1	12/9/1983	1.44	11/7/2011	1.3769
12/20/1983	234.8	12/12/1983	1.43	11/8/2011	1.3834
12/21/1983	234.7	12/13/1983	1.42	11/9/2011	1.3548
12/22/1983	234.05	12/14/1983	1.42	11/10/2011	1.3606
12/23/1983	233.9	12/15/1983	1.42	11/11/2011	1.3754
12/27/1983	233.8	12/16/1983	1.42	11/14/2011	1.363
12/28/1983	233.4	12/19/1983	1.42	11/15/2011	1.3536
12/29/1983	232.2	12/20/1983	1.42	11/16/2011	1.3456
12/30/1983	231.7	12/21/1983	1.42	11/17/2011	1.3458
1/3/1984	232.45	12/22/1983	1.43	11/18/2011	1.3519

1/4/1984	233.42	12/23/1983	1.43	11/21/2011	1.3498
1/5/1984	232.7	12/27/1983	1.43	11/22/2011	1.3511
1/6/1984	232.7	12/28/1983	1.44	11/23/2011	1.3334
1/9/1984	233.3	12/29/1983	1.45	11/25/2011	1.3232
1/10/1984	233.45	12/30/1983	1.45	11/28/2011	1.3309
1/11/1984	234.45	1/3/1984	1.43	11/29/2011	1.3331
1/12/1984	234.87	1/4/1984	1.42	11/30/2011	1.3441
1/13/1984	233.4	1/5/1984	1.41	12/1/2011	1.3458
1/16/1984	233.3	1/6/1984	1.41	12/2/2011	1.3401
1/17/1984	234.28	1/9/1984	1.4	12/5/2011	1.3389
1/18/1984	233.6	1/10/1984	1.4	12/6/2011	1.3397
1/19/1984	233.35	1/11/1984	1.4	12/7/2011	1.3409
1/20/1984	234.5	1/12/1984	1.4	12/8/2011	1.3343
1/23/1984	233.85	1/13/1984	1.41	12/9/2011	1.3376
1/24/1984	234.35	1/16/1984	1.42	12/12/2011	1.3185
1/25/1984	234.2	1/17/1984	1.41	12/13/2011	1.3033
1/26/1984	234.1	1/18/1984	1.41	12/14/2011	1.2977
1/27/1984	234.28	1/19/1984	1.42	12/15/2011	1.3016
1/30/1984	234.58	1/20/1984	1.4	12/16/2011	1.3034
1/31/1984	234.67	1/23/1984	1.4	12/19/2011	1.2993
2/1/1984	234.25	1/24/1984	1.4	12/20/2011	1.3081
2/2/1984	233.6	1/25/1984	1.4	12/21/2011	1.3038
2/3/1984	232.7	1/26/1984	1.41	12/22/2011	1.3047
2/6/1984	233.1	1/27/1984	1.4	12/23/2011	1.3038
2/7/1984	234.5	1/30/1984	1.41	12/27/2011	1.3065
2/8/1984	234.15	1/31/1984	1.4	12/28/2011	1.2939
2/9/1984	233.88	2/1/1984	1.41	12/29/2011	1.2959
2/10/1984	234.6	2/2/1984	1.42	12/30/2011	1.294
2/14/1984	233.95	2/3/1984	1.43	1/3/2012	1.3044
2/15/1984	233.2	2/6/1984	1.42	1/4/2012	1.2943
2/16/1984	232.85	2/7/1984	1.41	1/5/2012	1.2779
2/17/1984	233.2	2/8/1984	1.41	1/6/2012	1.2717
2/21/1984	234.1	2/9/1984	1.42	1/9/2012	1.2763
2/22/1984	233.2	2/10/1984	1.41	1/10/2012	1.2775
2/23/1984	233.6	2/14/1984	1.43	1/11/2012	1.2705
2/24/1984	233.2	2/15/1984	1.44	1/12/2012	1.282
2/27/1984	233.3	2/16/1984	1.45	1/13/2012	1.2681
2/28/1984	233.52	2/17/1984	1.45	1/17/2012	1.2738
2/29/1984	233.43	2/21/1984	1.44	1/18/2012	1.286
3/1/1984	233.43	2/22/1984	1.45	1/19/2012	1.2962
3/2/1984	228.2	2/23/1984	1.46	1/20/2012	1.2933
3/5/1984	223.35	2/24/1984	1.47	1/23/2012	1.3026
3/6/1984	223.35	2/27/1984	1.47	1/24/2012	1.302
3/7/1984	223.25	2/28/1984	1.49	1/25/2012	1.3106

3/8/1984	224.55	2/29/1984	1.49	1/26/2012	1.3103
3/9/1984	224.8	3/1/1984	1.48	1/27/2012	1.3215
3/12/1984	224.83	3/2/1984	1.48	1/30/2012	1.3134
3/13/1984	223.15	3/5/1984	1.48	1/31/2012	1.3077
3/14/1984	223.7	3/6/1984	1.48	2/1/2012	1.3159
3/15/1984	224.1	3/7/1984	1.48	2/2/2012	1.3143
3/16/1984	225.85	3/8/1984	1.46	2/3/2012	1.3141
3/19/1984	225.8	3/9/1984	1.46	2/6/2012	1.3123
3/20/1984	226	3/12/1984	1.45	2/7/2012	1.3262
3/21/1984	226.8	3/13/1984	1.47	2/8/2012	1.3255
3/22/1984	226.45	3/14/1984	1.47	2/9/2012	1.3285
3/23/1984	225.63	3/15/1984	1.46	2/10/2012	1.3177
3/26/1984	224.67	3/16/1984	1.45	2/13/2012	1.3192
3/27/1984	224.45	3/19/1984	1.44	2/14/2012	1.3118
3/28/1984	224.7	3/20/1984	1.44	2/15/2012	1.3067
3/29/1984	224.05	3/21/1984	1.43	2/16/2012	1.3133
3/30/1984	224.75	3/22/1984	1.43	2/17/2012	1.3152
4/2/1984	224.65	3/23/1984	1.44	2/21/2012	1.3236
4/3/1984	225.1	3/26/1984	1.45	2/22/2012	1.3243
4/4/1984	225.35	3/27/1984	1.45	2/23/2012	1.3371
4/5/1984	225.6	3/28/1984	1.45	2/24/2012	1.3455
4/6/1984	225.35	3/29/1984	1.45	2/27/2012	1.3394
4/9/1984	225.5	3/30/1984	1.44	2/28/2012	1.3466
4/10/1984	225.18	4/2/1984	1.43	2/29/2012	1.3324
4/11/1984	222.7	4/3/1984	1.43	3/1/2012	1.3312
4/12/1984	224.1	4/4/1984	1.43	3/2/2012	1.3204
4/13/1984	224.7	4/5/1984	1.43	3/5/2012	1.3212
4/16/1984	225.42	4/6/1984	1.43	3/6/2012	1.3111
4/17/1984	225.05	4/9/1984	1.43	3/7/2012	1.3152
4/18/1984	224.8	4/10/1984	1.44	3/8/2012	1.3273
4/19/1984	225.1	4/11/1984	1.44	3/9/2012	1.3109
4/20/1984	225.1	4/12/1984	1.43	3/12/2012	1.3155
4/23/1984	224.75	4/13/1984	1.43	3/13/2012	1.3082
4/24/1984	225.85	4/16/1984	1.42	3/14/2012	1.3028
4/25/1984	225.6	4/17/1984	1.42	3/15/2012	1.3081
4/26/1984	225.75	4/18/1984	1.42	3/16/2012	1.3173
4/27/1984	226.55	4/19/1984	1.42	3/19/2012	1.3239
4/30/1984	227	4/20/1984	1.42	3/20/2012	1.3224
5/1/1984	226.95	4/23/1984	1.42	3/21/2012	1.3215
5/2/1984	227.05	4/24/1984	1.41	3/22/2012	1.3196
5/3/1984	226.4	4/25/1984	1.41	3/23/2012	1.3267
5/4/1984	226.85	4/26/1984	1.4	3/26/2012	1.3356
5/7/1984	229	4/27/1984	1.4	3/27/2012	1.3312
5/8/1984	229.15	4/30/1984	1.4	3/28/2012	1.3314

5/9/1984	228.87	5/1/1984	1.4	3/29/2012	1.3301
5/10/1984	229.2	5/2/1984	1.4	3/30/2012	1.3344
5/11/1984	230.3	5/3/1984	1.41	4/2/2012	1.3321
5/14/1984	231.2	5/4/1984	1.41	4/3/2012	1.3233
5/15/1984	231.75	5/7/1984	1.39	4/4/2012	1.3139
5/16/1984	231.1	5/8/1984	1.38	4/5/2012	1.3066
5/17/1984	232.33	5/9/1984	1.39	4/9/2012	1.3107
5/18/1984	233.35	5/10/1984	1.38	4/10/2012	1.3081
5/21/1984	233	5/11/1984	1.38	4/11/2012	1.3107
5/22/1984	233.25	5/14/1984	1.39	4/12/2012	1.3188
5/23/1984	232.37	5/15/1984	1.39	4/13/2012	1.3072
5/24/1984	231.83	5/16/1984	1.39	4/16/2012	1.3141
5/25/1984	231.7	5/17/1984	1.39	4/17/2012	1.3124
5/29/1984	231.8	5/18/1984	1.39	4/18/2012	1.3119
5/30/1984	231.48	5/21/1984	1.39	4/19/2012	1.3136
5/31/1984	231.58	5/22/1984	1.39	4/20/2012	1.3221
6/1/1984	230.15	5/23/1984	1.38	4/23/2012	1.316
6/4/1984	229.7	5/24/1984	1.38	4/24/2012	1.319
6/5/1984	230.45	5/25/1984	1.38	4/25/2012	1.3216
6/6/1984	230.5	5/29/1984	1.39	4/26/2012	1.3238
6/7/1984	231.35	5/30/1984	1.38	4/27/2012	1.3246
6/8/1984	231.72	5/31/1984	1.39	4/30/2012	1.3239
6/11/1984	231.93	6/1/1984	1.4	5/1/2012	1.3234
6/12/1984	232.65	6/4/1984	1.4	5/2/2012	1.3159
6/13/1984	232.4	6/5/1984	1.39	5/3/2012	1.3149
6/14/1984	231.65	6/6/1984	1.4	5/4/2012	1.3085
6/15/1984	233	6/7/1984	1.4	5/7/2012	1.305
6/18/1984	233.45	6/8/1984	1.39	5/8/2012	1.3002
6/19/1984	232.95	6/11/1984	1.39	5/9/2012	1.2935
6/20/1984	234.55	6/12/1984	1.38	5/10/2012	1.2937
6/21/1984	234.85	6/13/1984	1.39	5/11/2012	1.2918
6/22/1984	235.95	6/14/1984	1.39	5/14/2012	1.2824
6/25/1984	237.95	6/15/1984	1.38	5/15/2012	1.2728
6/26/1984	237.08	6/18/1984	1.37	5/16/2012	1.2718
6/27/1984	238	6/19/1984	1.38	5/17/2012	1.2691
6/28/1984	237.3	6/20/1984	1.37	5/18/2012	1.2769
6/29/1984	237.3	6/21/1984	1.36	5/21/2012	1.2814
7/2/1984	238.5	6/22/1984	1.36	5/22/2012	1.2684
7/3/1984	239.63	6/25/1984	1.35	5/23/2012	1.2579
7/5/1984	240.35	6/26/1984	1.35	5/24/2012	1.2526
7/6/1984	241.25	6/27/1984	1.35	5/25/2012	1.2514
7/9/1984	242.63	6/28/1984	1.35	5/29/2012	1.249
7/10/1984	241.45	6/29/1984	1.36	5/30/2012	1.2366
7/11/1984	242.1	7/2/1984	1.35	5/31/2012	1.2361

7/12/1984	242.68	7/3/1984	1.34	6/1/2012	1.2424
7/13/1984	241.45	7/5/1984	1.32	6/4/2012	1.2494
7/16/1984	240.7	7/6/1984	1.32	6/5/2012	1.245
7/17/1984	242.35	7/9/1984	1.31	6/6/2012	1.2578
7/18/1984	243.85	7/10/1984	1.31	6/7/2012	1.2558
7/19/1984	243.15	7/11/1984	1.31	6/8/2012	1.2515
7/20/1984	245.2	7/12/1984	1.31	6/11/2012	1.248
7/23/1984	246.95	7/13/1984	1.32	6/12/2012	1.2502
7/24/1984	246.18	7/16/1984	1.33	6/13/2012	1.2555
7/25/1984	245.6	7/17/1984	1.32	6/14/2012	1.2632
7/26/1984	243.65	7/18/1984	1.31	6/15/2012	1.2653
7/27/1984	245.4	7/19/1984	1.33	6/18/2012	1.2572
7/30/1984	246.05	7/20/1984	1.32	6/19/2012	1.2685
7/31/1984	245.3	7/23/1984	1.32	6/20/2012	1.2701
8/1/1984	245.75	7/24/1984	1.32	6/21/2012	1.2542
8/2/1984	245.42	7/25/1984	1.33	6/22/2012	1.2569
8/3/1984	241.8	7/26/1984	1.33	6/25/2012	1.2499
8/6/1984	243.15	7/27/1984	1.31	6/26/2012	1.2495
8/7/1984	244.5	7/30/1984	1.31	6/27/2012	1.2466
8/8/1984	243.1	7/31/1984	1.31	6/28/2012	1.2439
8/9/1984	243.35	8/1/1984	1.3	6/29/2012	1.2655
8/10/1984	242.5	8/2/1984	1.31	7/2/2012	1.2579
8/13/1984	244.08	8/3/1984	1.33	7/3/2012	1.2606
8/14/1984	241.7	8/6/1984	1.32	7/5/2012	1.2391
8/15/1984	241.9	8/7/1984	1.31	7/6/2012	1.229
8/16/1984	240.8	8/8/1984	1.31	7/9/2012	1.2315
8/17/1984	241.1	8/9/1984	1.31	7/10/2012	1.225
8/20/1984	241.05	8/10/1984	1.31	7/11/2012	1.2237
8/21/1984	242.15	8/13/1984	1.31	7/12/2012	1.22
8/22/1984	241.3	8/14/1984	1.32	7/13/2012	1.2245
8/23/1984	240.6	8/15/1984	1.32	7/16/2012	1.2272
8/24/1984	241.2	8/16/1984	1.33	7/17/2012	1.2295
8/27/1984	241.6	8/17/1984	1.32	7/18/2012	1.2281
8/28/1984	241.2	8/20/1984	1.32	7/19/2012	1.228
8/29/1984	240.6	8/21/1984	1.31	7/20/2012	1.216
8/30/1984	241.25	8/22/1984	1.31	7/23/2012	1.2136
8/31/1984	241.9	8/23/1984	1.31	7/24/2012	1.2062
9/4/1984	243.75	8/24/1984	1.31	7/25/2012	1.2152
9/5/1984	244.7	8/27/1984	1.31	7/26/2012	1.228
9/6/1984	244.1	8/28/1984	1.31	7/27/2012	1.2317
9/7/1984	245.8	8/29/1984	1.32	7/30/2012	1.2258
9/10/1984	245.6	8/30/1984	1.31	7/31/2012	1.23
9/11/1984	245.55	8/31/1984	1.31	8/1/2012	1.2224
9/12/1984	244.95	9/4/1984	1.29	8/2/2012	1.2175

9/13/1984	245.8	9/5/1984	1.28	8/3/2012	1.2382
9/14/1984	245.65	9/6/1984	1.29	8/6/2012	1.2401
9/17/1984	247.2	9/7/1984	1.27	8/7/2012	1.24
9/18/1984	246.18	9/10/1984	1.28	8/8/2012	1.2363
9/19/1984	245.75	9/11/1984	1.28	8/9/2012	1.2302
9/20/1984	246.9	9/12/1984	1.28	8/10/2012	1.2288
9/21/1984	244.4	9/13/1984	1.27	8/13/2012	1.2331
9/24/1984	244.2	9/14/1984	1.27	8/14/2012	1.2321
9/25/1984	246	9/17/1984	1.24	8/15/2012	1.2284
9/26/1984	245.15	9/18/1984	1.23	8/16/2012	1.2357
9/27/1984	245.1	9/19/1984	1.24	8/17/2012	1.2328
9/28/1984	246.9	9/20/1984	1.22	8/20/2012	1.2344
10/1/1984	246.4	9/21/1984	1.25	8/21/2012	1.2471
10/2/1984	246	9/24/1984	1.25	8/22/2012	1.2521
10/3/1984	245.75	9/25/1984	1.23	8/23/2012	1.256
10/4/1984	246.2	9/26/1984	1.24	8/24/2012	1.2513
10/5/1984	246.95	9/27/1984	1.25	8/27/2012	1.2496
10/9/1984	247.6	9/28/1984	1.23	8/28/2012	1.2563
10/10/1984	247.05	10/1/1984	1.24	8/29/2012	1.2526
10/11/1984	248	10/2/1984	1.24	8/30/2012	1.2502
10/12/1984	248.1	10/3/1984	1.25	8/31/2012	1.2573
10/15/1984	248.8	10/4/1984	1.25	9/4/2012	1.256
10/16/1984	248.98	10/5/1984	1.24	9/5/2012	1.2602
10/17/1984	249.1	10/9/1984	1.23	9/6/2012	1.2631
10/18/1984	248.9	10/10/1984	1.23	9/7/2012	1.2813
10/19/1984	247.25	10/11/1984	1.23	9/10/2012	1.2757
10/22/1984	247.3	10/12/1984	1.22	9/11/2012	1.2853
10/23/1984	244.6	10/15/1984	1.21	9/12/2012	1.2901
10/24/1984	244.12	10/16/1984	1.2	9/13/2012	1.2989
10/25/1984	244.05	10/17/1984	1.2	9/14/2012	1.3125
10/26/1984	245.5	10/18/1984	1.19	9/17/2012	1.311
10/29/1984	246.65	10/19/1984	1.19	9/18/2012	1.3044
10/30/1984	245.6	10/22/1984	1.2	9/19/2012	1.3048
10/31/1984	245.7	10/23/1984	1.21	9/20/2012	1.2964
11/1/1984	244.3	10/24/1984	1.22	9/21/2012	1.2986
11/2/1984	242	10/25/1984	1.23	9/24/2012	1.2928
11/5/1984	242.05	10/26/1984	1.22	9/25/2012	1.2902
11/7/1984	240.8	10/29/1984	1.21	9/26/2012	1.287
11/8/1984	240.95	10/30/1984	1.21	9/27/2012	1.2913
11/9/1984	241	10/31/1984	1.22	9/28/2012	1.2847
11/13/1984	240.45	11/1/1984	1.24	10/1/2012	1.2885
11/14/1984	242.45	11/2/1984	1.25	10/2/2012	1.292
11/15/1984	242.5	11/5/1984	1.27	10/3/2012	1.2903
11/16/1984	242.8	11/7/1984	1.27	10/4/2012	1.3017

11/19/1984	243.65	11/8/1984	1.27	10/5/2012	1.3031
11/20/1984	244.8	11/9/1984	1.26	10/8/2012	1.2966
11/21/1984	245.53	11/13/1984	1.27	10/9/2012	1.2878
11/23/1984	245.4	11/14/1984	1.26	10/10/2012	1.2887
11/26/1984	246.15	11/15/1984	1.26	10/11/2012	1.2924
11/27/1984	245.4	11/16/1984	1.25	10/12/2012	1.2957
11/28/1984	245.45	11/19/1984	1.25	10/15/2012	1.295
11/29/1984	245.8	11/20/1984	1.24	10/16/2012	1.3056
11/30/1984	247.5	11/21/1984	1.23	10/17/2012	1.3118
12/3/1984	248.2	11/23/1984	1.22	10/18/2012	1.3065
12/4/1984	246.45	11/26/1984	1.2	10/19/2012	1.3025
12/5/1984	246.8	11/27/1984	1.21	10/22/2012	1.3059
12/6/1984	246.55	11/28/1984	1.2	10/23/2012	1.2981
12/7/1984	247.4	11/29/1984	1.2	10/24/2012	1.297
12/10/1984	246.82	11/30/1984	1.2	10/25/2012	1.2928
12/11/1984	247	12/3/1984	1.19	10/26/2012	1.2935
12/12/1984	247.25	12/4/1984	1.21	10/29/2012	1.2899
12/13/1984	247.55	12/5/1984	1.21	10/30/2012	1.2957
12/14/1984	247.75	12/6/1984	1.21	10/31/2012	1.2957
12/17/1984	247.55	12/7/1984	1.2	11/1/2012	1.2942
12/18/1984	246.75	12/10/1984	1.2	11/2/2012	1.283
12/19/1984	247.76	12/11/1984	1.2	11/5/2012	1.2791
12/20/1984	248.1	12/12/1984	1.2	11/6/2012	1.2813
12/21/1984	247.95	12/13/1984	1.19	11/7/2012	1.2769
12/24/1984	248.1	12/14/1984	1.19	11/8/2012	1.275
12/26/1984	249.05	12/17/1984	1.19	11/9/2012	1.2709
12/27/1984	250.2	12/18/1984	1.19	11/12/2012	1.2707
12/28/1984	250.45	12/19/1984	1.17	11/13/2012	1.2705
12/31/1984	251.6	12/20/1984	1.16	11/14/2012	1.2735
1/2/1985	251.8	12/21/1984	1.17	11/15/2012	1.2779
1/3/1985	252.45	12/24/1984	1.17	11/16/2012	1.2741
1/4/1985	253.2	12/26/1984	1.17	11/19/2012	1.2813
1/7/1985	255.95	12/27/1984	1.16	11/20/2012	1.2815
1/8/1985	253.75	12/28/1984	1.16	11/21/2012	1.2825
1/9/1985	255.1	12/31/1984	1.16	11/23/2012	1.2977
1/10/1985	253.7	1/2/1985	1.15	11/26/2012	1.2971
1/11/1985	253.83	1/3/1985	1.15	11/27/2012	1.2939
1/14/1985	255.4	1/4/1985	1.15	11/28/2012	1.294
1/15/1985	254.7	1/7/1985	1.14	11/29/2012	1.2971
1/16/1985	254.95	1/8/1985	1.15	11/30/2012	1.2997
1/17/1985	254.55	1/9/1985	1.14	12/3/2012	1.3053
1/18/1985	254.58	1/10/1985	1.13	12/4/2012	1.3093
1/22/1985	254	1/11/1985	1.12	12/5/2012	1.3067
1/23/1985	254.4	1/14/1985	1.11	12/6/2012	1.2971

1/24/1985	253.7	1/15/1985	1.12	12/7/2012	1.2925
1/25/1985	253.95	1/16/1985	1.12	12/10/2012	1.2942
1/28/1985	254.18	1/17/1985	1.12	12/11/2012	1.3002
1/29/1985	254.35	1/18/1985	1.12	12/12/2012	1.3074
1/30/1985	254.5	1/22/1985	1.12	12/13/2012	1.3073
1/31/1985	254.8	1/23/1985	1.11	12/14/2012	1.3162
2/1/1985	256.75	1/24/1985	1.12	12/17/2012	1.3161
2/4/1985	259.42	1/25/1985	1.11	12/18/2012	1.3225
2/5/1985	259.7	1/28/1985	1.11	12/19/2012	1.3229
2/6/1985	259.53	1/29/1985	1.11	12/20/2012	1.3242
2/7/1985	260.65	1/30/1985	1.13	12/21/2012	1.3181
2/8/1985	260.7	1/31/1985	1.13	12/24/2012	1.3188
2/11/1985	261.65	2/1/1985	1.12	12/26/2012	1.322
2/13/1985	262.8	2/4/1985	1.11	12/27/2012	1.3233
2/14/1985	260.5	2/5/1985	1.11	12/28/2012	1.3215
2/15/1985	257.85	2/6/1985	1.11	12/31/2012	1.3188
2/19/1985	260.7	2/7/1985	1.12	1/2/2013	1.3182
2/20/1985	261.3	2/8/1985	1.11	1/3/2013	1.305
2/21/1985	261.8	2/11/1985	1.1	1/4/2013	1.3072
2/22/1985	262.8	2/13/1985	1.09	1/7/2013	1.3116
2/25/1985	262.65	2/14/1985	1.09	1/8/2013	1.308
2/26/1985	261.05	2/15/1985	1.1	1/9/2013	1.3061
2/27/1985	259.3	2/19/1985	1.09	1/10/2013	1.3258
2/28/1985	259.45	2/20/1985	1.09	1/11/2013	1.3343
3/1/1985	260.35	2/21/1985	1.08	1/14/2013	1.3372
3/4/1985	260.1	2/22/1985	1.08	1/15/2013	1.3304
3/5/1985	261	2/25/1985	1.05	1/16/2013	1.3287
3/6/1985	261.2	2/26/1985	1.05	1/17/2013	1.3376
3/7/1985	261	2/27/1985	1.09	1/18/2013	1.3313
3/8/1985	261.63	2/28/1985	1.08	1/22/2013	1.332
3/11/1985	259.25	3/1/1985	1.07	1/23/2013	1.3319
3/12/1985	260.1	3/4/1985	1.07	1/24/2013	1.3377
3/13/1985	260.25	3/5/1985	1.05	1/25/2013	1.3455
3/14/1985	260.55	3/6/1985	1.07	1/28/2013	1.3455
3/15/1985	260.55	3/7/1985	1.07	1/29/2013	1.3493
3/18/1985	259.9	3/8/1985	1.06	1/30/2013	1.3565
3/19/1985	256.3	3/11/1985	1.09	1/31/2013	1.3577
3/20/1985	256.4	3/12/1985	1.09	2/1/2013	1.3646
3/21/1985	254.1	3/13/1985	1.09	2/4/2013	1.3513
3/22/1985	255.65	3/14/1985	1.08	2/5/2013	1.3584
3/25/1985	256.65	3/15/1985	1.08	2/6/2013	1.3519
3/26/1985	255.4	3/18/1985	1.11	2/7/2013	1.3395
3/27/1985	251.95	3/19/1985	1.14	2/8/2013	1.3365
3/28/1985	253	3/20/1985	1.15	2/11/2013	1.3404

3/29/1985	251	3/21/1985	1.19	2/12/2013	1.3454
4/1/1985	252.45	3/22/1985	1.17	2/13/2013	1.3448
4/2/1985	254.3	3/25/1985	1.17	2/14/2013	1.3355
4/3/1985	253.15	3/26/1985	1.18	2/15/2013	1.3362
4/4/1985	254.5	3/27/1985	1.24	2/19/2013	1.339
4/5/1985	254.85	3/28/1985	1.23	2/20/2013	1.3282
4/8/1985	255.5	3/29/1985	1.24	2/21/2013	1.3186
4/9/1985	254.9	4/1/1985	1.22	2/22/2013	1.3184
4/10/1985	254.25	4/2/1985	1.21	2/25/2013	1.3079
4/11/1985	251.7	4/3/1985	1.22	2/26/2013	1.3058
4/12/1985	251.35	4/4/1985	1.19	2/27/2013	1.3139
4/15/1985	249.95	4/5/1985	1.2	2/28/2013	1.306
4/16/1985	249.55	4/8/1985	1.2	3/1/2013	1.3021
4/17/1985	249.55	4/9/1985	1.21	3/4/2013	1.3027
4/18/1985	247.6	4/10/1985	1.22	3/5/2013	1.3047
4/19/1985	247.4	4/11/1985	1.25	3/6/2013	1.2976
4/22/1985	248.8	4/12/1985	1.25	3/7/2013	1.3103
4/23/1985	250	4/15/1985	1.28	3/8/2013	1.2998
4/24/1985	251.3	4/16/1985	1.28	3/11/2013	1.3047
4/25/1985	252.35	4/17/1985	1.27	3/12/2013	1.3034
4/26/1985	252.95	4/18/1985	1.29	3/13/2013	1.2958
4/29/1985	252.7	4/19/1985	1.29	3/14/2013	1.3
4/30/1985	251.5	4/22/1985	1.28	3/15/2013	1.3068
5/1/1985	252.75	4/23/1985	1.25	3/18/2013	1.2954
5/2/1985	252.95	4/24/1985	1.23	3/19/2013	1.2879
5/3/1985	253.85	4/25/1985	1.2	3/20/2013	1.2933
5/6/1985	254.55	4/26/1985	1.22	3/21/2013	1.2898
5/7/1985	252.9	4/29/1985	1.23	3/22/2013	1.2987
5/8/1985	253.75	4/30/1985	1.24	3/25/2013	1.2852
5/9/1985	251.55	5/1/1985	1.22	3/26/2013	1.2861
5/10/1985	252.4	5/2/1985	1.22	3/27/2013	1.2779
5/13/1985	251.35	5/3/1985	1.21	3/28/2013	1.2814
5/14/1985	249.6	5/6/1985	1.19	4/1/2013	1.285
5/15/1985	251	5/7/1985	1.22	4/2/2013	1.2818
5/16/1985	251.5	5/8/1985	1.21	4/3/2013	1.2845
5/17/1985	250.7	5/9/1985	1.24	4/4/2013	1.2934
5/20/1985	249.65	5/10/1985	1.23	4/5/2013	1.2996
5/21/1985	250.25	5/13/1985	1.25	4/8/2013	1.3007
5/22/1985	250.75	5/14/1985	1.27	4/9/2013	1.3079
5/23/1985	251.3	5/15/1985	1.26	4/10/2013	1.3069
5/24/1985	251.1	5/16/1985	1.26	4/11/2013	1.3102
5/28/1985	251.6	5/17/1985	1.27	4/12/2013	1.3107
5/29/1985	251.75	5/20/1985	1.28	4/15/2013	1.3034
5/30/1985	251.6	5/21/1985	1.27	4/16/2013	1.3175

5/31/1985	251.2	5/22/1985	1.26	4/17/2013	1.3028
6/3/1985	248.6	5/23/1985	1.26	4/18/2013	1.305
6/4/1985	249.1	5/24/1985	1.26	4/19/2013	1.3053
6/5/1985	249.45	5/28/1985	1.25	4/22/2013	1.3064
6/6/1985	247.7	5/29/1985	1.27	4/23/2013	1.3002
6/7/1985	249.55	5/30/1985	1.27	4/24/2013	1.3014
6/10/1985	250	5/31/1985	1.29	4/25/2013	1.3009
6/11/1985	249.9	6/3/1985	1.29	4/26/2013	1.3028
6/12/1985	249.85	6/4/1985	1.28	4/29/2013	1.3099
6/13/1985	249.8	6/5/1985	1.26	4/30/2013	1.3166
6/14/1985	248.75	6/6/1985	1.27	5/1/2013	1.318
6/17/1985	248.7	6/7/1985	1.27	5/2/2013	1.3063
6/18/1985	247.55	6/10/1985	1.26	5/3/2013	1.3113
6/19/1985	247.7	6/11/1985	1.26	5/6/2013	1.3075
6/20/1985	248.35	6/12/1985	1.27	5/7/2013	1.3079
6/21/1985	248.15	6/13/1985	1.27	5/8/2013	1.3152
6/24/1985	248.8	6/14/1985	1.28	5/9/2013	1.3042
6/25/1985	249	6/17/1985	1.28	5/10/2013	1.2989
6/26/1985	248.45	6/18/1985	1.3	5/13/2013	1.2977
6/27/1985	249	6/19/1985	1.31	5/14/2013	1.2918
6/28/1985	248.4	6/20/1985	1.28	5/15/2013	1.2885
7/1/1985	247.95	6/21/1985	1.29	5/16/2013	1.2881
7/2/1985	248.35	6/24/1985	1.29	5/17/2013	1.2834
7/3/1985	248.05	6/25/1985	1.29	5/20/2013	1.2882
7/5/1985	247	6/26/1985	1.3	5/21/2013	1.2905
7/8/1985	246.05	6/27/1985	1.29	5/22/2013	1.2859
7/9/1985	244.25	6/28/1985	1.31	5/23/2013	1.2935
7/10/1985	243.45	7/1/1985	1.31	5/24/2013	1.2935
7/11/1985	243	7/2/1985	1.3	5/28/2013	1.2854
7/12/1985	240.95	7/3/1985	1.31	5/29/2013	1.2938
7/15/1985	237.65	7/5/1985	1.33	5/30/2013	1.3048
7/16/1985	237.9	7/8/1985	1.34	5/31/2013	1.2995
7/17/1985	236.5	7/9/1985	1.37	6/3/2013	1.3076
7/18/1985	238.2	7/10/1985	1.39	6/4/2013	1.308
7/19/1985	238.75	7/11/1985	1.38	6/5/2013	1.3093
7/22/1985	240.05	7/12/1985	1.39	6/6/2013	1.3246
7/23/1985	238	7/15/1985	1.39	6/7/2013	1.3214
7/24/1985	239.75	7/16/1985	1.39	6/10/2013	1.3256
7/25/1985	238.9	7/17/1985	1.41	6/11/2013	1.3313
7/26/1985	239.25	7/18/1985	1.4	6/12/2013	1.3337
7/29/1985	237.15	7/19/1985	1.4	6/13/2013	1.3374
7/30/1985	237.4	7/22/1985	1.39	6/14/2013	1.3343
7/31/1985	236.45	7/23/1985	1.41	6/17/2013	1.3367
8/1/1985	237.65	7/24/1985	1.4	6/18/2013	1.3395

8/2/1985	237.45	7/25/1985	1.41	6/19/2013	1.3295
8/5/1985	237.5	7/26/1985	1.41	6/20/2013	1.3218
8/6/1985	238.45	7/29/1985	1.43	6/21/2013	1.3121
8/7/1985	238.4	7/30/1985	1.42	6/24/2013	1.3118
8/8/1985	238.5	7/31/1985	1.41	6/25/2013	1.3083
8/9/1985	238.55	8/1/1985	1.38	6/26/2013	1.3011
8/12/1985	237.3	8/2/1985	1.37	6/27/2013	1.3036
8/13/1985	237.35	8/5/1985	1.37	6/28/2013	1.301
8/14/1985	238	8/6/1985	1.35	7/1/2013	1.3061
8/15/1985	237.15	8/7/1985	1.34	7/2/2013	1.2979
8/16/1985	236.85	8/8/1985	1.36	7/3/2013	1.3009
8/19/1985	236.85	8/9/1985	1.36	7/5/2013	1.2829
8/20/1985	237.4	8/12/1985	1.38	7/8/2013	1.2869
8/21/1985	237	8/13/1985	1.39	7/9/2013	1.278
8/22/1985	235.85	8/14/1985	1.38	7/10/2013	1.2976
8/23/1985	236.5	8/15/1985	1.4	7/11/2013	1.3092
8/26/1985	236.89	8/16/1985	1.4	7/12/2013	1.3067
8/27/1985	237.38	8/19/1985	1.4	7/15/2013	1.3063
8/28/1985	237	8/20/1985	1.39	7/16/2013	1.3163
8/29/1985	237.12	8/21/1985	1.39	7/17/2013	1.3125
8/30/1985	239	8/22/1985	1.41	7/18/2013	1.3108
9/3/1985	239.5	8/23/1985	1.4	7/19/2013	1.3138
9/4/1985	239.6	8/26/1985	1.41	7/22/2013	1.3186
9/5/1985	239.95	8/27/1985	1.39	7/23/2013	1.3222
9/6/1985	243.6	8/28/1985	1.4	7/24/2013	1.3198
9/9/1985	243.45	8/29/1985	1.4	7/25/2013	1.3276
9/10/1985	242.75	8/30/1985	1.39	7/26/2013	1.3279
9/11/1985	243.55	9/3/1985	1.37	7/29/2013	1.3263
9/12/1985	243.2	9/4/1985	1.37	7/30/2013	1.3262
9/13/1985	242	9/5/1985	1.37	7/31/2013	1.33
9/16/1985	241.35	9/6/1985	1.33	8/1/2013	1.3209
9/17/1985	241.7	9/9/1985	1.3	8/2/2013	1.328
9/18/1985	242.25	9/10/1985	1.31	8/5/2013	1.3258
9/19/1985	242.05	9/11/1985	1.31	8/6/2013	1.3305
9/20/1985	240.1	9/12/1985	1.32	8/7/2013	1.3336
9/23/1985	231.9	9/13/1985	1.34	8/8/2013	1.3379
9/24/1985	229.8	9/16/1985	1.34	8/9/2013	1.3342
9/25/1985	226.9	9/17/1985	1.34	8/12/2013	1.3298
9/26/1985	220.3	9/18/1985	1.34	8/13/2013	1.3263
9/27/1985	220.1	9/19/1985	1.34	8/14/2013	1.3254
9/30/1985	216.5	9/20/1985	1.37	8/15/2013	1.3343
10/1/1985	215	9/23/1985	1.43	8/16/2013	1.3326
10/2/1985	214.1	9/24/1985	1.43	8/19/2013	1.3333
10/3/1985	212.79	9/25/1985	1.44	8/20/2013	1.3416

10/4/1985	213.45	9/26/1985	1.44	8/21/2013	1.3354
10/7/1985	215.45	9/27/1985	1.4	8/22/2013	1.3355
10/8/1985	216	9/30/1985	1.41	8/23/2013	1.3378
10/9/1985	214.8	10/1/1985	1.41	8/26/2013	1.3368
10/10/1985	215.4	10/2/1985	1.41	8/27/2013	1.3391
10/11/1985	214.65	10/3/1985	1.43	8/28/2013	1.3339
10/15/1985	215.45	10/4/1985	1.42	8/29/2013	1.3237
10/16/1985	217.3	10/7/1985	1.41	8/30/2013	1.3221
10/17/1985	215.15	10/8/1985	1.41	9/3/2013	1.3172
10/18/1985	215.15	10/9/1985	1.41	9/4/2013	1.3206
10/21/1985	215.7	10/10/1985	1.41	9/5/2013	1.3117
10/22/1985	216.1	10/11/1985	1.41	9/6/2013	1.3177
10/23/1985	215.9	10/15/1985	1.41	9/9/2013	1.3252
10/24/1985	216.7	10/16/1985	1.41	9/10/2013	1.3267
10/25/1985	214.9	10/17/1985	1.41	9/11/2013	1.331
10/28/1985	213.5	10/18/1985	1.43	9/12/2013	1.3299
10/29/1985	212.43	10/21/1985	1.43	9/13/2013	1.3301
10/30/1985	211.5	10/22/1985	1.43	9/16/2013	1.3334
10/31/1985	211.55	10/23/1985	1.43	9/17/2013	1.3355
11/1/1985	209	10/24/1985	1.42	9/18/2013	1.3523
11/4/1985	207.9	10/25/1985	1.42	9/19/2013	1.3529
11/5/1985	208	10/28/1985	1.43	9/20/2013	1.3522
11/6/1985	205.25	10/29/1985	1.44	9/23/2013	1.3492
11/7/1985	205.6	10/30/1985	1.44	9/24/2013	1.3472
11/8/1985	205.85	10/31/1985	1.44	9/25/2013	1.3525
11/12/1985	205.85	11/1/1985	1.44	9/26/2013	1.3488
11/13/1985	204	11/4/1985	1.44	9/27/2013	1.352
11/14/1985	203.35	11/5/1985	1.43	9/30/2013	1.3522
11/15/1985	204.3	11/6/1985	1.44	10/1/2013	1.3527
11/18/1985	203.45	11/7/1985	1.42	10/2/2013	1.358
11/19/1985	203	11/8/1985	1.42	10/3/2013	1.3618
11/20/1985	203.45	11/12/1985	1.41	10/4/2013	1.3553
11/21/1985	202.1	11/13/1985	1.42	10/7/2013	1.358
11/22/1985	201.35	11/14/1985	1.43	10/8/2013	1.3571
11/25/1985	200.8	11/15/1985	1.42	10/9/2013	1.3522
11/26/1985	201	11/18/1985	1.43	10/10/2013	1.3518
11/27/1985	201.05	11/19/1985	1.43	10/11/2013	1.354
11/29/1985	202.1	11/20/1985	1.43	10/14/2013	1.356
12/2/1985	204.03	11/21/1985	1.44	10/15/2013	1.3524
12/3/1985	204.75	11/22/1985	1.46	10/16/2013	1.3529
12/4/1985	202.65	11/25/1985	1.46	10/17/2013	1.3675
12/5/1985	203	11/26/1985	1.47	10/18/2013	1.3685
12/6/1985	203.4	11/27/1985	1.47	10/21/2013	1.3677
12/9/1985	203.5	11/29/1985	1.49	10/22/2013	1.3781

12/10/1985	203.6	12/2/1985	1.49	10/23/2013	1.3776
12/11/1985	203.9	12/3/1985	1.48	10/24/2013	1.3799
12/12/1985	202.05	12/4/1985	1.49	10/25/2013	1.3804
12/13/1985	202.8	12/5/1985	1.48	10/28/2013	1.3784
12/16/1985	202.6	12/6/1985	1.48	10/29/2013	1.3745
12/17/1985	201.95	12/9/1985	1.46	10/30/2013	1.3735
12/18/1985	203.15	12/10/1985	1.44	10/31/2013	1.3584
12/19/1985	202.97	12/11/1985	1.42	11/1/2013	1.349
12/20/1985	202.7	12/12/1985	1.44	11/4/2013	1.3513
12/23/1985	202.45	12/13/1985	1.44	11/5/2013	1.3474
12/24/1985	202.75	12/16/1985	1.44	11/6/2013	1.3514
12/26/1985	202.8	12/17/1985	1.44	11/7/2013	1.3416
12/27/1985	202.2	12/18/1985	1.42	11/8/2013	1.3363
12/30/1985	201.05	12/19/1985	1.42	11/11/2013	1.3404
12/31/1985	200.25	12/20/1985	1.43	11/12/2013	1.3434
1/2/1986	199.15	12/23/1985	1.43	11/13/2013	1.3488
1/3/1986	202.53	12/24/1985	1.43	11/14/2013	1.3455
1/6/1986	201.9	12/26/1985	1.43	11/15/2013	1.3493
1/7/1986	201.7	12/27/1985	1.44	11/18/2013	1.3506
1/8/1986	202.1	12/30/1985	1.44	11/19/2013	1.3538
1/9/1986	202.1	12/31/1985	1.45	11/20/2013	1.3441
1/10/1986	202.35	1/2/1986	1.45	11/21/2013	1.3478
1/13/1986	202.7	1/3/1986	1.44	11/22/2013	1.3554
1/14/1986	202.6	1/6/1986	1.44	11/25/2013	1.3517
1/15/1986	202.5	1/7/1986	1.44	11/26/2013	1.3573
1/16/1986	202.55	1/8/1986	1.44	11/27/2013	1.3577
1/17/1986	202.52	1/9/1986	1.45	11/29/2013	1.3589
1/21/1986	202.35	1/10/1986	1.45	12/2/2013	1.3541
1/22/1986	201.7	1/13/1986	1.44	12/3/2013	1.3588
1/23/1986	202.05	1/14/1986	1.44	12/4/2013	1.3593
1/24/1986	196.05	1/15/1986	1.44	12/5/2013	1.3665
1/27/1986	195.75	1/16/1986	1.44	12/6/2013	1.3704
1/28/1986	195.65	1/17/1986	1.44	12/9/2013	1.3739
1/29/1986	194.1	1/21/1986	1.41	12/10/2013	1.376
1/30/1986	193.05	1/22/1986	1.39	12/11/2013	1.3786
1/31/1986	192.3	1/23/1986	1.38	12/12/2013	1.3751
2/3/1986	191.55	1/24/1986	1.39	12/13/2013	1.3736
2/4/1986	192.05	1/27/1986	1.39	12/16/2013	1.3761
2/5/1986	190.65	1/28/1986	1.41	12/17/2013	1.3764
2/6/1986	190.48	1/29/1986	1.4	12/18/2013	1.3685
2/7/1986	191.35	1/30/1986	1.41	12/19/2013	1.3662
2/10/1986	188.15	1/31/1986	1.41	12/20/2013	1.3673
2/11/1986	187.45	2/3/1986	1.39	12/23/2013	1.3694
2/12/1986	186.72	2/4/1986	1.38	12/24/2013	1.3677

2/13/1986	182.3	2/5/1986	1.39	12/26/2013	1.369
2/14/1986	182	2/6/1986	1.4	12/27/2013	1.3741
2/18/1986	181.05	2/7/1986	1.4	12/30/2013	1.3799
2/19/1986	179.4	2/10/1986	1.41	12/31/2013	1.375
2/20/1986	181.1	2/11/1986	1.41	1/2/2014	1.3669
2/21/1986	182.98	2/12/1986	1.41	1/3/2014	1.3587
2/24/1986	182.15	2/13/1986	1.42	1/6/2014	1.3627
2/25/1986	180.95	2/14/1986	1.42	1/7/2014	1.3614
2/26/1986	181.15	2/18/1986	1.43	1/8/2014	1.3577
2/27/1986	180.15	2/19/1986	1.45	1/9/2014	1.3603
2/28/1986	180.55	2/20/1986	1.45	1/10/2014	1.3666
3/3/1986	179.65	2/21/1986	1.45	1/13/2014	1.367
3/4/1986	179	2/24/1986	1.46	1/14/2014	1.3676
3/5/1986	181.45	2/25/1986	1.49	1/15/2014	1.3603
3/6/1986	179.3	2/26/1986	1.49	1/16/2014	1.362
3/7/1986	179.45	2/27/1986	1.48	1/17/2014	1.3536
3/10/1986	180.7	2/28/1986	1.45	1/21/2014	1.356
3/11/1986	179.9	3/3/1986	1.44	1/22/2014	1.3546
3/12/1986	180.2	3/4/1986	1.46	1/23/2014	1.3694
3/13/1986	179.9	3/5/1986	1.45	1/24/2014	1.3676
3/14/1986	177.15	3/6/1986	1.46	1/27/2014	1.3673
3/17/1986	175.73	3/7/1986	1.45	1/28/2014	1.3669
3/18/1986	175	3/10/1986	1.44	1/29/2014	1.3664
3/19/1986	177.1	3/11/1986	1.46	1/30/2014	1.3554
3/20/1986	176.37	3/12/1986	1.47	1/31/2014	1.3487
3/21/1986	175.8	3/13/1986	1.46	2/3/2014	1.3529
3/24/1986	178.9	3/14/1986	1.46	2/4/2014	1.3516
3/25/1986	180.2	3/17/1986	1.46	2/5/2014	1.3531
3/26/1986	179.8	3/18/1986	1.48	2/6/2014	1.359
3/27/1986	179.52	3/19/1986	1.48	2/7/2014	1.3634
3/28/1986	179.85	3/20/1986	1.49	2/10/2014	1.3643
3/31/1986	177.6	3/21/1986	1.5	2/11/2014	1.3636
4/1/1986	178.15	3/24/1986	1.49	2/12/2014	1.3593
4/2/1986	179.5	3/25/1986	1.46	2/13/2014	1.3679
4/3/1986	179.9	3/26/1986	1.48	2/14/2014	1.3691
4/4/1986	180.35	3/27/1986	1.48	2/18/2014	1.3757
4/7/1986	182.85	3/28/1986	1.47	2/19/2014	1.3732
4/8/1986	180.05	3/31/1986	1.47	2/20/2014	1.3719
4/9/1986	180.05	4/1/1986	1.47	2/21/2014	1.3736
4/10/1986	178.8	4/2/1986	1.46	2/24/2014	1.3734
4/11/1986	178.35	4/3/1986	1.46	2/25/2014	1.3743
4/14/1986	179.12	4/4/1986	1.45	2/26/2014	1.3686
4/15/1986	178.25	4/7/1986	1.46	2/27/2014	1.3709
4/16/1986	176.5	4/8/1986	1.46	2/28/2014	1.3798

4/17/1986	175.15	4/9/1986	1.46	3/3/2014	1.3733
4/18/1986	173.8	4/10/1986	1.46	3/4/2014	1.3741
4/21/1986	172	4/11/1986	1.48	3/5/2014	1.3733
4/22/1986	170.15	4/14/1986	1.48	3/6/2014	1.3859
4/23/1986	169.35	4/15/1986	1.48	3/7/2014	1.3872
4/24/1986	169	4/16/1986	1.51	3/10/2014	1.3876
4/25/1986	168.1	4/17/1986	1.53	3/11/2014	1.3859
4/28/1986	167.15	4/18/1986	1.52	3/12/2014	1.3903
4/29/1986	167.85	4/21/1986	1.51	3/13/2014	1.3867
4/30/1986	167.6	4/22/1986	1.52	3/14/2014	1.3908
5/1/1986	169.65	4/23/1986	1.52	3/17/2014	1.3922
5/2/1986	169.9	4/24/1986	1.53	3/18/2014	1.3933
5/5/1986	165.62	4/25/1986	1.54	3/19/2014	1.383
5/6/1986	166.25	4/28/1986	1.56	3/20/2014	1.3777
5/7/1986	165.1	4/29/1986	1.55	3/21/2014	1.3792
5/8/1986	163.62	4/30/1986	1.55	3/24/2014	1.3838
5/9/1986	162.35	5/1/1986	1.53	3/25/2014	1.3824
5/12/1986	161.15	5/2/1986	1.52	3/26/2014	1.3782
5/13/1986	163	5/5/1986	1.54	3/27/2014	1.3741
5/14/1986	163.3	5/6/1986	1.53	3/28/2014	1.3752
5/15/1986	163.6	5/7/1986	1.54	3/31/2014	1.3772
5/16/1986	165.4	5/8/1986	1.54	4/1/2014	1.3792
5/19/1986	168.15	5/9/1986	1.54	4/2/2014	1.3766
5/20/1986	168.6	5/12/1986	1.55	4/3/2014	1.3718
5/21/1986	168.77	5/13/1986	1.53	4/4/2014	1.3701
5/22/1986	169.3	5/14/1986	1.54	4/7/2014	1.374
5/23/1986	169.6	5/15/1986	1.54	4/8/2014	1.3796
5/27/1986	169.2	5/16/1986	1.53	4/9/2014	1.3854
5/28/1986	169	5/19/1986	1.52	4/10/2014	1.3887
5/29/1986	171.6	5/20/1986	1.52	4/11/2014	1.3884
5/30/1986	174.5	5/21/1986	1.52	4/14/2014	1.3819
6/2/1986	174.9	5/22/1986	1.49	4/15/2014	1.3813
6/3/1986	171.6	5/23/1986	1.49	4/16/2014	1.3815
6/4/1986	171.53	5/27/1986	1.51	4/17/2014	1.3813
6/5/1986	168.9	5/28/1986	1.5	4/21/2014	1.3793
6/6/1986	167.7	5/29/1986	1.49	4/22/2014	1.3804
6/9/1986	167.87	5/30/1986	1.47	4/23/2014	1.3817
6/10/1986	166.9	6/2/1986	1.47	4/24/2014	1.3831
6/11/1986	166.35	6/3/1986	1.49	4/25/2014	1.3833
6/12/1986	165.85	6/4/1986	1.48	4/28/2014	1.3849
6/13/1986	165.25	6/5/1986	1.5	4/29/2014	1.3811
6/16/1986	165.5	6/6/1986	1.5	4/30/2014	1.3866
6/17/1986	167.8	6/9/1986	1.5	5/1/2014	1.3867
6/18/1986	167.65	6/10/1986	1.52	5/2/2014	1.3872

6/19/1986	166.88	6/11/1986	1.53	5/5/2014	1.3874
6/20/1986	167.7	6/12/1986	1.52	5/6/2014	1.3927
6/23/1986	167.9	6/13/1986	1.52	5/7/2014	1.391
6/24/1986	166.65	6/16/1986	1.52	5/8/2014	1.3838
6/25/1986	166.1	6/17/1986	1.5	5/9/2014	1.3758
6/26/1986	166.1	6/18/1986	1.5	5/12/2014	1.3755
6/27/1986	165.45	6/19/1986	1.5	5/13/2014	1.3701
6/30/1986	163.8	6/20/1986	1.5	5/14/2014	1.3714
7/1/1986	162.7	6/23/1986	1.5	5/15/2014	1.371
7/2/1986	163.35	6/24/1986	1.52	5/16/2014	1.3692
7/3/1986	161.4	6/25/1986	1.52	5/19/2014	1.3708
7/7/1986	160.7	6/26/1986	1.52	5/20/2014	1.3702
7/8/1986	161	6/27/1986	1.53	5/21/2014	1.3685
7/9/1986	161.08	6/30/1986	1.53	5/22/2014	1.3655
7/10/1986	160.5	7/1/1986	1.55	5/23/2014	1.363
7/11/1986	161.35	7/2/1986	1.54	5/27/2014	1.3635
7/14/1986	160.25	7/3/1986	1.55	5/28/2014	1.359
7/15/1986	159.5	7/7/1986	1.53	5/29/2014	1.3601
7/16/1986	158.4	7/8/1986	1.53	5/30/2014	1.3631
7/17/1986	157.35	7/9/1986	1.52	6/2/2014	1.3595
7/18/1986	156.45	7/10/1986	1.52	6/3/2014	1.3627
7/21/1986	155.05	7/11/1986	1.5	6/4/2014	1.3597
7/22/1986	156.8	7/14/1986	1.48	6/5/2014	1.3659
7/23/1986	157.45	7/15/1986	1.49	6/6/2014	1.3643
7/24/1986	156.7	7/16/1986	1.51	6/9/2014	1.3591
7/25/1986	157.7	7/17/1986	1.52	6/10/2014	1.3546
7/28/1986	155.95	7/18/1986	1.5	6/11/2014	1.3529
7/29/1986	155.7	7/21/1986	1.5	6/12/2014	1.3549
7/30/1986	156.1	7/22/1986	1.49	6/13/2014	1.3536
7/31/1986	153.85	7/23/1986	1.49	6/16/2014	1.3572
8/1/1986	153.85	7/24/1986	1.49	6/17/2014	1.3546
8/4/1986	154	7/25/1986	1.48	6/18/2014	1.3594
8/5/1986	154.95	7/28/1986	1.48	6/19/2014	1.3606
8/6/1986	154.4	7/29/1986	1.49	6/20/2014	1.36
8/7/1986	153.8	7/30/1986	1.49	6/23/2014	1.3602
8/8/1986	154.15	7/31/1986	1.49	6/24/2014	1.3605
8/11/1986	153.77	8/1/1986	1.49	6/25/2014	1.3627
8/12/1986	154.7	8/4/1986	1.47	6/26/2014	1.361
8/13/1986	154.3	8/5/1986	1.49	6/27/2014	1.3646
8/14/1986	153.73	8/6/1986	1.48	6/30/2014	1.3691
8/15/1986	154.2	8/7/1986	1.48	7/1/2014	1.3679
8/18/1986	154.2	8/8/1986	1.47	7/2/2014	1.3658
8/19/1986	153.5	8/11/1986	1.49	7/3/2014	1.3608
8/20/1986	153.4	8/12/1986	1.48	7/7/2014	1.3603

8/21/1986	153.25	8/13/1986	1.49	7/8/2014	1.3609
8/22/1986	153.45	8/14/1986	1.49	7/9/2014	1.3641
8/25/1986	153.84	8/15/1986	1.49	7/10/2014	1.3608
8/26/1986	154.95	8/18/1986	1.49	7/11/2014	1.3608
8/27/1986	154.68	8/19/1986	1.5	7/14/2014	1.3618
8/28/1986	156.05	8/20/1986	1.5	7/15/2014	1.3568
8/29/1986	154.55	8/21/1986	1.5	7/16/2014	1.3525
9/2/1986	154.25	8/22/1986	1.49	7/17/2014	1.3526
9/3/1986	154.7	8/25/1986	1.48	7/18/2014	1.3524
9/4/1986	154.9	8/26/1986	1.48	7/21/2014	1.3523
9/5/1986	155.4	8/27/1986	1.48	7/22/2014	1.3465
9/8/1986	156.15	8/28/1986	1.48	7/23/2014	1.3462
9/9/1986	155.7	8/29/1986	1.49	7/24/2014	1.3461
9/10/1986	154.8	9/2/1986	1.49	7/25/2014	1.3429
9/11/1986	156.4	9/3/1986	1.5	7/28/2014	1.3438
9/12/1986	155.35	9/4/1986	1.5	7/29/2014	1.3407
9/15/1986	155.18	9/5/1986	1.5	7/30/2014	1.3395
9/16/1986	156.35	9/8/1986	1.49	7/31/2014	1.3388
9/17/1986	154.8	9/9/1986	1.48	8/1/2014	1.3429
9/18/1986	153.65	9/10/1986	1.48	8/4/2014	1.342
9/19/1986	152	9/11/1986	1.47	8/5/2014	1.3375
9/22/1986	153.6	9/12/1986	1.48	8/6/2014	1.3382
9/23/1986	154.66	9/15/1986	1.48	8/7/2014	1.3362
9/24/1986	154.57	9/16/1986	1.48	8/8/2014	1.3385
9/25/1986	154.55	9/17/1986	1.48	8/11/2014	1.3383
9/26/1986	154.35	9/18/1986	1.47	8/12/2014	1.3368
9/29/1986	153.65	9/19/1986	1.48	8/13/2014	1.3362
9/30/1986	154.35	9/22/1986	1.46	8/14/2014	1.3365
10/1/1986	154.15	9/23/1986	1.45	8/15/2014	1.3397
10/2/1986	153.92	9/24/1986	1.45	8/18/2014	1.3362
10/3/1986	154.17	9/25/1986	1.43	8/19/2014	1.3319
10/6/1986	154.06	9/26/1986	1.44	8/20/2014	1.326
10/7/1986	154.07	9/29/1986	1.43	8/21/2014	1.3281
10/8/1986	154.35	9/30/1986	1.45	8/22/2014	1.324
10/9/1986	154.95	10/1/1986	1.44	8/25/2014	1.3194
10/10/1986	154.45	10/2/1986	1.43	8/26/2014	1.3168
10/14/1986	153.97	10/3/1986	1.44	8/27/2014	1.3192
10/15/1986	154.2	10/6/1986	1.44	8/28/2014	1.3181
10/16/1986	154.2	10/7/1986	1.43	8/29/2014	1.3134
10/17/1986	154.23	10/8/1986	1.42	9/2/2014	1.3132
10/20/1986	154.75	10/9/1986	1.42	9/3/2014	1.315
10/21/1986	155.16	10/10/1986	1.43	9/4/2014	1.2943
10/22/1986	155.8	10/14/1986	1.44	9/5/2014	1.2953
10/23/1986	158.13	10/15/1986	1.44	9/8/2014	1.2894

10/24/1986	161.35	10/16/1986	1.44	9/9/2014	1.2938
10/27/1986	160.7	10/17/1986	1.43	9/10/2014	1.2916
10/28/1986	160.1	10/20/1986	1.43	9/11/2014	1.2919
10/29/1986	160.5	10/21/1986	1.44	9/12/2014	1.296
10/30/1986	161.78	10/22/1986	1.43	9/15/2014	1.294
10/31/1986	163.4	10/23/1986	1.42	9/16/2014	1.2957
11/3/1986	164	10/24/1986	1.41	9/17/2014	1.2862
11/4/1986	163.92	10/27/1986	1.41	9/18/2014	1.2922
11/5/1986	164.5	10/28/1986	1.42	9/19/2014	1.2831
11/6/1986	163.3	10/29/1986	1.41	9/22/2014	1.2849
11/7/1986	163.2	10/30/1986	1.4	9/23/2014	1.2849
11/10/1986	162.85	10/31/1986	1.41	9/24/2014	1.2779
11/12/1986	160.62	11/3/1986	1.41	9/25/2014	1.275
11/13/1986	160.9	11/4/1986	1.41	9/26/2014	1.268
11/14/1986	161.45	11/5/1986	1.42	9/29/2014	1.2685
11/17/1986	162.82	11/6/1986	1.43	9/30/2014	1.263
11/18/1986	162.8	11/7/1986	1.43	10/1/2014	1.2624
11/19/1986	162.4	11/10/1986	1.44	10/2/2014	1.2668
11/20/1986	162.75	11/12/1986	1.43	10/3/2014	1.2514
11/21/1986	164.05	11/13/1986	1.42	10/6/2014	1.2653
11/24/1986	164.18	11/14/1986	1.43	10/7/2014	1.2668
11/25/1986	162.55	11/17/1986	1.43	10/8/2014	1.2733
11/26/1986	162.95	11/18/1986	1.42	10/9/2014	1.2689
11/28/1986	162.05	11/19/1986	1.42	10/10/2014	1.2622
12/1/1986	162.25	11/20/1986	1.41	10/13/2014	1.2745
12/2/1986	162	11/21/1986	1.42	10/14/2014	1.266
12/3/1986	162.26	11/24/1986	1.42	10/15/2014	1.2837
12/4/1986	162.77	11/25/1986	1.42	10/16/2014	1.2808
12/5/1986	162.42	11/26/1986	1.43	10/17/2014	1.2758
12/8/1986	162.4	11/28/1986	1.43	10/20/2014	1.2799
12/9/1986	162.6	12/1/1986	1.44	10/21/2014	1.2715
12/10/1986	162.75	12/2/1986	1.43	10/22/2014	1.2644
12/11/1986	162.7	12/3/1986	1.43	10/23/2014	1.2646
12/12/1986	163.05	12/4/1986	1.43	10/24/2014	1.2668
12/15/1986	163.25	12/5/1986	1.43	10/27/2014	1.2696
12/16/1986	163.95	12/8/1986	1.42	10/28/2014	1.2732
12/17/1986	163.65	12/9/1986	1.42	10/29/2014	1.2632
12/18/1986	163	12/10/1986	1.43	10/30/2014	1.2612
12/19/1986	162.2	12/11/1986	1.42	10/31/2014	1.2524
12/22/1986	162.75	12/12/1986	1.43	11/3/2014	1.2482
12/23/1986	162.7	12/15/1986	1.43	11/4/2014	1.2545
12/24/1986	161.45	12/16/1986	1.43	11/5/2014	1.2485
12/26/1986	159.75	12/17/1986	1.43	11/6/2014	1.2373
12/29/1986	159.05	12/18/1986	1.43	11/7/2014	1.2451

12/30/1986	159.9	12/19/1986	1.43	11/10/2014	1.2419
12/31/1986	158.3	12/22/1986	1.44	11/11/2014	1.2472
1/2/1987	158.25	12/23/1986	1.45	11/12/2014	1.2438
1/5/1987	159.4	12/24/1986	1.46	11/13/2014	1.2473
1/6/1987	158.78	12/26/1986	1.46	11/14/2014	1.2521
1/7/1987	158.05	12/29/1986	1.47	11/17/2014	1.2449
1/8/1987	158.23	12/30/1986	1.47	11/18/2014	1.2534
1/9/1987	158.2	12/31/1986	1.48	11/19/2014	1.2552
1/12/1987	156.77	1/2/1987	1.49	11/20/2014	1.2539
1/13/1987	155.75	1/5/1987	1.47	11/21/2014	1.2391
1/14/1987	152.8	1/6/1987	1.48	11/24/2014	1.244
1/15/1987	153.55	1/7/1987	1.47	11/25/2014	1.2473
1/16/1987	153.4	1/8/1987	1.48	11/26/2014	1.2506
1/20/1987	152.68	1/9/1987	1.48	11/28/2014	1.2448
1/21/1987	153.95	1/12/1987	1.49	12/1/2014	1.2469
1/22/1987	151.9	1/13/1987	1.49	12/2/2014	1.2381
1/23/1987	153.08	1/14/1987	1.51	12/3/2014	1.231
1/26/1987	152.65	1/15/1987	1.5	12/4/2014	1.2379
1/27/1987	151.65	1/16/1987	1.52	12/5/2014	1.2285
1/28/1987	151.75	1/20/1987	1.52	12/8/2014	1.2317
1/29/1987	152.1	1/21/1987	1.52	12/9/2014	1.2373
1/30/1987	153.65	1/22/1987	1.53	12/10/2014	1.2446
2/2/1987	152.57	1/23/1987	1.52	12/11/2014	1.241
2/3/1987	152.5	1/26/1987	1.53	12/12/2014	1.2456
2/4/1987	152.8	1/27/1987	1.54	12/15/2014	1.2437
2/5/1987	153.63	1/28/1987	1.54	12/16/2014	1.2508
2/6/1987	154.45	1/29/1987	1.54	12/17/2014	1.2343
2/9/1987	152.55	1/30/1987	1.51	12/18/2014	1.2285
2/10/1987	152.4	2/2/1987	1.52	12/19/2014	1.2228
2/11/1987	153.7	2/3/1987	1.53	12/22/2014	1.2228
2/12/1987	154.1	2/4/1987	1.52	12/23/2014	1.2171
2/13/1987	153.7	2/5/1987	1.52	12/24/2014	1.2194
2/17/1987	153.22	2/6/1987	1.51	12/26/2014	1.2175
2/18/1987	153.85	2/9/1987	1.52	12/29/2014	1.2154
2/19/1987	154.13	2/10/1987	1.54	12/30/2014	1.2156
2/20/1987	153.65	2/11/1987	1.52	12/31/2014	1.2097
2/23/1987	153.68	2/12/1987	1.52	1/2/2015	1.2
2/24/1987	153.78	2/13/1987	1.52	1/5/2015	1.1932
2/25/1987	153.6	2/17/1987	1.53	1/6/2015	1.1891
2/26/1987	153.15	2/18/1987	1.53	1/7/2015	1.1839
2/27/1987	153.27	2/19/1987	1.53	1/8/2015	1.1794
3/2/1987	153.5	2/20/1987	1.53	1/9/2015	1.1839
3/3/1987	153.65	2/23/1987	1.54	1/12/2015	1.1833
3/4/1987	153.71	2/24/1987	1.54	1/13/2015	1.1772

3/5/1987	153.2	2/25/1987	1.54	1/14/2015	1.1786
3/6/1987	153.47	2/26/1987	1.54	1/15/2015	1.163
3/9/1987	153.8	2/27/1987	1.55	1/16/2015	1.1567
3/10/1987	153.65	3/2/1987	1.56	1/20/2015	1.1548
3/11/1987	153.82	3/3/1987	1.56	1/21/2015	1.1609
3/12/1987	153.63	3/4/1987	1.56	1/22/2015	1.1364
3/13/1987	152.65	3/5/1987	1.58	1/23/2015	1.1207
3/16/1987	151.65	3/6/1987	1.59	1/26/2015	1.1238
3/17/1987	151.95	3/9/1987	1.59	1/27/2015	1.138
3/18/1987	151.95	3/10/1987	1.58	1/28/2015	1.1286
3/19/1987	151.48	3/11/1987	1.59	1/29/2015	1.1319
3/20/1987	151.7	3/12/1987	1.59	1/30/2015	1.1283
3/23/1987	150.25	3/13/1987	1.58	2/2/2015	1.1337
3/24/1987	149.32	3/16/1987	1.58	2/3/2015	1.1477
3/25/1987	149.15	3/17/1987	1.6	2/4/2015	1.1342
3/26/1987	149.2	3/18/1987	1.61	2/5/2015	1.1475
3/27/1987	147.72	3/19/1987	1.6	2/6/2015	1.1312
3/30/1987	146.4	3/20/1987	1.6	2/9/2015	1.1323
3/31/1987	145.68	3/23/1987	1.62	2/10/2015	1.1317
4/1/1987	146.82	3/24/1987	1.61	2/11/2015	1.1333
4/2/1987	146.5	3/25/1987	1.61	2/12/2015	1.1402
4/3/1987	146.2	3/26/1987	1.61	2/13/2015	1.1389
4/6/1987	146.1	3/27/1987	1.6	2/17/2015	1.1409
4/7/1987	145.35	3/30/1987	1.61	2/18/2015	1.1396
4/8/1987	146.6	3/31/1987	1.61	2/19/2015	1.1366
4/9/1987	144.7	4/1/1987	1.6	2/20/2015	1.1379
4/10/1987	142.55	4/2/1987	1.61	2/23/2015	1.1334
4/13/1987	142.65	4/3/1987	1.61	2/24/2015	1.1339
4/14/1987	141.13	4/6/1987	1.62	2/25/2015	1.136
4/15/1987	141.75	4/7/1987	1.62	2/26/2015	1.1197
4/16/1987	143	4/8/1987	1.61	2/27/2015	1.1193
4/17/1987	143.2	4/9/1987	1.62	3/2/2015	1.1182
4/20/1987	142.4	4/10/1987	1.63	3/3/2015	1.1175
4/21/1987	142.35	4/13/1987	1.62	3/4/2015	1.1078
4/22/1987	142.35	4/14/1987	1.63	3/5/2015	1.1028
4/23/1987	141.2	4/15/1987	1.63	3/6/2015	1.0843
4/24/1987	139.75	4/16/1987	1.63	3/9/2015	1.0847
4/27/1987	138.4	4/17/1987	1.63	3/10/2015	1.0698
4/28/1987	139.9	4/20/1987	1.63	3/11/2015	1.0545
4/29/1987	140.2	4/21/1987	1.63	3/12/2015	1.0634
4/30/1987	140.67	4/22/1987	1.63	3/13/2015	1.0493
5/1/1987	140.35	4/23/1987	1.64	3/16/2015	1.0563
5/4/1987	139.1	4/24/1987	1.66	3/17/2015	1.0594
5/5/1987	138.67	4/27/1987	1.67	3/18/2015	1.0869

5/6/1987	139.2	4/28/1987	1.65	3/19/2015	1.0654
5/7/1987	139.4	4/29/1987	1.66	3/20/2015	1.0817
5/8/1987	139.6	4/30/1987	1.66	3/23/2015	1.0946
5/11/1987	139.5	5/1/1987	1.67	3/24/2015	1.0923
5/12/1987	139.6	5/4/1987	1.68	3/25/2015	1.0969
5/13/1987	139.76	5/5/1987	1.69	3/26/2015	1.0882
5/14/1987	139.5	5/6/1987	1.68	3/27/2015	1.089
5/15/1987	139.8	5/7/1987	1.68	3/30/2015	1.0832
5/18/1987	139.95	5/8/1987	1.67	3/31/2015	1.0738
5/19/1987	140	5/11/1987	1.66	4/1/2015	1.0761
5/20/1987	139.78	5/12/1987	1.67	4/2/2015	1.0879
5/21/1987	140.45	5/13/1987	1.67	4/6/2015	1.0923
5/22/1987	140.6	5/14/1987	1.68	4/7/2015	1.0815
5/26/1987	143.3	5/15/1987	1.68	4/8/2015	1.0779
5/27/1987	143.52	5/18/1987	1.68	4/9/2015	1.0658
5/28/1987	143.4	5/19/1987	1.68	4/10/2015	1.0603
5/29/1987	144.1	5/20/1987	1.68	4/13/2015	1.0564
6/1/1987	145.45	5/21/1987	1.68	4/14/2015	1.0652
6/2/1987	142.25	5/22/1987	1.67	4/15/2015	1.0685
6/3/1987	142.8	5/26/1987	1.63	4/16/2015	1.076
6/4/1987	144.3	5/27/1987	1.61	4/17/2015	1.0808
6/5/1987	143.8	5/28/1987	1.63	4/20/2015	1.0736
6/8/1987	143.45	5/29/1987	1.63	4/21/2015	1.0734
6/9/1987	142.5	6/1/1987	1.62	4/22/2015	1.0724
6/10/1987	142.45	6/2/1987	1.64	4/23/2015	1.0823
6/11/1987	142.55	6/3/1987	1.64	4/24/2015	1.087
6/12/1987	143.85	6/4/1987	1.62	4/27/2015	1.0887
6/15/1987	144.8	6/5/1987	1.63	4/28/2015	1.0981
6/16/1987	144.45	6/8/1987	1.64	4/29/2015	1.1125
6/17/1987	144.65	6/9/1987	1.66	4/30/2015	1.1221
6/18/1987	144.6	6/10/1987	1.66	5/1/2015	1.1198
6/19/1987	145.05	6/11/1987	1.66	5/4/2015	1.1148
6/22/1987	145.9	6/12/1987	1.65	5/5/2015	1.1184
6/23/1987	146.03	6/15/1987	1.63	5/6/2015	1.1347
6/24/1987	145.08	6/16/1987	1.63	5/7/2015	1.1265
6/25/1987	146.33	6/17/1987	1.63	5/8/2015	1.1209
6/26/1987	146.3	6/18/1987	1.63	5/11/2015	1.1153
6/29/1987	146.7	6/19/1987	1.62	5/12/2015	1.1213
6/30/1987	146.8	6/22/1987	1.6	5/13/2015	1.1351
7/1/1987	146.85	6/23/1987	1.6	5/14/2015	1.1407
7/2/1987	147.3	6/24/1987	1.62	5/15/2015	1.1445
7/3/1987	148.82	6/25/1987	1.61	5/18/2015	1.1313
7/6/1987	149.13	6/26/1987	1.61	5/19/2015	1.1148
7/7/1987	149.7	6/29/1987	1.6	5/20/2015	1.1095

7/8/1987	150.57	6/30/1987	1.61	5/21/2015	1.1112
7/9/1987	149.98	7/1/1987	1.62	5/22/2015	1.1015
7/10/1987	150.65	7/2/1987	1.62	5/26/2015	1.0874
7/13/1987	150.98	7/3/1987	1.61	5/27/2015	1.0904
7/14/1987	151.08	7/6/1987	1.62	5/28/2015	1.0949
7/15/1987	148.65	7/7/1987	1.62	5/29/2015	1.0986
7/16/1987	150.55	7/8/1987	1.62	6/1/2015	1.0927
7/17/1987	152.76	7/9/1987	1.62	6/2/2015	1.1151
7/20/1987	152.85	7/10/1987	1.61	6/3/2015	1.1275
7/21/1987	152.66	7/13/1987	1.62	6/4/2015	1.1238
7/22/1987	152.34	7/14/1987	1.61	6/5/2015	1.1114
7/23/1987	150.78	7/15/1987	1.63	6/8/2015	1.1291
7/24/1987	149.95	7/16/1987	1.63	6/9/2015	1.1283
7/27/1987	150.45	7/17/1987	1.61	6/10/2015	1.1324
7/28/1987	150.38	7/20/1987	1.6	6/11/2015	1.1258
7/29/1987	150.78	7/21/1987	1.6	6/12/2015	1.1266
7/30/1987	149.65	7/22/1987	1.6	6/15/2015	1.1283
7/31/1987	149.9	7/23/1987	1.6	6/16/2015	1.1248
8/3/1987	150.5	7/24/1987	1.6	6/17/2015	1.1337
8/4/1987	152.1	7/27/1987	1.6	6/18/2015	1.1359
8/5/1987	150.75	7/28/1987	1.6	6/19/2015	1.1352
8/6/1987	151.45	7/29/1987	1.6	6/22/2015	1.1341
8/7/1987	151.57	7/30/1987	1.59	6/23/2015	1.1167
8/10/1987	151.12	7/31/1987	1.59	6/24/2015	1.1205
8/11/1987	151.77	8/3/1987	1.58	6/25/2015	1.1205
8/12/1987	151.25	8/4/1987	1.57	6/26/2015	1.1167
8/13/1987	151.45	8/5/1987	1.58	6/29/2015	1.1236
8/14/1987	150	8/6/1987	1.58	6/30/2015	1.1147
8/17/1987	149.92	8/7/1987	1.57	7/1/2015	1.1053
8/18/1987	146.07	8/10/1987	1.57	7/2/2015	1.1084
8/19/1987	145.1	8/11/1987	1.57	7/3/2015	1.1114
8/20/1987	144.15	8/12/1987	1.58	7/6/2015	1.1056
8/21/1987	142.75	8/13/1987	1.58	7/7/2015	1.1011
8/24/1987	142	8/14/1987	1.59	7/8/2015	1.1077
8/25/1987	143.22	8/17/1987	1.59	7/9/2015	1.1036
8/26/1987	143.05	8/18/1987	1.62	7/10/2015	1.1162
8/27/1987	142.05	8/19/1987	1.62	7/13/2015	1.1002
8/28/1987	142	8/20/1987	1.62	7/14/2015	1.1009
8/31/1987	141.75	8/21/1987	1.63	7/15/2015	1.095
9/1/1987	141.83	8/24/1987	1.63	7/16/2015	1.0875
9/2/1987	141.03	8/25/1987	1.62	7/17/2015	1.083
9/3/1987	141.03	8/26/1987	1.62	7/20/2015	1.0825
9/4/1987	141.75	8/27/1987	1.63	7/21/2015	1.0935
9/8/1987	141.75	8/28/1987	1.63	7/22/2015	1.0929

9/9/1987	141.6	8/31/1987	1.63	7/23/2015	1.0984
9/10/1987	142.57	9/1/1987	1.64	7/24/2015	1.0984
9/11/1987	142.8	9/2/1987	1.65	7/27/2015	1.1088
9/14/1987	144.5	9/3/1987	1.66	7/28/2015	1.106
9/15/1987	144.05	9/4/1987	1.65	7/29/2015	1.0984
9/16/1987	144.36	9/8/1987	1.66	7/30/2015	1.0932
9/17/1987	143.4	9/9/1987	1.65	7/31/2015	1.0984
9/18/1987	142.67	9/10/1987	1.64	8/3/2015	1.095
9/21/1987	143.55	9/11/1987	1.65	8/4/2015	1.0881
9/22/1987	144.15	9/14/1987	1.64	8/5/2015	1.0906
9/23/1987	143.9	9/15/1987	1.64	8/6/2015	1.0925
9/24/1987	143.73	9/16/1987	1.65	8/7/2015	1.0967
9/25/1987	143.67	9/17/1987	1.65	8/10/2015	1.1019
9/28/1987	144.07	9/18/1987	1.66	8/11/2015	1.1042
9/29/1987	146.2	9/21/1987	1.65	8/12/2015	1.1159
9/30/1987	146.5	9/22/1987	1.64	8/13/2015	1.115
10/1/1987	146.9	9/23/1987	1.64	8/14/2015	1.1109
10/2/1987	146.4	9/24/1987	1.64	8/17/2015	1.1078
10/5/1987	146.85	9/25/1987	1.64	8/18/2015	1.1024
10/6/1987	146.71	9/28/1987	1.64	8/19/2015	1.112
10/7/1987	145.65	9/29/1987	1.63	8/20/2015	1.1242
10/8/1987	144.89	9/30/1987	1.62	8/21/2015	1.1386
10/9/1987	143.85	10/1/1987	1.62	8/24/2015	1.1619
10/13/1987	143.75	10/2/1987	1.62	8/25/2015	1.1517
10/14/1987	142.75	10/5/1987	1.62	8/26/2015	1.1314
10/15/1987	142.15	10/6/1987	1.63	8/27/2015	1.1246
10/16/1987	142.75	10/7/1987	1.64	8/28/2015	1.1185
10/19/1987	141.83	10/8/1987	1.64	8/31/2015	1.1211
10/20/1987	143.9	10/9/1987	1.65	9/1/2015	1.1315
10/21/1987	144.2	10/13/1987	1.65	9/2/2015	1.1227
10/22/1987	144.68	10/14/1987	1.65	9/3/2015	1.1123
10/23/1987	142.85	10/15/1987	1.66	9/4/2015	1.1149
10/26/1987	142.2	10/16/1987	1.66	9/7/2015	1.117
10/27/1987	141.58	10/19/1987	1.68	9/8/2015	1.1203
10/28/1987	139.18	10/20/1987	1.65	9/9/2015	1.1207
10/29/1987	138.25	10/21/1987	1.65	9/10/2015	1.128
10/30/1987	138.4	10/22/1987	1.65	9/11/2015	1.1338
11/2/1987	137	10/23/1987	1.68	9/14/2015	1.1317
11/3/1987	137.38	10/26/1987	1.69	9/15/2015	1.1269
11/4/1987	137.28	10/27/1987	1.7	9/16/2015	1.129
11/5/1987	134.7	10/28/1987	1.71	9/17/2015	1.1435
11/6/1987	135.4	10/29/1987	1.72	9/18/2015	1.1298
11/9/1987	134.3	10/30/1987	1.72	9/21/2015	1.119
11/10/1987	134.55	11/2/1987	1.74	9/22/2015	1.112

11/12/1987	136.45	11/3/1987	1.74	9/23/2015	1.1186
11/13/1987	135.85	11/4/1987	1.75	9/24/2015	1.123
11/16/1987	136.6	11/5/1987	1.78	9/25/2015	1.1195
11/17/1987	135.72	11/6/1987	1.78	9/28/2015	1.1244
11/18/1987	135.55	11/9/1987	1.79	9/29/2015	1.1249
11/19/1987	135.15	11/10/1987	1.79	9/30/2015	1.1177
11/20/1987	135.45	11/12/1987	1.76	10/1/2015	1.1195
11/23/1987	134.73	11/13/1987	1.77	10/2/2015	1.1216
11/24/1987	135.52	11/16/1987	1.75	10/5/2015	1.1188
11/25/1987	134.8	11/17/1987	1.76	10/6/2015	1.1272
11/27/1987	133.7	11/18/1987	1.77	10/7/2015	1.1237
11/30/1987	132.42	11/19/1987	1.78	10/8/2015	1.1276
12/1/1987	133	11/20/1987	1.78	10/9/2015	1.1358
12/2/1987	132.7	11/23/1987	1.79	10/12/2015	1.1358
12/3/1987	132.9	11/24/1987	1.77	10/13/2015	1.1379
12/4/1987	132.85	11/25/1987	1.79	10/14/2015	1.1474
12/7/1987	132.8	11/27/1987	1.81	10/15/2015	1.1386
12/8/1987	132.72	11/30/1987	1.83	10/16/2015	1.1348
12/9/1987	132.4	12/1/1987	1.82	10/19/2015	1.1327
12/10/1987	129.4	12/2/1987	1.81	10/20/2015	1.1346
12/11/1987	128.5	12/3/1987	1.81	10/21/2015	1.1339
12/14/1987	128.02	12/4/1987	1.8	10/22/2015	1.1109
12/15/1987	127.6	12/7/1987	1.79	10/23/2015	1.1018
12/16/1987	127.28	12/8/1987	1.8	10/26/2015	1.1058
12/17/1987	126.25	12/9/1987	1.8	10/27/2015	1.1051
12/18/1987	127.1	12/10/1987	1.83	10/28/2015	1.0923
12/21/1987	127.08	12/11/1987	1.84	10/29/2015	1.0977
12/22/1987	126.55	12/14/1987	1.84	10/30/2015	1.1006
12/23/1987	126.75	12/15/1987	1.83	11/2/2015	1.1016
12/24/1987	126.12	12/16/1987	1.83	11/3/2015	1.0964
12/28/1987	123.15	12/17/1987	1.84	11/4/2015	1.0866
12/29/1987	123.5	12/18/1987	1.83	11/5/2015	1.0884
12/30/1987	123.4	12/21/1987	1.83	11/6/2015	1.0741
12/31/1987	121.25	12/22/1987	1.83	11/9/2015	1.0752
1/4/1988	122.7	12/23/1987	1.82	11/10/2015	1.0724
1/5/1988	126.9	12/24/1987	1.83	11/11/2015	1.0743
1/6/1988	129.65	12/28/1987	1.86	11/12/2015	1.0814
1/7/1988	128.58	12/29/1987	1.86	11/13/2015	1.0773
1/8/1988	129.15	12/30/1987	1.86	11/16/2015	1.0686
1/11/1988	128.2	12/31/1987	1.89	11/17/2015	1.0642
1/12/1988	127.38	1/4/1988	1.88	11/18/2015	1.066
1/13/1988	126.65	1/5/1988	1.83	11/19/2015	1.0734
1/14/1988	126.73	1/6/1988	1.81	11/20/2015	1.0646
1/15/1988	130.5	1/7/1988	1.82	11/23/2015	1.0636

1/19/1988	128.6	1/8/1988	1.81	11/24/2015	1.0643
1/20/1988	127.75	1/11/1988	1.82	11/25/2015	1.0624
1/21/1988	127.2	1/12/1988	1.82	11/26/2015	1.061
1/22/1988	127.85	1/13/1988	1.83	11/27/2015	1.0593
1/25/1988	127.78	1/14/1988	1.81	11/30/2015	1.0565
1/26/1988	127.88	1/15/1988	1.78	12/1/2015	1.0633
1/27/1988	127.6	1/19/1988	1.78	12/2/2015	1.0615
1/28/1988	127.17	1/20/1988	1.79	12/3/2015	1.094
1/29/1988	127.75	1/21/1988	1.8	12/4/2015	1.0881
2/1/1988	129.38	1/22/1988	1.78	12/7/2015	1.0837
2/2/1988	128.28	1/25/1988	1.77	12/8/2015	1.0892
2/3/1988	127.9	1/26/1988	1.77	12/9/2015	1.1025
2/4/1988	128.5	1/27/1988	1.78	12/10/2015	1.0941
2/5/1988	129.05	1/28/1988	1.78	12/11/2015	1.0986
2/8/1988	128.6	1/29/1988	1.77	12/14/2015	1.0992
2/9/1988	129.18	2/1/1988	1.76	12/15/2015	1.0931
2/10/1988	129.02	2/2/1988	1.77	12/16/2015	1.0912
2/11/1988	129.14	2/3/1988	1.77	12/17/2015	1.0826
2/12/1988	131.15	2/4/1988	1.76	12/18/2015	1.0868
2/16/1988	130.25	2/5/1988	1.76	12/21/2015	1.0915
2/17/1988	130.3	2/8/1988	1.75	12/22/2015	1.0957
2/18/1988	130.23	2/9/1988	1.75	12/23/2015	1.0912
2/19/1988	130.05	2/10/1988	1.76	12/24/2015	1.0963
2/22/1988	129.28	2/11/1988	1.76	12/25/2015	1.096
2/23/1988	128.78	2/12/1988	1.74	12/28/2015	1.0968
2/24/1988	128.8	2/16/1988	1.75	12/29/2015	1.092
2/25/1988	128.8	2/17/1988	1.75	12/30/2015	1.0933
2/26/1988	128.19	2/18/1988	1.74	12/31/2015	1.0862
2/29/1988	128.45	2/19/1988	1.75	1/1/2016	1.0856
3/1/1988	128.27	2/22/1988	1.76	1/4/2016	1.0831
3/2/1988	129.2	2/23/1988	1.77	1/5/2016	1.0748
3/3/1988	129.25	2/24/1988	1.76	1/6/2016	1.0781
3/4/1988	128.75	2/25/1988	1.76	1/7/2016	1.0932
3/7/1988	128.17	2/26/1988	1.77	1/8/2016	1.0922
3/8/1988	128.09	2/29/1988	1.77	1/11/2016	1.0859
3/9/1988	128.02	3/1/1988	1.78	1/12/2016	1.0858
3/10/1988	128.1	3/2/1988	1.77	1/13/2016	1.0877
3/11/1988	127.38	3/3/1988	1.77	1/14/2016	1.0865
3/14/1988	126.92	3/4/1988	1.77	1/15/2016	1.0916
3/15/1988	127.15	3/7/1988	1.82	1/18/2016	1.0892
3/16/1988	127.43	3/8/1988	1.84	1/19/2016	1.0908
3/17/1988	128.65	3/9/1988	1.85	1/20/2016	1.089
3/18/1988	128.35	3/10/1988	1.84	1/21/2016	1.0874
3/21/1988	127.08	3/11/1988	1.85	1/22/2016	1.0796

3/22/1988	127.12	3/14/1988	1.85	1/25/2016	1.0849
3/23/1988	126.8	3/15/1988	1.85	1/26/2016	1.087
3/24/1988	125.75	3/16/1988	1.85	1/27/2016	1.0893
3/25/1988	125.35	3/17/1988	1.83	1/28/2016	1.094
3/28/1988	124.2	3/18/1988	1.82	1/29/2016	1.0831
3/29/1988	124.65	3/21/1988	1.83	2/1/2016	1.0888
3/30/1988	124.84	3/22/1988	1.83	2/2/2016	1.0919
3/31/1988	124.1	3/23/1988	1.84	2/3/2016	1.1105
4/1/1988	124	3/24/1988	1.84	2/4/2016	1.1209
4/4/1988	124.4	3/25/1988	1.84	2/5/2016	1.1158
4/5/1988	125.18	3/28/1988	1.86	2/8/2016	1.1193
4/6/1988	125.5	3/29/1988	1.87	2/9/2016	1.1293
4/7/1988	125.82	3/30/1988	1.88	2/10/2016	1.1292
4/8/1988	125.55	3/31/1988	1.89	2/11/2016	1.1323
4/11/1988	126.68	4/1/1988	1.89	2/12/2016	1.1256
4/12/1988	126.56	4/4/1988	1.89	2/15/2016	1.1156
4/13/1988	126.33	4/5/1988	1.88	2/16/2016	1.1144
4/14/1988	123.65	4/6/1988	1.88	2/17/2016	1.1128
4/15/1988	123.88	4/7/1988	1.87	2/18/2016	1.1107
4/18/1988	124.06	4/8/1988	1.88	2/19/2016	1.113
4/19/1988	124.18	4/11/1988	1.85	2/22/2016	1.103
4/20/1988	123.98	4/12/1988	1.85	2/23/2016	1.102
4/21/1988	124.15	4/13/1988	1.84	2/24/2016	1.1013
4/22/1988	124.7	4/14/1988	1.88	2/25/2016	1.1018
4/25/1988	124.82	4/15/1988	1.89	2/26/2016	1.0934
4/26/1988	124.79	4/18/1988	1.91	2/29/2016	1.0873
4/27/1988	125.1	4/19/1988	1.89	3/1/2016	1.0868
4/28/1988	124.6	4/20/1988	1.89	3/2/2016	1.0868
4/29/1988	124.92	4/21/1988	1.9	3/3/2016	1.0957
5/2/1988	124.95	4/22/1988	1.89	3/4/2016	1.1005
5/3/1988	124.88	4/25/1988	1.87	3/7/2016	1.1014
5/4/1988	125	4/26/1988	1.88	3/8/2016	1.1011
5/5/1988	124.65	4/27/1988	1.88	3/9/2016	1.0999
5/6/1988	124.88	4/28/1988	1.87	3/10/2016	1.1177
5/9/1988	124.82	4/29/1988	1.88	3/11/2016	1.1156
5/10/1988	124.44	5/2/1988	1.87	3/14/2016	1.1103
5/11/1988	124.25	5/3/1988	1.87	3/15/2016	1.1109
5/12/1988	124.39	5/4/1988	1.86	3/16/2016	1.1224
5/13/1988	124.68	5/5/1988	1.87	3/17/2016	1.1318
5/16/1988	124.95	5/6/1988	1.86	3/18/2016	1.127
5/17/1988	125.73	5/9/1988	1.88	3/21/2016	1.1241
5/18/1988	125.4	5/10/1988	1.88	3/22/2016	1.1217
5/19/1988	124.87	5/11/1988	1.89	3/23/2016	1.1181
5/20/1988	124.84	5/12/1988	1.88	3/24/2016	1.1174

5/23/1988	124.55	5/13/1988	1.89	3/25/2016	1.1167
5/24/1988	124.35	5/16/1988	1.89	3/28/2016	1.1196
5/25/1988	124.35	5/17/1988	1.86	3/29/2016	1.1291
5/26/1988	124.44	5/18/1988	1.86	3/30/2016	1.1338
5/27/1988	125	5/19/1988	1.87	3/31/2016	1.138
5/31/1988	125.11	5/20/1988	1.86	4/1/2016	1.1391
6/1/1988	125.2	5/23/1988	1.87	4/4/2016	1.1391
6/2/1988	126.55	5/24/1988	1.87	4/5/2016	1.1384
6/3/1988	125.97	5/25/1988	1.86	4/6/2016	1.1399
6/6/1988	126.18	5/26/1988	1.86	4/7/2016	1.1378
6/7/1988	125.72	5/27/1988	1.86	4/8/2016	1.1399
6/8/1988	125.25	5/31/1988	1.84	4/11/2016	1.1408
6/9/1988	125.2	6/1/1988	1.82	4/12/2016	1.1386
6/10/1988	124.92	6/2/1988	1.8	4/13/2016	1.1274
6/13/1988	125.2	6/3/1988	1.79	4/14/2016	1.1268
6/14/1988	126.4	6/6/1988	1.8	4/15/2016	1.1284
6/15/1988	126.27	6/7/1988	1.81	4/18/2016	1.1313
6/16/1988	125.78	6/8/1988	1.82	4/19/2016	1.1358
6/17/1988	125.87	6/9/1988	1.81	4/20/2016	1.1297
6/20/1988	126.25	6/10/1988	1.82	4/21/2016	1.1288
6/21/1988	126.47	6/13/1988	1.82	4/22/2016	1.1222
6/22/1988	128.63	6/14/1988	1.79	4/25/2016	1.1268
6/23/1988	128.67	6/15/1988	1.79	4/26/2016	1.1297
6/24/1988	130.6	6/16/1988	1.79	4/27/2016	1.1322
6/27/1988	130.88	6/17/1988	1.78	4/28/2016	1.1352
6/28/1988	130.95	6/20/1988	1.78	4/29/2016	1.1451
6/29/1988	133.75	6/21/1988	1.79	5/2/2016	1.1534
6/30/1988	133.53	6/22/1988	1.77	5/3/2016	1.1496
7/1/1988	134.1	6/23/1988	1.76	5/4/2016	1.1487
7/5/1988	134.29	6/24/1988	1.73	5/5/2016	1.1405
7/6/1988	133.6	6/27/1988	1.7	5/6/2016	1.1404
7/7/1988	131.77	6/28/1988	1.72	5/9/2016	1.1383
7/8/1988	133.23	6/29/1988	1.71	5/10/2016	1.1372
7/11/1988	132.9	6/30/1988	1.71	5/11/2016	1.1426
7/12/1988	132.63	7/1/1988	1.7	5/12/2016	1.1377
7/13/1988	132.9	7/5/1988	1.71	5/13/2016	1.1309
7/14/1988	133.13	7/6/1988	1.71	5/16/2016	1.1321
7/15/1988	135.3	7/7/1988	1.72	5/17/2016	1.1313
7/18/1988	134.75	7/8/1988	1.7	5/18/2016	1.1216
7/19/1988	133.9	7/11/1988	1.69	5/19/2016	1.1203
7/20/1988	133.18	7/12/1988	1.7	5/20/2016	1.1224
7/21/1988	132.25	7/13/1988	1.69	5/23/2016	1.122
7/22/1988	130.7	7/14/1988	1.69	5/24/2016	1.1141
7/25/1988	132.1	7/15/1988	1.66	5/25/2016	1.1155

7/26/1988	132.55	7/18/1988	1.67	5/26/2016	1.1194
7/27/1988	131.7	7/19/1988	1.69	5/27/2016	1.1115
7/28/1988	132.4	7/20/1988	1.71	5/30/2016	1.1138
7/29/1988	133.05	7/21/1988	1.73	5/31/2016	1.1132
8/1/1988	132.8	7/22/1988	1.74	6/1/2016	1.1188
8/2/1988	132.92	7/25/1988	1.73	6/2/2016	1.1151
8/3/1988	132.87	7/26/1988	1.71	6/3/2016	1.1367
8/4/1988	133.02	7/27/1988	1.73	6/6/2016	1.1355
8/5/1988	133.68	7/28/1988	1.72	6/7/2016	1.1358
8/8/1988	133.75	7/29/1988	1.71	6/8/2016	1.1395
8/9/1988	134.75	8/1/1988	1.71	6/9/2016	1.1316
8/10/1988	134.45	8/2/1988	1.71	6/10/2016	1.1251
8/11/1988	133.86	8/3/1988	1.71	6/13/2016	1.1292
8/12/1988	133.15	8/4/1988	1.71	6/14/2016	1.1207
8/15/1988	133.25	8/5/1988	1.69	6/15/2016	1.126
8/16/1988	132.92	8/8/1988	1.7	6/16/2016	1.1225
8/17/1988	134.07	8/9/1988	1.69	6/17/2016	1.1277
8/18/1988	133.35	8/10/1988	1.69	6/20/2016	1.1314
8/19/1988	133.45	8/11/1988	1.69	6/21/2016	1.1242
8/22/1988	134.1	8/12/1988	1.72	6/22/2016	1.1296
8/23/1988	133.85	8/15/1988	1.71	6/23/2016	1.1385
8/24/1988	134.25	8/16/1988	1.72	6/24/2016	1.1117
8/25/1988	133.35	8/17/1988	1.69	6/27/2016	1.1025
8/26/1988	133.66	8/18/1988	1.7	6/28/2016	1.1065
8/29/1988	134.13	8/19/1988	1.7	6/29/2016	1.1125
8/30/1988	134.47	8/22/1988	1.68	6/30/2016	1.1106
8/31/1988	136.52	8/23/1988	1.68	7/1/2016	1.1136
9/1/1988	136.35	8/24/1988	1.68	7/4/2016	1.1154
9/2/1988	136.1	8/25/1988	1.7	7/5/2016	1.1076
9/6/1988	135.3	8/26/1988	1.69	7/6/2016	1.11
9/7/1988	133.67	8/29/1988	1.69	7/7/2016	1.1063
9/8/1988	133.87	8/30/1988	1.69	7/8/2016	1.1051
9/9/1988	133.62	8/31/1988	1.68	7/11/2016	1.1058
9/12/1988	133.5	9/1/1988	1.67	7/12/2016	1.1061
9/13/1988	133.3	9/2/1988	1.68	7/13/2016	1.109
9/14/1988	134.6	9/6/1988	1.7	7/14/2016	1.112
9/15/1988	133.67	9/7/1988	1.71	7/15/2016	1.1035
9/16/1988	134.3	9/8/1988	1.7	7/18/2016	1.1075
9/19/1988	133.55	9/9/1988	1.7	7/19/2016	1.1021
9/20/1988	133.9	9/12/1988	1.7	7/20/2016	1.1015
9/21/1988	134.25	9/13/1988	1.7	7/21/2016	1.1026
9/22/1988	134.63	9/14/1988	1.67	7/22/2016	1.0977
9/23/1988	134.47	9/15/1988	1.68	7/25/2016	1.0995
9/26/1988	134.65	9/16/1988	1.68	7/26/2016	1.0986

9/27/1988	134.45	9/19/1988	1.68	7/27/2016	1.1058
9/28/1988	134.23	9/20/1988	1.69	7/28/2016	1.1077
9/29/1988	134.36	9/21/1988	1.68	7/29/2016	1.1174
9/30/1988	133.9	9/22/1988	1.67	8/1/2016	1.1163
10/3/1988	133.65	9/23/1988	1.67	8/2/2016	1.1224
10/4/1988	133.26	9/26/1988	1.67	8/3/2016	1.1149
10/5/1988	133.5	9/27/1988	1.68	8/4/2016	1.113
10/6/1988	133.41	9/28/1988	1.69	8/5/2016	1.1086
10/7/1988	133.3	9/29/1988	1.68	8/8/2016	1.1088
10/11/1988	131.07	9/30/1988	1.69	8/9/2016	1.1117
10/12/1988	128.96	10/3/1988	1.7	8/10/2016	1.1176
10/13/1988	128.03	10/4/1988	1.69	8/11/2016	1.1137
10/14/1988	127.15	10/5/1988	1.7	8/12/2016	1.1162
10/17/1988	127.28	10/6/1988	1.69	8/15/2016	1.1184
10/18/1988	126.67	10/7/1988	1.7	8/16/2016	1.1279
10/19/1988	127.3	10/11/1988	1.72	8/17/2016	1.1289
10/20/1988	127.2	10/12/1988	1.73	8/18/2016	1.1354
10/21/1988	126.35	10/13/1988	1.75	8/19/2016	1.1325
10/24/1988	126.83	10/14/1988	1.76	8/22/2016	1.132
10/25/1988	126.7	10/17/1988	1.75	8/23/2016	1.1305
10/26/1988	125.7	10/18/1988	1.75	8/24/2016	1.1264
10/27/1988	125.9	10/19/1988	1.75	8/25/2016	1.1285
10/28/1988	125.85	10/20/1988	1.76	8/26/2016	1.1198
10/31/1988	125.5	10/21/1988	1.76	8/29/2016	1.1189
11/1/1988	125.3	10/24/1988	1.75	8/30/2016	1.1143
11/2/1988	124.6	10/25/1988	1.75	8/31/2016	1.1158
11/3/1988	124.2	10/26/1988	1.76	9/1/2016	1.1197
11/4/1988	125.32	10/27/1988	1.77	9/2/2016	1.1156
11/7/1988	124.72	10/28/1988	1.77	9/5/2016	1.1147
11/8/1988	125.57	10/31/1988	1.77	9/6/2016	1.1255
11/9/1988	124.25	11/1/1988	1.77	9/7/2016	1.1239
11/10/1988	123.98	11/2/1988	1.78	9/8/2016	1.126
11/14/1988	123.43	11/3/1988	1.78	9/9/2016	1.1233
11/15/1988	123.42	11/4/1988	1.77	9/12/2016	1.1235
11/16/1988	122.55	11/7/1988	1.78	9/13/2016	1.122
11/17/1988	122.73	11/8/1988	1.77	9/14/2016	1.125
11/18/1988	122.65	11/9/1988	1.79	9/15/2016	1.1244
11/21/1988	121.95	11/10/1988	1.8	9/16/2016	1.1155
11/22/1988	121.35	11/14/1988	1.81	9/19/2016	1.1175
11/23/1988	121.3	11/15/1988	1.81	9/20/2016	1.1151
11/25/1988	121.1	11/16/1988	1.82	9/21/2016	1.1189
11/28/1988	122.22	11/17/1988	1.82	9/22/2016	1.1208
11/29/1988	121.5	11/18/1988	1.82	9/23/2016	1.1226
11/30/1988	121.9	11/21/1988	1.82	9/26/2016	1.1254

12/1/1988	121.6	11/22/1988	1.83	9/27/2016	1.1215
12/2/1988	121.47	11/23/1988	1.84	9/28/2016	1.1217
12/5/1988	121.5	11/25/1988	1.84	9/29/2016	1.1222
12/6/1988	121.75	11/28/1988	1.84	9/30/2016	1.1235
12/7/1988	123.5	11/29/1988	1.85	10/3/2016	1.1211
12/8/1988	122.57	11/30/1988	1.85	10/4/2016	1.1204
12/9/1988	122.35	12/1/1988	1.85	10/5/2016	1.1205
12/12/1988	122.85	12/2/1988	1.86	10/6/2016	1.1151
12/13/1988	123.15	12/5/1988	1.87	10/7/2016	1.1201
12/14/1988	122.71	12/6/1988	1.87	10/10/2016	1.1139
12/15/1988	123.37	12/7/1988	1.84	10/11/2016	1.1054
12/16/1988	124.5	12/8/1988	1.85	10/12/2016	1.1007
12/19/1988	124.1	12/9/1988	1.85	10/13/2016	1.1056
12/20/1988	125.1	12/12/1988	1.84	10/14/2016	1.0972
12/21/1988	124.35	12/13/1988	1.83	10/17/2016	1.1
12/22/1988	124.71	12/14/1988	1.83	10/18/2016	1.0981
12/23/1988	124.85	12/15/1988	1.83	10/19/2016	1.0974
12/27/1988	124.85	12/16/1988	1.81	10/20/2016	1.0929
12/28/1988	125.58	12/19/1988	1.82	10/21/2016	1.0884
12/29/1988	125.85	12/20/1988	1.8	10/24/2016	1.0882
12/30/1988	125.05	12/21/1988	1.81	10/25/2016	1.0889
1/3/1989	123.6	12/22/1988	1.8	10/26/2016	1.0908
1/4/1989	125.05	12/23/1988	1.8	10/27/2016	1.0897
1/5/1989	125.59	12/27/1988	1.8	10/28/2016	1.0985
1/6/1989	126.62	12/28/1988	1.79	10/31/2016	1.0981
1/9/1989	126.45	12/29/1988	1.79	11/1/2016	1.1055
1/10/1989	126.3	12/30/1988	1.81	11/2/2016	1.1098
1/11/1989	126.13	1/3/1989	1.82	11/3/2016	1.1105
1/12/1989	126.17	1/4/1989	1.81	11/4/2016	1.1141
1/13/1989	126.7	1/5/1989	1.8	11/7/2016	1.1041
1/17/1989	127.75	1/6/1989	1.78	11/8/2016	1.1026
1/18/1989	128.5	1/9/1989	1.76	11/9/2016	1.091
1/19/1989	129.7	1/10/1989	1.76	11/10/2016	1.0893
1/20/1989	128.27	1/11/1989	1.78	11/11/2016	1.0855
1/23/1989	127.8	1/12/1989	1.78	11/14/2016	1.0737
1/24/1989	127.65	1/13/1989	1.78	11/15/2016	1.0722
1/25/1989	127.73	1/17/1989	1.77	11/16/2016	1.0691
1/26/1989	128.15	1/18/1989	1.75	11/17/2016	1.0626
1/27/1989	129.24	1/19/1989	1.75	11/18/2016	1.0588
1/30/1989	129.35	1/20/1989	1.77	11/21/2016	1.063
1/31/1989	130.5	1/23/1989	1.77	11/22/2016	1.0627
2/1/1989	129.6	1/24/1989	1.77	11/23/2016	1.0553
2/2/1989	129.15	1/25/1989	1.77	11/24/2016	1.0554
2/3/1989	129.65	1/26/1989	1.77	11/25/2016	1.0589

2/6/1989	129.65	1/27/1989	1.76	11/28/2016	1.0614
2/7/1989	129.29	1/30/1989	1.76	11/29/2016	1.065
2/8/1989	129.6	1/31/1989	1.75	11/30/2016	1.0589
2/9/1989	128.58	2/1/1989	1.75	12/1/2016	1.0661
2/10/1989	128.49	2/2/1989	1.75	12/2/2016	1.0664
2/13/1989	128.4	2/3/1989	1.74	12/5/2016	1.0764
2/14/1989	126.73	2/6/1989	1.73	12/6/2016	1.0718
2/15/1989	126.4	2/7/1989	1.74	12/7/2016	1.0753
2/16/1989	126.32	2/8/1989	1.74	12/8/2016	1.0615
2/17/1989	125.9	2/9/1989	1.75	12/9/2016	1.0561
2/21/1989	126.75	2/10/1989	1.75	12/12/2016	1.0635
2/22/1989	126.58	2/13/1989	1.75	12/13/2016	1.0626
2/23/1989	126.2	2/14/1989	1.77	12/14/2016	1.0536
2/24/1989	126.32	2/15/1989	1.77	12/15/2016	1.0414
2/27/1989	126.53	2/16/1989	1.77	12/16/2016	1.0451
2/28/1989	126.87	2/17/1989	1.78	12/19/2016	1.0402
3/1/1989	128.1	2/21/1989	1.75	12/20/2016	1.0388
3/2/1989	127.88	2/22/1989	1.75	12/21/2016	1.0424
3/3/1989	127.7	2/23/1989	1.76	12/22/2016	1.0437
3/6/1989	128.85	2/24/1989	1.75	12/23/2016	1.0456
3/7/1989	128.74	2/27/1989	1.74	12/26/2016	1.0455
3/8/1989	128.7	2/28/1989	1.74	12/27/2016	1.0457
3/9/1989	129.05	3/1/1989	1.72	12/28/2016	1.0413
3/10/1989	129.5	3/2/1989	1.72	12/29/2016	1.049
3/13/1989	129.88	3/3/1989	1.72	12/30/2016	1.0517
3/14/1989	129.68	3/6/1989	1.72	1/2/2017	1.0455
3/15/1989	130.6	3/7/1989	1.72	1/3/2017	1.0405
3/16/1989	131.22	3/8/1989	1.72	1/4/2017	1.0489
3/17/1989	131.6	3/9/1989	1.72	1/5/2017	1.0607
3/20/1989	131.7	3/10/1989	1.72	1/6/2017	1.0532
3/21/1989	131.28	3/13/1989	1.71	1/9/2017	1.0574
3/22/1989	131.15	3/14/1989	1.73	1/10/2017	1.0554
3/23/1989	131.2	3/15/1989	1.72	1/11/2017	1.0582
3/24/1989	131.5	3/16/1989	1.72	1/12/2017	1.0613
3/27/1989	132.7	3/17/1989	1.71	1/13/2017	1.0643
3/28/1989	133.08	3/20/1989	1.71	1/16/2017	1.0601
3/29/1989	132.83	3/21/1989	1.72	1/17/2017	1.0713
3/30/1989	132.95	3/22/1989	1.72	1/18/2017	1.063
3/31/1989	132.77	3/23/1989	1.72	1/19/2017	1.0664
4/3/1989	132.05	3/24/1989	1.72	1/20/2017	1.0703
4/4/1989	130.9	3/27/1989	1.71	1/23/2017	1.0765
4/5/1989	131.8	3/28/1989	1.69	1/24/2017	1.0731
4/6/1989	131.93	3/29/1989	1.69	1/25/2017	1.0748
4/7/1989	132.45	3/30/1989	1.69	1/26/2017	1.0682

4/10/1989	132.63	3/31/1989	1.69	1/27/2017	1.0699
4/11/1989	132.75	4/3/1989	1.69	1/30/2017	1.0695
4/12/1989	132.98	4/4/1989	1.71	1/31/2017	1.0798
4/13/1989	132.2	4/5/1989	1.7	2/1/2017	1.0769
4/14/1989	132.15	4/6/1989	1.7	2/2/2017	1.0759
4/17/1989	131.95	4/7/1989	1.7	2/3/2017	1.0783
4/18/1989	131.52	4/10/1989	1.7	2/6/2017	1.075
4/19/1989	132.34	4/11/1989	1.69	2/7/2017	1.0683
4/20/1989	131.35	4/12/1989	1.69	2/8/2017	1.0698
4/21/1989	131.45	4/13/1989	1.7	2/9/2017	1.0655
4/24/1989	131.6	4/14/1989	1.7	2/10/2017	1.0643
4/25/1989	131.39	4/17/1989	1.72	2/13/2017	1.0598
4/26/1989	132.25	4/18/1989	1.72	2/14/2017	1.0578
4/27/1989	132.19	4/19/1989	1.71	2/15/2017	1.0601
4/28/1989	132.85	4/20/1989	1.72	2/16/2017	1.0674
5/1/1989	134.07	4/21/1989	1.71	2/17/2017	1.0616
5/2/1989	133.81	4/24/1989	1.7	2/20/2017	1.0614
5/3/1989	134.2	4/25/1989	1.7	2/21/2017	1.0536
5/4/1989	133.95	4/26/1989	1.69	2/22/2017	1.0558
5/5/1989	134.33	4/27/1989	1.69	2/23/2017	1.0582
5/8/1989	134.8	4/28/1989	1.69	2/24/2017	1.0563
5/9/1989	134.83	5/1/1989	1.68	2/27/2017	1.0587
5/10/1989	134.43	5/2/1989	1.69	2/28/2017	1.0576
5/11/1989	135.3	5/3/1989	1.68	3/1/2017	1.0547
5/12/1989	135.95	5/4/1989	1.68	3/2/2017	1.0507
5/15/1989	137.24	5/5/1989	1.67	3/3/2017	1.0622
5/16/1989	137.3	5/8/1989	1.67	3/6/2017	1.0582
5/17/1989	139.25	5/9/1989	1.66	3/7/2017	1.0566
5/18/1989	138.65	5/10/1989	1.67	3/8/2017	1.0541
5/19/1989	138.8	5/11/1989	1.67	3/9/2017	1.0577
5/22/1989	142.05	5/12/1989	1.66	3/10/2017	1.0673
5/23/1989	142	5/15/1989	1.64	3/13/2017	1.0653
5/24/1989	142.8	5/16/1989	1.64	3/14/2017	1.0604
5/25/1989	142	5/17/1989	1.61	3/15/2017	1.0734
5/26/1989	141.43	5/18/1989	1.62	3/16/2017	1.0766
5/30/1989	143.48	5/19/1989	1.62	3/17/2017	1.0738
5/31/1989	142.33	5/22/1989	1.58	3/20/2017	1.0739
6/1/1989	142.73	5/23/1989	1.57	3/21/2017	1.0811
6/2/1989	141.75	5/24/1989	1.57	3/22/2017	1.0797
6/5/1989	141.82	5/25/1989	1.58	3/23/2017	1.0783
6/6/1989	142.95	5/26/1989	1.59	3/24/2017	1.0798
6/7/1989	142.5	5/30/1989	1.56	3/27/2017	1.0864
6/8/1989	143.4	5/31/1989	1.57	3/28/2017	1.0814
6/9/1989	146.15	6/1/1989	1.57	3/29/2017	1.0766

6/12/1989	148.8	6/2/1989	1.59	3/30/2017	1.0674
6/13/1989	149.2	6/5/1989	1.58	3/31/2017	1.0652
6/14/1989	149.05	6/6/1989	1.57	4/3/2017	1.067
6/15/1989	149.62	6/7/1989	1.58	4/4/2017	1.0674
6/16/1989	145.55	6/8/1989	1.57	4/5/2017	1.0663
6/19/1989	144.45	6/9/1989	1.55	4/6/2017	1.0644
6/20/1989	144.07	6/12/1989	1.53	4/7/2017	1.0591
6/21/1989	143.85	6/13/1989	1.52	4/10/2017	1.0596
6/22/1989	141.07	6/14/1989	1.51	4/11/2017	1.0605
6/23/1989	138.5	6/15/1989	1.52	4/12/2017	1.0665
6/26/1989	140.82	6/16/1989	1.53	4/13/2017	1.0613
6/27/1989	141.1	6/19/1989	1.55	4/14/2017	1.0618
6/28/1989	142.8	6/20/1989	1.55	4/17/2017	1.0643
6/29/1989	143.4	6/21/1989	1.55	4/18/2017	1.073
6/30/1989	144	6/22/1989	1.55	4/19/2017	1.0711
7/3/1989	141.25	6/23/1989	1.57	4/20/2017	1.0717
7/5/1989	138.9	6/26/1989	1.54	4/21/2017	1.0728
7/6/1989	139.4	6/27/1989	1.57	4/24/2017	1.0868
7/7/1989	139.8	6/28/1989	1.56	4/25/2017	1.0926
7/10/1989	139	6/29/1989	1.55	4/26/2017	1.0904
7/11/1989	140.3	6/30/1989	1.55	4/27/2017	1.0873
7/12/1989	139.85	7/3/1989	1.58	4/28/2017	1.0895
7/13/1989	139.45	7/5/1989	1.62	5/1/2017	1.0899
7/14/1989	140.5	7/6/1989	1.62	5/2/2017	1.093
7/17/1989	141.55	7/7/1989	1.62	5/3/2017	1.0886
7/18/1989	141.3	7/10/1989	1.64	5/4/2017	1.0985
7/19/1989	141.95	7/11/1989	1.63	5/5/2017	1.0998
7/20/1989	141.45	7/12/1989	1.63	5/8/2017	1.0924
7/21/1989	141.92	7/13/1989	1.62	5/9/2017	1.0874
7/24/1989	143.18	7/14/1989	1.61	5/10/2017	1.0868
7/25/1989	142.55	7/17/1989	1.61	5/11/2017	1.0861
7/26/1989	140.65	7/18/1989	1.63	5/12/2017	1.0931
7/27/1989	138.95	7/19/1989	1.62	5/15/2017	1.0975
7/28/1989	139.58	7/20/1989	1.63	5/16/2017	1.1083
7/31/1989	136.95	7/21/1989	1.62	5/17/2017	1.1159
8/1/1989	136.82	7/24/1989	1.62	5/18/2017	1.1103
8/2/1989	136.15	7/25/1989	1.63	5/19/2017	1.1206
8/3/1989	136.95	7/26/1989	1.65	5/22/2017	1.1237
8/4/1989	139.45	7/27/1989	1.66	5/23/2017	1.1183
8/7/1989	139.5	7/28/1989	1.64	5/24/2017	1.1219
8/8/1989	138.8	7/31/1989	1.67	5/25/2017	1.121
8/9/1989	139.25	8/1/1989	1.65	5/26/2017	1.1183
8/10/1989	139.08	8/2/1989	1.66	5/29/2017	1.1164
8/11/1989	141.94	8/3/1989	1.64	5/30/2017	1.1186

8/14/1989	141.7	8/4/1989	1.61	5/31/2017	1.1244
8/15/1989	142.19	8/7/1989	1.61	6/1/2017	1.1213
8/16/1989	142.15	8/8/1989	1.63	6/2/2017	1.1279
8/17/1989	143.8	8/9/1989	1.62	6/5/2017	1.1254
8/18/1989	145.85	8/10/1989	1.63	6/6/2017	1.1277
8/21/1989	142.42	8/11/1989	1.59	6/7/2017	1.1257
8/22/1989	142.58	8/14/1989	1.58	6/8/2017	1.1214
8/23/1989	143.23	8/15/1989	1.57	6/9/2017	1.1195
8/24/1989	143.34	8/16/1989	1.58	6/12/2017	1.1203
8/25/1989	143.3	8/17/1989	1.56	6/13/2017	1.1211
8/28/1989	144.2	8/18/1989	1.57	6/14/2017	1.1218
8/29/1989	143.13	8/21/1989	1.58	6/15/2017	1.1145
8/30/1989	143.73	8/22/1989	1.58	6/16/2017	1.1198
8/31/1989	144.6	8/23/1989	1.57	6/19/2017	1.1149
9/1/1989	145.85	8/24/1989	1.57	6/20/2017	1.1134
9/5/1989	147.05	8/25/1989	1.57	6/21/2017	1.1168
9/6/1989	146.25	8/28/1989	1.57	6/22/2017	1.1152
9/7/1989	146.9	8/29/1989	1.58	6/23/2017	1.1194
9/8/1989	146.3	8/30/1989	1.58	6/26/2017	1.1182
9/11/1989	146.82	8/31/1989	1.57	6/27/2017	1.1339
9/12/1989	147.15	9/1/1989	1.56	6/28/2017	1.1378
9/13/1989	146.95	9/5/1989	1.54	6/29/2017	1.1441
9/14/1989	146.55	9/6/1989	1.55	6/30/2017	1.1426
9/15/1989	148.75	9/7/1989	1.55	7/3/2017	1.1364
9/18/1989	145.85	9/8/1989	1.55	7/4/2017	1.1346
9/19/1989	145.65	9/11/1989	1.55	7/5/2017	1.1352
9/20/1989	145.05	9/12/1989	1.55	7/6/2017	1.1423
9/21/1989	145.35	9/13/1989	1.55	7/7/2017	1.1401
9/22/1989	145.6	9/14/1989	1.56	7/10/2017	1.1399
9/25/1989	142.7	9/15/1989	1.54	7/11/2017	1.1467
9/26/1989	141.88	9/18/1989	1.57	7/12/2017	1.1412
9/27/1989	140.6	9/19/1989	1.57	7/13/2017	1.1398
9/28/1989	140.55	9/20/1989	1.58	7/14/2017	1.147
9/29/1989	139.6	9/21/1989	1.58	7/17/2017	1.1478
10/2/1989	139.48	9/22/1989	1.58	7/18/2017	1.1554
10/3/1989	141.13	9/25/1989	1.61	7/19/2017	1.1515
10/4/1989	141.05	9/26/1989	1.62	7/20/2017	1.1631
10/5/1989	142.4	9/27/1989	1.61	7/21/2017	1.1663
10/6/1989	142.8	9/28/1989	1.61	7/24/2017	1.1642
10/10/1989	143.95	9/29/1989	1.61	7/25/2017	1.1647
10/11/1989	144.8	10/2/1989	1.62	7/26/2017	1.1734
10/12/1989	144.2	10/3/1989	1.61	7/27/2017	1.1677
10/13/1989	143.2	10/4/1989	1.6	7/28/2017	1.1751
10/16/1989	141.8	10/5/1989	1.61	7/31/2017	1.1842

10/17/1989	141.5	10/6/1989	1.6	8/1/2017	1.1802
10/18/1989	141.7	10/10/1989	1.56	8/2/2017	1.1856
10/19/1989	141.95	10/11/1989	1.54	8/3/2017	1.187
10/20/1989	142.3	10/12/1989	1.55	8/4/2017	1.1773
10/23/1989	142.35	10/13/1989	1.56	8/7/2017	1.1795
10/24/1989	141.55	10/16/1989	1.57	8/8/2017	1.1752
10/25/1989	141.65	10/17/1989	1.58	8/9/2017	1.1759
10/26/1989	141.65	10/18/1989	1.59	8/10/2017	1.1772
10/27/1989	142	10/19/1989	1.59	8/11/2017	1.1821
10/30/1989	142.15	10/20/1989	1.59	8/14/2017	1.178
10/31/1989	142.73	10/23/1989	1.59	8/15/2017	1.1735
11/1/1989	143.11	10/24/1989	1.61	8/16/2017	1.1767
11/2/1989	143.7	10/25/1989	1.61	8/17/2017	1.1723
11/3/1989	143.18	10/26/1989	1.61	8/18/2017	1.1761
11/6/1989	143.7	10/27/1989	1.58	8/21/2017	1.1815
11/7/1989	143.44	10/30/1989	1.58	8/22/2017	1.1762
11/8/1989	143.14	10/31/1989	1.58	8/23/2017	1.1807
11/9/1989	142.86	11/1/1989	1.58	8/24/2017	1.1799
11/10/1989	143.3	11/2/1989	1.56	8/25/2017	1.1924
11/13/1989	143.88	11/3/1989	1.57	8/28/2017	1.1979
11/14/1989	143.68	11/6/1989	1.58	8/29/2017	1.1972
11/15/1989	143.75	11/7/1989	1.58	8/30/2017	1.1884
11/16/1989	143.8	11/8/1989	1.59	8/31/2017	1.191
11/17/1989	144.4	11/9/1989	1.59	9/1/2017	1.186
11/20/1989	144.5	11/10/1989	1.58	9/4/2017	1.1896
11/21/1989	143.75	11/13/1989	1.58	9/5/2017	1.1914
11/22/1989	143.85	11/14/1989	1.58	9/6/2017	1.1917
11/24/1989	143.5	11/15/1989	1.58	9/7/2017	1.2023
11/27/1989	143.4	11/16/1989	1.58	9/8/2017	1.2036
11/28/1989	143.72	11/17/1989	1.57	9/11/2017	1.1953
11/29/1989	142.65	11/20/1989	1.56	9/12/2017	1.1967
11/30/1989	142.91	11/21/1989	1.57	9/13/2017	1.1885
12/1/1989	143.1	11/22/1989	1.57	9/14/2017	1.1919
12/4/1989	143.58	11/24/1989	1.56	9/15/2017	1.1945
12/5/1989	143.8	11/27/1989	1.56	9/18/2017	1.1954
12/6/1989	143.85	11/28/1989	1.56	9/19/2017	1.1994
12/7/1989	144.32	11/29/1989	1.57	9/20/2017	1.1892
12/8/1989	144.28	11/30/1989	1.57	9/21/2017	1.1941
12/11/1989	144.5	12/1/1989	1.57	9/22/2017	1.1951
12/12/1989	143.9	12/4/1989	1.56	9/25/2017	1.1848
12/13/1989	144.17	12/5/1989	1.57	9/26/2017	1.1793
12/14/1989	144.1	12/6/1989	1.58	9/27/2017	1.1745
12/15/1989	144.15	12/7/1989	1.58	9/28/2017	1.1786
12/18/1989	144.1	12/8/1989	1.57	9/29/2017	1.1814

12/19/1989	143.85	12/11/1989	1.59	10/2/2017	1.1733
12/20/1989	144.02	12/12/1989	1.6	10/3/2017	1.1744
12/21/1989	143.7	12/13/1989	1.59	10/4/2017	1.1759
12/22/1989	142.88	12/14/1989	1.6	10/5/2017	1.1711
12/26/1989	142.15	12/15/1989	1.6	10/6/2017	1.173
12/27/1989	142.1	12/18/1989	1.6	10/9/2017	1.174
12/28/1989	143.35	12/19/1989	1.6	10/10/2017	1.1808
12/29/1989	143.8	12/20/1989	1.6	10/11/2017	1.1859
1/2/1990	146.25	12/21/1989	1.61	10/12/2017	1.183
1/3/1990	145.7	12/22/1989	1.62	10/13/2017	1.182
1/4/1990	143.37	12/26/1989	1.63	10/16/2017	1.1796
1/5/1990	143.82	12/27/1989	1.62	10/17/2017	1.1766
1/8/1990	144.1	12/28/1989	1.61	10/18/2017	1.1787
1/9/1990	145.2	12/29/1989	1.61	10/19/2017	1.1852
1/10/1990	145.25	1/2/1990	1.61	10/20/2017	1.1784
1/11/1990	145.4	1/3/1990	1.61	10/23/2017	1.1749
1/12/1990	145.4	1/4/1990	1.63	10/24/2017	1.1761
1/16/1990	145.48	1/5/1990	1.64	10/25/2017	1.1813
1/17/1990	145.49	1/8/1990	1.65	10/26/2017	1.1651
1/18/1990	146.12	1/9/1990	1.65	10/27/2017	1.1608
1/19/1990	145.65	1/10/1990	1.66	10/30/2017	1.1651
1/22/1990	146.43	1/11/1990	1.66	10/31/2017	1.1646
1/23/1990	146.09	1/12/1990	1.67	11/1/2017	1.1619
1/24/1990	145.32	1/16/1990	1.66	11/2/2017	1.1658
1/25/1990	144.42	1/17/1990	1.65	11/3/2017	1.1608
1/26/1990	143.35	1/18/1990	1.64	11/6/2017	1.161
1/29/1990	143.13	1/19/1990	1.65	11/7/2017	1.1587
1/30/1990	144.1	1/22/1990	1.64	11/8/2017	1.1595
1/31/1990	144.55	1/23/1990	1.65	11/9/2017	1.1642
2/1/1990	144.9	1/24/1990	1.66	11/10/2017	1.1665
2/2/1990	145.38	1/25/1990	1.66	11/13/2017	1.1667
2/5/1990	145.39	1/26/1990	1.66	11/14/2017	1.1798
2/6/1990	145.13	1/29/1990	1.68	11/15/2017	1.1791
2/7/1990	145.47	1/30/1990	1.68	11/16/2017	1.177
2/8/1990	145.4	1/31/1990	1.68	11/17/2017	1.179
2/9/1990	145.2	2/1/1990	1.68	11/20/2017	1.1733
2/12/1990	144.2	2/2/1990	1.68	11/21/2017	1.1738
2/13/1990	144.4	2/5/1990	1.7	11/22/2017	1.1822
2/14/1990	144.27	2/6/1990	1.7	11/23/2017	1.1851
2/15/1990	144.4	2/7/1990	1.7	11/24/2017	1.1933
2/16/1990	144.15	2/8/1990	1.69	11/27/2017	1.1898
2/20/1990	145.45	2/9/1990	1.69	11/28/2017	1.184
2/21/1990	145.32	2/12/1990	1.7	11/29/2017	1.1847
2/22/1990	145.89	2/13/1990	1.69	11/30/2017	1.1904

2/23/1990	146.92	2/14/1990	1.7	12/1/2017	1.1896
2/26/1990	148.85	2/15/1990	1.69	12/4/2017	1.1866
2/27/1990	148.63	2/16/1990	1.7	12/5/2017	1.1826
2/28/1990	148.82	2/20/1990	1.7	12/6/2017	1.1796
3/1/1990	149.67	2/21/1990	1.72	12/7/2017	1.1773
3/2/1990	150.28	2/22/1990	1.71	12/8/2017	1.1773
3/5/1990	149.78	2/23/1990	1.71	12/11/2017	1.1769
3/6/1990	149.8	2/26/1990	1.69	12/12/2017	1.1742
3/7/1990	151.22	2/27/1990	1.69	12/13/2017	1.1826
3/8/1990	150.83	2/28/1990	1.69	12/14/2017	1.1778
3/9/1990	151.34	3/1/1990	1.67	12/15/2017	1.1749
3/12/1990	152.38	3/2/1990	1.65	12/18/2017	1.1782
3/13/1990	152.55	3/5/1990	1.64	12/19/2017	1.184
3/14/1990	152.24	3/6/1990	1.65	12/20/2017	1.1871
3/15/1990	152.55	3/7/1990	1.64	12/21/2017	1.1874
3/16/1990	152.38	3/8/1990	1.64	12/22/2017	1.1862
3/19/1990	153.5	3/9/1990	1.62	12/25/2017	1.187
3/20/1990	153.88	3/12/1990	1.61	12/26/2017	1.1858
3/21/1990	154.16	3/13/1990	1.6	12/27/2017	1.1888
3/22/1990	155.1	3/14/1990	1.61	12/28/2017	1.1943
3/23/1990	153.9	3/15/1990	1.62	12/29/2017	1.2005
3/26/1990	156.5	3/16/1990	1.62	1/1/2018	1.2012
3/27/1990	157.4	3/19/1990	1.61	1/2/2018	1.2059
3/28/1990	158.75	3/20/1990	1.61	1/3/2018	1.2015
3/29/1990	156.75	3/21/1990	1.59	1/4/2018	1.2068
3/30/1990	157.82	3/22/1990	1.6	1/5/2018	1.2029
4/2/1990	158.9	3/23/1990	1.6	1/8/2018	1.1967
4/3/1990	159.13	3/26/1990	1.62	1/9/2018	1.1937
4/4/1990	158.6	3/27/1990	1.63	1/10/2018	1.1948
4/5/1990	157.68	3/28/1990	1.63	1/11/2018	1.2032
4/6/1990	157.65	3/29/1990	1.63	1/12/2018	1.2202
4/9/1990	157.5	3/30/1990	1.65	1/15/2018	1.2264
4/10/1990	158.58	4/2/1990	1.63	1/16/2018	1.226
4/11/1990	158.28	4/3/1990	1.64	1/17/2018	1.2186
4/12/1990	158.19	4/4/1990	1.64	1/18/2018	1.2238
4/13/1990	158.75	4/5/1990	1.64	1/19/2018	1.2222
4/16/1990	159.37	4/6/1990	1.64	1/22/2018	1.2262
4/17/1990	159.9	4/9/1990	1.64	1/23/2018	1.2299
4/18/1990	159.1	4/10/1990	1.63	1/24/2018	1.2408
4/19/1990	156.5	4/11/1990	1.64	1/25/2018	1.2396
4/20/1990	157.85	4/12/1990	1.64	1/26/2018	1.2427
4/23/1990	157.7	4/13/1990	1.64	1/29/2018	1.2383
4/24/1990	158.72	4/16/1990	1.63	1/30/2018	1.2402
4/25/1990	158.73	4/17/1990	1.63	1/31/2018	1.2414

4/26/1990	158.75	4/18/1990	1.64	2/1/2018	1.251
4/27/1990	158.9	4/19/1990	1.64	2/2/2018	1.2463
4/30/1990	158.85	4/20/1990	1.64	2/5/2018	1.2367
5/1/1990	158.85	4/23/1990	1.64	2/6/2018	1.2377
5/2/1990	158.3	4/24/1990	1.63	2/7/2018	1.2264
5/3/1990	158.15	4/25/1990	1.64	2/8/2018	1.2247
5/4/1990	158.35	4/26/1990	1.63	2/9/2018	1.2252
5/7/1990	158	4/27/1990	1.64	2/12/2018	1.2292
5/8/1990	157.9	4/30/1990	1.64	2/13/2018	1.2352
5/9/1990	156.45	5/1/1990	1.64	2/14/2018	1.2451
5/10/1990	157	5/2/1990	1.64	2/15/2018	1.2506
5/11/1990	152.73	5/3/1990	1.64	2/16/2018	1.2406
5/14/1990	152.77	5/4/1990	1.66	2/19/2018	1.2407
5/15/1990	151.4	5/7/1990	1.67	2/20/2018	1.2337
5/16/1990	151.43	5/8/1990	1.67	2/21/2018	1.2284
5/17/1990	152.35	5/9/1990	1.68	2/22/2018	1.233
5/18/1990	152.85	5/10/1990	1.68	2/23/2018	1.2297
5/21/1990	153.53	5/11/1990	1.68	2/24/2018	1.2297
5/22/1990	151.6	5/14/1990	1.68	2/25/2018	1.229
5/23/1990	151.23	5/15/1990	1.68	2/26/2018	1.232
5/24/1990	151.55	5/16/1990	1.68	2/27/2018	1.2232
5/25/1990	149.69	5/17/1990	1.69	2/28/2018	1.22
5/29/1990	150.88	5/18/1990	1.69	3/1/2018	1.2274
5/30/1990	151.32	5/21/1990	1.69	3/2/2018	1.232
5/31/1990	152.64	5/22/1990	1.69	3/3/2018	1.232
6/1/1990	151.39	5/23/1990	1.69	3/4/2018	1.232
6/4/1990	151.6	5/24/1990	1.69	3/5/2018	1.234
6/5/1990	152.65	5/25/1990	1.69	3/6/2018	1.2419
6/6/1990	152.55	5/29/1990	1.69	3/7/2018	1.2416
6/7/1990	152.53	5/30/1990	1.69	3/8/2018	1.2311
6/8/1990	153.53	5/31/1990	1.68	3/9/2018	1.2311
6/11/1990	154.52	6/1/1990	1.68	3/10/2018	1.2311
6/12/1990	154.44	6/4/1990	1.68	3/11/2018	1.2312
6/13/1990	154.79	6/5/1990	1.68	3/12/2018	1.2343
6/14/1990	154.07	6/6/1990	1.69	3/13/2018	1.2396
6/15/1990	154.2	6/7/1990	1.69	3/14/2018	1.2379
6/18/1990	153.7	6/8/1990	1.68	3/15/2018	1.2311
6/19/1990	153.65	6/11/1990	1.69	3/16/2018	1.23
6/20/1990	154	6/12/1990	1.7	3/17/2018	1.23
6/21/1990	154.82	6/13/1990	1.71	3/18/2018	1.2284
6/22/1990	154.75	6/14/1990	1.71	3/19/2018	1.234
6/25/1990	155.37	6/15/1990	1.71	3/20/2018	1.2252
6/26/1990	155.15	6/18/1990	1.71	3/21/2018	1.2352
6/27/1990	154.38	6/19/1990	1.72	3/22/2018	1.2329

6/28/1990	153.17	6/20/1990	1.72	3/23/2018	1.2362
6/29/1990	152.35	6/21/1990	1.73	3/24/2018	1.2362
7/2/1990	151.27	6/22/1990	1.73	3/25/2018	1.2358
7/3/1990	151.2	6/25/1990	1.73	3/26/2018	1.2461
7/5/1990	150.77	6/26/1990	1.74	3/27/2018	1.2413
7/6/1990	151.03	6/27/1990	1.74	3/28/2018	1.2315
7/9/1990	151.1	6/28/1990	1.74	3/29/2018	1.2306
7/10/1990	148.9	6/29/1990	1.75	3/30/2018	1.2327
7/11/1990	148.68	7/2/1990	1.76	3/31/2018	1.2327
7/12/1990	148.6	7/3/1990	1.78	4/1/2018	1.2317
7/13/1990	147.5	7/5/1990	1.78	4/2/2018	1.2297
7/16/1990	148.05	7/6/1990	1.79	4/3/2018	1.2282
7/17/1990	148.35	7/9/1990	1.81	4/4/2018	1.229
7/18/1990	147.3	7/10/1990	1.82	4/5/2018	1.2256
7/19/1990	148.05	7/11/1990	1.8	4/6/2018	1.2288
7/20/1990	148.97	7/12/1990	1.8	4/7/2018	1.2288
7/23/1990	148.45	7/13/1990	1.81	4/8/2018	1.2274
7/24/1990	148.35	7/16/1990	1.8	4/9/2018	1.2327
7/25/1990	148.88	7/17/1990	1.81	4/10/2018	1.2367
7/26/1990	150.45	7/18/1990	1.82	4/11/2018	1.2375
7/27/1990	149.6	7/19/1990	1.81	4/12/2018	1.2334
7/30/1990	148.2	7/20/1990	1.81	4/13/2018	1.2336
7/31/1990	146.13	7/23/1990	1.82	4/14/2018	1.2336
8/1/1990	147.25	7/24/1990	1.82	4/15/2018	1.2337
8/2/1990	149.6	7/25/1990	1.81	4/16/2018	1.2387
8/3/1990	149.9	7/26/1990	1.81	4/17/2018	1.2377
8/6/1990	149.75	7/27/1990	1.83	4/18/2018	1.2382
8/7/1990	149.8	7/30/1990	1.84	4/19/2018	1.2349
8/8/1990	150.15	7/31/1990	1.86	4/20/2018	1.2288
8/9/1990	149.82	8/1/1990	1.86	4/21/2018	1.2288
8/10/1990	150.15	8/2/1990	1.85	4/22/2018	1.2279
8/13/1990	150.35	8/3/1990	1.86	4/23/2018	1.2213
8/14/1990	149.48	8/6/1990	1.87	4/24/2018	1.2243
8/15/1990	147.45	8/7/1990	1.88	4/25/2018	1.2176
8/16/1990	148.38	8/8/1990	1.87	4/26/2018	1.2112
8/17/1990	147.57	8/9/1990	1.87	4/27/2018	1.2131
8/20/1990	146.87	8/10/1990	1.87	4/28/2018	1.2131
8/21/1990	146.4	8/13/1990	1.88	4/29/2018	1.2124
8/22/1990	145.75	8/14/1990	1.89	4/30/2018	1.2085
8/23/1990	146.6	8/15/1990	1.9	5/1/2018	1.1995
8/24/1990	146.55	8/16/1990	1.9	5/2/2018	1.1956
8/27/1990	144.45	8/17/1990	1.92	5/3/2018	1.1993
8/28/1990	143.48	8/20/1990	1.92	5/4/2018	1.1966
8/29/1990	143.62	8/21/1990	1.92	5/5/2018	1.1966

8/30/1990	144.3	8/22/1990	1.93	5/6/2018	1.196
8/31/1990	143.93	8/23/1990	1.95	5/7/2018	1.1942
9/4/1990	143.55	8/24/1990	1.95	5/8/2018	1.1871
9/5/1990	141.68	8/27/1990	1.94	5/9/2018	1.185
9/6/1990	141.05	8/28/1990	1.95	5/10/2018	1.1919
9/7/1990	140.1	8/29/1990	1.95	5/11/2018	1.1949
9/10/1990	139.2	8/30/1990	1.92	5/12/2018	1.1949
9/11/1990	139.85	8/31/1990	1.89	5/13/2018	1.1955
9/12/1990	137.7	9/4/1990	1.88	5/14/2018	1.1936
9/13/1990	137.35	9/5/1990	1.9	5/15/2018	1.1826
9/14/1990	136.67	9/6/1990	1.91	5/16/2018	1.1819
9/17/1990	137	9/7/1990	1.89	5/17/2018	1.1795
9/18/1990	137.5	9/10/1990	1.86	5/18/2018	1.1773
9/19/1990	137.5	9/11/1990	1.85	5/19/2018	1.1773
9/20/1990	136.93	9/12/1990	1.86	5/20/2018	1.177
9/21/1990	136.9	9/13/1990	1.88	5/21/2018	1.1794
9/24/1990	136.1	9/14/1990	1.9	5/22/2018	1.1791
9/25/1990	137.38	9/17/1990	1.9	5/23/2018	1.1712
9/26/1990	137.27	9/18/1990	1.92	5/24/2018	1.1726
9/27/1990	138.37	9/19/1990	1.88	5/25/2018	1.1666
9/28/1990	138.27	9/20/1990	1.87	5/26/2018	1.1666
10/1/1990	136.9	9/21/1990	1.85	5/27/2018	1.1692
10/2/1990	136.95	9/24/1990	1.88	5/28/2018	1.1629
10/3/1990	136.13	9/25/1990	1.88	5/29/2018	1.1542
10/4/1990	133.9	9/26/1990	1.86	5/30/2018	1.1669
10/5/1990	132.4	9/27/1990	1.87	5/31/2018	1.1696
10/9/1990	130.33	9/28/1990	1.87	6/1/2018	1.1666
10/10/1990	129.97	10/1/1990	1.89	6/2/2018	1.1666
10/11/1990	129.95	10/2/1990	1.89	6/3/2018	1.1671
10/12/1990	128.65	10/3/1990	1.9	6/4/2018	1.1704
10/15/1990	128.15	10/4/1990	1.91	6/5/2018	1.1729
10/16/1990	127.25	10/5/1990	1.95	6/6/2018	1.1786
10/17/1990	125.27	10/9/1990	1.97	6/7/2018	1.1797
10/18/1990	125.05	10/10/1990	1.97	6/8/2018	1.177
10/19/1990	125.75	10/11/1990	1.96	6/9/2018	1.177
10/22/1990	126.05	10/12/1990	1.97	6/10/2018	1.1784
10/23/1990	127.5	10/15/1990	1.95	6/11/2018	1.1778
10/24/1990	128.05	10/16/1990	1.96	6/12/2018	1.1751
10/25/1990	127.3	10/17/1990	1.97	6/13/2018	1.1808
10/26/1990	128	10/18/1990	1.95	6/14/2018	1.157
10/29/1990	128.4	10/19/1990	1.96	6/15/2018	1.1605
10/30/1990	129.1	10/22/1990	1.95	6/16/2018	1.1605
10/31/1990	129.95	10/23/1990	1.95	6/17/2018	1.1597
11/1/1990	130.48	10/24/1990	1.96	6/18/2018	1.1633

11/2/1990	128.6	10/25/1990	1.95	6/19/2018	1.1594
11/5/1990	126.8	10/26/1990	1.96	6/20/2018	1.1582
11/6/1990	127.3	10/29/1990	1.95	6/21/2018	1.1609
11/7/1990	128.15	10/30/1990	1.95	6/22/2018	1.1654
11/8/1990	129.9	10/31/1990	1.94	6/23/2018	1.1654
11/9/1990	129.73	11/1/1990	1.95	6/24/2018	1.1664
11/13/1990	129.6	11/2/1990	1.95	6/25/2018	1.1704
11/14/1990	129.62	11/5/1990	1.97	6/26/2018	1.1654
11/15/1990	129.27	11/6/1990	1.97	6/27/2018	1.1567
11/16/1990	129.43	11/7/1990	1.98	6/28/2018	1.1566
11/19/1990	129	11/8/1990	1.97	6/29/2018	1.169
11/20/1990	128.95	11/9/1990	1.97	6/30/2018	1.169
11/21/1990	127.65	11/13/1990	1.96	7/1/2018	1.1684
11/23/1990	127.35	11/14/1990	1.96	7/2/2018	1.1645
11/26/1990	128.75	11/15/1990	1.96	7/3/2018	1.166
11/27/1990	128.33	11/16/1990	1.97	7/4/2018	1.1665
11/28/1990	129.85	11/19/1990	1.97	7/5/2018	1.1696
11/29/1990	132.45	11/20/1990	1.97	7/6/2018	1.1759
11/30/1990	133.1	11/21/1990	1.97	7/7/2018	1.1759
12/3/1990	134.4	11/23/1990	1.97	7/8/2018	1.1755
12/4/1990	134.05	11/26/1990	1.97	7/9/2018	1.1759
12/5/1990	134.53	11/27/1990	1.98	7/10/2018	1.173
12/6/1990	132.35	11/28/1990	1.97	7/11/2018	1.1678
12/7/1990	131.05	11/29/1990	1.95	7/12/2018	1.1667
12/10/1990	131.9	11/30/1990	1.94	7/13/2018	1.1689
12/11/1990	132.1	12/3/1990	1.92	7/14/2018	1.1689
12/12/1990	131.82	12/4/1990	1.93	7/15/2018	1.1681
12/13/1990	132.13	12/5/1990	1.92	7/16/2018	1.1714
12/14/1990	132.95	12/6/1990	1.94	7/17/2018	1.1656
12/17/1990	133.25	12/7/1990	1.95	7/18/2018	1.1648
12/18/1990	133.23	12/10/1990	1.94	7/19/2018	1.1659
12/19/1990	134.15	12/11/1990	1.94	7/20/2018	1.1733
12/20/1990	134.85	12/12/1990	1.94	7/21/2018	1.1733
12/21/1990	135.6	12/13/1990	1.94	7/22/2018	1.1733
12/24/1990	136.05	12/14/1990	1.94	7/23/2018	1.1697
12/26/1990	136.05	12/17/1990	1.93	7/24/2018	1.1688
12/27/1990	136.45	12/18/1990	1.94	7/25/2018	1.1741
12/28/1990	135.12	12/19/1990	1.93	7/26/2018	1.1647
12/31/1990	135.75	12/20/1990	1.91	7/27/2018	1.1654
1/2/1991	134.6	12/21/1990	1.89	7/28/2018	1.1654
1/3/1991	133.05	12/24/1990	1.87	7/29/2018	1.166
1/4/1991	135.1	12/26/1990	1.89	7/30/2018	1.1707
1/7/1991	136.7	12/27/1990	1.89	7/31/2018	1.1689
1/8/1991	136.45	12/28/1990	1.92	8/1/2018	1.1663

1/9/1991	134.05	12/31/1990	1.93	8/2/2018	1.1585
1/10/1991	134.6	1/2/1991	1.94	8/3/2018	1.1583
1/11/1991	134.25	1/3/1991	1.95	8/4/2018	1.1583
1/14/1991	135.05	1/4/1991	1.93	8/5/2018	1.1562
1/15/1991	135.9	1/7/1991	1.91	8/6/2018	1.1559
1/16/1991	136.85	1/8/1991	1.91	8/7/2018	1.1603
1/17/1991	132.88	1/9/1991	1.93	8/8/2018	1.161
1/18/1991	132.8	1/10/1991	1.91	8/9/2018	1.1524
1/22/1991	131.7	1/11/1991	1.91	8/10/2018	1.1423
1/23/1991	132.41	1/14/1991	1.9	8/11/2018	1.1423
1/24/1991	132.23	1/15/1991	1.9	8/12/2018	1.1395
1/25/1991	132.27	1/16/1991	1.9	8/13/2018	1.1401
1/28/1991	132.2	1/17/1991	1.92	8/14/2018	1.1347
1/29/1991	131.53	1/18/1991	1.94	8/15/2018	1.1343
1/30/1991	131.6	1/22/1991	1.95	8/16/2018	1.1374
1/31/1991	131.45	1/23/1991	1.96	8/17/2018	1.1449
2/1/1991	131.45	1/24/1991	1.96	8/18/2018	1.1449
2/4/1991	131.08	1/25/1991	1.96	8/19/2018	1.1438
2/5/1991	129.73	1/28/1991	1.96	8/20/2018	1.1489
2/6/1991	128.35	1/29/1991	1.97	8/21/2018	1.1574
2/7/1991	127.95	1/30/1991	1.96	8/22/2018	1.1588
2/8/1991	127.9	1/31/1991	1.97	8/23/2018	1.1542
2/11/1991	127.72	2/1/1991	1.98	8/24/2018	1.1633
2/12/1991	128.3	2/4/1991	1.98	8/25/2018	1.1633
2/13/1991	129.08	2/5/1991	1.98	8/26/2018	1.1649
2/14/1991	129.8	2/6/1991	2	8/27/2018	1.1683
2/15/1991	130.45	2/7/1991	2	8/28/2018	1.1691
2/19/1991	131.55	2/8/1991	1.99	8/29/2018	1.1709
2/20/1991	131.8	2/11/1991	2	8/30/2018	1.1664
2/21/1991	131.4	2/12/1991	1.99	8/31/2018	1.1621
2/22/1991	132.2	2/13/1991	1.99	9/1/2018	1.1621
2/25/1991	133.35	2/14/1991	1.98	9/2/2018	1.16
2/26/1991	132.85	2/15/1991	1.97	9/3/2018	1.1615
2/27/1991	132.27	2/19/1991	1.95	9/4/2018	1.1586
2/28/1991	132.95	2/20/1991	1.95	9/5/2018	1.1635
3/1/1991	134.55	2/21/1991	1.96	9/6/2018	1.162
3/4/1991	135.55	2/22/1991	1.94	9/7/2018	1.1572
3/5/1991	135.39	2/25/1991	1.92	9/8/2018	1.1572
3/6/1991	136.25	2/26/1991	1.92	9/9/2018	1.1561
3/7/1991	135.8	2/27/1991	1.92	9/10/2018	1.1594
3/8/1991	136.25	2/28/1991	1.91	9/11/2018	1.1596
3/11/1991	138.1	3/1/1991	1.9	9/12/2018	1.1627
3/12/1991	136.3	3/4/1991	1.9	9/13/2018	1.1693
3/13/1991	136.4	3/5/1991	1.9	9/14/2018	1.1635

3/14/1991	135.95	3/6/1991	1.89	9/15/2018	1.1635
3/15/1991	137.2	3/7/1991	1.89	9/17/2018	1.1673
3/18/1991	138.15	3/8/1991	1.87	9/18/2018	1.1679
3/19/1991	138.15	3/11/1991	1.85	9/19/2018	1.1671
3/20/1991	138.6	3/12/1991	1.86	9/20/2018	1.1779
3/21/1991	137.6	3/13/1991	1.86	9/21/2018	1.1769
3/22/1991	137.2	3/14/1991	1.86	9/22/2018	1.1769
3/25/1991	138.43	3/15/1991	1.83	9/24/2018	1.1749
3/26/1991	138.35	3/18/1991	1.79	9/25/2018	1.1766
3/27/1991	139.1	3/19/1991	1.77	9/26/2018	1.1751
3/28/1991	141.2	3/20/1991	1.78	9/27/2018	1.1638
3/29/1991	140.6	3/21/1991	1.79	9/28/2018	1.1621
4/1/1991	140.2	3/22/1991	1.79	9/29/2018	1.1621
4/2/1991	138.3	3/25/1991	1.76	10/1/2018	1.1577
4/3/1991	137.4	3/26/1991	1.75	10/2/2018	1.155
4/4/1991	135.97	3/27/1991	1.74	10/3/2018	1.1487
4/5/1991	136.9	3/28/1991	1.74	10/4/2018	1.1516
4/8/1991	137.25	3/29/1991	1.75	10/5/2018	1.1534
4/9/1991	135.1	4/1/1991	1.76	10/6/2018	1.1534
4/10/1991	136.35	4/2/1991	1.77	10/8/2018	1.1493
4/11/1991	135.95	4/3/1991	1.78	10/9/2018	1.1496
4/12/1991	136.3	4/4/1991	1.79	10/10/2018	1.1533
4/15/1991	134.48	4/5/1991	1.77	10/11/2018	1.1593
4/16/1991	134.85	4/8/1991	1.77	10/12/2018	1.1575
4/17/1991	136.35	4/9/1991	1.79	10/13/2018	1.1575
4/18/1991	136.8	4/10/1991	1.78	10/15/2018	1.1584
4/19/1991	138.58	4/11/1991	1.79	10/16/2018	1.1575
4/22/1991	139.45	4/12/1991	1.78	10/17/2018	1.1501
4/23/1991	137.94	4/15/1991	1.79	10/18/2018	1.1455
4/24/1991	138.05	4/16/1991	1.79	10/19/2018	1.1531
4/25/1991	138.05	4/17/1991	1.78	10/20/2018	1.1531
4/26/1991	138.13	4/18/1991	1.77	10/22/2018	1.1467
4/29/1991	137.7	4/19/1991	1.72	10/23/2018	1.1472
4/30/1991	136.38	4/22/1991	1.69	10/24/2018	1.1399
5/1/1991	137.6	4/23/1991	1.71	10/25/2018	1.1375
5/2/1991	138.1	4/24/1991	1.69	10/26/2018	1.1424
5/3/1991	138.55	4/25/1991	1.69	10/27/2018	1.1424
5/6/1991	138.47	4/26/1991	1.69	10/29/2018	1.1373
5/7/1991	137.95	4/29/1991	1.68	10/30/2018	1.1343
5/8/1991	138.35	4/30/1991	1.72	10/31/2018	1.1317
5/9/1991	139.3	5/1/1991	1.73	11/1/2018	1.1405
5/10/1991	138.75	5/2/1991	1.72	11/2/2018	1.1389
5/13/1991	139.42	5/3/1991	1.7	11/3/2018	1.1389
5/14/1991	138.15	5/6/1991	1.71	11/5/2018	1.1411

5/15/1991	137.99	5/7/1991	1.72	11/6/2018	1.142
5/16/1991	137.55	5/8/1991	1.72	11/7/2018	1.1431
5/17/1991	138.5	5/9/1991	1.7	11/8/2018	1.1365
5/20/1991	138.22	5/10/1991	1.72	11/9/2018	1.1337
5/21/1991	137.5	5/13/1991	1.73	11/10/2018	1.1337
5/22/1991	138.05	5/14/1991	1.74	11/12/2018	1.1223
5/23/1991	137.73	5/15/1991	1.75	11/13/2018	1.1295
5/24/1991	138.4	5/16/1991	1.75	11/14/2018	1.1313
5/28/1991	137.8	5/17/1991	1.71	11/15/2018	1.1329
5/29/1991	138.2	5/20/1991	1.72	11/16/2018	1.1421
5/30/1991	137.85	5/21/1991	1.74	11/17/2018	1.1421
5/31/1991	138.45	5/22/1991	1.73	11/19/2018	1.1453
6/3/1991	139.08	5/23/1991	1.73	11/20/2018	1.1367
6/4/1991	138.66	5/24/1991	1.73	11/21/2018	1.1383
6/5/1991	139.13	5/28/1991	1.75	11/22/2018	1.1405
6/6/1991	139.18	5/29/1991	1.73	11/23/2018	1.1342
6/7/1991	140.31	5/30/1991	1.72	11/24/2018	1.1342
6/10/1991	141.9	5/31/1991	1.7	11/26/2018	1.1331
6/11/1991	141.2	6/3/1991	1.7	11/27/2018	1.1294
6/12/1991	141.9	6/4/1991	1.7	11/28/2018	1.1368
6/13/1991	141.33	6/5/1991	1.69	11/29/2018	1.1388
6/14/1991	140.55	6/6/1991	1.69	11/30/2018	1.1318
6/17/1991	140.97	6/7/1991	1.67	12/1/2018	1.1318
6/18/1991	140.9	6/10/1991	1.67	12/3/2018	1.1353
6/19/1991	140.08	6/11/1991	1.66	12/4/2018	1.1341
6/20/1991	138.74	6/12/1991	1.64	12/5/2018	1.1347
6/21/1991	139	6/13/1991	1.64	12/6/2018	1.1377
6/24/1991	138.9	6/14/1991	1.64	12/7/2018	1.1382
6/25/1991	138.82	6/17/1991	1.63	12/8/2018	1.1382
6/26/1991	138.3	6/18/1991	1.61	12/10/2018	1.1353
6/27/1991	138.1	6/19/1991	1.63	12/11/2018	1.1319
6/28/1991	137.9	6/20/1991	1.63	12/12/2018	1.1371
7/1/1991	138.4	6/21/1991	1.63	12/13/2018	1.1358
7/2/1991	138.78	6/24/1991	1.64	12/14/2018	1.1309
7/3/1991	139.5	6/25/1991	1.63	12/15/2018	1.1309
7/5/1991	138.35	6/26/1991	1.64	12/17/2018	1.1348
7/8/1991	138.73	6/27/1991	1.63	12/18/2018	1.1369
7/9/1991	138.65	6/28/1991	1.62	12/19/2018	1.138
7/10/1991	138.53	7/1/1991	1.61	12/20/2018	1.1451
7/11/1991	138.58	7/2/1991	1.6	12/21/2018	1.1383
7/12/1991	136.75	7/3/1991	1.61	12/22/2018	1.1383
7/15/1991	136.7	7/5/1991	1.62	12/24/2018	1.1399
7/16/1991	137.15	7/8/1991	1.63	12/25/2018	1.1402
7/17/1991	136.8	7/9/1991	1.62	12/26/2018	1.1356

7/18/1991	136.8	7/10/1991	1.62	12/27/2018	1.1429
7/19/1991	136.45	7/11/1991	1.61	12/28/2018	1.1438
7/22/1991	137.45	7/12/1991	1.65	12/29/2018	1.1438
7/23/1991	136.98	7/15/1991	1.65	12/31/2018	1.1482
7/24/1991	137.38	7/16/1991	1.64	1/1/2019	1.1465
7/25/1991	138.85	7/17/1991	1.65	1/2/2019	1.1338
7/26/1991	137.9	7/18/1991	1.67	1/3/2019	1.1394
7/29/1991	138.18	7/19/1991	1.69	1/4/2019	1.1396
7/30/1991	137.93	7/22/1991	1.68	1/5/2019	1.1396
7/31/1991	137.42	7/23/1991	1.68	1/7/2019	1.1476
8/1/1991	137.67	7/24/1991	1.69	1/8/2019	1.144
8/2/1991	136.74	7/25/1991	1.68	1/9/2019	1.1546
8/5/1991	136.68	7/26/1991	1.69	1/10/2019	1.1499
8/6/1991	135.73	7/29/1991	1.67	1/11/2019	1.147
8/7/1991	135.85	7/30/1991	1.68	1/12/2019	1.147
8/8/1991	136.47	7/31/1991	1.68	1/14/2019	1.1468
8/9/1991	136.9	8/1/1991	1.67	1/15/2019	1.1406
8/12/1991	136.54	8/2/1991	1.69	1/16/2019	1.1396
8/13/1991	136.52	8/5/1991	1.71	1/17/2019	1.1388
8/14/1991	136.61	8/6/1991	1.71	1/18/2019	1.1372
8/15/1991	136.47	8/7/1991	1.71	1/19/2019	1.1372
8/16/1991	137.25	8/8/1991	1.7	1/21/2019	1.137
8/19/1991	138.3	8/9/1991	1.7	1/22/2019	1.1362
8/20/1991	137.45	8/12/1991	1.7	1/23/2019	1.1379
8/21/1991	136.8	8/13/1991	1.69	1/24/2019	1.1307
8/22/1991	136.43	8/14/1991	1.69	1/25/2019	1.14
8/23/1991	137.1	8/15/1991	1.69	1/26/2019	1.14
8/26/1991	137	8/16/1991	1.66	1/28/2019	1.1428
8/27/1991	137	8/19/1991	1.63	1/29/2019	1.1435
8/28/1991	136.6	8/20/1991	1.64	1/30/2019	1.1482
8/29/1991	137	8/21/1991	1.68	1/31/2019	1.1446
8/30/1991	136.85	8/22/1991	1.7	2/1/2019	1.1457
9/3/1991	136.02	8/23/1991	1.67	2/2/2019	1.1457
9/4/1991	135.3	8/26/1991	1.68	2/4/2019	1.1436
9/5/1991	135.87	8/27/1991	1.68	2/5/2019	1.1406
9/6/1991	136.15	8/28/1991	1.69	2/6/2019	1.1364
9/9/1991	134.95	8/29/1991	1.68	2/7/2019	1.1343
9/10/1991	134.85	8/30/1991	1.68	2/8/2019	1.1335
9/11/1991	134.95	9/3/1991	1.69	2/9/2019	1.1335
9/12/1991	134.06	9/4/1991	1.69	2/11/2019	1.1276
9/13/1991	133.98	9/5/1991	1.69	2/12/2019	1.1329
9/16/1991	133.65	9/6/1991	1.7	2/13/2019	1.1255
9/17/1991	133.82	9/9/1991	1.73	2/14/2019	1.1296
9/18/1991	134.17	9/10/1991	1.73	2/15/2019	1.1296

9/19/1991	134.5	9/11/1991	1.73	2/16/2019	1.1296
9/20/1991	134.37	9/12/1991	1.73	2/18/2019	1.131
9/23/1991	133.05	9/13/1991	1.73	2/19/2019	1.1338
9/24/1991	133.08	9/16/1991	1.74	2/20/2019	1.1345
9/25/1991	133.3	9/17/1991	1.74	2/21/2019	1.1339
9/26/1991	133.67	9/18/1991	1.73	2/22/2019	1.1342
9/27/1991	133.4	9/19/1991	1.73	2/23/2019	1.1342
9/30/1991	132.85	9/20/1991	1.73	2/25/2019	1.1358
10/1/1991	133.2	9/23/1991	1.74	2/26/2019	1.1392
10/2/1991	132.68	9/24/1991	1.74	2/27/2019	1.1372
10/3/1991	130.77	9/25/1991	1.73	2/28/2019	1.1369
10/4/1991	130.03	9/26/1991	1.73	3/1/2019	1.1378
10/7/1991	129.3	9/27/1991	1.74	3/2/2019	1.1378
10/8/1991	130.1	9/30/1991	1.75	3/4/2019	1.1339
10/9/1991	130.25	10/1/1991	1.75	3/5/2019	1.1301
10/10/1991	130.35	10/2/1991	1.75	3/6/2019	1.1308
10/11/1991	129.73	10/3/1991	1.75	3/7/2019	1.1192
10/15/1991	130.22	10/4/1991	1.74	3/8/2019	1.1239
10/16/1991	130.02	10/7/1991	1.74	3/9/2019	1.1239
10/17/1991	129.83	10/8/1991	1.71	3/11/2019	1.1264
10/18/1991	129.77	10/9/1991	1.72	3/12/2019	1.129
10/21/1991	130.73	10/10/1991	1.71	3/13/2019	1.1336
10/22/1991	131.2	10/11/1991	1.72	3/14/2019	1.1307
10/23/1991	131.55	10/15/1991	1.7	3/15/2019	1.1344
10/24/1991	131.18	10/16/1991	1.71	3/16/2019	1.1344
10/25/1991	131.4	10/17/1991	1.71	3/18/2019	1.1335
10/28/1991	132.25	10/18/1991	1.73	3/19/2019	1.1353
10/29/1991	130.75	10/21/1991	1.72	3/20/2019	1.1423
10/30/1991	131.08	10/22/1991	1.71	3/21/2019	1.1377
10/31/1991	130.6	10/23/1991	1.71	3/22/2019	1.132
11/1/1991	130.3	10/24/1991	1.71	3/23/2019	1.132
11/4/1991	128.9	10/25/1991	1.71	3/25/2019	1.1315
11/5/1991	129.8	10/28/1991	1.7	3/26/2019	1.1275
11/6/1991	129.9	10/29/1991	1.72	3/27/2019	1.125
11/7/1991	129.7	10/30/1991	1.74	3/28/2019	1.1229
11/8/1991	130.32	10/31/1991	1.74	3/29/2019	1.1232
11/12/1991	129.65	11/1/1991	1.75	3/30/2019	1.1232
11/13/1991	130.12	11/4/1991	1.78	4/1/2019	1.1209
11/14/1991	129.87	11/5/1991	1.77	4/2/2019	1.1204
11/15/1991	130.05	11/6/1991	1.77	4/3/2019	1.1242
11/18/1991	129.3	11/7/1991	1.78	4/4/2019	1.1223
11/19/1991	129.95	11/8/1991	1.77	4/5/2019	1.1233
11/20/1991	129.77	11/12/1991	1.77	4/6/2019	1.1233
11/21/1991	129.62	11/13/1991	1.77	4/8/2019	1.1257

11/22/1991	129.53	11/14/1991	1.78	4/9/2019	1.1266
11/25/1991	127.77	11/15/1991	1.77	4/10/2019	1.1276
11/26/1991	128.1	11/18/1991	1.79	4/11/2019	1.126
11/27/1991	130.28	11/19/1991	1.8	4/12/2019	1.132
11/29/1991	130.08	11/20/1991	1.8	4/13/2019	1.132
12/2/1991	129.95	11/21/1991	1.8	4/15/2019	1.1303
12/3/1991	129.55	11/22/1991	1.8	4/16/2019	1.1281
12/4/1991	129.55	11/25/1991	1.8	4/17/2019	1.1299
12/5/1991	128.77	11/26/1991	1.8	4/18/2019	1.1236
12/6/1991	128.2	11/27/1991	1.77	4/19/2019	1.1247
12/9/1991	128.4	11/29/1991	1.77	4/20/2019	1.1247
12/10/1991	128.7	12/2/1991	1.78	4/22/2019	1.1259
12/11/1991	129.15	12/3/1991	1.77	4/23/2019	1.1222
12/12/1991	129.24	12/4/1991	1.77	4/24/2019	1.1159
12/13/1991	128.8	12/5/1991	1.79	4/25/2019	1.1137
12/16/1991	128.47	12/6/1991	1.81	4/26/2019	1.1163
12/17/1991	128.6	12/9/1991	1.81	4/27/2019	1.1163
12/18/1991	128.45	12/10/1991	1.81	4/29/2019	1.1186
12/19/1991	128.33	12/11/1991	1.81	4/30/2019	1.1212
12/20/1991	127.57	12/12/1991	1.81	5/1/2019	1.1203
12/23/1991	126.55	12/13/1991	1.82	5/2/2019	1.1175
12/24/1991	127.55	12/16/1991	1.82	5/3/2019	1.1212
12/26/1991	126.78	12/17/1991	1.82	5/4/2019	1.1212
12/27/1991	125.57	12/18/1991	1.83	5/6/2019	1.1201
12/30/1991	125.75	12/19/1991	1.83	5/7/2019	1.1193
12/31/1991	124.9	12/20/1991	1.86	5/8/2019	1.1199
1/2/1992	124.5	12/23/1991	1.88	5/9/2019	1.122
1/3/1992	124.8	12/24/1991	1.87	5/10/2019	1.1236
1/6/1992	124.1	12/26/1991	1.88	5/11/2019	1.1236
1/7/1992	124.4	12/27/1991	1.88	5/13/2019	1.1232
1/8/1992	124.9	12/30/1991	1.87	5/14/2019	1.1207
1/9/1992	125.4	12/31/1991	1.87	5/15/2019	1.1207
1/10/1992	127.05	1/2/1992	1.87	5/16/2019	1.1173
1/13/1992	126.85	1/3/1992	1.85	5/17/2019	1.1167
1/14/1992	126.8	1/6/1992	1.88	5/18/2019	1.1167
1/15/1992	128.4	1/7/1992	1.87	5/20/2019	1.1168
1/16/1992	128.28	1/8/1992	1.87	5/21/2019	1.1164
1/17/1992	127.45	1/9/1992	1.83	5/22/2019	1.1158
1/21/1992	123.2	1/10/1992	1.79	5/23/2019	1.1182
1/22/1992	123.22	1/13/1992	1.8	5/24/2019	1.1206
1/23/1992	123.9	1/14/1992	1.79	5/25/2019	1.1206
1/24/1992	123.42	1/15/1992	1.75	5/27/2019	1.1193
1/27/1992	125.4	1/16/1992	1.76	5/28/2019	1.1165
1/28/1992	125.62	1/17/1992	1.78	5/29/2019	1.1137

1/29/1992	125.45	1/21/1992	1.81	5/30/2019	1.1132
1/30/1992	126	1/22/1992	1.81	5/31/2019	1.1198
1/31/1992	125.55	1/23/1992	1.8	6/1/2019	1.1198
2/3/1992	125.95	1/24/1992	1.81	6/3/2019	1.1245
2/4/1992	126.15	1/27/1992	1.78	6/4/2019	1.1253
2/5/1992	125.83	1/28/1992	1.79	6/5/2019	1.1228
2/6/1992	125.65	1/29/1992	1.81	6/6/2019	1.1279
2/7/1992	125.22	1/30/1992	1.77	6/7/2019	1.1342
2/10/1992	126.7	1/31/1992	1.79	6/8/2019	1.1342
2/11/1992	126.93	2/3/1992	1.8	6/10/2019	1.1314
2/12/1992	127.68	2/4/1992	1.8	6/11/2019	1.1328
2/13/1992	127.68	2/5/1992	1.81	6/12/2019	1.1293
2/14/1992	127.93	2/6/1992	1.82	6/13/2019	1.1279
2/18/1992	128	2/7/1992	1.84	6/14/2019	1.1237
2/19/1992	128.4	2/10/1992	1.83	6/15/2019	1.1237
2/20/1992	128.65	2/11/1992	1.8	6/17/2019	1.1222
2/21/1992	128.72	2/12/1992	1.79	6/18/2019	1.1196
2/24/1992	129.1	2/13/1992	1.77	6/19/2019	1.1236
2/25/1992	129.45	2/14/1992	1.77	6/20/2019	1.1293
2/26/1992	129.68	2/18/1992	1.75	6/21/2019	1.1396
2/27/1992	129.41	2/19/1992	1.75	6/22/2019	1.1396
2/28/1992	129.15	2/20/1992	1.75	6/24/2019	1.1399
3/2/1992	129.63	2/21/1992	1.75	6/25/2019	1.1366
3/3/1992	130.84	2/24/1992	1.75	6/26/2019	1.1374
3/4/1992	132.11	2/25/1992	1.76	6/27/2019	1.1369
3/5/1992	131.85	2/26/1992	1.75	6/28/2019	1.1389
3/6/1992	131.76	2/27/1992	1.75	6/29/2019	1.1389
3/9/1992	131.92	2/28/1992	1.76	7/2/2019	1.1289
3/10/1992	132.88	3/2/1992	1.75	7/3/2019	1.1288
3/11/1992	133.45	3/3/1992	1.74	7/4/2019	1.1288
3/12/1992	134.25	3/4/1992	1.72	7/5/2019	1.1235
3/13/1992	133.6	3/5/1992	1.72	7/6/2019	1.1232
3/16/1992	133.98	3/6/1992	1.72	7/8/2019	1.1217
3/17/1992	133.45	3/9/1992	1.72	7/9/2019	1.1207
3/18/1992	132.05	3/10/1992	1.71	7/10/2019	1.126
3/19/1992	133.27	3/11/1992	1.73	7/11/2019	1.1257
3/20/1992	134.15	3/12/1992	1.71	7/12/2019	1.1288
3/23/1992	133.7	3/13/1992	1.71	7/13/2019	1.1288
3/24/1992	133.69	3/16/1992	1.72	7/15/2019	1.1262
3/25/1992	133.35	3/17/1992	1.73	7/16/2019	1.1211
3/26/1992	133.95	3/18/1992	1.73	7/17/2019	1.1227
3/27/1992	133.12	3/19/1992	1.71	7/18/2019	1.1249
3/30/1992	133.06	3/20/1992	1.71	7/19/2019	1.1233
3/31/1992	132.92	3/23/1992	1.72	7/20/2019	1.1233

4/1/1992	134.5	3/24/1992	1.72	7/22/2019	1.121
4/2/1992	133.83	3/25/1992	1.73	7/23/2019	1.1153
4/3/1992	133.25	3/26/1992	1.72	7/24/2019	1.1143
4/6/1992	132.72	3/27/1992	1.74	7/25/2019	1.1147
4/7/1992	133.28	3/30/1992	1.73	7/26/2019	1.1148
4/8/1992	132.6	3/31/1992	1.74	7/27/2019	1.1148
4/9/1992	132.23	4/1/1992	1.73	7/29/2019	1.1147
4/10/1992	132.9	4/2/1992	1.73	7/30/2019	1.1158
4/13/1992	133.28	4/3/1992	1.74	7/31/2019	1.1078
4/14/1992	132.79	4/6/1992	1.75	8/1/2019	1.1078
4/15/1992	133.39	4/7/1992	1.75	8/2/2019	1.113
4/16/1992	133.9	4/8/1992	1.75	8/3/2019	1.113
4/17/1992	134	4/9/1992	1.76	8/5/2019	1.1225
4/20/1992	134.5	4/10/1992	1.77	8/6/2019	1.1202
4/21/1992	134.23	4/13/1992	1.76	8/7/2019	1.1206
4/22/1992	134.15	4/14/1992	1.77	8/8/2019	1.1187
4/23/1992	134.53	4/15/1992	1.76	8/9/2019	1.1312
4/24/1992	134.53	4/16/1992	1.75	8/10/2019	1.1312
4/27/1992	133.13	4/17/1992	1.75	8/12/2019	1.1216
4/28/1992	133.33	4/20/1992	1.74	8/13/2019	1.1174
4/29/1992	133.5	4/21/1992	1.75	8/14/2019	1.1144
4/30/1992	133.3	4/22/1992	1.76	8/15/2019	1.111
5/1/1992	132.75	4/23/1992	1.76	8/16/2019	1.1094
5/4/1992	132.7	4/24/1992	1.77	8/17/2019	1.1094
5/5/1992	133.07	4/27/1992	1.78	8/19/2019	1.1082
5/6/1992	132.5	4/28/1992	1.78	8/20/2019	1.1099
5/7/1992	132.7	4/29/1992	1.77	8/21/2019	1.1093
5/8/1992	133.4	4/30/1992	1.78	8/22/2019	1.1083
5/11/1992	133.17	5/1/1992	1.79	8/23/2019	1.1241
5/12/1992	130.5	5/4/1992	1.78	8/24/2019	1.1241
5/13/1992	130.4	5/5/1992	1.78	8/26/2019	1.1101
5/14/1992	130.2	5/6/1992	1.79	8/27/2019	1.1091
5/15/1992	130.25	5/7/1992	1.8	8/28/2019	1.1084
5/18/1992	128.8	5/8/1992	1.79	8/29/2019	1.1058
5/19/1992	129.1	5/11/1992	1.79	8/30/2019	1.101
5/20/1992	129.58	5/12/1992	1.81	8/31/2019	1.101
5/21/1992	130.25	5/13/1992	1.81	9/2/2019	1.0967
5/22/1992	129.4	5/14/1992	1.82	9/3/2019	1.0971
5/26/1992	129.33	5/15/1992	1.82	9/4/2019	1.1035
5/27/1992	129.95	5/18/1992	1.84	9/5/2019	1.1036
5/28/1992	129.62	5/19/1992	1.84	9/6/2019	1.1133
5/29/1992	127.75	5/20/1992	1.83	9/7/2019	1.1133
6/1/1992	127.45	5/21/1992	1.82	9/9/2019	1.1049
6/2/1992	127.53	5/22/1992	1.81	9/10/2019	1.105

6/3/1992	127.8	5/26/1992	1.83	9/11/2019	1.101
6/4/1992	127.57	5/27/1992	1.8	9/12/2019	1.106
6/5/1992	126.8	5/28/1992	1.81	9/13/2019	1.1156
6/8/1992	127.2	5/29/1992	1.83	9/14/2019	1.1156
6/9/1992	127.55	6/1/1992	1.82	9/16/2019	1.1006
6/10/1992	127.65	6/2/1992	1.82	9/17/2019	1.1072
6/11/1992	126.75	6/3/1992	1.82	9/18/2019	1.1031
6/12/1992	126.65	6/4/1992	1.83	9/19/2019	1.1046
6/15/1992	126.8	6/5/1992	1.84	9/20/2019	1.1015
6/16/1992	126.7	6/8/1992	1.83	9/21/2019	1.1015
6/17/1992	127.05	6/9/1992	1.83	9/23/2019	1.0996
6/18/1992	126.65	6/10/1992	1.83	9/24/2019	1.102
6/19/1992	126.93	6/11/1992	1.85	9/25/2019	1.0949
6/22/1992	127.1	6/12/1992	1.85	9/26/2019	1.0921
6/23/1992	127.23	6/15/1992	1.86	9/27/2019	1.0941
6/24/1992	126.68	6/16/1992	1.86	9/28/2019	1.0941
6/25/1992	125.45	6/17/1992	1.85	9/30/2019	1.0899
6/26/1992	125.72	6/18/1992	1.87	10/1/2019	1.0932
6/29/1992	125.25	6/19/1992	1.86	10/2/2019	1.096
6/30/1992	125.87	6/22/1992	1.86	10/3/2019	1.0972
7/1/1992	124.92	6/23/1992	1.86	10/4/2019	1.098
7/2/1992	124.6	6/24/1992	1.88	10/5/2019	1.098
7/3/1992	124.8	6/25/1992	1.89	10/7/2019	1.0972
7/6/1992	124.55	6/26/1992	1.89	10/8/2019	1.0959
7/7/1992	124.42	6/29/1992	1.91	10/9/2019	1.0985
7/8/1992	124.85	6/30/1992	1.9	10/10/2019	1.1008
7/9/1992	125.8	7/1/1992	1.91	10/11/2019	1.1035
7/10/1992	125.4	7/2/1992	1.92	10/12/2019	1.1035
7/13/1992	124.95	7/3/1992	1.91	10/14/2019	1.1028
7/14/1992	126	7/6/1992	1.91	10/15/2019	1.1034
7/15/1992	125	7/7/1992	1.92	10/16/2019	1.1075
7/16/1992	125.45	7/8/1992	1.92	10/17/2019	1.1126
7/17/1992	124.55	7/9/1992	1.9	10/18/2019	1.1165
7/20/1992	125.25	7/10/1992	1.92	10/19/2019	1.1165
7/21/1992	125.3	7/13/1992	1.93	10/21/2019	1.115
7/22/1992	126.9	7/14/1992	1.91	10/22/2019	1.113
7/23/1992	126.63	7/15/1992	1.93	10/23/2019	1.1132
7/24/1992	127.67	7/16/1992	1.94	10/24/2019	1.1105
7/27/1992	127.73	7/17/1992	1.95	10/25/2019	1.1081
7/28/1992	127.58	7/20/1992	1.92	10/26/2019	1.1081
7/29/1992	127.93	7/21/1992	1.91	10/28/2019	1.1099
7/30/1992	127.65	7/22/1992	1.9	10/29/2019	1.1113
7/31/1992	127.35	7/23/1992	1.91	10/30/2019	1.1153
8/3/1992	127.28	7/24/1992	1.9	10/31/2019	1.1152

8/4/1992	127.25	7/27/1992	1.92	11/1/2019	1.1193
8/5/1992	127.4	7/28/1992	1.93	11/2/2019	1.1193
8/6/1992	127.75	7/29/1992	1.92	11/4/2019	1.1123
8/7/1992	127.5	7/30/1992	1.92	11/5/2019	1.1075
8/10/1992	128.05	7/31/1992	1.92	11/6/2019	1.1071
8/11/1992	128.05	8/3/1992	1.92	11/7/2019	1.105
8/12/1992	127.72	8/4/1992	1.92	11/8/2019	1.1019
8/13/1992	127.27	8/5/1992	1.91	11/9/2019	1.1019
8/14/1992	126.25	8/6/1992	1.91	11/11/2019	1.1032
8/17/1992	125.75	8/7/1992	1.93	11/12/2019	1.1013
8/18/1992	126.25	8/10/1992	1.93	11/13/2019	1.1008
8/19/1992	126.3	8/11/1992	1.92	11/14/2019	1.1023
8/20/1992	126.32	8/12/1992	1.93	11/15/2019	1.1053
8/21/1992	126.07	8/13/1992	1.93	11/16/2019	1.1051
8/24/1992	124.68	8/14/1992	1.92	11/18/2019	1.1072
8/25/1992	124.9	8/17/1992	1.93	11/19/2019	1.1078
8/26/1992	124.95	8/18/1992	1.93	11/20/2019	1.1075
8/27/1992	124.9	8/19/1992	1.94	11/21/2019	1.1062
8/28/1992	123.26	8/20/1992	1.94	11/22/2019	1.102
8/31/1992	122.95	8/21/1992	1.95	11/23/2019	1.1021
9/1/1992	122.95	8/24/1992	1.99	11/25/2019	1.1013
9/2/1992	123	8/25/1992	1.99	11/26/2019	1.1023
9/3/1992	124	8/26/1992	1.99	11/27/2019	1.1005
9/4/1992	123.22	8/27/1992	1.98	11/28/2019	1.1013
9/8/1992	122.68	8/28/1992	1.98	11/29/2019	1.1018
9/9/1992	123.23	8/31/1992	1.99	11/30/2019	1.1018
9/10/1992	122.98	9/1/1992	2	12/2/2019	1.1078
9/11/1992	124.23	9/2/1992	2	12/3/2019	1.1082
9/14/1992	124.25	9/3/1992	1.98	12/4/2019	1.1076
9/15/1992	124.38	9/4/1992	1.99	12/5/2019	1.1105
9/16/1992	124.95	9/8/1992	2	12/6/2019	1.106
9/17/1992	124.43	9/9/1992	1.98	12/7/2019	1.1059
9/18/1992	124.63	9/10/1992	1.98	12/9/2019	1.1066
9/21/1992	123.72	9/11/1992	1.92	12/10/2019	1.1093
9/22/1992	121.2	9/14/1992	1.89	12/11/2019	1.1134
9/23/1992	120.15	9/15/1992	1.87	12/12/2019	1.1183
9/24/1992	120.7	9/16/1992	1.81	12/13/2019	1.1121
9/25/1992	120.5	9/17/1992	1.78	12/14/2019	1.112
9/28/1992	119.58	9/18/1992	1.74	12/16/2019	1.114
9/29/1992	119.75	9/21/1992	1.71	12/17/2019	1.1153
9/30/1992	120	9/22/1992	1.71	12/18/2019	1.1116
10/1/1992	120	9/23/1992	1.71	12/19/2019	1.1124
10/2/1992	119.35	9/24/1992	1.71	12/20/2019	1.1078
10/5/1992	119.65	9/25/1992	1.71	12/21/2019	1.108

10/6/1992	119.92	9/28/1992	1.73	12/23/2019	1.1091
10/7/1992	120.02	9/29/1992	1.77	12/24/2019	1.1089
10/8/1992	120.97	9/30/1992	1.78	12/25/2019	1.1092
10/9/1992	122	10/1/1992	1.73	12/26/2019	1.1096
10/13/1992	121.5	10/2/1992	1.71	12/27/2019	1.1173
10/14/1992	121.02	10/5/1992	1.7	12/28/2019	1.1175
10/15/1992	120.4	10/6/1992	1.71	12/30/2019	1.1202
10/16/1992	119.85	10/7/1992	1.72	12/31/2019	1.1222
10/19/1992	119.85	10/8/1992	1.69		
10/20/1992	121.95	10/9/1992	1.7		
10/21/1992	121.8	10/13/1992	1.71		
10/22/1992	120.75	10/14/1992	1.71		
10/23/1992	121.77	10/15/1992	1.7		
10/26/1992	122.03	10/16/1992	1.66		
10/27/1992	122.48	10/19/1992	1.63		
10/28/1992	122.5	10/20/1992	1.62		
10/29/1992	123.36	10/21/1992	1.61		
10/30/1992	123.3	10/22/1992	1.62		
11/2/1992	123.95	10/23/1992	1.61		
11/3/1992	122.25	10/26/1992	1.59		
11/4/1992	122.8	10/27/1992	1.58		
11/5/1992	122.67	10/28/1992	1.58		
11/6/1992	123.2	10/29/1992	1.57		
11/9/1992	123.9	10/30/1992	1.56		
11/10/1992	124.4	11/2/1992	1.53		
11/12/1992	124.12	11/3/1992	1.55		
11/13/1992	123.85	11/4/1992	1.55		
11/16/1992	124.85	11/5/1992	1.54		
11/17/1992	124.55	11/6/1992	1.54		
11/18/1992	124.38	11/9/1992	1.52		
11/19/1992	123.55	11/10/1992	1.51		
11/20/1992	124.22	11/12/1992	1.52		
11/23/1992	124.18	11/13/1992	1.55		
11/24/1992	124.1	11/16/1992	1.52		
11/25/1992	123.93	11/17/1992	1.52		
11/27/1992	124.4	11/18/1992	1.52		
11/30/1992	124.42	11/19/1992	1.53		
12/1/1992	124.4	11/20/1992	1.52		
12/2/1992	124.41	11/23/1992	1.52		
12/3/1992	124.67	11/24/1992	1.52		
12/4/1992	124.9	11/25/1992	1.53		
12/7/1992	124.44	11/27/1992	1.51		
12/8/1992	124	11/30/1992	1.51		
12/9/1992	124.1	12/1/1992	1.54		

12/10/1992	123.73	12/2/1992	1.55
12/11/1992	123.89	12/3/1992	1.57
12/14/1992	123.85	12/4/1992	1.56
12/15/1992	124.1	12/7/1992	1.59
12/16/1992	122.9	12/8/1992	1.6
12/17/1992	123.1	12/9/1992	1.57
12/18/1992	123.28	12/10/1992	1.56
12/21/1992	122.97	12/11/1992	1.56
12/22/1992	123.52	12/14/1992	1.57
12/23/1992	123.85	12/15/1992	1.57
12/24/1992	123.9	12/16/1992	1.58
12/28/1992	124.75	12/17/1992	1.57
12/29/1992	124.7	12/18/1992	1.57
12/30/1992	124.59	12/21/1992	1.56
12/31/1992	124.85	12/22/1992	1.54
1/4/1993	125.4	12/23/1992	1.53
1/5/1993	125.11	12/24/1992	1.52
1/6/1993	125.1	12/28/1992	1.51
1/7/1993	125.25	12/29/1992	1.51
1/8/1993	125.27	12/30/1992	1.51
1/11/1993	125.05	12/31/1992	1.51
1/12/1993	125.3	1/4/1993	1.5
1/13/1993	126.03	1/5/1993	1.55
1/14/1993	125.75	1/6/1993	1.54
1/15/1993	126.1	1/7/1993	1.54
1/19/1993	125.55	1/8/1993	1.54
1/20/1993	124.9	1/11/1993	1.55
1/21/1993	125	1/12/1993	1.54
1/22/1993	124.85	1/13/1993	1.54
1/25/1993	123.28	1/14/1993	1.54
1/26/1993	123.63	1/15/1993	1.53
1/27/1993	124.1	1/19/1993	1.55
1/28/1993	124.23	1/20/1993	1.54
1/29/1993	124.97	1/21/1993	1.52
2/1/1993	124.95	1/22/1993	1.53
2/2/1993	124.86	1/25/1993	1.56
2/3/1993	124.33	1/26/1993	1.54
2/4/1993	124.58	1/27/1993	1.51
2/5/1993	124.43	1/28/1993	1.52
2/8/1993	124.02	1/29/1993	1.49
2/9/1993	121.38	2/1/1993	1.45
2/10/1993	120.97	2/2/1993	1.45
2/11/1993	120.5	2/3/1993	1.43
2/12/1993	120.9	2/4/1993	1.45

2/16/1993	119.8	2/5/1993	1.45
2/17/1993	119.4	2/8/1993	1.44
2/18/1993	119.6	2/9/1993	1.43
2/19/1993	119.11	2/10/1993	1.43
2/22/1993	116.45	2/11/1993	1.42
2/23/1993	116.65	2/12/1993	1.42
2/24/1993	116.9	2/16/1993	1.45
2/25/1993	117.5	2/17/1993	1.44
2/26/1993	118.1	2/18/1993	1.45
3/1/1993	118.75	2/19/1993	1.45
3/2/1993	117.77	2/22/1993	1.45
3/3/1993	117.25	2/23/1993	1.46
3/4/1993	116.8	2/24/1993	1.44
3/5/1993	117.65	2/25/1993	1.43
3/8/1993	116.62	2/26/1993	1.42
3/9/1993	117.4	3/1/1993	1.44
3/10/1993	118.12	3/2/1993	1.45
3/11/1993	117.57	3/3/1993	1.45
3/12/1993	117.8	3/4/1993	1.45
3/15/1993	118.45	3/5/1993	1.45
3/16/1993	116.9	3/8/1993	1.45
3/17/1993	117.25	3/9/1993	1.43
3/18/1993	116.88	3/10/1993	1.43
3/19/1993	115.95	3/11/1993	1.43
3/22/1993	115.67	3/12/1993	1.43
3/23/1993	115.7	3/15/1993	1.43
3/24/1993	116.88	3/16/1993	1.44
3/25/1993	117.3	3/17/1993	1.45
3/26/1993	116.4	3/18/1993	1.48
3/29/1993	116.77	3/19/1993	1.49
3/30/1993	116.62	3/22/1993	1.49
3/31/1993	114.9	3/23/1993	1.48
4/1/1993	114.1	3/24/1993	1.48
4/2/1993	114.2	3/25/1993	1.47
4/5/1993	113.6	3/26/1993	1.49
4/6/1993	114	3/29/1993	1.49
4/7/1993	113.7	3/30/1993	1.5
4/8/1993	113.45	3/31/1993	1.51
4/9/1993	113.2	4/1/1993	1.53
4/12/1993	112.75	4/2/1993	1.51
4/13/1993	113.4	4/5/1993	1.52
4/14/1993	113.9	4/6/1993	1.51
4/15/1993	113.4	4/7/1993	1.51
4/16/1993	112.63	4/8/1993	1.53

4/19/1993	111.03	4/9/1993	1.53
4/20/1993	110.8	4/12/1993	1.55
4/21/1993	111.1	4/13/1993	1.56
4/22/1993	110.05	4/14/1993	1.55
4/23/1993	110.62	4/15/1993	1.54
4/26/1993	110.45	4/16/1993	1.53
4/27/1993	111.25	4/19/1993	1.54
4/28/1993	112.4	4/20/1993	1.54
4/29/1993	111.75	4/21/1993	1.54
4/30/1993	111.27	4/22/1993	1.55
5/3/1993	110.9	4/23/1993	1.58
5/4/1993	110.3	4/26/1993	1.59
5/5/1993	110.25	4/27/1993	1.58
5/6/1993	110.3	4/28/1993	1.57
5/7/1993	110.35	4/29/1993	1.57
5/10/1993	111.75	4/30/1993	1.57
5/11/1993	111.05	5/3/1993	1.56
5/12/1993	111.5	5/4/1993	1.57
5/13/1993	111.7	5/5/1993	1.57
5/14/1993	110.85	5/6/1993	1.57
5/17/1993	111.4	5/7/1993	1.57
5/18/1993	111.59	5/10/1993	1.54
5/19/1993	110.52	5/11/1993	1.54
5/20/1993	110.5	5/12/1993	1.53
5/21/1993	110.43	5/13/1993	1.53
5/24/1993	110.35	5/14/1993	1.54
5/25/1993	109.5	5/17/1993	1.53
5/26/1993	108.65	5/18/1993	1.53
5/27/1993	107.8	5/19/1993	1.54
5/28/1993	107.17	5/20/1993	1.56
6/1/1993	107.23	5/21/1993	1.54
6/2/1993	107.68	5/24/1993	1.54
6/3/1993	107.4	5/25/1993	1.54
6/4/1993	107.75	5/26/1993	1.55
6/7/1993	107.36	5/27/1993	1.55
6/8/1993	106.3	5/28/1993	1.56
6/9/1993	106.55	6/1/1993	1.55
6/10/1993	106.16	6/2/1993	1.54
6/11/1993	106.1	6/3/1993	1.54
6/14/1993	105.15	6/4/1993	1.52
6/15/1993	105.6	6/7/1993	1.52
6/16/1993	106.6	6/8/1993	1.52
6/17/1993	106.75	6/9/1993	1.52
6/18/1993	109.5	6/10/1993	1.52

6/21/1993	111.05	6/11/1993	1.52
6/22/1993	111.35	6/14/1993	1.53
6/23/1993	109.15	6/15/1993	1.52
6/24/1993	109.25	6/16/1993	1.5
6/25/1993	106.15	6/17/1993	1.51
6/28/1993	106.05	6/18/1993	1.5
6/29/1993	107.13	6/21/1993	1.49
6/30/1993	106.8	6/22/1993	1.48
7/1/1993	107.85	6/23/1993	1.47
7/2/1993	108.7	6/24/1993	1.47
7/6/1993	108.28	6/25/1993	1.48
7/7/1993	107.7	6/28/1993	1.49
7/8/1993	108.75	6/29/1993	1.5
7/9/1993	109.67	6/30/1993	1.49
7/12/1993	109.65	7/1/1993	1.51
7/13/1993	108.34	7/2/1993	1.51
7/14/1993	107.5	7/6/1993	1.51
7/15/1993	108.25	7/7/1993	1.49
7/16/1993	107.8	7/8/1993	1.49
7/19/1993	108.5	7/9/1993	1.48
7/20/1993	108.4	7/12/1993	1.48
7/21/1993	108.5	7/13/1993	1.49
7/22/1993	106.9	7/14/1993	1.5
7/23/1993	106.8	7/15/1993	1.49
7/26/1993	106.9	7/16/1993	1.48
7/27/1993	106.35	7/19/1993	1.5
7/28/1993	105.33	7/20/1993	1.5
7/29/1993	106.3	7/21/1993	1.52
7/30/1993	105.05	7/22/1993	1.51
8/2/1993	104.35	7/23/1993	1.5
8/3/1993	104.43	7/26/1993	1.5
8/4/1993	104.8	7/27/1993	1.49
8/5/1993	104.25	7/28/1993	1.49
8/6/1993	104.45	7/29/1993	1.49
8/9/1993	104.93	7/30/1993	1.49
8/10/1993	104.67	8/2/1993	1.49
8/11/1993	103.68	8/3/1993	1.5
8/12/1993	103.17	8/4/1993	1.5
8/13/1993	102.18	8/5/1993	1.49
8/16/1993	101.1	8/6/1993	1.5
8/17/1993	101.55	8/9/1993	1.49
8/18/1993	101.6	8/10/1993	1.48
8/19/1993	103.95	8/11/1993	1.47
8/20/1993	104.85	8/12/1993	1.46

8/23/1993	103.12	8/13/1993	1.46
8/24/1993	103.73	8/16/1993	1.48
8/25/1993	104.95	8/17/1993	1.49
8/26/1993	104.4	8/18/1993	1.51
8/27/1993	104	8/19/1993	1.51
8/30/1993	103.94	8/20/1993	1.51
8/31/1993	104.73	8/23/1993	1.5
9/1/1993	105.7	8/24/1993	1.5
9/2/1993	106	8/25/1993	1.48
9/3/1993	105.05	8/26/1993	1.5
9/7/1993	104.05	8/27/1993	1.5
9/8/1993	105.64	8/30/1993	1.49
9/9/1993	105.2	8/31/1993	1.49
9/10/1993	106.2	9/1/1993	1.51
9/13/1993	106.3	9/2/1993	1.5
9/14/1993	105.85	9/3/1993	1.53
9/15/1993	106.3	9/7/1993	1.54
9/16/1993	104.45	9/8/1993	1.54
9/17/1993	104.5	9/9/1993	1.55
9/20/1993	104.31	9/10/1993	1.55
9/21/1993	106.5	9/13/1993	1.54
9/22/1993	106.5	9/14/1993	1.55
9/23/1993	106.07	9/15/1993	1.55
9/24/1993	106.05	9/16/1993	1.53
9/27/1993	105.9	9/17/1993	1.53
9/28/1993	105.25	9/20/1993	1.53
9/29/1993	105.2	9/21/1993	1.5
9/30/1993	106.05	9/22/1993	1.52
10/1/1993	106.05	9/23/1993	1.51
10/4/1993	105.8	9/24/1993	1.5
10/5/1993	105.57	9/27/1993	1.51
10/6/1993	105.6	9/28/1993	1.52
10/7/1993	105.15	9/29/1993	1.51
10/8/1993	105.57	9/30/1993	1.5
10/12/1993	105.95	10/1/1993	1.5
10/13/1993	106.02	10/4/1993	1.51
10/14/1993	107.43	10/5/1993	1.52
10/15/1993	107.08	10/6/1993	1.53
10/18/1993	107.47	10/7/1993	1.52
10/19/1993	107.07	10/8/1993	1.54
10/20/1993	107.31	10/12/1993	1.53
10/21/1993	108.35	10/13/1993	1.52
10/22/1993	108.16	10/14/1993	1.51
10/25/1993	108.36	10/15/1993	1.51

10/26/1993	108.14	10/18/1993	1.5
10/27/1993	108.47	10/19/1993	1.49
10/28/1993	108.5	10/20/1993	1.49
10/29/1993	108.35	10/21/1993	1.49
11/1/1993	108.28	10/22/1993	1.47
11/2/1993	107.57	10/25/1993	1.49
11/3/1993	107.3	10/26/1993	1.48
11/4/1993	108.27	10/27/1993	1.48
11/5/1993	108.2	10/28/1993	1.48
11/8/1993	108.07	10/29/1993	1.49
11/9/1993	108.26	11/1/1993	1.48
11/10/1993	107.28	11/2/1993	1.48
11/12/1993	106.3	11/3/1993	1.48
11/15/1993	106.9	11/4/1993	1.48
11/16/1993	106.73	11/5/1993	1.49
11/17/1993	107	11/8/1993	1.48
11/18/1993	107.1	11/9/1993	1.47
11/19/1993	108.3	11/10/1993	1.48
11/22/1993	108.27	11/12/1993	1.48
11/23/1993	108.45	11/15/1993	1.49
11/24/1993	108.15	11/16/1993	1.48
11/26/1993	108.75	11/17/1993	1.48
11/29/1993	109.27	11/18/1993	1.48
11/30/1993	109.08	11/19/1993	1.47
12/1/1993	108.7	11/22/1993	1.47
12/2/1993	108.74	11/23/1993	1.49
12/3/1993	108.46	11/24/1993	1.49
12/6/1993	108.23	11/26/1993	1.48
12/7/1993	107.6	11/29/1993	1.49
12/8/1993	108.62	11/30/1993	1.49
12/9/1993	108.75	12/1/1993	1.48
12/10/1993	109.18	12/2/1993	1.48
12/13/1993	108.98	12/3/1993	1.49
12/14/1993	109.38	12/6/1993	1.5
12/15/1993	109.66	12/7/1993	1.49
12/16/1993	109.72	12/8/1993	1.5
12/17/1993	110.1	12/9/1993	1.49
12/20/1993	110.55	12/10/1993	1.49
12/21/1993	111.08	12/13/1993	1.49
12/22/1993	110.57	12/14/1993	1.49
12/23/1993	110.55	12/15/1993	1.48
12/24/1993	110.95	12/16/1993	1.49
12/27/1993	111.53	12/17/1993	1.49
12/28/1993	111.35	12/20/1993	1.49

12/29/1993	111.6	12/21/1993	1.49
12/30/1993	112	12/22/1993	1.49
12/31/1993	111.7	12/23/1993	1.5
1/3/1994	112.5	12/24/1993	1.5
1/4/1994	112.75	12/27/1993	1.5
1/5/1994	113.1	12/28/1993	1.51
1/6/1994	112.75	12/29/1993	1.49
1/7/1994	111.97	12/30/1993	1.48
1/10/1994	112.38	12/31/1993	1.48
1/11/1994	112.35	1/3/1994	1.48
1/12/1994	112.4	1/4/1994	1.48
1/13/1994	111.92	1/5/1994	1.49
1/14/1994	111.24	1/6/1994	1.49
1/18/1994	110.75	1/7/1994	1.49
1/19/1994	110.85	1/10/1994	1.49
1/20/1994	111.6	1/11/1994	1.49
1/21/1994	111.25	1/12/1994	1.5
1/24/1994	111.8	1/13/1994	1.5
1/25/1994	111.15	1/14/1994	1.49
1/26/1994	110.28	1/18/1994	1.5
1/27/1994	109.62	1/19/1994	1.49
1/28/1994	109.45	1/20/1994	1.5
1/31/1994	108.72	1/21/1994	1.49
2/1/1994	108.05	1/24/1994	1.49
2/2/1994	108.03	1/25/1994	1.49
2/3/1994	108.18	1/26/1994	1.49
2/4/1994	108.98	1/27/1994	1.49
2/7/1994	108.56	1/28/1994	1.5
2/8/1994	108.66	1/31/1994	1.5
2/9/1994	107.89	2/1/1994	1.5
2/10/1994	108.45	2/2/1994	1.5
2/11/1994	107.67	2/3/1994	1.49
2/14/1994	104.08	2/4/1994	1.48
2/15/1994	103.95	2/7/1994	1.48
2/16/1994	103.8	2/8/1994	1.47
2/17/1994	104.2	2/9/1994	1.46
2/18/1994	104.15	2/10/1994	1.46
2/22/1994	105.27	2/11/1994	1.46
2/23/1994	105.8	2/14/1994	1.47
2/24/1994	105.15	2/15/1994	1.48
2/25/1994	104.63	2/16/1994	1.48
2/28/1994	104.22	2/17/1994	1.48
3/1/1994	104.8	2/18/1994	1.48
3/2/1994	103.7	2/22/1994	1.48

3/3/1994	103.73	2/23/1994	1.48
3/4/1994	105.6	2/24/1994	1.48
3/7/1994	105.73	2/25/1994	1.49
3/8/1994	105.3	2/28/1994	1.49
3/9/1994	105.88	3/1/1994	1.49
3/10/1994	105.7	3/2/1994	1.49
3/11/1994	105.05	3/3/1994	1.5
3/14/1994	106	3/4/1994	1.49
3/15/1994	105.97	3/7/1994	1.49
3/16/1994	105.85	3/8/1994	1.49
3/17/1994	105.82	3/9/1994	1.49
3/18/1994	106.05	3/10/1994	1.5
3/21/1994	106.25	3/11/1994	1.5
3/22/1994	106	3/14/1994	1.49
3/23/1994	106.4	3/15/1994	1.49
3/24/1994	105.52	3/16/1994	1.49
3/25/1994	104.85	3/17/1994	1.49
3/28/1994	104.12	3/18/1994	1.49
3/29/1994	103.45	3/21/1994	1.48
3/30/1994	103.07	3/22/1994	1.49
3/31/1994	102.4	3/23/1994	1.49
4/1/1994	103.75	3/24/1994	1.49
4/4/1994	103.3	3/25/1994	1.5
4/5/1994	103.85	3/28/1994	1.5
4/6/1994	104.45	3/29/1994	1.49
4/7/1994	104.85	3/30/1994	1.48
4/8/1994	105.02	3/31/1994	1.49
4/11/1994	103.45	4/1/1994	1.47
4/12/1994	103.62	4/4/1994	1.47
4/13/1994	103.57	4/5/1994	1.46
4/14/1994	104.15	4/6/1994	1.47
4/15/1994	103.6	4/7/1994	1.47
4/18/1994	103.4	4/8/1994	1.48
4/19/1994	103.23	4/11/1994	1.47
4/20/1994	103.3	4/12/1994	1.47
4/21/1994	103.65	4/13/1994	1.48
4/22/1994	103.6	4/14/1994	1.48
4/25/1994	103.26	4/15/1994	1.47
4/26/1994	102.95	4/18/1994	1.47
4/27/1994	102.35	4/19/1994	1.48
4/28/1994	101.77	4/20/1994	1.49
4/29/1994	102.05	4/21/1994	1.49
5/2/1994	101.79	4/22/1994	1.49
5/3/1994	101.2	4/25/1994	1.49

5/4/1994	102	4/26/1994	1.5
5/5/1994	102.7	4/27/1994	1.51
5/6/1994	102.72	4/28/1994	1.51
5/9/1994	102.7	4/29/1994	1.51
5/10/1994	104	5/2/1994	1.52
5/11/1994	104.42	5/3/1994	1.51
5/12/1994	104.23	5/4/1994	1.5
5/13/1994	104.9	5/5/1994	1.5
5/16/1994	104.8	5/6/1994	1.49
5/17/1994	104.37	5/9/1994	1.5
5/18/1994	103.55	5/10/1994	1.49
5/19/1994	104.25	5/11/1994	1.49
5/20/1994	103.97	5/12/1994	1.5
5/23/1994	104.33	5/13/1994	1.5
5/24/1994	104.9	5/16/1994	1.5
5/25/1994	104.5	5/17/1994	1.51
5/26/1994	104.45	5/18/1994	1.51
5/27/1994	104.3	5/19/1994	1.51
5/31/1994	104.74	5/20/1994	1.51
6/1/1994	104.7	5/23/1994	1.51
6/2/1994	104.98	5/24/1994	1.51
6/3/1994	105.38	5/25/1994	1.51
6/6/1994	105.25	5/26/1994	1.51
6/7/1994	104.9	5/27/1994	1.51
6/8/1994	104.05	5/31/1994	1.51
6/9/1994	104.45	6/1/1994	1.52
6/10/1994	103.7	6/2/1994	1.51
6/13/1994	103	6/3/1994	1.51
6/14/1994	102.5	6/6/1994	1.51
6/15/1994	102.78	6/7/1994	1.51
6/16/1994	103.28	6/8/1994	1.51
6/17/1994	102.75	6/9/1994	1.51
6/20/1994	101.9	6/10/1994	1.51
6/21/1994	101.78	6/13/1994	1.52
6/22/1994	101.17	6/14/1994	1.52
6/23/1994	101.1	6/15/1994	1.52
6/24/1994	100.5	6/16/1994	1.52
6/27/1994	100.05	6/17/1994	1.53
6/28/1994	100.03	6/20/1994	1.54
6/29/1994	98.82	6/21/1994	1.54
6/30/1994	98.51	6/22/1994	1.53
7/1/1994	98.51	6/23/1994	1.54
7/5/1994	98.87	6/24/1994	1.55
7/6/1994	98.23	6/27/1994	1.55

7/7/1994	98.86	6/28/1994	1.55
7/8/1994	98.1	6/29/1994	1.55
7/11/1994	97.37	6/30/1994	1.55
7/12/1994	96.81	7/1/1994	1.54
7/13/1994	97.9	7/5/1994	1.54
7/14/1994	98.4	7/6/1994	1.55
7/15/1994	98.1	7/7/1994	1.54
7/18/1994	98.51	7/8/1994	1.54
7/19/1994	99.2	7/11/1994	1.56
7/20/1994	98.55	7/12/1994	1.57
7/21/1994	98.55	7/13/1994	1.57
7/22/1994	98.55	7/14/1994	1.56
7/25/1994	98.95	7/15/1994	1.56
7/26/1994	98.03	7/18/1994	1.56
7/27/1994	98.18	7/19/1994	1.55
7/28/1994	99.18	7/20/1994	1.55
7/29/1994	100.05	7/21/1994	1.54
8/1/1994	99.35	7/22/1994	1.53
8/2/1994	100.37	7/25/1994	1.53
8/3/1994	100.42	7/26/1994	1.52
8/4/1994	100.2	7/27/1994	1.53
8/5/1994	100.37	7/28/1994	1.53
8/8/1994	101.33	7/29/1994	1.54
8/9/1994	101.2	8/1/1994	1.54
8/10/1994	101.2	8/2/1994	1.54
8/11/1994	100.85	8/3/1994	1.54
8/12/1994	100.27	8/4/1994	1.54
8/15/1994	100.1	8/5/1994	1.54
8/16/1994	100.31	8/8/1994	1.54
8/17/1994	100.31	8/9/1994	1.54
8/18/1994	98.85	8/10/1994	1.54
8/19/1994	98.57	8/11/1994	1.54
8/22/1994	98.01	8/12/1994	1.55
8/23/1994	98.4	8/15/1994	1.54
8/24/1994	98.62	8/16/1994	1.54
8/25/1994	99.71	8/17/1994	1.54
8/26/1994	100.4	8/18/1994	1.55
8/29/1994	100.05	8/19/1994	1.55
8/30/1994	99.63	8/22/1994	1.55
8/31/1994	100.11	8/23/1994	1.55
9/1/1994	99.63	8/24/1994	1.55
9/2/1994	99.2	8/25/1994	1.55
9/6/1994	98.77	8/26/1994	1.54
9/7/1994	99.25	8/29/1994	1.53

9/8/1994	99.48	8/30/1994	1.54
9/9/1994	99.2	8/31/1994	1.54
9/12/1994	99	9/1/1994	1.54
9/13/1994	98.96	9/2/1994	1.55
9/14/1994	99.05	9/6/1994	1.55
9/15/1994	99.45	9/7/1994	1.55
9/16/1994	98.72	9/8/1994	1.54
9/19/1994	98.58	9/9/1994	1.55
9/20/1994	97.79	9/12/1994	1.57
9/21/1994	97.92	9/13/1994	1.56
9/22/1994	98.05	9/14/1994	1.57
9/23/1994	97.7	9/15/1994	1.56
9/26/1994	98.65	9/16/1994	1.58
9/27/1994	98.37	9/19/1994	1.57
9/28/1994	98.77	9/20/1994	1.57
9/29/1994	98.67	9/21/1994	1.58
9/30/1994	99.05	9/22/1994	1.58
10/3/1994	99.5	9/23/1994	1.58
10/4/1994	99.65	9/26/1994	1.57
10/5/1994	99.47	9/27/1994	1.58
10/6/1994	99.65	9/28/1994	1.58
10/7/1994	100.37	9/29/1994	1.58
10/11/1994	100.5	9/30/1994	1.58
10/12/1994	99.95	10/3/1994	1.58
10/13/1994	99.75	10/4/1994	1.58
10/14/1994	98.43	10/5/1994	1.59
10/17/1994	97.68	10/6/1994	1.59
10/18/1994	97.79	10/7/1994	1.59
10/19/1994	97.3	10/11/1994	1.58
10/20/1994	97.2	10/12/1994	1.58
10/21/1994	97.37	10/13/1994	1.58
10/24/1994	97.2	10/14/1994	1.59
10/25/1994	96.95	10/17/1994	1.61
10/26/1994	97.05	10/18/1994	1.61
10/27/1994	96.95	10/19/1994	1.62
10/28/1994	97.4	10/20/1994	1.62
10/31/1994	96.9	10/21/1994	1.63
11/1/1994	96.77	10/24/1994	1.63
11/2/1994	97	10/25/1994	1.64
11/3/1994	98.2	10/26/1994	1.63
11/4/1994	97.65	10/27/1994	1.64
11/7/1994	97.24	10/28/1994	1.62
11/8/1994	96.93	10/31/1994	1.64
11/9/1994	97.78	11/1/1994	1.63

11/10/1994	97.92	11/2/1994	1.63
11/14/1994	98.07	11/3/1994	1.61
11/15/1994	98.28	11/4/1994	1.61
11/16/1994	98.37	11/7/1994	1.62
11/17/1994	98.1	11/8/1994	1.62
11/18/1994	98.5	11/9/1994	1.61
11/21/1994	98.41	11/10/1994	1.6
11/22/1994	98.19	11/14/1994	1.59
11/23/1994	98.27	11/15/1994	1.58
11/25/1994	98.75	11/16/1994	1.57
11/28/1994	98.59	11/17/1994	1.58
11/29/1994	98.95	11/18/1994	1.57
11/30/1994	98.91	11/21/1994	1.57
12/1/1994	99.4	11/22/1994	1.57
12/2/1994	100.39	11/23/1994	1.57
12/5/1994	100.32	11/25/1994	1.56
12/6/1994	100.35	11/28/1994	1.56
12/7/1994	100.13	11/29/1994	1.56
12/8/1994	100.41	11/30/1994	1.57
12/9/1994	100.22	12/1/1994	1.57
12/12/1994	100.04	12/2/1994	1.56
12/13/1994	100.32	12/5/1994	1.56
12/14/1994	100.3	12/6/1994	1.56
12/15/1994	100.26	12/7/1994	1.56
12/16/1994	100.28	12/8/1994	1.56
12/19/1994	100.15	12/9/1994	1.56
12/20/1994	100.32	12/12/1994	1.56
12/21/1994	100.23	12/13/1994	1.56
12/22/1994	100.45	12/14/1994	1.56
12/23/1994	100.22	12/15/1994	1.56
12/27/1994	100.46	12/16/1994	1.56
12/28/1994	100.33	12/19/1994	1.56
12/29/1994	99.65	12/20/1994	1.56
12/30/1994	99.6	12/21/1994	1.56
1/3/1995	100.52	12/22/1994	1.55
1/4/1995	101.4	12/23/1994	1.54
1/5/1995	100.97	12/27/1994	1.55
1/6/1995	101.37	12/28/1994	1.54
1/9/1995	100.33	12/29/1994	1.56
1/10/1995	100.4	12/30/1994	1.57
1/11/1995	99.9	1/3/1995	1.56
1/12/1995	98.8	1/4/1995	1.56
1/13/1995	98.77	1/5/1995	1.56
1/17/1995	99	1/6/1995	1.55

1/18/1995	99.55	1/9/1995	1.56
1/19/1995	99.43	1/10/1995	1.56
1/20/1995	99.4	1/11/1995	1.56
1/23/1995	99.75	1/12/1995	1.57
1/24/1995	99.64	1/13/1995	1.57
1/25/1995	99.6	1/17/1995	1.57
1/26/1995	99.31	1/18/1995	1.57
1/27/1995	99.35	1/19/1995	1.58
1/30/1995	98.4	1/20/1995	1.59
1/31/1995	99.43	1/23/1995	1.6
2/1/1995	99.4	1/24/1995	1.6
2/2/1995	99.5	1/25/1995	1.59
2/3/1995	99.75	1/26/1995	1.59
2/6/1995	99.3	1/27/1995	1.59
2/7/1995	99.42	1/30/1995	1.59
2/8/1995	98.98	1/31/1995	1.58
2/9/1995	98.85	2/1/1995	1.58
2/10/1995	98.86	2/2/1995	1.58
2/13/1995	98.66	2/3/1995	1.56
2/14/1995	98.65	2/6/1995	1.56
2/15/1995	98.52	2/7/1995	1.56
2/16/1995	97.55	2/8/1995	1.55
2/17/1995	97.48	2/9/1995	1.56
2/21/1995	97.3	2/10/1995	1.56
2/22/1995	97.03	2/13/1995	1.56
2/23/1995	96.8	2/14/1995	1.56
2/24/1995	97.1	2/15/1995	1.56
2/27/1995	96.75	2/16/1995	1.58
2/28/1995	96.6	2/17/1995	1.58
3/1/1995	96.75	2/21/1995	1.58
3/2/1995	95.81	2/22/1995	1.59
3/3/1995	94.4	2/23/1995	1.59
3/6/1995	92.6	2/24/1995	1.59
3/7/1995	90.85	2/27/1995	1.58
3/8/1995	91.27	2/28/1995	1.58
3/9/1995	90.57	3/1/1995	1.58
3/10/1995	91.23	3/2/1995	1.59
3/13/1995	90.5	3/3/1995	1.62
3/14/1995	90.97	3/6/1995	1.63
3/15/1995	89.4	3/7/1995	1.64
3/16/1995	90.3	3/8/1995	1.62
3/17/1995	89.19	3/9/1995	1.62
3/20/1995	89.42	3/10/1995	1.58
3/21/1995	89.38	3/13/1995	1.6

3/22/1995	88.92	3/14/1995	1.59
3/23/1995	88.31	3/15/1995	1.6
3/24/1995	89.1	3/16/1995	1.59
3/27/1995	89.07	3/17/1995	1.58
3/28/1995	89.22	3/20/1995	1.58
3/29/1995	88.31	3/21/1995	1.59
3/30/1995	89.53	3/22/1995	1.59
3/31/1995	86.85	3/23/1995	1.59
4/3/1995	86.25	3/24/1995	1.59
4/4/1995	86.36	3/27/1995	1.6
4/5/1995	86.25	3/28/1995	1.61
4/6/1995	85.47	3/29/1995	1.61
4/7/1995	84.32	3/30/1995	1.6
4/10/1995	83.1	3/31/1995	1.62
4/11/1995	83.8	4/3/1995	1.62
4/12/1995	84	4/4/1995	1.6
4/13/1995	83.59	4/5/1995	1.61
4/14/1995	83.35	4/6/1995	1.61
4/17/1995	82.1	4/7/1995	1.6
4/18/1995	81.4	4/10/1995	1.59
4/19/1995	81.12	4/11/1995	1.59
4/20/1995	82.95	4/12/1995	1.59
4/21/1995	82.92	4/13/1995	1.61
4/24/1995	83.26	4/14/1995	1.6
4/25/1995	81.95	4/17/1995	1.62
4/26/1995	83.98	4/18/1995	1.61
4/27/1995	83.58	4/19/1995	1.62
4/28/1995	84.04	4/20/1995	1.61
5/1/1995	83.53	4/21/1995	1.61
5/2/1995	83.69	4/24/1995	1.61
5/3/1995	83.45	4/25/1995	1.61
5/4/1995	83.62	4/26/1995	1.61
5/5/1995	84.03	4/27/1995	1.62
5/8/1995	83	4/28/1995	1.61
5/9/1995	82.95	5/1/1995	1.62
5/10/1995	83.87	5/2/1995	1.61
5/11/1995	85.8	5/3/1995	1.62
5/12/1995	87	5/4/1995	1.62
5/15/1995	86.86	5/5/1995	1.6
5/16/1995	86.2	5/8/1995	1.61
5/17/1995	86.73	5/9/1995	1.59
5/18/1995	87.43	5/10/1995	1.58
5/19/1995	86.77	5/11/1995	1.56
5/22/1995	87.47	5/12/1995	1.57

5/23/1995	87.38	5/15/1995	1.57
5/24/1995	87.15	5/16/1995	1.57
5/25/1995	85.05	5/17/1995	1.57
5/26/1995	82.85	5/18/1995	1.56
5/30/1995	83	5/19/1995	1.57
5/31/1995	84.65	5/22/1995	1.58
6/1/1995	84.95	5/23/1995	1.57
6/2/1995	84.9	5/24/1995	1.58
6/5/1995	84.63	5/25/1995	1.6
6/6/1995	85.1	5/26/1995	1.6
6/7/1995	84.24	5/30/1995	1.6
6/8/1995	84.9	5/31/1995	1.59
6/9/1995	84.4	6/1/1995	1.59
6/12/1995	83.92	6/2/1995	1.59
6/13/1995	84.33	6/5/1995	1.6
6/14/1995	84.4	6/6/1995	1.59
6/15/1995	84.82	6/7/1995	1.59
6/16/1995	84.66	6/8/1995	1.59
6/19/1995	84.95	6/9/1995	1.59
6/20/1995	84.65	6/12/1995	1.6
6/21/1995	84.38	6/13/1995	1.6
6/22/1995	84.65	6/14/1995	1.61
6/23/1995	84.5	6/15/1995	1.6
6/26/1995	84.34	6/16/1995	1.61
6/27/1995	84.08	6/19/1995	1.6
6/28/1995	85.7	6/20/1995	1.6
6/29/1995	84.7	6/21/1995	1.6
6/30/1995	84.78	6/22/1995	1.6
7/3/1995	84.8	6/23/1995	1.6
7/5/1995	84.94	6/26/1995	1.59
7/6/1995	85.18	6/27/1995	1.58
7/7/1995	86.77	6/28/1995	1.57
7/10/1995	87.09	6/29/1995	1.59
7/11/1995	87.45	6/30/1995	1.59
7/12/1995	87.51	7/3/1995	1.6
7/13/1995	87.4	7/5/1995	1.6
7/14/1995	87.89	7/6/1995	1.6
7/17/1995	88.65	7/7/1995	1.59
7/18/1995	88.35	7/10/1995	1.59
7/19/1995	87.75	7/11/1995	1.59
7/20/1995	87.76	7/12/1995	1.59
7/21/1995	88.55	7/13/1995	1.6
7/24/1995	87.55	7/14/1995	1.59
7/25/1995	87.88	7/17/1995	1.59

7/26/1995	87.95	7/18/1995	1.6
7/27/1995	87.95	7/19/1995	1.6
7/28/1995	88.18	7/20/1995	1.6
7/31/1995	88.34	7/21/1995	1.59
8/1/1995	88.43	7/24/1995	1.6
8/2/1995	90.82	7/25/1995	1.59
8/3/1995	90.45	7/26/1995	1.6
8/4/1995	91.25	7/27/1995	1.6
8/7/1995	91.3	7/28/1995	1.6
8/8/1995	91.77	7/31/1995	1.6
8/9/1995	91.57	8/1/1995	1.6
8/10/1995	92.83	8/2/1995	1.6
8/11/1995	93.77	8/3/1995	1.61
8/14/1995	93.61	8/4/1995	1.61
8/15/1995	96.68	8/7/1995	1.6
8/16/1995	97.8	8/8/1995	1.6
8/17/1995	97.85	8/9/1995	1.6
8/18/1995	96.95	8/10/1995	1.59
8/21/1995	96.55	8/11/1995	1.58
8/22/1995	96.73	8/14/1995	1.57
8/23/1995	96.5	8/15/1995	1.56
8/24/1995	96.55	8/16/1995	1.55
8/25/1995	96.64	8/17/1995	1.53
8/28/1995	96.6	8/18/1995	1.54
8/29/1995	97.63	8/21/1995	1.54
8/30/1995	98.95	8/22/1995	1.54
8/31/1995	97.75	8/23/1995	1.54
9/1/1995	97.49	8/24/1995	1.54
9/5/1995	97.77	8/25/1995	1.54
9/6/1995	98.79	8/28/1995	1.55
9/7/1995	98.58	8/29/1995	1.55
9/8/1995	99.75	8/30/1995	1.54
9/11/1995	99.78	8/31/1995	1.55
9/12/1995	100.87	9/1/1995	1.55
9/13/1995	102.5	9/5/1995	1.56
9/14/1995	102.55	9/6/1995	1.55
9/15/1995	103.52	9/7/1995	1.55
9/18/1995	103.55	9/8/1995	1.55
9/19/1995	104.2	9/11/1995	1.55
9/20/1995	103.25	9/12/1995	1.55
9/21/1995	100.1	9/13/1995	1.55
9/22/1995	98.5	9/14/1995	1.55
9/25/1995	99.88	9/15/1995	1.55
9/26/1995	100.83	9/18/1995	1.55

9/27/1995	100.17	9/19/1995	1.55
9/28/1995	99.73	9/20/1995	1.55
9/29/1995	99.1	9/21/1995	1.57
10/2/1995	100.72	9/22/1995	1.58
10/3/1995	101.65	9/25/1995	1.57
10/4/1995	100.73	9/26/1995	1.57
10/5/1995	100.25	9/27/1995	1.57
10/6/1995	100.85	9/28/1995	1.58
10/10/1995	100.64	9/29/1995	1.58
10/11/1995	100.9	10/2/1995	1.59
10/12/1995	100.28	10/3/1995	1.58
10/13/1995	100.8	10/4/1995	1.58
10/16/1995	100.45	10/5/1995	1.58
10/17/1995	100.33	10/6/1995	1.58
10/18/1995	100.62	10/10/1995	1.58
10/19/1995	100.59	10/11/1995	1.57
10/20/1995	100.25	10/12/1995	1.57
10/23/1995	99.7	10/13/1995	1.57
10/24/1995	100.17	10/16/1995	1.58
10/25/1995	101.27	10/17/1995	1.57
10/26/1995	101.8	10/18/1995	1.57
10/27/1995	101.71	10/19/1995	1.57
10/30/1995	101.65	10/20/1995	1.58
10/31/1995	102.26	10/23/1995	1.58
11/1/1995	103.07	10/24/1995	1.58
11/2/1995	103.59	10/25/1995	1.58
11/3/1995	103.88	10/26/1995	1.57
11/6/1995	103.2	10/27/1995	1.58
11/7/1995	103.18	10/30/1995	1.58
11/8/1995	102.5	10/31/1995	1.58
11/9/1995	100.75	11/1/1995	1.58
11/10/1995	100.95	11/2/1995	1.58
11/13/1995	101.7	11/3/1995	1.58
11/14/1995	101.68	11/6/1995	1.58
11/15/1995	100.9	11/7/1995	1.58
11/16/1995	102.15	11/8/1995	1.58
11/17/1995	102.03	11/9/1995	1.58
11/20/1995	101.35	11/10/1995	1.58
11/21/1995	101.63	11/13/1995	1.56
11/22/1995	100.5	11/14/1995	1.56
11/24/1995	101.5	11/15/1995	1.56
11/27/1995	101.8	11/16/1995	1.56
11/28/1995	101.12	11/17/1995	1.55
11/29/1995	101.46	11/20/1995	1.55

11/30/1995	101.8	11/21/1995	1.56
12/1/1995	101.2	11/22/1995	1.57
12/4/1995	101.05	11/24/1995	1.56
12/5/1995	101.42	11/27/1995	1.55
12/6/1995	101.37	11/28/1995	1.55
12/7/1995	101.4	11/29/1995	1.54
12/8/1995	100.95	11/30/1995	1.53
12/11/1995	101.07	12/1/1995	1.54
12/12/1995	101.85	12/4/1995	1.54
12/13/1995	101.75	12/5/1995	1.54
12/14/1995	101.5	12/6/1995	1.54
12/15/1995	102.14	12/7/1995	1.54
12/18/1995	101.7	12/8/1995	1.53
12/19/1995	101.85	12/11/1995	1.53
12/20/1995	102	12/12/1995	1.53
12/21/1995	101.81	12/13/1995	1.53
12/22/1995	102.6	12/14/1995	1.54
12/26/1995	102.38	12/15/1995	1.54
12/27/1995	102.8	12/18/1995	1.54
12/28/1995	102.87	12/19/1995	1.54
12/29/1995	103.28	12/20/1995	1.54
1/2/1996	103.92	12/21/1995	1.54
1/3/1996	104.35	12/22/1995	1.54
1/4/1996	106.41	12/26/1995	1.56
1/5/1996	105.13	12/27/1995	1.56
1/8/1996	105.8	12/28/1995	1.54
1/9/1996	104.9	12/29/1995	1.55
1/10/1996	105.28	1/2/1996	1.56
1/11/1996	104.8	1/3/1996	1.55
1/12/1996	105.07	1/4/1996	1.55
1/16/1996	105.88	1/5/1996	1.55
1/17/1996	105.38	1/8/1996	1.55
1/18/1996	105.44	1/9/1996	1.55
1/19/1996	105.4	1/10/1996	1.55
1/22/1996	105.76	1/11/1996	1.54
1/23/1996	105.8	1/12/1996	1.55
1/24/1996	106.92	1/16/1996	1.54
1/25/1996	106.9	1/17/1996	1.53
1/26/1996	106.6	1/18/1996	1.52
1/29/1996	106.8	1/19/1996	1.51
1/30/1996	107.29	1/22/1996	1.51
1/31/1996	106.95	1/23/1996	1.51
2/1/1996	107.08	1/24/1996	1.51
2/2/1996	106.7	1/25/1996	1.51

2/5/1996	105.02	1/26/1996	1.5
2/6/1996	105.54	1/29/1996	1.51
2/7/1996	106.2	1/30/1996	1.5
2/8/1996	106.9	1/31/1996	1.51
2/9/1996	107.1	2/1/1996	1.51
2/12/1996	106.67	2/2/1996	1.52
2/13/1996	106.93	2/5/1996	1.54
2/14/1996	106.77	2/6/1996	1.54
2/15/1996	106.18	2/7/1996	1.54
2/16/1996	105.35	2/8/1996	1.54
2/20/1996	106.1	2/9/1996	1.53
2/21/1996	105.25	2/12/1996	1.53
2/22/1996	104.95	2/13/1996	1.53
2/23/1996	104.73	2/14/1996	1.54
2/26/1996	104.33	2/15/1996	1.54
2/27/1996	104.37	2/16/1996	1.55
2/28/1996	104.47	2/20/1996	1.54
2/29/1996	105.12	2/21/1996	1.54
3/1/1996	105.7	2/22/1996	1.54
3/4/1996	105.05	2/23/1996	1.54
3/5/1996	105.1	2/26/1996	1.54
3/6/1996	105.37	2/27/1996	1.54
3/7/1996	105.25	2/28/1996	1.53
3/8/1996	105.94	2/29/1996	1.53
3/11/1996	105.35	3/1/1996	1.53
3/12/1996	105.54	3/4/1996	1.53
3/13/1996	105.29	3/5/1996	1.53
3/14/1996	105.48	3/6/1996	1.53
3/15/1996	105.87	3/7/1996	1.53
3/18/1996	106.02	3/8/1996	1.52
3/19/1996	106.26	3/11/1996	1.52
3/20/1996	106.44	3/12/1996	1.52
3/21/1996	106.72	3/13/1996	1.52
3/22/1996	106.8	3/14/1996	1.52
3/25/1996	106.19	3/15/1996	1.53
3/26/1996	106.39	3/18/1996	1.53
3/27/1996	106.64	3/19/1996	1.53
3/28/1996	106.34	3/20/1996	1.54
3/29/1996	107	3/21/1996	1.54
4/1/1996	107.53	3/22/1996	1.53
4/2/1996	107.48	3/25/1996	1.52
4/3/1996	106.94	3/26/1996	1.52
4/4/1996	107.09	3/27/1996	1.52
4/5/1996	107.67	3/28/1996	1.52

4/8/1996	107.42	3/29/1996	1.53
4/9/1996	108.18	4/1/1996	1.52
4/10/1996	108.56	4/2/1996	1.52
4/11/1996	108.52	4/3/1996	1.53
4/12/1996	108.67	4/4/1996	1.53
4/15/1996	108.36	4/5/1996	1.53
4/16/1996	108.28	4/8/1996	1.53
4/17/1996	108.27	4/9/1996	1.52
4/18/1996	107.1	4/10/1996	1.51
4/19/1996	107.1	4/11/1996	1.51
4/22/1996	106.7	4/12/1996	1.51
4/23/1996	106.59	4/15/1996	1.51
4/24/1996	106.77	4/16/1996	1.51
4/25/1996	106.47	4/17/1996	1.51
4/26/1996	105.54	4/18/1996	1.51
4/29/1996	104.52	4/19/1996	1.52
4/30/1996	104.63	4/22/1996	1.51
5/1/1996	105.08	4/23/1996	1.52
5/2/1996	104.49	4/24/1996	1.51
5/3/1996	104.83	4/25/1996	1.51
5/6/1996	104.93	4/26/1996	1.51
5/7/1996	104.97	4/29/1996	1.51
5/8/1996	105.15	4/30/1996	1.51
5/9/1996	104.8	5/1/1996	1.49
5/10/1996	105.5	5/2/1996	1.5
5/13/1996	104.96	5/3/1996	1.5
5/14/1996	105.8	5/6/1996	1.51
5/15/1996	106.85	5/7/1996	1.51
5/16/1996	106.67	5/8/1996	1.52
5/17/1996	106.53	5/9/1996	1.52
5/20/1996	107.14	5/10/1996	1.52
5/21/1996	107	5/13/1996	1.51
5/22/1996	107.04	5/14/1996	1.51
5/23/1996	106.78	5/15/1996	1.51
5/24/1996	107.9	5/16/1996	1.51
5/28/1996	108.7	5/17/1996	1.52
5/29/1996	108.77	5/20/1996	1.51
5/30/1996	107.65	5/21/1996	1.51
5/31/1996	107.99	5/22/1996	1.51
6/3/1996	108.37	5/23/1996	1.51
6/4/1996	109.2	5/24/1996	1.51
6/5/1996	108.84	5/28/1996	1.51
6/6/1996	109.26	5/29/1996	1.52
6/7/1996	109.23	5/30/1996	1.53

6/10/1996	109.07	5/31/1996	1.55
6/11/1996	109.5	6/3/1996	1.55
6/12/1996	109.47	6/4/1996	1.55
6/13/1996	108.85	6/5/1996	1.55
6/14/1996	108.87	6/6/1996	1.54
6/17/1996	108.85	6/7/1996	1.54
6/18/1996	108.04	6/10/1996	1.53
6/19/1996	108.05	6/11/1996	1.54
6/20/1996	108.1	6/12/1996	1.53
6/21/1996	109.1	6/13/1996	1.53
6/24/1996	108.94	6/14/1996	1.54
6/25/1996	109.03	6/17/1996	1.55
6/26/1996	109.5	6/18/1996	1.54
6/27/1996	109.45	6/19/1996	1.54
6/28/1996	109.48	6/20/1996	1.54
7/1/1996	109.56	6/21/1996	1.54
7/2/1996	110.1	6/24/1996	1.54
7/3/1996	110.31	6/25/1996	1.54
7/5/1996	110.95	6/26/1996	1.54
7/8/1996	110.94	6/27/1996	1.55
7/9/1996	110.28	6/28/1996	1.55
7/10/1996	110.18	7/1/1996	1.55
7/11/1996	110.18	7/2/1996	1.56
7/12/1996	110.69	7/3/1996	1.56
7/15/1996	110.45	7/5/1996	1.55
7/16/1996	109.15	7/8/1996	1.55
7/17/1996	108.62	7/9/1996	1.55
7/18/1996	107.93	7/10/1996	1.55
7/19/1996	108.22	7/11/1996	1.56
7/22/1996	107.5	7/12/1996	1.55
7/23/1996	108.09	7/15/1996	1.55
7/24/1996	108.29	7/16/1996	1.56
7/25/1996	108.38	7/17/1996	1.54
7/26/1996	108.33	7/18/1996	1.55
7/29/1996	109.2	7/19/1996	1.55
7/30/1996	108.08	7/22/1996	1.55
7/31/1996	106.77	7/23/1996	1.55
8/1/1996	106.75	7/24/1996	1.55
8/2/1996	107.05	7/25/1996	1.56
8/5/1996	106.64	7/26/1996	1.55
8/6/1996	106.92	7/29/1996	1.56
8/7/1996	107.95	7/30/1996	1.56
8/8/1996	108.14	7/31/1996	1.56
8/9/1996	108.12	8/1/1996	1.56

8/12/1996	107.72	8/2/1996	1.54
8/13/1996	107.59	8/5/1996	1.54
8/14/1996	107.94	8/6/1996	1.54
8/15/1996	108.01	8/7/1996	1.54
8/16/1996	107.96	8/8/1996	1.55
8/19/1996	107.87	8/9/1996	1.55
8/20/1996	108.3	8/12/1996	1.55
8/21/1996	108.34	8/13/1996	1.55
8/22/1996	108.23	8/14/1996	1.55
8/23/1996	108.4	8/15/1996	1.55
8/26/1996	107.7	8/16/1996	1.55
8/27/1996	107.78	8/19/1996	1.54
8/28/1996	108.44	8/20/1996	1.55
8/29/1996	108.5	8/21/1996	1.55
8/30/1996	108.7	8/22/1996	1.55
9/3/1996	109.28	8/23/1996	1.55
9/4/1996	108.85	8/26/1996	1.56
9/5/1996	109.09	8/27/1996	1.55
9/6/1996	109.37	8/28/1996	1.56
9/9/1996	109.19	8/29/1996	1.56
9/10/1996	109.84	8/30/1996	1.56
9/11/1996	110.25	9/3/1996	1.57
9/12/1996	110.3	9/4/1996	1.57
9/13/1996	110.44	9/5/1996	1.57
9/16/1996	110.15	9/6/1996	1.56
9/17/1996	110.39	9/9/1996	1.56
9/18/1996	109.21	9/10/1996	1.56
9/19/1996	109.38	9/11/1996	1.56
9/20/1996	109.87	9/12/1996	1.55
9/23/1996	109.86	9/13/1996	1.55
9/24/1996	109.82	9/16/1996	1.56
9/25/1996	110.38	9/17/1996	1.55
9/26/1996	110.45	9/18/1996	1.56
9/27/1996	110.85	9/19/1996	1.55
9/30/1996	111.65	9/20/1996	1.56
10/1/1996	111.37	9/23/1996	1.56
10/2/1996	111.66	9/24/1996	1.56
10/3/1996	111.48	9/25/1996	1.56
10/4/1996	111.63	9/26/1996	1.56
10/7/1996	111.27	9/27/1996	1.56
10/8/1996	111.31	9/30/1996	1.57
10/9/1996	111.47	10/1/1996	1.56
10/10/1996	111.28	10/2/1996	1.57
10/11/1996	111.66	10/3/1996	1.57

10/15/1996	112.28	10/4/1996	1.56
10/16/1996	112.14	10/7/1996	1.56
10/17/1996	112.22	10/8/1996	1.56
10/18/1996	112.54	10/9/1996	1.56
10/21/1996	112.76	10/10/1996	1.57
10/22/1996	112.86	10/11/1996	1.58
10/23/1996	112.97	10/15/1996	1.58
10/24/1996	112.85	10/16/1996	1.58
10/25/1996	113.33	10/17/1996	1.59
10/28/1996	114.12	10/18/1996	1.59
10/29/1996	114.11	10/21/1996	1.59
10/30/1996	113.97	10/22/1996	1.6
10/31/1996	113.79	10/23/1996	1.6
11/1/1996	113.28	10/24/1996	1.59
11/4/1996	113.97	10/25/1996	1.61
11/5/1996	114.22	10/28/1996	1.61
11/6/1996	113.98	10/29/1996	1.61
11/7/1996	111.54	10/30/1996	1.63
11/8/1996	111.63	10/31/1996	1.63
11/12/1996	111.5	11/1/1996	1.64
11/13/1996	111.41	11/4/1996	1.64
11/14/1996	111.29	11/5/1996	1.65
11/15/1996	111.3	11/6/1996	1.64
11/18/1996	111.31	11/7/1996	1.65
11/19/1996	111.55	11/8/1996	1.65
11/20/1996	111.25	11/12/1996	1.65
11/21/1996	111.42	11/13/1996	1.66
11/22/1996	111.41	11/14/1996	1.67
11/25/1996	112.69	11/15/1996	1.66
11/26/1996	112.66	11/18/1996	1.67
11/27/1996	113.33	11/19/1996	1.68
11/29/1996	113.88	11/20/1996	1.68
12/2/1996	113.8	11/21/1996	1.69
12/3/1996	113.59	11/22/1996	1.68
12/4/1996	113.13	11/25/1996	1.67
12/5/1996	112.35	11/26/1996	1.67
12/6/1996	112.84	11/27/1996	1.68
12/9/1996	113.27	11/29/1996	1.68
12/10/1996	113.28	12/2/1996	1.68
12/11/1996	112.9	12/3/1996	1.64
12/12/1996	113.55	12/4/1996	1.64
12/13/1996	113.8	12/5/1996	1.63
12/16/1996	114.24	12/6/1996	1.64
12/17/1996	113.63	12/9/1996	1.65

12/18/1996	113.65	12/10/1996	1.65
12/19/1996	114	12/11/1996	1.66
12/20/1996	114.25	12/12/1996	1.66
12/23/1996	114.12	12/13/1996	1.66
12/24/1996	114.5	12/16/1996	1.66
12/26/1996	114.92	12/17/1996	1.67
12/27/1996	116.13	12/18/1996	1.67
12/30/1996	115.88	12/19/1996	1.65
12/31/1996	115.77	12/20/1996	1.67
1/2/1997	115.49	12/23/1996	1.67
1/3/1997	116.33	12/24/1996	1.67
1/6/1997	115.8	12/26/1996	1.67
1/7/1997	115.34	12/27/1996	1.69
1/8/1997	115.86	12/30/1996	1.69
1/9/1997	116.19	12/31/1996	1.71
1/10/1997	116.1	1/2/1997	1.69
1/13/1997	116.41	1/3/1997	1.69
1/14/1997	116.9	1/6/1997	1.69
1/15/1997	117.24	1/7/1997	1.7
1/16/1997	116.54	1/8/1997	1.69
1/17/1997	117.11	1/9/1997	1.69
1/21/1997	117.8	1/10/1997	1.68
1/22/1997	118.92	1/13/1997	1.67
1/23/1997	119.65	1/14/1997	1.67
1/24/1997	119.06	1/15/1997	1.68
1/27/1997	119.45	1/16/1997	1.68
1/28/1997	121.19	1/17/1997	1.66
1/29/1997	121.98	1/21/1997	1.66
1/30/1997	121.55	1/22/1997	1.65
1/31/1997	121.25	1/23/1997	1.63
2/3/1997	121.68	1/24/1997	1.63
2/4/1997	122.34	1/27/1997	1.62
2/5/1997	123.59	1/28/1997	1.62
2/6/1997	123.82	1/29/1997	1.62
2/7/1997	124.54	1/30/1997	1.62
2/10/1997	122.74	1/31/1997	1.6
2/11/1997	123.17	2/3/1997	1.61
2/12/1997	124.02	2/4/1997	1.62
2/13/1997	124.35	2/5/1997	1.64
2/14/1997	124.06	2/6/1997	1.64
2/18/1997	123.92	2/7/1997	1.62
2/19/1997	124.3	2/10/1997	1.64
2/20/1997	122.83	2/11/1997	1.64
2/21/1997	123.28	2/12/1997	1.63

2/24/1997	122.18	2/13/1997	1.62
2/25/1997	121.93	2/14/1997	1.62
2/26/1997	121.9	2/18/1997	1.6
2/27/1997	120.8	2/19/1997	1.61
2/28/1997	120.83	2/20/1997	1.61
3/3/1997	121.15	2/21/1997	1.62
3/4/1997	121.95	2/24/1997	1.63
3/5/1997	121.5	2/25/1997	1.63
3/6/1997	121.28	2/26/1997	1.63
3/7/1997	121.88	2/27/1997	1.63
3/10/1997	121.7	2/28/1997	1.63
3/11/1997	121.77	3/3/1997	1.62
3/12/1997	122.68	3/4/1997	1.62
3/13/1997	123.24	3/5/1997	1.61
3/14/1997	123.46	3/6/1997	1.61
3/17/1997	123.65	3/7/1997	1.6
3/18/1997	122.45	3/10/1997	1.6
3/19/1997	122.8	3/11/1997	1.61
3/20/1997	123.59	3/12/1997	1.59
3/21/1997	122.82	3/13/1997	1.6
3/24/1997	122.93	3/14/1997	1.6
3/25/1997	123.9	3/17/1997	1.59
3/26/1997	124.23	3/18/1997	1.59
3/27/1997	123.65	3/19/1997	1.6
3/28/1997	123.9	3/20/1997	1.59
3/31/1997	123.72	3/21/1997	1.6
4/1/1997	122.7	3/24/1997	1.62
4/2/1997	122.72	3/25/1997	1.62
4/3/1997	122.8	3/26/1997	1.63
4/4/1997	124.27	3/27/1997	1.63
4/7/1997	125.67	3/28/1997	1.63
4/8/1997	126.08	3/31/1997	1.64
4/9/1997	126.86	4/1/1997	1.65
4/10/1997	125.95	4/2/1997	1.64
4/11/1997	126.04	4/3/1997	1.65
4/14/1997	126.48	4/4/1997	1.64
4/15/1997	126.35	4/7/1997	1.63
4/16/1997	125.75	4/8/1997	1.62
4/17/1997	126.05	4/9/1997	1.62
4/18/1997	125.88	4/10/1997	1.62
4/21/1997	125.66	4/11/1997	1.62
4/22/1997	126.25	4/14/1997	1.62
4/23/1997	126.16	4/15/1997	1.63
4/24/1997	125.96	4/16/1997	1.62

4/25/1997	125.88	4/17/1997	1.63
4/28/1997	126.68	4/18/1997	1.63
4/29/1997	126.81	4/21/1997	1.64
4/30/1997	127.03	4/22/1997	1.64
5/1/1997	126.64	4/23/1997	1.62
5/2/1997	126.57	4/24/1997	1.63
5/5/1997	126.7	4/25/1997	1.62
5/6/1997	125.45	4/28/1997	1.62
5/7/1997	125.09	4/29/1997	1.63
5/8/1997	123.85	4/30/1997	1.62
5/9/1997	120.73	5/1/1997	1.62
5/12/1997	118.95	5/2/1997	1.62
5/13/1997	118.75	5/5/1997	1.62
5/14/1997	118.33	5/6/1997	1.64
5/15/1997	116.28	5/7/1997	1.64
5/16/1997	115.43	5/8/1997	1.62
5/19/1997	116.05	5/9/1997	1.62
5/20/1997	113.8	5/12/1997	1.62
5/21/1997	114.08	5/13/1997	1.63
5/22/1997	115.96	5/14/1997	1.64
5/23/1997	115.8	5/15/1997	1.64
5/27/1997	116.45	5/16/1997	1.63
5/28/1997	115.52	5/19/1997	1.64
5/29/1997	116.21	5/20/1997	1.64
5/30/1997	116.4	5/21/1997	1.65
6/2/1997	116.74	5/22/1997	1.62
6/3/1997	116.15	5/23/1997	1.63
6/4/1997	116.3	5/27/1997	1.63
6/5/1997	115.67	5/28/1997	1.64
6/6/1997	115.4	5/29/1997	1.64
6/9/1997	112.63	5/30/1997	1.64
6/10/1997	112.6	6/2/1997	1.63
6/11/1997	111.42	6/3/1997	1.63
6/12/1997	113.98	6/4/1997	1.63
6/13/1997	113.5	6/5/1997	1.63
6/16/1997	113.49	6/6/1997	1.63
6/17/1997	113.35	6/9/1997	1.64
6/18/1997	113.5	6/10/1997	1.64
6/19/1997	114.09	6/11/1997	1.64
6/20/1997	114.62	6/12/1997	1.64
6/23/1997	115.3	6/13/1997	1.64
6/24/1997	114.8	6/16/1997	1.64
6/25/1997	113.95	6/17/1997	1.64
6/26/1997	113.23	6/18/1997	1.64

6/27/1997	114.67	6/19/1997	1.65
6/30/1997	114.61	6/20/1997	1.65
7/1/1997	114.93	6/23/1997	1.67
7/2/1997	114.52	6/24/1997	1.66
7/3/1997	113.46	6/25/1997	1.66
7/7/1997	112.6	6/26/1997	1.67
7/8/1997	112.76	6/27/1997	1.66
7/9/1997	112.97	6/30/1997	1.67
7/10/1997	113.08	7/1/1997	1.66
7/11/1997	113.88	7/2/1997	1.67
7/14/1997	113.76	7/3/1997	1.69
7/15/1997	115.87	7/7/1997	1.69
7/16/1997	116.28	7/8/1997	1.69
7/17/1997	116.13	7/9/1997	1.68
7/18/1997	115.46	7/10/1997	1.69
7/21/1997	115.88	7/11/1997	1.69
7/22/1997	115.68	7/14/1997	1.69
7/23/1997	115.85	7/15/1997	1.68
7/24/1997	115.95	7/16/1997	1.67
7/25/1997	116.75	7/17/1997	1.68
7/28/1997	117.76	7/18/1997	1.68
7/29/1997	118	7/21/1997	1.68
7/30/1997	118.33	7/22/1997	1.67
7/31/1997	118.37	7/23/1997	1.68
8/1/1997	118.47	7/24/1997	1.67
8/4/1997	118.34	7/25/1997	1.66
8/5/1997	119.26	7/28/1997	1.63
8/6/1997	118.65	7/29/1997	1.63
8/7/1997	118.4	7/30/1997	1.62
8/8/1997	115.3	7/31/1997	1.64
8/11/1997	115.85	8/1/1997	1.63
8/12/1997	116.21	8/4/1997	1.63
8/13/1997	115.78	8/5/1997	1.63
8/14/1997	117.75	8/6/1997	1.6
8/15/1997	117.8	8/7/1997	1.59
8/18/1997	117.81	8/8/1997	1.59
8/19/1997	118.45	8/11/1997	1.59
8/20/1997	118.08	8/12/1997	1.58
8/21/1997	117.78	8/13/1997	1.58
8/22/1997	117.26	8/14/1997	1.59
8/25/1997	118.73	8/15/1997	1.61
8/26/1997	118.32	8/18/1997	1.61
8/27/1997	118.88	8/19/1997	1.6
8/28/1997	118.75	8/20/1997	1.59

8/29/1997	120.65	8/21/1997	1.59
9/2/1997	121.55	8/22/1997	1.61
9/3/1997	121.03	8/25/1997	1.61
9/4/1997	120.72	8/26/1997	1.61
9/5/1997	121.09	8/27/1997	1.61
9/8/1997	121.02	8/28/1997	1.62
9/9/1997	119.05	8/29/1997	1.62
9/10/1997	119.26	9/2/1997	1.59
9/11/1997	119.58	9/3/1997	1.58
9/12/1997	120.93	9/4/1997	1.59
9/15/1997	120.4	9/5/1997	1.59
9/16/1997	121.1	9/8/1997	1.58
9/17/1997	120.99	9/9/1997	1.59
9/18/1997	121.98	9/10/1997	1.59
9/19/1997	121.93	9/11/1997	1.6
9/22/1997	122.25	9/12/1997	1.61
9/23/1997	121.53	9/15/1997	1.6
9/24/1997	120.4	9/16/1997	1.59
9/25/1997	121.3	9/17/1997	1.6
9/26/1997	120.87	9/18/1997	1.61
9/29/1997	121	9/19/1997	1.61
9/30/1997	120.71	9/22/1997	1.6
10/1/1997	120.8	9/23/1997	1.61
10/2/1997	121.8	9/24/1997	1.61
10/3/1997	121.93	9/25/1997	1.63
10/6/1997	121.93	9/26/1997	1.61
10/7/1997	122.01	9/29/1997	1.61
10/8/1997	121.09	9/30/1997	1.61
10/9/1997	121.18	10/1/1997	1.61
10/10/1997	120.13	10/2/1997	1.61
10/14/1997	121.75	10/3/1997	1.61
10/15/1997	121.31	10/6/1997	1.61
10/16/1997	119.87	10/7/1997	1.62
10/17/1997	120.19	10/8/1997	1.62
10/20/1997	121.4	10/9/1997	1.62
10/21/1997	120.66	10/10/1997	1.62
10/22/1997	120.71	10/14/1997	1.62
10/23/1997	121.67	10/15/1997	1.62
10/24/1997	121.73	10/16/1997	1.62
10/27/1997	121.87	10/17/1997	1.61
10/28/1997	119.7	10/20/1997	1.63
10/29/1997	120.53	10/21/1997	1.63
10/30/1997	120.68	10/22/1997	1.63
10/31/1997	120.39	10/23/1997	1.63

11/3/1997	121.04	10/24/1997	1.63
11/4/1997	121.83	10/27/1997	1.65
11/5/1997	122.56	10/28/1997	1.68
11/6/1997	123.16	10/29/1997	1.67
11/7/1997	123.97	10/30/1997	1.67
11/10/1997	124.15	10/31/1997	1.68
11/12/1997	126.1	11/3/1997	1.68
11/13/1997	125.93	11/4/1997	1.68
11/14/1997	126.78	11/5/1997	1.68
11/17/1997	125.85	11/6/1997	1.69
11/18/1997	125.85	11/7/1997	1.69
11/19/1997	127.22	11/10/1997	1.69
11/20/1997	126.81	11/12/1997	1.7
11/21/1997	125.85	11/13/1997	1.7
11/24/1997	127.07	11/14/1997	1.69
11/25/1997	127.45	11/17/1997	1.69
11/26/1997	127.51	11/18/1997	1.7
11/28/1997	127.74	11/19/1997	1.69
12/1/1997	129.15	11/20/1997	1.69
12/2/1997	128.77	11/21/1997	1.69
12/3/1997	128.72	11/24/1997	1.69
12/4/1997	129.4	11/25/1997	1.68
12/5/1997	130.2	11/26/1997	1.67
12/8/1997	130.5	11/28/1997	1.69
12/9/1997	129.8	12/1/1997	1.68
12/10/1997	129.09	12/2/1997	1.68
12/11/1997	129.92	12/3/1997	1.68
12/12/1997	130.73	12/4/1997	1.67
12/15/1997	131.08	12/5/1997	1.66
12/16/1997	130.87	12/8/1997	1.65
12/17/1997	127	12/9/1997	1.65
12/18/1997	128.53	12/10/1997	1.65
12/19/1997	129.1	12/11/1997	1.66
12/22/1997	130.38	12/12/1997	1.65
12/23/1997	130	12/15/1997	1.63
12/24/1997	130.06	12/16/1997	1.63
12/26/1997	130.3	12/17/1997	1.65
12/29/1997	130.05	12/18/1997	1.66
12/30/1997	130.05	12/19/1997	1.67
12/31/1997	130.45	12/22/1997	1.66
1/2/1998	132.4	12/23/1997	1.67
1/5/1998	133.99	12/24/1997	1.67
1/6/1998	133.88	12/26/1997	1.67
1/7/1998	131.7	12/29/1997	1.67

1/8/1998	132.49	12/30/1997	1.66
1/9/1998	131.52	12/31/1997	1.64
1/12/1998	132.83	1/2/1998	1.64
1/13/1998	131.72	1/5/1998	1.63
1/14/1998	131.43	1/6/1998	1.63
1/15/1998	130.41	1/7/1998	1.63
1/16/1998	128.88	1/8/1998	1.61
1/20/1998	128.8	1/9/1998	1.62
1/21/1998	127.5	1/12/1998	1.62
1/22/1998	127.22	1/13/1998	1.63
1/23/1998	125.78	1/14/1998	1.63
1/26/1998	126.64	1/15/1998	1.63
1/27/1998	126.02	1/16/1998	1.63
1/28/1998	125.26	1/20/1998	1.63
1/29/1998	125.38	1/21/1998	1.63
1/30/1998	127.1	1/22/1998	1.65
2/2/1998	126.65	1/23/1998	1.67
2/3/1998	126.02	1/26/1998	1.65
2/4/1998	123.78	1/27/1998	1.65
2/5/1998	123.31	1/28/1998	1.64
2/6/1998	124.26	1/29/1998	1.64
2/9/1998	124.28	1/30/1998	1.63
2/10/1998	123.47	2/2/1998	1.64
2/11/1998	123.53	2/3/1998	1.64
2/12/1998	123.78	2/4/1998	1.66
2/13/1998	125.37	2/5/1998	1.65
2/17/1998	126.87	2/6/1998	1.65
2/18/1998	126.35	2/9/1998	1.63
2/19/1998	126.25	2/10/1998	1.62
2/20/1998	127.73	2/11/1998	1.63
2/23/1998	128.92	2/12/1998	1.64
2/24/1998	128.15	2/13/1998	1.63
2/25/1998	128.62	2/17/1998	1.63
2/26/1998	127.72	2/18/1998	1.64
2/27/1998	126.12	2/19/1998	1.64
3/2/1998	125.38	2/20/1998	1.64
3/3/1998	126.05	2/23/1998	1.65
3/4/1998	126.79	2/24/1998	1.65
3/5/1998	127.61	2/25/1998	1.65
3/6/1998	128.42	2/26/1998	1.64
3/9/1998	127.78	2/27/1998	1.65
3/10/1998	127.63	3/2/1998	1.65
3/11/1998	129.3	3/3/1998	1.65
3/12/1998	129.25	3/4/1998	1.65

3/13/1998	128.23	3/5/1998	1.65
3/16/1998	129.4	3/6/1998	1.63
3/17/1998	129.41	3/9/1998	1.64
3/18/1998	130.17	3/10/1998	1.64
3/19/1998	130.43	3/11/1998	1.65
3/20/1998	130.34	3/12/1998	1.66
3/23/1998	130.28	3/13/1998	1.67
3/24/1998	130.25	3/16/1998	1.67
3/25/1998	128.76	3/17/1998	1.67
3/26/1998	128.71	3/18/1998	1.67
3/27/1998	130.17	3/19/1998	1.67
3/30/1998	132.16	3/20/1998	1.66
3/31/1998	133.29	3/23/1998	1.68
4/1/1998	133.76	3/24/1998	1.68
4/2/1998	133.5	3/25/1998	1.67
4/3/1998	135.05	3/26/1998	1.69
4/6/1998	134.71	3/27/1998	1.68
4/7/1998	133.68	3/30/1998	1.68
4/8/1998	132.64	3/31/1998	1.68
4/9/1998	130.21	4/1/1998	1.67
4/10/1998	128.96	4/2/1998	1.67
4/13/1998	129.52	4/3/1998	1.66
4/14/1998	129.35	4/6/1998	1.66
4/15/1998	129.45	4/7/1998	1.67
4/16/1998	131.78	4/8/1998	1.67
4/17/1998	131.85	4/9/1998	1.67
4/20/1998	132.23	4/10/1998	1.67
4/21/1998	131.33	4/13/1998	1.67
4/22/1998	130.77	4/14/1998	1.68
4/23/1998	130.19	4/15/1998	1.68
4/24/1998	130.9	4/16/1998	1.69
4/27/1998	132.09	4/17/1998	1.68
4/28/1998	132.19	4/20/1998	1.68
4/29/1998	132.05	4/21/1998	1.68
4/30/1998	132.37	4/22/1998	1.67
5/1/1998	133.01	4/23/1998	1.67
5/4/1998	132.98	4/24/1998	1.67
5/5/1998	131.74	4/27/1998	1.67
5/6/1998	132.73	4/28/1998	1.67
5/7/1998	133.09	4/29/1998	1.67
5/8/1998	132.88	4/30/1998	1.67
5/11/1998	132.84	5/1/1998	1.67
5/12/1998	134	5/4/1998	1.67
5/13/1998	134.18	5/5/1998	1.66

5/14/1998	134.23	5/6/1998	1.66
5/15/1998	134.39	5/7/1998	1.65
5/18/1998	135.95	5/8/1998	1.64
5/19/1998	136.34	5/11/1998	1.63
5/20/1998	135.99	5/12/1998	1.63
5/21/1998	135.65	5/13/1998	1.63
5/22/1998	135.77	5/14/1998	1.63
5/26/1998	137.38	5/15/1998	1.63
5/27/1998	137.36	5/18/1998	1.62
5/28/1998	138.91	5/19/1998	1.62
5/29/1998	138.5	5/20/1998	1.63
6/1/1998	139.57	5/21/1998	1.63
6/2/1998	138.97	5/22/1998	1.63
6/3/1998	138.34	5/26/1998	1.64
6/4/1998	138.4	5/27/1998	1.63
6/5/1998	139.66	5/28/1998	1.63
6/8/1998	140.58	5/29/1998	1.63
6/9/1998	140.25	6/1/1998	1.64
6/10/1998	141.52	6/2/1998	1.64
6/11/1998	143.25	6/3/1998	1.64
6/12/1998	144.36	6/4/1998	1.64
6/15/1998	146.42	6/5/1998	1.64
6/16/1998	144.05	6/8/1998	1.63
6/17/1998	137.68	6/9/1998	1.63
6/18/1998	137.61	6/10/1998	1.63
6/19/1998	134.2	6/11/1998	1.63
6/22/1998	137.9	6/12/1998	1.63
6/23/1998	139.13	6/15/1998	1.63
6/24/1998	140.75	6/16/1998	1.65
6/25/1998	141.67	6/17/1998	1.66
6/26/1998	142.75	6/18/1998	1.67
6/29/1998	141.92	6/19/1998	1.67
6/30/1998	138.29	6/22/1998	1.67
7/1/1998	138.65	6/23/1998	1.66
7/2/1998	141.44	6/24/1998	1.67
7/3/1998	139.35	6/25/1998	1.67
7/6/1998	140.18	6/26/1998	1.66
7/7/1998	138.78	6/29/1998	1.66
7/8/1998	139.6	6/30/1998	1.67
7/9/1998	141.3	7/1/1998	1.66
7/10/1998	141.05	7/2/1998	1.66
7/13/1998	140.98	7/3/1998	1.65
7/14/1998	139.84	7/6/1998	1.64
7/15/1998	140.67	7/7/1998	1.64

7/16/1998	140.25	7/8/1998	1.64
7/17/1998	139.6	7/9/1998	1.63
7/20/1998	138.85	7/10/1998	1.63
7/21/1998	140.39	7/13/1998	1.64
7/22/1998	141.1	7/14/1998	1.64
7/23/1998	141.54	7/15/1998	1.63
7/24/1998	140.93	7/16/1998	1.64
7/27/1998	142.24	7/17/1998	1.64
7/28/1998	141.75	7/20/1998	1.65
7/29/1998	142.46	7/21/1998	1.64
7/30/1998	142.51	7/22/1998	1.64
7/31/1998	144.65	7/23/1998	1.65
8/3/1998	145.8	7/24/1998	1.66
8/4/1998	144.84	7/27/1998	1.66
8/5/1998	144.38	7/28/1998	1.65
8/6/1998	144.6	7/29/1998	1.64
8/7/1998	146.3	7/30/1998	1.64
8/10/1998	146.54	7/31/1998	1.63
8/11/1998	147.14	8/3/1998	1.62
8/12/1998	146.09	8/4/1998	1.63
8/13/1998	145.05	8/5/1998	1.64
8/14/1998	146.37	8/6/1998	1.63
8/17/1998	145.78	8/7/1998	1.63
8/18/1998	145.02	8/10/1998	1.63
8/19/1998	143.85	8/11/1998	1.63
8/20/1998	142.6	8/12/1998	1.63
8/21/1998	144.94	8/13/1998	1.63
8/24/1998	143.96	8/14/1998	1.62
8/25/1998	144.94	8/17/1998	1.62
8/26/1998	144.43	8/18/1998	1.62
8/27/1998	142.2	8/19/1998	1.62
8/28/1998	142.55	8/20/1998	1.63
8/31/1998	140.9	8/21/1998	1.64
9/1/1998	136.23	8/24/1998	1.64
9/2/1998	137.76	8/25/1998	1.64
9/3/1998	134.82	8/26/1998	1.64
9/4/1998	133.99	8/27/1998	1.64
9/8/1998	132.1	8/28/1998	1.67
9/9/1998	136.45	8/31/1998	1.68
9/10/1998	134.32	9/1/1998	1.67
9/11/1998	131.05	9/2/1998	1.67
9/14/1998	133.22	9/3/1998	1.68
9/15/1998	133.05	9/4/1998	1.67
9/16/1998	134.92	9/8/1998	1.66

9/17/1998	131.88	9/9/1998	1.66
9/18/1998	132.63	9/10/1998	1.68
9/21/1998	133.4	9/11/1998	1.68
9/22/1998	135.2	9/14/1998	1.68
9/23/1998	136.45	9/15/1998	1.67
9/24/1998	135.33	9/16/1998	1.68
9/25/1998	135.1	9/17/1998	1.68
9/28/1998	135.7	9/18/1998	1.68
9/29/1998	133.9	9/21/1998	1.68
9/30/1998	136.59	9/22/1998	1.68
10/1/1998	135.75	9/23/1998	1.68
10/2/1998	135.6	9/24/1998	1.69
10/5/1998	134.54	9/25/1998	1.7
10/6/1998	131.15	9/28/1998	1.7
10/7/1998	123.97	9/29/1998	1.71
10/8/1998	118.85	9/30/1998	1.7
10/9/1998	117	10/1/1998	1.7
10/13/1998	118.85	10/2/1998	1.7
10/14/1998	119.27	10/5/1998	1.69
10/15/1998	117.5	10/6/1998	1.68
10/16/1998	115.45	10/7/1998	1.7
10/19/1998	114.46	10/8/1998	1.72
10/20/1998	118.09	10/9/1998	1.7
10/21/1998	116.85	10/13/1998	1.7
10/22/1998	117.88	10/14/1998	1.71
10/23/1998	118.06	10/15/1998	1.7
10/26/1998	118.84	10/16/1998	1.7
10/27/1998	118.6	10/19/1998	1.7
10/28/1998	117.56	10/20/1998	1.71
10/29/1998	117.3	10/21/1998	1.7
10/30/1998	116.45	10/22/1998	1.7
11/2/1998	114.52	10/23/1998	1.69
11/3/1998	115.5	10/26/1998	1.68
11/4/1998	116.55	10/27/1998	1.67
11/5/1998	117.45	10/28/1998	1.67
11/6/1998	118.73	10/29/1998	1.68
11/9/1998	121.98	10/30/1998	1.67
11/10/1998	122.88	11/2/1998	1.67
11/12/1998	122.77	11/3/1998	1.66
11/13/1998	122.68	11/4/1998	1.66
11/16/1998	119.7	11/5/1998	1.66
11/17/1998	121.3	11/6/1998	1.66
11/18/1998	121.44	11/9/1998	1.66
11/19/1998	119.65	11/10/1998	1.66

11/20/1998	120.32	11/12/1998	1.66
11/23/1998	120.93	11/13/1998	1.66
11/24/1998	120.85	11/16/1998	1.68
11/25/1998	121.8	11/17/1998	1.68
11/27/1998	123.24	11/18/1998	1.67
11/30/1998	123.21	11/19/1998	1.67
12/1/1998	122.2	11/20/1998	1.65
12/2/1998	120.17	11/23/1998	1.65
12/3/1998	118.79	11/24/1998	1.66
12/4/1998	119.35	11/25/1998	1.66
12/7/1998	119.63	11/27/1998	1.65
12/8/1998	119.55	11/30/1998	1.65
12/9/1998	118.08	12/1/1998	1.65
12/10/1998	117.07	12/2/1998	1.66
12/11/1998	116.78	12/3/1998	1.66
12/14/1998	115.08	12/4/1998	1.66
12/15/1998	116.73	12/7/1998	1.65
12/16/1998	115.68	12/8/1998	1.65
12/17/1998	116.33	12/9/1998	1.66
12/18/1998	115.67	12/10/1998	1.67
12/21/1998	116.08	12/11/1998	1.68
12/22/1998	116.85	12/14/1998	1.69
12/23/1998	116.02	12/15/1998	1.69
12/24/1998	116.24	12/16/1998	1.68
12/28/1998	115.88	12/17/1998	1.68
12/29/1998	115.42	12/18/1998	1.68
12/30/1998	114.88	12/21/1998	1.68
12/31/1998	113.08	12/22/1998	1.68
1/4/1999	112.15	12/23/1998	1.68
1/5/1999	111.15	12/24/1998	1.67
1/6/1999	112.78	12/28/1998	1.67
1/7/1999	111.69	12/29/1998	1.68
1/8/1999	111.52	12/30/1998	1.67
1/11/1999	108.83	12/31/1998	1.66
1/12/1999	112.07	1/4/1999	1.66
1/13/1999	113.46	1/5/1999	1.66
1/14/1999	113.25	1/6/1999	1.65
1/15/1999	114.19	1/7/1999	1.65
1/19/1999	113.76	1/8/1999	1.64
1/20/1999	113.45	1/11/1999	1.64
1/21/1999	113.75	1/12/1999	1.63
1/22/1999	114.65	1/13/1999	1.65
1/25/1999	113.8	1/14/1999	1.65
1/26/1999	114.03	1/15/1999	1.65

1/27/1999	115.62	1/19/1999	1.66
1/28/1999	116.36	1/20/1999	1.65
1/29/1999	116	1/21/1999	1.65
2/1/1999	115.09	1/22/1999	1.66
2/2/1999	112.12	1/25/1999	1.66
2/3/1999	112.46	1/26/1999	1.66
2/4/1999	112.03	1/27/1999	1.65
2/5/1999	113.14	1/28/1999	1.65
2/8/1999	114.38	1/29/1999	1.65
2/9/1999	114.42	2/1/1999	1.64
2/10/1999	114.45	2/2/1999	1.64
2/11/1999	114.7	2/3/1999	1.64
2/12/1999	114.32	2/4/1999	1.64
2/16/1999	118.08	2/5/1999	1.64
2/17/1999	119.03	2/8/1999	1.64
2/18/1999	119.82	2/9/1999	1.64
2/19/1999	121	2/10/1999	1.63
2/22/1999	120.35	2/11/1999	1.62
2/23/1999	121.45	2/12/1999	1.63
2/24/1999	121.9	2/16/1999	1.63
2/25/1999	119.26	2/17/1999	1.63
2/26/1999	118.7	2/18/1999	1.63
3/1/1999	119.79	2/19/1999	1.63
3/2/1999	120.47	2/22/1999	1.62
3/3/1999	121.68	2/23/1999	1.61
3/4/1999	123.5	2/24/1999	1.6
3/5/1999	122.57	2/25/1999	1.61
3/8/1999	121.73	2/26/1999	1.6
3/9/1999	121.4	3/1/1999	1.61
3/10/1999	119.84	3/2/1999	1.61
3/11/1999	119.57	3/3/1999	1.61
3/12/1999	118.99	3/4/1999	1.61
3/15/1999	117.7	3/5/1999	1.61
3/16/1999	117.74	3/8/1999	1.61
3/17/1999	118.15	3/9/1999	1.61
3/18/1999	117.53	3/10/1999	1.63
3/19/1999	117.05	3/11/1999	1.63
3/22/1999	118.14	3/12/1999	1.63
3/23/1999	118.02	3/15/1999	1.62
3/24/1999	117.35	3/16/1999	1.62
3/25/1999	118.05	3/17/1999	1.63
3/26/1999	120.3	3/18/1999	1.63
3/29/1999	119.78	3/19/1999	1.63
3/30/1999	120.1	3/22/1999	1.63

3/31/1999	118.43	3/23/1999	1.64
4/1/1999	120.19	3/24/1999	1.64
4/2/1999	120.6	3/25/1999	1.63
4/5/1999	122	3/26/1999	1.62
4/6/1999	120.74	3/29/1999	1.61
4/7/1999	121.34	3/30/1999	1.61
4/8/1999	120.85	3/31/1999	1.61
4/9/1999	121.09	4/1/1999	1.61
4/12/1999	120.14	4/2/1999	1.6
4/13/1999	120.04	4/5/1999	1.6
4/14/1999	118.89	4/6/1999	1.59
4/15/1999	119.04	4/7/1999	1.6
4/16/1999	117.86	4/8/1999	1.61
4/19/1999	117.99	4/9/1999	1.61
4/20/1999	118.18	4/12/1999	1.61
4/21/1999	119.76	4/13/1999	1.61
4/22/1999	119.84	4/14/1999	1.61
4/23/1999	119.26	4/15/1999	1.61
4/26/1999	119.13	4/16/1999	1.61
4/27/1999	120.23	4/19/1999	1.61
4/28/1999	119.13	4/20/1999	1.61
4/29/1999	119.26	4/21/1999	1.61
4/30/1999	119.43	4/22/1999	1.61
5/3/1999	120.14	4/23/1999	1.62
5/4/1999	120.94	4/26/1999	1.61
5/5/1999	120.91	4/27/1999	1.62
5/6/1999	120.77	4/28/1999	1.61
5/7/1999	120.78	4/29/1999	1.61
5/10/1999	120.68	4/30/1999	1.61
5/11/1999	120.96	5/3/1999	1.61
5/12/1999	120.86	5/4/1999	1.62
5/13/1999	121.67	5/5/1999	1.63
5/14/1999	122.64	5/6/1999	1.64
5/17/1999	123.27	5/7/1999	1.64
5/18/1999	123.24	5/10/1999	1.63
5/19/1999	124.45	5/11/1999	1.62
5/20/1999	124.15	5/12/1999	1.62
5/21/1999	123.9	5/13/1999	1.62
5/24/1999	123.57	5/14/1999	1.62
5/25/1999	122.88	5/17/1999	1.62
5/26/1999	122.03	5/18/1999	1.62
5/27/1999	121.27	5/19/1999	1.62
5/28/1999	120.88	5/20/1999	1.61
6/1/1999	120.75	5/21/1999	1.6

6/2/1999	121.14	5/24/1999	1.6
6/3/1999	121.5	5/25/1999	1.6
6/4/1999	121.99	5/26/1999	1.6
6/7/1999	121.31	5/27/1999	1.6
6/8/1999	119.88	5/28/1999	1.6
6/9/1999	119.2	6/1/1999	1.62
6/10/1999	118.85	6/2/1999	1.61
6/11/1999	118.14	6/3/1999	1.61
6/14/1999	120.4	6/4/1999	1.61
6/15/1999	120.63	6/7/1999	1.6
6/16/1999	120.03	6/8/1999	1.61
6/17/1999	119.47	6/9/1999	1.6
6/18/1999	120.48	6/10/1999	1.6
6/21/1999	122.28	6/11/1999	1.61
6/22/1999	121.68	6/14/1999	1.61
6/23/1999	122.05	6/15/1999	1.6
6/24/1999	121.83	6/16/1999	1.59
6/25/1999	121.28	6/17/1999	1.59
6/28/1999	121.3	6/18/1999	1.59
6/29/1999	120.81	6/21/1999	1.59
6/30/1999	120.94	6/22/1999	1.59
7/1/1999	120.99	6/23/1999	1.58
7/2/1999	121.13	6/24/1999	1.58
7/6/1999	121.94	6/25/1999	1.59
7/7/1999	122.19	6/28/1999	1.58
7/8/1999	122.57	6/29/1999	1.58
7/9/1999	122.37	6/30/1999	1.58
7/12/1999	122.22	7/1/1999	1.58
7/13/1999	121.38	7/2/1999	1.58
7/14/1999	120.58	7/6/1999	1.57
7/15/1999	120.49	7/7/1999	1.56
7/16/1999	120.98	7/8/1999	1.56
7/19/1999	119.18	7/9/1999	1.55
7/20/1999	118.94	7/12/1999	1.56
7/21/1999	118.25	7/13/1999	1.56
7/22/1999	117.27	7/14/1999	1.56
7/23/1999	116.51	7/15/1999	1.57
7/26/1999	116.66	7/16/1999	1.56
7/27/1999	116.23	7/19/1999	1.56
7/28/1999	116.17	7/20/1999	1.57
7/29/1999	115.19	7/21/1999	1.58
7/30/1999	114.7	7/22/1999	1.58
8/2/1999	114.51	7/23/1999	1.58
8/3/1999	115.1	7/26/1999	1.59

8/4/1999	114.2	7/27/1999	1.59
8/5/1999	113.98	7/28/1999	1.59
8/6/1999	114.6	7/29/1999	1.61
8/9/1999	115.37	7/30/1999	1.62
8/10/1999	114.44	8/2/1999	1.61
8/11/1999	115.1	8/3/1999	1.62
8/12/1999	115.76	8/4/1999	1.62
8/13/1999	115.66	8/5/1999	1.62
8/16/1999	114.83	8/6/1999	1.61
8/17/1999	114.18	8/9/1999	1.6
8/18/1999	112.3	8/10/1999	1.62
8/19/1999	111.14	8/11/1999	1.61
8/20/1999	111.44	8/12/1999	1.61
8/23/1999	111.73	8/13/1999	1.61
8/24/1999	111.53	8/16/1999	1.6
8/25/1999	111.18	8/17/1999	1.6
8/26/1999	111.83	8/18/1999	1.6
8/27/1999	111.68	8/19/1999	1.62
8/30/1999	111.13	8/20/1999	1.61
8/31/1999	109.3	8/23/1999	1.61
9/1/1999	109.35	8/24/1999	1.59
9/2/1999	109.24	8/25/1999	1.59
9/3/1999	110.09	8/26/1999	1.59
9/7/1999	110.92	8/27/1999	1.59
9/8/1999	110.99	8/30/1999	1.59
9/9/1999	108	8/31/1999	1.61
9/10/1999	109	9/1/1999	1.6
9/13/1999	106.19	9/2/1999	1.61
9/14/1999	105.33	9/3/1999	1.6
9/15/1999	103.78	9/7/1999	1.61
9/16/1999	105.1	9/8/1999	1.62
9/17/1999	106.94	9/9/1999	1.63
9/20/1999	106.42	9/10/1999	1.62
9/21/1999	104.85	9/13/1999	1.61
9/22/1999	104.03	9/14/1999	1.61
9/23/1999	104.18	9/15/1999	1.61
9/24/1999	104.14	9/16/1999	1.63
9/27/1999	106.07	9/17/1999	1.62
9/28/1999	106.14	9/20/1999	1.62
9/29/1999	106.8	9/21/1999	1.63
9/30/1999	106.82	9/22/1999	1.64
10/1/1999	105.08	9/23/1999	1.64
10/4/1999	106.35	9/24/1999	1.64
10/5/1999	106.96	9/27/1999	1.65

10/6/1999	107.54	9/28/1999	1.65
10/7/1999	107.67	9/29/1999	1.64
10/8/1999	107.38	9/30/1999	1.65
10/12/1999	106.28	10/1/1999	1.66
10/13/1999	107.45	10/4/1999	1.66
10/14/1999	106.96	10/5/1999	1.65
10/15/1999	105.43	10/6/1999	1.66
10/18/1999	104.93	10/7/1999	1.65
10/19/1999	105.5	10/8/1999	1.65
10/20/1999	106.16	10/12/1999	1.65
10/21/1999	105.96	10/13/1999	1.65
10/22/1999	105.81	10/14/1999	1.66
10/25/1999	105.35	10/15/1999	1.67
10/26/1999	104.83	10/18/1999	1.67
10/27/1999	104.24	10/19/1999	1.67
10/28/1999	105.13	10/20/1999	1.66
10/29/1999	104.29	10/21/1999	1.68
11/1/1999	104.19	10/22/1999	1.66
11/2/1999	104.15	10/25/1999	1.66
11/3/1999	105	10/26/1999	1.65
11/4/1999	104.48	10/27/1999	1.65
11/5/1999	106.33	10/28/1999	1.64
11/8/1999	105.77	10/29/1999	1.64
11/9/1999	104.86	11/1/1999	1.64
11/10/1999	104.58	11/2/1999	1.64
11/12/1999	105.34	11/3/1999	1.64
11/15/1999	104.88	11/4/1999	1.64
11/16/1999	105.83	11/5/1999	1.62
11/17/1999	105.47	11/8/1999	1.62
11/18/1999	105.85	11/9/1999	1.62
11/19/1999	106.13	11/10/1999	1.63
11/22/1999	104.87	11/12/1999	1.61
11/23/1999	104.2	11/15/1999	1.62
11/24/1999	104.62	11/16/1999	1.62
11/26/1999	102.19	11/17/1999	1.62
11/29/1999	102.43	11/18/1999	1.62
11/30/1999	101.8	11/19/1999	1.62
12/1/1999	102.37	11/22/1999	1.62
12/2/1999	102.69	11/23/1999	1.62
12/3/1999	102.55	11/24/1999	1.61
12/6/1999	103.1	11/26/1999	1.61
12/7/1999	102.39	11/29/1999	1.6
12/8/1999	102.97	11/30/1999	1.59
12/9/1999	102.57	12/1/1999	1.6

12/10/1999	102.4	12/2/1999	1.6
12/13/1999	103.26	12/3/1999	1.6
12/14/1999	103.47	12/6/1999	1.62
12/15/1999	103.54	12/7/1999	1.62
12/16/1999	103.04	12/8/1999	1.63
12/17/1999	103.27	12/9/1999	1.62
12/20/1999	102.72	12/10/1999	1.62
12/21/1999	102.06	12/13/1999	1.62
12/22/1999	101.53	12/14/1999	1.61
12/23/1999	101.73	12/15/1999	1.61
12/24/1999	102.95	12/16/1999	1.61
12/27/1999	102.1	12/17/1999	1.61
12/28/1999	102.19	12/20/1999	1.6
12/29/1999	102.05	12/21/1999	1.61
12/30/1999	102.33	12/22/1999	1.61
12/31/1999	102.16	12/23/1999	1.62
1/3/2000	101.7	12/24/1999	1.62
1/4/2000	103.09	12/27/1999	1.62
1/5/2000	103.77	12/28/1999	1.62
1/6/2000	105.19	12/29/1999	1.62
1/7/2000	105.17	12/30/1999	1.61
1/10/2000	105.28	12/31/1999	1.62
1/11/2000	106.09	1/3/2000	1.63
1/12/2000	105.76	1/4/2000	1.64
1/13/2000	106.09	1/5/2000	1.64
1/14/2000	105.86	1/6/2000	1.65
1/18/2000	105.49	1/7/2000	1.64
1/19/2000	105.39	1/10/2000	1.64
1/20/2000	105.45	1/11/2000	1.65
1/21/2000	104.96	1/12/2000	1.65
1/24/2000	105.52	1/13/2000	1.65
1/25/2000	105.87	1/14/2000	1.64
1/26/2000	105.85	1/18/2000	1.64
1/27/2000	104.91	1/19/2000	1.64
1/28/2000	107.15	1/20/2000	1.65
1/31/2000	107.33	1/21/2000	1.65
2/1/2000	107.67	1/24/2000	1.65
2/2/2000	108.4	1/25/2000	1.65
2/3/2000	107.92	1/26/2000	1.64
2/4/2000	107.54	1/27/2000	1.64
2/7/2000	108.75	1/28/2000	1.62
2/8/2000	109.59	1/31/2000	1.62
2/9/2000	109.11	2/1/2000	1.62
2/10/2000	108.74	2/2/2000	1.61

2/11/2000	108.99	2/3/2000	1.6
2/14/2000	108.65	2/4/2000	1.59
2/15/2000	108.75	2/7/2000	1.59
2/16/2000	109.38	2/8/2000	1.61
2/17/2000	110.27	2/9/2000	1.61
2/18/2000	110.88	2/10/2000	1.61
2/22/2000	111.04	2/11/2000	1.59
2/23/2000	111.11	2/14/2000	1.59
2/24/2000	110.95	2/15/2000	1.6
2/25/2000	110.98	2/16/2000	1.6
2/28/2000	109.17	2/17/2000	1.61
2/29/2000	109.88	2/18/2000	1.6
3/1/2000	107.1	2/22/2000	1.62
3/2/2000	107.37	2/23/2000	1.6
3/3/2000	107.8	2/24/2000	1.6
3/6/2000	107.74	2/25/2000	1.59
3/7/2000	106.2	2/28/2000	1.59
3/8/2000	106.89	2/29/2000	1.58
3/9/2000	106.45	3/1/2000	1.58
3/10/2000	106.27	3/2/2000	1.58
3/13/2000	105.32	3/3/2000	1.58
3/14/2000	104.85	3/6/2000	1.57
3/15/2000	105.58	3/7/2000	1.58
3/16/2000	105.63	3/8/2000	1.59
3/17/2000	106.1	3/9/2000	1.58
3/20/2000	106.5	3/10/2000	1.58
3/21/2000	106.91	3/13/2000	1.58
3/22/2000	106.77	3/14/2000	1.57
3/23/2000	107.45	3/15/2000	1.57
3/24/2000	107.25	3/16/2000	1.57
3/27/2000	107.13	3/17/2000	1.57
3/28/2000	105.9	3/20/2000	1.57
3/29/2000	105.6	3/21/2000	1.57
3/30/2000	105.53	3/22/2000	1.57
3/31/2000	102.73	3/23/2000	1.58
4/3/2000	104.82	3/24/2000	1.59
4/4/2000	105.33	3/27/2000	1.59
4/5/2000	105	3/28/2000	1.59
4/6/2000	104.78	3/29/2000	1.59
4/7/2000	105.33	3/30/2000	1.59
4/10/2000	106.37	3/31/2000	1.59
4/11/2000	106.95	4/3/2000	1.6
4/12/2000	105.86	4/4/2000	1.6
4/13/2000	105.76	4/5/2000	1.59

4/14/2000	105.12	4/6/2000	1.58
4/17/2000	104.19	4/7/2000	1.58
4/18/2000	104.59	4/10/2000	1.58
4/19/2000	104.94	4/11/2000	1.59
4/20/2000	105.45	4/12/2000	1.59
4/21/2000	105.88	4/13/2000	1.59
4/24/2000	105.66	4/14/2000	1.59
4/25/2000	105.71	4/17/2000	1.59
4/26/2000	106.46	4/18/2000	1.58
4/27/2000	106.36	4/19/2000	1.58
4/28/2000	107.98	4/20/2000	1.58
5/1/2000	108.89	4/21/2000	1.58
5/2/2000	108.63	4/24/2000	1.58
5/3/2000	109.14	4/25/2000	1.58
5/4/2000	108.17	4/26/2000	1.58
5/5/2000	108.53	4/27/2000	1.57
5/8/2000	109.03	4/28/2000	1.56
5/9/2000	109.61	5/1/2000	1.56
5/10/2000	109.33	5/2/2000	1.56
5/11/2000	108.47	5/3/2000	1.56
5/12/2000	108.74	5/4/2000	1.54
5/15/2000	109.48	5/5/2000	1.53
5/16/2000	109.75	5/8/2000	1.53
5/17/2000	109.53	5/9/2000	1.53
5/18/2000	108.7	5/10/2000	1.52
5/19/2000	106.89	5/11/2000	1.5
5/22/2000	107.02	5/12/2000	1.52
5/23/2000	106.72	5/15/2000	1.51
5/24/2000	107.58	5/16/2000	1.5
5/25/2000	107.48	5/17/2000	1.49
5/26/2000	107.18	5/18/2000	1.48
5/30/2000	106.44	5/19/2000	1.49
5/31/2000	107.74	5/22/2000	1.49
6/1/2000	108.74	5/23/2000	1.47
6/2/2000	108.15	5/24/2000	1.48
6/5/2000	107.44	5/25/2000	1.47
6/6/2000	105.64	5/26/2000	1.49
6/7/2000	105.5	5/30/2000	1.5
6/8/2000	105.86	5/31/2000	1.5
6/9/2000	106.78	6/1/2000	1.49
6/12/2000	106.65	6/2/2000	1.51
6/13/2000	106.79	6/5/2000	1.51
6/14/2000	106.89	6/6/2000	1.52
6/15/2000	106.52	6/7/2000	1.52

6/16/2000	106.22	6/8/2000	1.51
6/19/2000	105.74	6/9/2000	1.51
6/20/2000	105.42	6/12/2000	1.51
6/21/2000	105.5	6/13/2000	1.51
6/22/2000	104.4	6/14/2000	1.5
6/23/2000	104.59	6/15/2000	1.51
6/26/2000	105.66	6/16/2000	1.52
6/27/2000	105.53	6/19/2000	1.52
6/28/2000	105.51	6/20/2000	1.51
6/29/2000	105.09	6/21/2000	1.5
6/30/2000	106.14	6/22/2000	1.51
7/3/2000	105.64	6/23/2000	1.5
7/5/2000	106.91	6/26/2000	1.5
7/6/2000	107.37	6/27/2000	1.5
7/7/2000	107.81	6/28/2000	1.51
7/10/2000	107.1	6/29/2000	1.52
7/11/2000	106.93	6/30/2000	1.51
7/12/2000	108.36	7/3/2000	1.51
7/13/2000	108.27	7/5/2000	1.51
7/14/2000	107.88	7/6/2000	1.51
7/17/2000	108.53	7/7/2000	1.51
7/18/2000	108.3	7/10/2000	1.51
7/19/2000	108.2	7/11/2000	1.51
7/20/2000	107.89	7/12/2000	1.51
7/21/2000	109.08	7/13/2000	1.5
7/24/2000	108.92	7/14/2000	1.5
7/25/2000	109.3	7/17/2000	1.49
7/26/2000	109.28	7/18/2000	1.49
7/27/2000	109.15	7/19/2000	1.49
7/28/2000	109.63	7/20/2000	1.51
7/31/2000	109.68	7/21/2000	1.52
8/1/2000	109.47	7/24/2000	1.51
8/2/2000	108.77	7/25/2000	1.52
8/3/2000	108.36	7/26/2000	1.52
8/4/2000	108.54	7/27/2000	1.51
8/7/2000	108.99	7/28/2000	1.5
8/8/2000	108.64	7/31/2000	1.5
8/9/2000	107.99	8/1/2000	1.5
8/10/2000	108.7	8/2/2000	1.49
8/11/2000	108.68	8/3/2000	1.49
8/14/2000	109.52	8/4/2000	1.5
8/15/2000	109	8/7/2000	1.51
8/16/2000	108.55	8/8/2000	1.5
8/17/2000	108.48	8/9/2000	1.5

8/18/2000	108.43	8/10/2000	1.5
8/21/2000	108.53	8/11/2000	1.5
8/22/2000	108.34	8/14/2000	1.51
8/23/2000	107.02	8/15/2000	1.51
8/24/2000	106.89	8/16/2000	1.5
8/25/2000	107.17	8/17/2000	1.5
8/28/2000	106.45	8/18/2000	1.49
8/29/2000	106.2	8/21/2000	1.49
8/30/2000	106.47	8/22/2000	1.48
8/31/2000	106.66	8/23/2000	1.48
9/1/2000	105.78	8/24/2000	1.48
9/5/2000	105.88	8/25/2000	1.47
9/6/2000	106.08	8/28/2000	1.47
9/7/2000	105.1	8/29/2000	1.46
9/8/2000	106.03	8/30/2000	1.46
9/11/2000	105.97	8/31/2000	1.45
9/12/2000	106.93	9/1/2000	1.46
9/13/2000	107.11	9/5/2000	1.45
9/14/2000	107.25	9/6/2000	1.45
9/15/2000	107.33	9/7/2000	1.44
9/18/2000	106.87	9/8/2000	1.42
9/19/2000	107.02	9/11/2000	1.41
9/20/2000	106.77	9/12/2000	1.4
9/21/2000	106.5	9/13/2000	1.41
9/22/2000	107.94	9/14/2000	1.41
9/25/2000	107.63	9/15/2000	1.4
9/26/2000	107.63	9/18/2000	1.4
9/27/2000	107.44	9/19/2000	1.41
9/28/2000	107.59	9/20/2000	1.41
9/29/2000	107.9	9/21/2000	1.43
10/2/2000	108.81	9/22/2000	1.46
10/3/2000	108.66	9/25/2000	1.45
10/4/2000	109.29	9/26/2000	1.46
10/5/2000	109.3	9/27/2000	1.46
10/6/2000	108.81	9/28/2000	1.46
10/10/2000	107.9	9/29/2000	1.48
10/11/2000	107.63	10/2/2000	1.47
10/12/2000	107.58	10/3/2000	1.46
10/13/2000	107.67	10/4/2000	1.46
10/16/2000	108.3	10/5/2000	1.45
10/17/2000	108.15	10/6/2000	1.44
10/18/2000	107.78	10/10/2000	1.45
10/19/2000	108.55	10/11/2000	1.46
10/20/2000	109.04	10/12/2000	1.47

10/23/2000	108.45	10/13/2000	1.46
10/24/2000	108.08	10/16/2000	1.45
10/25/2000	108.05	10/17/2000	1.44
10/26/2000	108.36	10/18/2000	1.45
10/27/2000	108.75	10/19/2000	1.44
10/30/2000	108.99	10/20/2000	1.44
10/31/2000	109.15	10/23/2000	1.46
11/1/2000	108.48	10/24/2000	1.45
11/2/2000	108.39	10/25/2000	1.43
11/3/2000	107.58	10/26/2000	1.43
11/6/2000	107.34	10/27/2000	1.45
11/7/2000	107.3	10/30/2000	1.45
11/8/2000	107.57	10/31/2000	1.45
11/9/2000	107.41	11/1/2000	1.45
11/10/2000	107.83	11/2/2000	1.44
11/13/2000	107.7	11/3/2000	1.45
11/14/2000	108.15	11/6/2000	1.43
11/15/2000	108.75	11/7/2000	1.43
11/16/2000	109.08	11/8/2000	1.42
11/17/2000	108.86	11/9/2000	1.42
11/20/2000	109.79	11/10/2000	1.43
11/21/2000	110.29	11/13/2000	1.44
11/22/2000	110.16	11/14/2000	1.43
11/24/2000	111.38	11/15/2000	1.43
11/27/2000	110.7	11/16/2000	1.42
11/28/2000	110.23	11/17/2000	1.42
11/29/2000	111.28	11/20/2000	1.42
11/30/2000	110.93	11/21/2000	1.42
12/1/2000	111.15	11/22/2000	1.41
12/4/2000	111.07	11/24/2000	1.4
12/5/2000	111	11/27/2000	1.42
12/6/2000	110.42	11/28/2000	1.42
12/7/2000	110.7	11/29/2000	1.42
12/8/2000	111.29	11/30/2000	1.42
12/11/2000	110.77	12/1/2000	1.44
12/12/2000	111.5	12/4/2000	1.45
12/13/2000	112.4	12/5/2000	1.44
12/14/2000	112.42	12/6/2000	1.44
12/15/2000	112.55	12/7/2000	1.44
12/18/2000	112.06	12/8/2000	1.44
12/19/2000	112.55	12/11/2000	1.46
12/20/2000	112.58	12/12/2000	1.45
12/21/2000	112.18	12/13/2000	1.45
12/22/2000	112.75	12/14/2000	1.47

12/26/2000	113.62	12/15/2000	1.48
12/27/2000	114.2	12/18/2000	1.47
12/28/2000	114.62	12/19/2000	1.46
12/29/2000	114.35	12/20/2000	1.47
1/2/2001	114.73	12/21/2000	1.47
1/3/2001	114.26	12/22/2000	1.48
1/4/2001	115.47	12/26/2000	1.48
1/5/2001	116.19	12/27/2000	1.49
1/8/2001	115.97	12/28/2000	1.49
1/9/2001	116.64	12/29/2000	1.5
1/10/2001	116.26	1/2/2001	1.5
1/11/2001	117.56	1/3/2001	1.5
1/12/2001	117.76	1/4/2001	1.49
1/16/2001	117.28	1/5/2001	1.5
1/17/2001	118.35	1/8/2001	1.5
1/18/2001	117.78	1/9/2001	1.49
1/19/2001	117.23	1/10/2001	1.49
1/22/2001	116.62	1/11/2001	1.5
1/23/2001	116.95	1/12/2001	1.48
1/24/2001	118.18	1/16/2001	1.47
1/25/2001	116.91	1/17/2001	1.47
1/26/2001	117.16	1/18/2001	1.48
1/29/2001	116.67	1/19/2001	1.47
1/30/2001	115.75	1/22/2001	1.47
1/31/2001	116.39	1/23/2001	1.47
2/1/2001	115.33	1/24/2001	1.46
2/2/2001	115.65	1/25/2001	1.46
2/5/2001	114.99	1/26/2001	1.46
2/6/2001	114.88	1/29/2001	1.46
2/7/2001	116.21	1/30/2001	1.46
2/8/2001	116.3	1/31/2001	1.46
2/9/2001	117.57	2/1/2001	1.48
2/12/2001	117.62	2/2/2001	1.47
2/13/2001	117.3	2/5/2001	1.48
2/14/2001	116.65	2/6/2001	1.46
2/15/2001	115.67	2/7/2001	1.46
2/16/2001	115.46	2/8/2001	1.44
2/20/2001	115.57	2/9/2001	1.45
2/21/2001	116.45	2/12/2001	1.45
2/22/2001	116.53	2/13/2001	1.45
2/23/2001	116.15	2/14/2001	1.46
2/26/2001	116.63	2/15/2001	1.45
2/27/2001	116.2	2/16/2001	1.45
2/28/2001	117.28	2/20/2001	1.44

3/1/2001	117.33	2/21/2001	1.44
3/2/2001	119.06	2/22/2001	1.44
3/5/2001	119.08	2/23/2001	1.45
3/6/2001	118.87	2/26/2001	1.44
3/7/2001	119.86	2/27/2001	1.44
3/8/2001	119.51	2/28/2001	1.44
3/9/2001	119.71	3/1/2001	1.46
3/12/2001	120.63	3/2/2001	1.47
3/13/2001	120.2	3/5/2001	1.47
3/14/2001	120.97	3/6/2001	1.47
3/15/2001	122.23	3/7/2001	1.46
3/16/2001	122.85	3/8/2001	1.47
3/19/2001	122.57	3/9/2001	1.47
3/20/2001	122.73	3/12/2001	1.47
3/21/2001	123.62	3/13/2001	1.45
3/22/2001	123.84	3/14/2001	1.45
3/23/2001	122.64	3/15/2001	1.44
3/26/2001	122.81	3/16/2001	1.43
3/27/2001	122.99	3/19/2001	1.42
3/28/2001	122.62	3/20/2001	1.43
3/29/2001	123.45	3/21/2001	1.43
3/30/2001	125.54	3/22/2001	1.42
4/2/2001	126.75	3/23/2001	1.43
4/3/2001	125.41	3/26/2001	1.43
4/4/2001	125.38	3/27/2001	1.43
4/5/2001	124.33	3/28/2001	1.44
4/6/2001	124.03	3/29/2001	1.43
4/9/2001	124.85	3/30/2001	1.42
4/10/2001	124.48	4/2/2001	1.42
4/11/2001	124.82	4/3/2001	1.43
4/12/2001	123.51	4/4/2001	1.44
4/13/2001	124.15	4/5/2001	1.43
4/16/2001	124.64	4/6/2001	1.44
4/17/2001	123.67	4/9/2001	1.45
4/18/2001	122.35	4/10/2001	1.44
4/19/2001	121.87	4/11/2001	1.43
4/20/2001	122.52	4/12/2001	1.44
4/23/2001	121.68	4/13/2001	1.44
4/24/2001	122.08	4/16/2001	1.44
4/25/2001	122.21	4/17/2001	1.43
4/26/2001	123.13	4/18/2001	1.43
4/27/2001	123.76	4/19/2001	1.44
4/30/2001	123.57	4/20/2001	1.44
5/1/2001	121.92	4/23/2001	1.44

5/2/2001	121.72	4/24/2001	1.44
5/3/2001	121.19	4/25/2001	1.44
5/4/2001	121.05	4/26/2001	1.44
5/7/2001	121.34	4/27/2001	1.44
5/8/2001	121.66	4/30/2001	1.43
5/9/2001	122.25	5/1/2001	1.43
5/10/2001	122.71	5/2/2001	1.43
5/11/2001	122.5	5/3/2001	1.43
5/14/2001	123.12	5/4/2001	1.44
5/15/2001	123.26	5/7/2001	1.44
5/16/2001	123.59	5/8/2001	1.43
5/17/2001	122.68	5/9/2001	1.42
5/18/2001	123.67	5/10/2001	1.42
5/21/2001	122.91	5/11/2001	1.42
5/22/2001	122.79	5/14/2001	1.42
5/23/2001	120.39	5/15/2001	1.42
5/24/2001	120.15	5/16/2001	1.43
5/25/2001	120.75	5/17/2001	1.43
5/29/2001	120.1	5/18/2001	1.43
5/30/2001	120.27	5/21/2001	1.44
5/31/2001	118.88	5/22/2001	1.43
6/1/2001	119.13	5/23/2001	1.42
6/4/2001	119.5	5/24/2001	1.41
6/5/2001	120.27	5/25/2001	1.42
6/6/2001	120.35	5/29/2001	1.42
6/7/2001	119.91	5/30/2001	1.43
6/8/2001	120.6	5/31/2001	1.42
6/11/2001	122.02	6/1/2001	1.42
6/12/2001	121.74	6/4/2001	1.41
6/13/2001	121.89	6/5/2001	1.41
6/14/2001	121.42	6/6/2001	1.39
6/15/2001	122.97	6/7/2001	1.39
6/18/2001	123.2	6/8/2001	1.38
6/19/2001	122.97	6/11/2001	1.37
6/20/2001	123.3	6/12/2001	1.38
6/21/2001	124.4	6/13/2001	1.39
6/22/2001	124.25	6/14/2001	1.4
6/25/2001	124.02	6/15/2001	1.41
6/26/2001	123.82	6/18/2001	1.4
6/27/2001	124.25	6/19/2001	1.4
6/28/2001	124.63	6/20/2001	1.4
6/29/2001	124.73	6/21/2001	1.42
7/2/2001	124.22	6/22/2001	1.41
7/3/2001	124.48	6/25/2001	1.41

7/5/2001	125.77	6/26/2001	1.42
7/6/2001	125.85	6/27/2001	1.42
7/9/2001	125.43	6/28/2001	1.41
7/10/2001	125.53	6/29/2001	1.41
7/11/2001	124.06	7/2/2001	1.42
7/12/2001	124.1	7/3/2001	1.41
7/13/2001	124.75	7/5/2001	1.4
7/16/2001	125.44	7/6/2001	1.41
7/17/2001	124.89	7/9/2001	1.41
7/18/2001	124.35	7/10/2001	1.41
7/19/2001	123.61	7/11/2001	1.41
7/20/2001	122.85	7/12/2001	1.41
7/23/2001	124.19	7/13/2001	1.4
7/24/2001	124	7/16/2001	1.4
7/25/2001	123.64	7/17/2001	1.4
7/26/2001	123.83	7/18/2001	1.42
7/27/2001	123.29	7/19/2001	1.42
7/30/2001	125.18	7/20/2001	1.43
7/31/2001	125	7/23/2001	1.42
8/1/2001	124.87	7/24/2001	1.42
8/2/2001	123.72	7/25/2001	1.43
8/3/2001	123.46	7/26/2001	1.43
8/6/2001	123.85	7/27/2001	1.43
8/7/2001	123.83	7/30/2001	1.43
8/8/2001	123.2	7/31/2001	1.43
8/9/2001	123.03	8/1/2001	1.43
8/10/2001	121.97	8/2/2001	1.43
8/13/2001	122.46	8/3/2001	1.43
8/14/2001	121.6	8/6/2001	1.42
8/15/2001	119.92	8/7/2001	1.42
8/16/2001	120.11	8/8/2001	1.41
8/17/2001	120.37	8/9/2001	1.42
8/20/2001	120.72	8/10/2001	1.43
8/21/2001	119.91	8/13/2001	1.42
8/22/2001	119.91	8/14/2001	1.43
8/23/2001	119.84	8/15/2001	1.44
8/24/2001	120.13	8/16/2001	1.44
8/27/2001	120.12	8/17/2001	1.45
8/28/2001	120.48	8/20/2001	1.44
8/29/2001	119.79	8/21/2001	1.45
8/30/2001	119.4	8/22/2001	1.45
8/31/2001	118.75	8/23/2001	1.45
9/4/2001	119.49	8/24/2001	1.44
9/5/2001	120.76	8/27/2001	1.44

9/6/2001	120.95	8/28/2001	1.45
9/7/2001	120.07	8/29/2001	1.45
9/10/2001	121.08	8/30/2001	1.46
9/12/2001	119.53	8/31/2001	1.45
9/13/2001	118.81	9/4/2001	1.44
9/14/2001	117.38	9/5/2001	1.46
9/17/2001	117.59	9/6/2001	1.46
9/18/2001	117.32	9/7/2001	1.46
9/19/2001	117.3	9/10/2001	1.46
9/20/2001	115.89	9/12/2001	1.47
9/21/2001	116.73	9/13/2001	1.47
9/24/2001	117.52	9/14/2001	1.47
9/25/2001	117.78	9/17/2001	1.47
9/26/2001	117.89	9/18/2001	1.46
9/27/2001	119.69	9/19/2001	1.47
9/28/2001	119.23	9/20/2001	1.46
10/1/2001	120.27	9/21/2001	1.45
10/2/2001	120.78	9/24/2001	1.46
10/3/2001	120.67	9/25/2001	1.47
10/4/2001	120.63	9/26/2001	1.47
10/5/2001	120.37	9/27/2001	1.47
10/9/2001	120.2	9/28/2001	1.47
10/10/2001	120.43	10/1/2001	1.48
10/11/2001	121.57	10/2/2001	1.46
10/12/2001	120.93	10/3/2001	1.48
10/15/2001	120.94	10/4/2001	1.48
10/16/2001	121.27	10/5/2001	1.48
10/17/2001	121.05	10/9/2001	1.46
10/18/2001	121.18	10/10/2001	1.45
10/19/2001	121.15	10/11/2001	1.44
10/22/2001	122.45	10/12/2001	1.45
10/23/2001	122.83	10/15/2001	1.45
10/24/2001	122.86	10/16/2001	1.45
10/25/2001	122.72	10/17/2001	1.45
10/26/2001	122.99	10/18/2001	1.44
10/29/2001	122.08	10/19/2001	1.44
10/30/2001	122.07	10/22/2001	1.43
10/31/2001	122.54	10/23/2001	1.42
11/1/2001	121.87	10/24/2001	1.43
11/2/2001	121.68	10/25/2001	1.43
11/5/2001	121.72	10/26/2001	1.43
11/6/2001	121.15	10/29/2001	1.45
11/7/2001	121.05	10/30/2001	1.45
11/8/2001	119.98	10/31/2001	1.45

11/9/2001	120.25	11/1/2001	1.46
11/13/2001	121.45	11/2/2001	1.46
11/14/2001	121.67	11/5/2001	1.46
11/15/2001	122.4	11/6/2001	1.46
11/16/2001	122.67	11/7/2001	1.47
11/19/2001	123.27	11/8/2001	1.45
11/20/2001	122.62	11/9/2001	1.46
11/21/2001	123.19	11/13/2001	1.44
11/23/2001	124.44	11/14/2001	1.44
11/26/2001	124.2	11/15/2001	1.43
11/27/2001	124.17	11/16/2001	1.43
11/28/2001	123.29	11/19/2001	1.41
11/29/2001	123.82	11/20/2001	1.42
11/30/2001	123.22	11/21/2001	1.42
12/3/2001	123.9	11/23/2001	1.41
12/4/2001	124.28	11/26/2001	1.41
12/5/2001	124.4	11/27/2001	1.41
12/6/2001	124.83	11/28/2001	1.42
12/7/2001	125.66	11/29/2001	1.42
12/10/2001	126.27	11/30/2001	1.43
12/11/2001	126.23	12/3/2001	1.42
12/12/2001	126.52	12/4/2001	1.42
12/13/2001	126.32	12/5/2001	1.42
12/14/2001	127.24	12/6/2001	1.43
12/17/2001	127.54	12/7/2001	1.43
12/18/2001	127.97	12/10/2001	1.43
12/19/2001	128.2	12/11/2001	1.44
12/20/2001	128.55	12/12/2001	1.44
12/21/2001	129.48	12/13/2001	1.45
12/24/2001	129.9	12/14/2001	1.45
12/26/2001	130.79	12/17/2001	1.46
12/27/2001	131.47	12/18/2001	1.46
12/28/2001	131.3	12/19/2001	1.45
12/31/2001	131.04	12/20/2001	1.45
1/2/2002	132.02	12/21/2001	1.44
1/3/2002	131.76	12/24/2001	1.44
1/4/2002	131.02	12/26/2001	1.45
1/7/2002	130.93	12/27/2001	1.45
1/8/2002	132.53	12/28/2001	1.45
1/9/2002	132.62	12/31/2001	1.45
1/10/2002	132.61	1/2/2002	1.45
1/11/2002	132.17	1/3/2002	1.44
1/14/2002	131.83	1/4/2002	1.45
1/15/2002	131.14	1/7/2002	1.44

1/16/2002	131.77	1/8/2002	1.44
1/17/2002	132.13	1/9/2002	1.44
1/18/2002	132.64	1/10/2002	1.44
1/22/2002	133.98	1/11/2002	1.44
1/23/2002	134.25	1/14/2002	1.45
1/24/2002	134.64	1/15/2002	1.45
1/25/2002	134.47	1/16/2002	1.44
1/28/2002	133.43	1/17/2002	1.43
1/29/2002	133.51	1/18/2002	1.44
1/30/2002	132.84	1/22/2002	1.43
1/31/2002	134.06	1/23/2002	1.43
2/1/2002	133.77	1/24/2002	1.42
2/4/2002	132.71	1/25/2002	1.41
2/5/2002	133.9	1/28/2002	1.41
2/6/2002	133.72	1/29/2002	1.41
2/7/2002	133.49	1/30/2002	1.42
2/8/2002	134.77	1/31/2002	1.41
2/11/2002	133.62	2/1/2002	1.42
2/12/2002	132.82	2/4/2002	1.42
2/13/2002	133.23	2/5/2002	1.42
2/14/2002	132.26	2/6/2002	1.41
2/15/2002	132.76	2/7/2002	1.41
2/19/2002	133.45	2/8/2002	1.42
2/20/2002	133.76	2/11/2002	1.42
2/21/2002	134.27	2/12/2002	1.43
2/22/2002	133.85	2/13/2002	1.43
2/25/2002	133.89	2/14/2002	1.43
2/26/2002	134.35	2/15/2002	1.43
2/27/2002	134.63	2/19/2002	1.43
2/28/2002	133.96	2/20/2002	1.43
3/1/2002	133.35	2/21/2002	1.43
3/4/2002	132.2	2/22/2002	1.43
3/5/2002	132.31	2/25/2002	1.43
3/6/2002	130.85	2/26/2002	1.42
3/7/2002	127.07	2/27/2002	1.42
3/8/2002	128.21	2/28/2002	1.41
3/11/2002	128.08	3/1/2002	1.42
3/12/2002	128.67	3/4/2002	1.42
3/13/2002	129.43	3/5/2002	1.42
3/14/2002	128.94	3/6/2002	1.42
3/15/2002	129.1	3/7/2002	1.42
3/18/2002	131.27	3/8/2002	1.42
3/19/2002	132.3	3/11/2002	1.42
3/20/2002	131.6	3/12/2002	1.41

3/21/2002	131.86	3/13/2002	1.42
3/22/2002	132.88	3/14/2002	1.42
3/25/2002	133.46	3/15/2002	1.42
3/26/2002	132.78	3/18/2002	1.43
3/27/2002	132.61	3/19/2002	1.42
3/28/2002	132.61	3/20/2002	1.43
3/29/2002	132.7	3/21/2002	1.43
4/1/2002	133.32	3/22/2002	1.43
4/2/2002	133.4	3/25/2002	1.43
4/3/2002	132.65	3/26/2002	1.43
4/4/2002	132.3	3/27/2002	1.42
4/5/2002	131.73	3/28/2002	1.42
4/8/2002	131.27	3/29/2002	1.43
4/9/2002	131.03	4/1/2002	1.44
4/10/2002	130.75	4/2/2002	1.44
4/11/2002	131.55	4/3/2002	1.44
4/12/2002	132.09	4/4/2002	1.43
4/15/2002	131.95	4/5/2002	1.44
4/16/2002	131.19	4/8/2002	1.43
4/17/2002	130.7	4/9/2002	1.43
4/18/2002	129.84	4/10/2002	1.44
4/19/2002	130.5	4/11/2002	1.44
4/22/2002	129.9	4/12/2002	1.44
4/23/2002	129.89	4/15/2002	1.44
4/24/2002	129.76	4/16/2002	1.44
4/25/2002	128.4	4/17/2002	1.44
4/26/2002	128.18	4/18/2002	1.45
4/29/2002	128.13	4/19/2002	1.45
4/30/2002	128.45	4/22/2002	1.45
5/1/2002	127.45	4/23/2002	1.45
5/2/2002	128.02	4/24/2002	1.45
5/3/2002	127.21	4/25/2002	1.45
5/6/2002	127.27	4/26/2002	1.45
5/7/2002	127.8	4/29/2002	1.46
5/8/2002	128.64	4/30/2002	1.46
5/9/2002	128.36	5/1/2002	1.46
5/10/2002	127.89	5/2/2002	1.46
5/13/2002	127.69	5/3/2002	1.47
5/14/2002	128.66	5/6/2002	1.47
5/15/2002	127.92	5/7/2002	1.47
5/16/2002	128.19	5/8/2002	1.45
5/17/2002	126.03	5/9/2002	1.46
5/20/2002	125.64	5/10/2002	1.46
5/21/2002	123.83	5/13/2002	1.46

5/22/2002	124.16	5/14/2002	1.45
5/23/2002	124.84	5/15/2002	1.46
5/24/2002	124.71	5/16/2002	1.46
5/28/2002	124.38	5/17/2002	1.46
5/29/2002	124.35	5/20/2002	1.46
5/30/2002	123.08	5/21/2002	1.46
5/31/2002	124.13	5/22/2002	1.46
6/3/2002	123.69	5/23/2002	1.45
6/4/2002	123.95	5/24/2002	1.46
6/5/2002	124.4	5/28/2002	1.46
6/6/2002	124.34	5/29/2002	1.46
6/7/2002	124.49	5/30/2002	1.47
6/10/2002	124.6	5/31/2002	1.46
6/11/2002	125.56	6/3/2002	1.46
6/12/2002	125.64	6/4/2002	1.46
6/13/2002	125.12	6/5/2002	1.46
6/14/2002	124.25	6/6/2002	1.46
6/17/2002	124.37	6/7/2002	1.46
6/18/2002	124.56	6/10/2002	1.46
6/19/2002	124.04	6/11/2002	1.47
6/20/2002	123.33	6/12/2002	1.47
6/21/2002	121.23	6/13/2002	1.47
6/24/2002	121.28	6/14/2002	1.47
6/25/2002	121.9	6/17/2002	1.48
6/26/2002	119.83	6/18/2002	1.49
6/27/2002	119.38	6/19/2002	1.49
6/28/2002	119.85	6/20/2002	1.5
7/1/2002	120.04	6/21/2002	1.5
7/2/2002	120.13	6/24/2002	1.51
7/3/2002	119.77	6/25/2002	1.5
7/5/2002	120.19	6/26/2002	1.52
7/8/2002	118.66	6/27/2002	1.53
7/9/2002	117.85	6/28/2002	1.52
7/10/2002	117.94	7/1/2002	1.53
7/11/2002	116.62	7/2/2002	1.53
7/12/2002	116.73	7/3/2002	1.53
7/15/2002	116.06	7/5/2002	1.52
7/16/2002	115.71	7/8/2002	1.53
7/17/2002	116.24	7/9/2002	1.55
7/18/2002	117.02	7/10/2002	1.55
7/19/2002	115.73	7/11/2002	1.55
7/22/2002	116.22	7/12/2002	1.55
7/23/2002	117.35	7/15/2002	1.57
7/24/2002	116.33	7/16/2002	1.57

7/25/2002	116.87	7/17/2002	1.57
7/26/2002	118.78	7/18/2002	1.57
7/29/2002	119.87	7/19/2002	1.58
7/30/2002	119.9	7/22/2002	1.58
7/31/2002	119.77	7/23/2002	1.57
8/1/2002	119.1	7/24/2002	1.57
8/2/2002	118.98	7/25/2002	1.58
8/5/2002	119.26	7/26/2002	1.56
8/6/2002	121.14	7/29/2002	1.56
8/7/2002	120.37	7/30/2002	1.57
8/8/2002	121.04	7/31/2002	1.56
8/9/2002	120.15	8/1/2002	1.56
8/12/2002	118.85	8/2/2002	1.57
8/13/2002	119.08	8/5/2002	1.57
8/14/2002	116.53	8/6/2002	1.54
8/15/2002	117.28	8/7/2002	1.54
8/16/2002	117.51	8/8/2002	1.53
8/19/2002	118.53	8/9/2002	1.52
8/20/2002	118.84	8/12/2002	1.53
8/21/2002	118.54	8/13/2002	1.53
8/22/2002	119.85	8/14/2002	1.54
8/23/2002	119.53	8/15/2002	1.54
8/26/2002	119.54	8/16/2002	1.54
8/27/2002	118.31	8/19/2002	1.53
8/28/2002	118.31	8/20/2002	1.53
8/29/2002	118.34	8/21/2002	1.53
8/30/2002	118.76	8/22/2002	1.52
9/3/2002	117.12	8/23/2002	1.52
9/4/2002	118.01	8/26/2002	1.52
9/5/2002	118.34	8/27/2002	1.53
9/6/2002	118.48	8/28/2002	1.54
9/9/2002	118.85	8/29/2002	1.55
9/10/2002	119.78	8/30/2002	1.55
9/11/2002	120.64	9/3/2002	1.56
9/12/2002	120.68	9/4/2002	1.56
9/13/2002	121.5	9/5/2002	1.57
9/16/2002	122.17	9/6/2002	1.56
9/17/2002	122.64	9/9/2002	1.56
9/18/2002	121.49	9/10/2002	1.55
9/19/2002	121.48	9/11/2002	1.55
9/20/2002	123.16	9/12/2002	1.55
9/23/2002	123.93	9/13/2002	1.56
9/24/2002	123.38	9/16/2002	1.54
9/25/2002	122.72	9/17/2002	1.53

9/26/2002	122.59	9/18/2002	1.55
9/27/2002	122.86	9/19/2002	1.55
9/30/2002	121.74	9/20/2002	1.56
10/1/2002	122.73	9/23/2002	1.56
10/2/2002	123.21	9/24/2002	1.56
10/3/2002	123.04	9/25/2002	1.56
10/4/2002	123.02	9/26/2002	1.56
10/7/2002	124.44	9/27/2002	1.55
10/8/2002	124.26	9/30/2002	1.57
10/9/2002	123.55	10/1/2002	1.57
10/10/2002	123.64	10/2/2002	1.57
10/11/2002	124.04	10/3/2002	1.57
10/15/2002	124.66	10/4/2002	1.57
10/16/2002	124.3	10/7/2002	1.56
10/17/2002	124.8	10/8/2002	1.56
10/18/2002	125.52	10/9/2002	1.56
10/21/2002	124.71	10/10/2002	1.56
10/22/2002	125.09	10/11/2002	1.56
10/23/2002	124.17	10/15/2002	1.55
10/24/2002	124.77	10/16/2002	1.55
10/25/2002	124.14	10/17/2002	1.55
10/28/2002	123.64	10/18/2002	1.55
10/29/2002	122.55	10/21/2002	1.54
10/30/2002	122.91	10/22/2002	1.55
10/31/2002	122.78	10/23/2002	1.55
11/1/2002	122.16	10/24/2002	1.55
11/4/2002	122.46	10/25/2002	1.55
11/5/2002	121.84	10/28/2002	1.56
11/6/2002	122.22	10/29/2002	1.56
11/7/2002	121.26	10/30/2002	1.56
11/8/2002	119.72	10/31/2002	1.56
11/12/2002	119.57	11/1/2002	1.56
11/13/2002	120.28	11/4/2002	1.55
11/14/2002	120.45	11/5/2002	1.56
11/15/2002	120.37	11/6/2002	1.56
11/18/2002	121.15	11/7/2002	1.58
11/19/2002	121.65	11/8/2002	1.59
11/20/2002	122.52	11/12/2002	1.59
11/21/2002	122.92	11/13/2002	1.59
11/22/2002	122.84	11/14/2002	1.58
11/25/2002	122.32	11/15/2002	1.58
11/26/2002	121.89	11/18/2002	1.58
11/27/2002	122.21	11/19/2002	1.59
11/29/2002	122.72	11/20/2002	1.58

12/2/2002	124.61	11/21/2002	1.58
12/3/2002	124.42	11/22/2002	1.58
12/4/2002	124.84	11/25/2002	1.57
12/5/2002	124.99	11/26/2002	1.55
12/6/2002	123.69	11/27/2002	1.54
12/9/2002	123.36	11/29/2002	1.56
12/10/2002	123.66	12/2/2002	1.56
12/11/2002	123.46	12/3/2002	1.57
12/12/2002	122.75	12/4/2002	1.57
12/13/2002	120.71	12/5/2002	1.57
12/16/2002	121.28	12/6/2002	1.57
12/17/2002	121.27	12/9/2002	1.58
12/18/2002	121.12	12/10/2002	1.57
12/19/2002	120.86	12/11/2002	1.57
12/20/2002	120.52	12/12/2002	1.58
12/23/2002	120.77	12/13/2002	1.59
12/24/2002	120.27	12/16/2002	1.59
12/26/2002	120.12	12/17/2002	1.6
12/27/2002	119.92	12/18/2002	1.6
12/30/2002	118.38	12/19/2002	1.6
12/31/2002	118.75	12/20/2002	1.6
1/2/2003	119.86	12/23/2002	1.59
1/3/2003	119.85	12/24/2002	1.6
1/6/2003	119.06	12/26/2002	1.6
1/7/2003	120.18	12/27/2002	1.6
1/8/2003	119.35	12/30/2002	1.6
1/9/2003	119.57	12/31/2002	1.61
1/10/2003	119.44	1/2/2003	1.6
1/13/2003	119.03	1/3/2003	1.6
1/14/2003	117.96	1/6/2003	1.61
1/15/2003	117.91	1/7/2003	1.61
1/16/2003	118.02	1/8/2003	1.61
1/17/2003	117.88	1/9/2003	1.6
1/21/2003	118.57	1/10/2003	1.61
1/22/2003	118.15	1/13/2003	1.6
1/23/2003	117.83	1/14/2003	1.61
1/24/2003	117.8	1/15/2003	1.6
1/27/2003	118.64	1/16/2003	1.61
1/28/2003	118.67	1/17/2003	1.62
1/29/2003	118.13	1/21/2003	1.61
1/30/2003	119.22	1/22/2003	1.62
1/31/2003	119.96	1/23/2003	1.62
2/3/2003	120.47	1/24/2003	1.63
2/4/2003	119.75	1/27/2003	1.64

2/5/2003	119.78	1/28/2003	1.64
2/6/2003	119.93	1/29/2003	1.65
2/7/2003	120.4	1/30/2003	1.65
2/10/2003	121.25	1/31/2003	1.64
2/11/2003	121.19	2/3/2003	1.64
2/12/2003	121.3	2/4/2003	1.65
2/13/2003	120.49	2/5/2003	1.65
2/14/2003	120.41	2/6/2003	1.64
2/18/2003	118.93	2/7/2003	1.63
2/19/2003	118.65	2/10/2003	1.63
2/20/2003	118.18	2/11/2003	1.62
2/21/2003	118.78	2/12/2003	1.62
2/24/2003	117.78	2/13/2003	1.62
2/25/2003	117.14	2/14/2003	1.61
2/26/2003	117.19	2/18/2003	1.59
2/27/2003	117.58	2/19/2003	1.6
2/28/2003	118.22	2/20/2003	1.59
3/3/2003	117.93	2/21/2003	1.59
3/4/2003	117.96	2/24/2003	1.59
3/5/2003	117.32	2/25/2003	1.57
3/6/2003	117.22	2/26/2003	1.58
3/7/2003	116.47	2/27/2003	1.58
3/10/2003	116.55	2/28/2003	1.57
3/11/2003	117.07	3/3/2003	1.58
3/12/2003	117.18	3/4/2003	1.58
3/13/2003	118.31	3/5/2003	1.6
3/14/2003	118.59	3/6/2003	1.6
3/17/2003	118.45	3/7/2003	1.6
3/18/2003	118.9	3/10/2003	1.6
3/19/2003	120.13	3/11/2003	1.6
3/20/2003	120.05	3/12/2003	1.61
3/21/2003	121.42	3/13/2003	1.61
3/24/2003	120.69	3/14/2003	1.58
3/25/2003	120.03	3/17/2003	1.57
3/26/2003	120.13	3/18/2003	1.56
3/27/2003	119.78	3/19/2003	1.56
3/28/2003	120.18	3/20/2003	1.57
3/31/2003	118.07	3/21/2003	1.57
4/1/2003	118.25	3/24/2003	1.57
4/2/2003	119.17	3/25/2003	1.57
4/3/2003	119.55	3/26/2003	1.57
4/4/2003	120.05	3/27/2003	1.57
4/7/2003	120.41	3/28/2003	1.57
4/8/2003	119.91	3/31/2003	1.58

4/9/2003	120.55	4/1/2003	1.58
4/10/2003	119.58	4/2/2003	1.57
4/11/2003	120.47	4/3/2003	1.57
4/14/2003	120.3	4/4/2003	1.56
4/15/2003	120.2	4/7/2003	1.55
4/16/2003	120.04	4/8/2003	1.55
4/17/2003	119.3	4/9/2003	1.56
4/18/2003	119.72	4/10/2003	1.57
4/21/2003	120.55	4/11/2003	1.57
4/22/2003	119.68	4/14/2003	1.57
4/23/2003	120.33	4/15/2003	1.57
4/24/2003	119.83	4/16/2003	1.57
4/25/2003	120.25	4/17/2003	1.57
4/28/2003	120.34	4/18/2003	1.57
4/29/2003	120.14	4/21/2003	1.56
4/30/2003	119.07	4/22/2003	1.58
5/1/2003	118.56	4/23/2003	1.58
5/2/2003	119.1	4/24/2003	1.6
5/5/2003	118.64	4/25/2003	1.59
5/6/2003	117.94	4/28/2003	1.59
5/7/2003	116.51	4/29/2003	1.59
5/8/2003	116.65	4/30/2003	1.6
5/9/2003	117.2	5/1/2003	1.61
5/12/2003	116.94	5/2/2003	1.6
5/13/2003	116.56	5/5/2003	1.61
5/14/2003	116.16	5/6/2003	1.61
5/15/2003	115.94	5/7/2003	1.59
5/16/2003	116.01	5/8/2003	1.6
5/19/2003	116.58	5/9/2003	1.6
5/20/2003	116.77	5/12/2003	1.61
5/21/2003	117.23	5/13/2003	1.61
5/22/2003	117.25	5/14/2003	1.62
5/23/2003	116.89	5/15/2003	1.63
5/27/2003	117.12	5/16/2003	1.62
5/28/2003	118.73	5/19/2003	1.64
5/29/2003	118.45	5/20/2003	1.64
5/30/2003	119.5	5/21/2003	1.64
6/2/2003	118.52	5/22/2003	1.63
6/3/2003	119.27	5/23/2003	1.64
6/4/2003	118.6	5/27/2003	1.64
6/5/2003	117.61	5/28/2003	1.64
6/6/2003	118.83	5/29/2003	1.65
6/9/2003	118.11	5/30/2003	1.64
6/10/2003	117.68	6/2/2003	1.64

6/11/2003	117.69	6/3/2003	1.63
6/12/2003	117.66	6/4/2003	1.63
6/13/2003	117.46	6/5/2003	1.66
6/16/2003	117.79	6/6/2003	1.66
6/17/2003	118.2	6/9/2003	1.65
6/18/2003	118.4	6/10/2003	1.65
6/19/2003	118.74	6/11/2003	1.67
6/20/2003	118.39	6/12/2003	1.67
6/23/2003	117.55	6/13/2003	1.67
6/24/2003	117.96	6/16/2003	1.68
6/25/2003	117.54	6/17/2003	1.68
6/26/2003	119.32	6/18/2003	1.68
6/27/2003	119.72	6/19/2003	1.67
6/30/2003	119.87	6/20/2003	1.66
7/1/2003	119.45	6/23/2003	1.67
7/2/2003	118.63	6/24/2003	1.66
7/3/2003	118.24	6/25/2003	1.68
7/7/2003	118.08	6/26/2003	1.66
7/8/2003	118.58	6/27/2003	1.65
7/9/2003	117.85	6/30/2003	1.65
7/10/2003	117.69	7/1/2003	1.66
7/11/2003	117.8	7/2/2003	1.66
7/14/2003	117.54	7/3/2003	1.67
7/15/2003	117.24	7/7/2003	1.65
7/16/2003	118.24	7/8/2003	1.63
7/17/2003	118.87	7/9/2003	1.63
7/18/2003	118.4	7/10/2003	1.63
7/21/2003	118.35	7/11/2003	1.63
7/22/2003	119.34	7/14/2003	1.62
7/23/2003	118.77	7/15/2003	1.6
7/24/2003	119.25	7/16/2003	1.6
7/25/2003	118.82	7/17/2003	1.59
7/28/2003	119.42	7/18/2003	1.59
7/29/2003	119.78	7/21/2003	1.6
7/30/2003	120.55	7/22/2003	1.6
7/31/2003	120.42	7/23/2003	1.61
8/1/2003	120	7/24/2003	1.61
8/4/2003	120.47	7/25/2003	1.62
8/5/2003	119.95	7/28/2003	1.63
8/6/2003	120.33	7/29/2003	1.62
8/7/2003	118.91	7/30/2003	1.62
8/8/2003	119.02	7/31/2003	1.61
8/11/2003	118.36	8/1/2003	1.6
8/12/2003	118.53	8/4/2003	1.61

8/13/2003	119.07	8/5/2003	1.61
8/14/2003	119.14	8/6/2003	1.61
8/15/2003	119.24	8/7/2003	1.62
8/18/2003	119.43	8/8/2003	1.61
8/19/2003	119.26	8/11/2003	1.61
8/20/2003	118.23	8/12/2003	1.6
8/21/2003	117.58	8/13/2003	1.61
8/22/2003	117.58	8/14/2003	1.6
8/25/2003	117.43	8/15/2003	1.6
8/26/2003	117.49	8/18/2003	1.59
8/27/2003	117.74	8/19/2003	1.59
8/28/2003	117.44	8/20/2003	1.59
8/29/2003	116.71	8/21/2003	1.58
9/2/2003	116.15	8/22/2003	1.58
9/3/2003	116.04	8/25/2003	1.57
9/4/2003	116.77	8/26/2003	1.57
9/5/2003	117.06	8/27/2003	1.57
9/8/2003	116.48	8/28/2003	1.58
9/9/2003	116.33	8/29/2003	1.58
9/10/2003	117.13	9/2/2003	1.57
9/11/2003	117.07	9/3/2003	1.57
9/12/2003	117.38	9/4/2003	1.58
9/15/2003	117.41	9/5/2003	1.59
9/16/2003	116.27	9/8/2003	1.59
9/17/2003	115.99	9/9/2003	1.59
9/18/2003	115.27	9/10/2003	1.59
9/19/2003	113.99	9/11/2003	1.59
9/22/2003	111.95	9/12/2003	1.61
9/23/2003	111.65	9/15/2003	1.6
9/24/2003	111.7	9/16/2003	1.59
9/25/2003	111.86	9/17/2003	1.6
9/26/2003	111.8	9/18/2003	1.62
9/29/2003	111.07	9/19/2003	1.63
9/30/2003	111.43	9/22/2003	1.65
10/1/2003	110.61	9/23/2003	1.66
10/2/2003	110.59	9/24/2003	1.66
10/3/2003	110.9	9/25/2003	1.66
10/6/2003	110.81	9/26/2003	1.66
10/7/2003	109.81	9/29/2003	1.66
10/8/2003	109.55	9/30/2003	1.66
10/9/2003	109.34	10/1/2003	1.67
10/10/2003	108.57	10/2/2003	1.68
10/14/2003	109.29	10/3/2003	1.66
10/15/2003	109.56	10/6/2003	1.67

10/16/2003	109.36	10/7/2003	1.66
10/17/2003	109.57	10/8/2003	1.66
10/20/2003	110.22	10/9/2003	1.66
10/21/2003	109.69	10/10/2003	1.67
10/22/2003	108.95	10/14/2003	1.67
10/23/2003	109.59	10/15/2003	1.67
10/24/2003	109.23	10/16/2003	1.68
10/27/2003	108.38	10/17/2003	1.67
10/28/2003	108.33	10/20/2003	1.67
10/29/2003	108.18	10/21/2003	1.67
10/30/2003	108.27	10/22/2003	1.69
10/31/2003	110.1	10/23/2003	1.69
11/3/2003	111.2	10/24/2003	1.7
11/4/2003	109.6	10/27/2003	1.7
11/5/2003	109.91	10/28/2003	1.7
11/6/2003	110.15	10/29/2003	1.7
11/7/2003	109.29	10/30/2003	1.7
11/10/2003	107.98	10/31/2003	1.7
11/12/2003	108.55	11/3/2003	1.68
11/13/2003	108.33	11/4/2003	1.68
11/14/2003	108.43	11/5/2003	1.68
11/17/2003	108.98	11/6/2003	1.67
11/18/2003	108.11	11/7/2003	1.67
11/19/2003	109.06	11/10/2003	1.67
11/20/2003	108.99	11/12/2003	1.68
11/21/2003	108.87	11/13/2003	1.69
11/24/2003	109.39	11/14/2003	1.68
11/25/2003	109.72	11/17/2003	1.69
11/26/2003	109.11	11/18/2003	1.7
11/28/2003	109.53	11/19/2003	1.7
12/1/2003	109.61	11/20/2003	1.7
12/2/2003	108.82	11/21/2003	1.7
12/3/2003	108.17	11/24/2003	1.7
12/4/2003	108.19	11/25/2003	1.7
12/5/2003	107.78	11/26/2003	1.71
12/8/2003	107.23	11/28/2003	1.72
12/9/2003	107.3	12/1/2003	1.72
12/10/2003	108.4	12/2/2003	1.73
12/11/2003	108.23	12/3/2003	1.72
12/12/2003	107.73	12/4/2003	1.72
12/15/2003	107.52	12/5/2003	1.73
12/16/2003	107.6	12/8/2003	1.73
12/17/2003	107.42	12/9/2003	1.74
12/18/2003	107.92	12/10/2003	1.74

12/19/2003	107.94	12/11/2003	1.74
12/22/2003	107.4	12/12/2003	1.75
12/23/2003	107.44	12/15/2003	1.75
12/24/2003	107.29	12/16/2003	1.75
12/26/2003	107.18	12/17/2003	1.76
12/29/2003	106.93	12/18/2003	1.77
12/30/2003	107	12/19/2003	1.77
12/31/2003	107.13	12/22/2003	1.76
1/2/2004	106.95	12/23/2003	1.77
1/5/2004	106.1	12/24/2003	1.77
1/6/2004	106.2	12/26/2003	1.77
1/7/2004	106.19	12/29/2003	1.77
1/8/2004	106.17	12/30/2003	1.78
1/9/2004	106.54	12/31/2003	1.78
1/12/2004	106.48	1/2/2004	1.79
1/13/2004	106.25	1/5/2004	1.81
1/14/2004	106.06	1/6/2004	1.82
1/15/2004	106.1	1/7/2004	1.82
1/16/2004	106.87	1/8/2004	1.83
1/20/2004	107.17	1/9/2004	1.85
1/21/2004	106.84	1/12/2004	1.85
1/22/2004	106.08	1/13/2004	1.84
1/23/2004	106.21	1/14/2004	1.84
1/26/2004	106.15	1/15/2004	1.82
1/27/2004	105.56	1/16/2004	1.8
1/28/2004	105.52	1/20/2004	1.82
1/29/2004	106.09	1/21/2004	1.83
1/30/2004	105.84	1/22/2004	1.84
2/2/2004	105.59	1/23/2004	1.82
2/3/2004	105.36	1/26/2004	1.82
2/4/2004	105.53	1/27/2004	1.83
2/5/2004	105.52	1/28/2004	1.84
2/6/2004	105.57	1/29/2004	1.81
2/9/2004	105.68	1/30/2004	1.82
2/10/2004	105.55	2/2/2004	1.82
2/11/2004	105.37	2/3/2004	1.84
2/12/2004	105.42	2/4/2004	1.83
2/13/2004	105.6	2/5/2004	1.84
2/17/2004	105.8	2/6/2004	1.85
2/18/2004	106.37	2/9/2004	1.86
2/19/2004	107.09	2/10/2004	1.87
2/20/2004	108.83	2/11/2004	1.89
2/23/2004	108.22	2/12/2004	1.89
2/24/2004	108.11	2/13/2004	1.88

2/25/2004	108.99	2/17/2004	1.9
2/26/2004	109.59	2/18/2004	1.9
2/27/2004	109.26	2/19/2004	1.89
3/1/2004	108.93	2/20/2004	1.87
3/2/2004	110.27	2/23/2004	1.87
3/3/2004	110.25	2/24/2004	1.89
3/4/2004	110.74	2/25/2004	1.88
3/5/2004	111.42	2/26/2004	1.86
3/8/2004	112.12	2/27/2004	1.86
3/9/2004	111.2	3/1/2004	1.87
3/10/2004	111.04	3/2/2004	1.84
3/11/2004	110.89	3/3/2004	1.82
3/12/2004	110.82	3/4/2004	1.83
3/15/2004	110.48	3/5/2004	1.84
3/16/2004	108.95	3/8/2004	1.85
3/17/2004	108.18	3/9/2004	1.84
3/18/2004	106.6	3/10/2004	1.8
3/19/2004	106.97	3/11/2004	1.8
3/22/2004	106.84	3/12/2004	1.79
3/23/2004	106.63	3/15/2004	1.8
3/24/2004	106.23	3/16/2004	1.81
3/25/2004	106.06	3/17/2004	1.81
3/26/2004	105.93	3/18/2004	1.84
3/29/2004	105.52	3/19/2004	1.83
3/30/2004	105.61	3/22/2004	1.85
3/31/2004	104.18	3/23/2004	1.85
4/1/2004	103.7	3/24/2004	1.84
4/2/2004	104.55	3/25/2004	1.81
4/5/2004	105.36	3/26/2004	1.81
4/6/2004	105.9	3/29/2004	1.82
4/7/2004	105.2	3/30/2004	1.83
4/8/2004	106.1	3/31/2004	1.84
4/9/2004	106.45	4/1/2004	1.86
4/12/2004	105.5	4/2/2004	1.83
4/13/2004	106.96	4/5/2004	1.81
4/14/2004	108.53	4/6/2004	1.84
4/15/2004	108.58	4/7/2004	1.84
4/16/2004	107.69	4/8/2004	1.83
4/19/2004	108.5	4/9/2004	1.83
4/20/2004	108.43	4/12/2004	1.84
4/21/2004	109.55	4/13/2004	1.82
4/22/2004	109.85	4/14/2004	1.79
4/23/2004	109.38	4/15/2004	1.78
4/26/2004	108.55	4/16/2004	1.8

4/27/2004	109.48	4/19/2004	1.81
4/28/2004	109.85	4/20/2004	1.79
4/29/2004	109.96	4/21/2004	1.77
4/30/2004	110.37	4/22/2004	1.77
5/3/2004	110.34	4/23/2004	1.77
5/4/2004	110.02	4/26/2004	1.79
5/5/2004	108.5	4/27/2004	1.79
5/6/2004	109.58	4/28/2004	1.77
5/7/2004	112.3	4/29/2004	1.78
5/10/2004	114.03	4/30/2004	1.77
5/11/2004	113.67	5/3/2004	1.77
5/12/2004	113.21	5/4/2004	1.79
5/13/2004	114.25	5/5/2004	1.79
5/14/2004	114.3	5/6/2004	1.79
5/17/2004	114.1	5/7/2004	1.78
5/18/2004	114.06	5/10/2004	1.77
5/19/2004	112.77	5/11/2004	1.75
5/20/2004	113.18	5/12/2004	1.77
5/21/2004	112.09	5/13/2004	1.76
5/24/2004	112.66	5/14/2004	1.76
5/25/2004	112.21	5/17/2004	1.77
5/26/2004	111.7	5/18/2004	1.77
5/27/2004	110.77	5/19/2004	1.78
5/28/2004	110.18	5/20/2004	1.77
6/1/2004	110.45	5/21/2004	1.79
6/2/2004	110.28	5/24/2004	1.79
6/3/2004	111.14	5/25/2004	1.81
6/4/2004	111.27	5/26/2004	1.81
6/7/2004	109.61	5/27/2004	1.84
6/8/2004	109.77	5/28/2004	1.83
6/9/2004	109.74	6/1/2004	1.84
6/10/2004	109.33	6/2/2004	1.84
6/11/2004	110.09	6/3/2004	1.84
6/14/2004	111.15	6/4/2004	1.84
6/15/2004	109.59	6/7/2004	1.84
6/16/2004	110.15	6/8/2004	1.84
6/17/2004	109.63	6/9/2004	1.83
6/18/2004	108.65	6/10/2004	1.84
6/21/2004	108.57	6/11/2004	1.82
6/22/2004	109	6/14/2004	1.81
6/23/2004	108.64	6/15/2004	1.83
6/24/2004	107.1	6/16/2004	1.83
6/25/2004	107.82	6/17/2004	1.83
6/28/2004	107.95	6/18/2004	1.84

6/29/2004	108.18	6/21/2004	1.83
6/30/2004	109.43	6/22/2004	1.82
7/1/2004	108.24	6/23/2004	1.82
7/2/2004	108.6	6/24/2004	1.82
7/6/2004	109.24	6/25/2004	1.82
7/7/2004	108.38	6/28/2004	1.83
7/8/2004	108.76	6/29/2004	1.81
7/9/2004	108.21	6/30/2004	1.81
7/12/2004	108.24	7/1/2004	1.82
7/13/2004	109.37	7/2/2004	1.83
7/14/2004	109.13	7/6/2004	1.84
7/15/2004	109.52	7/7/2004	1.86
7/16/2004	108.77	7/8/2004	1.86
7/19/2004	108.28	7/9/2004	1.86
7/20/2004	108.38	7/12/2004	1.86
7/21/2004	110.1	7/13/2004	1.85
7/22/2004	109.68	7/14/2004	1.86
7/23/2004	110.11	7/15/2004	1.85
7/26/2004	110.08	7/16/2004	1.87
7/27/2004	111.09	7/19/2004	1.87
7/28/2004	111.78	7/20/2004	1.86
7/29/2004	111.88	7/21/2004	1.84
7/30/2004	111.39	7/22/2004	1.85
8/2/2004	111.08	7/23/2004	1.83
8/3/2004	110.6	7/26/2004	1.84
8/4/2004	111.29	7/27/2004	1.82
8/5/2004	111.53	7/28/2004	1.82
8/6/2004	110.05	7/29/2004	1.82
8/9/2004	110.57	7/30/2004	1.82
8/10/2004	110.79	8/2/2004	1.83
8/11/2004	110.78	8/3/2004	1.82
8/12/2004	111.14	8/4/2004	1.82
8/13/2004	110.67	8/5/2004	1.82
8/16/2004	110.64	8/6/2004	1.85
8/17/2004	110.07	8/9/2004	1.84
8/18/2004	109.71	8/10/2004	1.84
8/19/2004	109.34	8/11/2004	1.83
8/20/2004	109.32	8/12/2004	1.82
8/23/2004	109.47	8/13/2004	1.84
8/24/2004	109.63	8/16/2004	1.84
8/25/2004	110.38	8/17/2004	1.83
8/26/2004	109.73	8/18/2004	1.82
8/27/2004	109.51	8/19/2004	1.83
8/30/2004	109.84	8/20/2004	1.82

8/31/2004	109	8/23/2004	1.81
9/1/2004	109.62	8/24/2004	1.79
9/2/2004	109.52	8/25/2004	1.8
9/3/2004	110.47	8/26/2004	1.79
9/7/2004	109.32	8/27/2004	1.79
9/8/2004	109.22	8/30/2004	1.79
9/9/2004	109.69	8/31/2004	1.8
9/10/2004	109.33	9/1/2004	1.79
9/13/2004	110.13	9/2/2004	1.79
9/14/2004	109.4	9/3/2004	1.78
9/15/2004	110.34	9/7/2004	1.77
9/16/2004	109.75	9/8/2004	1.79
9/17/2004	109.97	9/9/2004	1.79
9/20/2004	109.87	9/10/2004	1.8
9/21/2004	109.94	9/13/2004	1.8
9/22/2004	110.53	9/14/2004	1.8
9/23/2004	110.39	9/15/2004	1.78
9/24/2004	110.72	9/16/2004	1.79
9/27/2004	111.13	9/17/2004	1.79
9/28/2004	111.48	9/20/2004	1.79
9/29/2004	110.9	9/21/2004	1.79
9/30/2004	110.2	9/22/2004	1.79
10/1/2004	110.45	9/23/2004	1.8
10/4/2004	111.13	9/24/2004	1.8
10/5/2004	111.21	9/27/2004	1.81
10/6/2004	111.34	9/28/2004	1.81
10/7/2004	111.15	9/29/2004	1.8
10/8/2004	109.44	9/30/2004	1.81
10/12/2004	109.79	10/1/2004	1.8
10/13/2004	109.78	10/4/2004	1.78
10/14/2004	109.6	10/5/2004	1.78
10/15/2004	109.14	10/6/2004	1.78
10/18/2004	109.23	10/7/2004	1.78
10/19/2004	108.36	10/8/2004	1.79
10/20/2004	108.16	10/12/2004	1.79
10/21/2004	107.43	10/13/2004	1.79
10/22/2004	107.42	10/14/2004	1.8
10/25/2004	106.61	10/15/2004	1.8
10/26/2004	106.63	10/18/2004	1.8
10/27/2004	106.67	10/19/2004	1.8
10/28/2004	106.09	10/20/2004	1.82
10/29/2004	106.04	10/21/2004	1.83
11/1/2004	106.41	10/22/2004	1.83
11/2/2004	106.29	10/25/2004	1.84

11/3/2004	106.2	10/26/2004	1.84
11/4/2004	106.02	10/27/2004	1.83
11/5/2004	105.6	10/28/2004	1.83
11/8/2004	105.57	10/29/2004	1.83
11/9/2004	105.57	11/1/2004	1.83
11/10/2004	106.91	11/2/2004	1.84
11/12/2004	105.53	11/3/2004	1.84
11/15/2004	105.53	11/4/2004	1.84
11/16/2004	105.35	11/5/2004	1.85
11/17/2004	104.18	11/8/2004	1.86
11/18/2004	104.23	11/9/2004	1.86
11/19/2004	102.8	11/10/2004	1.85
11/22/2004	103.2	11/12/2004	1.86
11/23/2004	103.42	11/15/2004	1.85
11/24/2004	102.94	11/16/2004	1.85
11/26/2004	102.58	11/17/2004	1.86
11/29/2004	102.61	11/18/2004	1.85
11/30/2004	103.04	11/19/2004	1.86
12/1/2004	102.78	11/22/2004	1.86
12/2/2004	103.11	11/23/2004	1.87
12/3/2004	102.56	11/24/2004	1.88
12/6/2004	102.68	11/26/2004	1.9
12/7/2004	102.74	11/29/2004	1.89
12/8/2004	104.74	11/30/2004	1.91
12/9/2004	104.93	12/1/2004	1.93
12/10/2004	105.45	12/2/2004	1.92
12/13/2004	104.67	12/3/2004	1.94
12/14/2004	105.59	12/6/2004	1.94
12/15/2004	104.02	12/7/2004	1.95
12/16/2004	104.36	12/8/2004	1.93
12/17/2004	104.28	12/9/2004	1.92
12/20/2004	104.01	12/10/2004	1.91
12/21/2004	104.33	12/13/2004	1.92
12/22/2004	103.95	12/14/2004	1.92
12/23/2004	103.71	12/15/2004	1.94
12/24/2004	103.65	12/16/2004	1.94
12/27/2004	102.97	12/17/2004	1.94
12/28/2004	103.13	12/20/2004	1.95
12/29/2004	104.19	12/21/2004	1.93
12/30/2004	103.11	12/22/2004	1.91
12/31/2004	102.68	12/23/2004	1.92
1/3/2005	102.83	12/24/2004	1.92
1/4/2005	104.27	12/27/2004	1.94
1/5/2005	103.95	12/28/2004	1.93

1/6/2005	104.87	12/29/2004	1.92
1/7/2005	104.93	12/30/2004	1.92
1/10/2005	104.32	12/31/2004	1.92
1/11/2005	103.42	1/3/2005	1.91
1/12/2005	102.26	1/4/2005	1.88
1/13/2005	102.55	1/5/2005	1.89
1/14/2005	102.5	1/6/2005	1.88
1/18/2005	102.36	1/7/2005	1.87
1/19/2005	102.52	1/10/2005	1.88
1/20/2005	103.31	1/11/2005	1.88
1/21/2005	102.85	1/12/2005	1.89
1/24/2005	102.67	1/13/2005	1.88
1/25/2005	104.16	1/14/2005	1.87
1/26/2005	102.9	1/18/2005	1.87
1/27/2005	103.15	1/19/2005	1.87
1/28/2005	103.45	1/20/2005	1.87
1/31/2005	103.55	1/21/2005	1.87
2/1/2005	103.93	1/24/2005	1.88
2/2/2005	104.05	1/25/2005	1.86
2/3/2005	104.55	1/26/2005	1.88
2/4/2005	103.7	1/27/2005	1.89
2/7/2005	104.68	1/28/2005	1.89
2/8/2005	105.65	1/31/2005	1.89
2/9/2005	105.84	2/1/2005	1.88
2/10/2005	105.69	2/2/2005	1.88
2/11/2005	105.75	2/3/2005	1.88
2/14/2005	104.94	2/4/2005	1.89
2/15/2005	104.47	2/7/2005	1.86
2/16/2005	105.62	2/8/2005	1.86
2/17/2005	105.4	2/9/2005	1.86
2/18/2005	105.69	2/10/2005	1.87
2/22/2005	104.15	2/11/2005	1.87
2/23/2005	104.96	2/14/2005	1.89
2/24/2005	105.41	2/15/2005	1.89
2/25/2005	105.21	2/16/2005	1.88
2/28/2005	104.25	2/17/2005	1.9
3/1/2005	104.37	2/18/2005	1.89
3/2/2005	104.71	2/22/2005	1.91
3/3/2005	105.02	2/23/2005	1.91
3/4/2005	104.46	2/24/2005	1.91
3/7/2005	105.22	2/25/2005	1.91
3/8/2005	104.51	2/28/2005	1.92
3/9/2005	103.87	3/1/2005	1.92
3/10/2005	104.15	3/2/2005	1.91

3/11/2005	103.93	3/3/2005	1.91
3/14/2005	105.01	3/4/2005	1.92
3/15/2005	104.54	3/7/2005	1.92
3/16/2005	104.1	3/8/2005	1.93
3/17/2005	104.57	3/9/2005	1.92
3/18/2005	104.7	3/10/2005	1.92
3/21/2005	105.1	3/11/2005	1.93
3/22/2005	104.99	3/14/2005	1.91
3/23/2005	105.76	3/15/2005	1.91
3/24/2005	106.26	3/16/2005	1.93
3/25/2005	106.32	3/17/2005	1.92
3/28/2005	107.22	3/18/2005	1.92
3/29/2005	107.49	3/21/2005	1.9
3/30/2005	107.33	3/22/2005	1.9
3/31/2005	107.22	3/23/2005	1.87
4/1/2005	107.57	3/24/2005	1.87
4/4/2005	108.28	3/25/2005	1.87
4/5/2005	108.43	3/28/2005	1.87
4/6/2005	108.67	3/29/2005	1.88
4/7/2005	108.44	3/30/2005	1.88
4/8/2005	108.26	3/31/2005	1.89
4/11/2005	107.79	4/1/2005	1.88
4/12/2005	108.26	4/4/2005	1.87
4/13/2005	107.32	4/5/2005	1.88
4/14/2005	108.18	4/6/2005	1.88
4/15/2005	107.65	4/7/2005	1.88
4/18/2005	107.39	4/8/2005	1.88
4/19/2005	107.02	4/11/2005	1.89
4/20/2005	106.82	4/12/2005	1.88
4/21/2005	106.85	4/13/2005	1.89
4/22/2005	105.85	4/14/2005	1.88
4/25/2005	105.67	4/15/2005	1.89
4/26/2005	106.03	4/18/2005	1.91
4/27/2005	105.98	4/19/2005	1.92
4/28/2005	105.97	4/20/2005	1.92
4/29/2005	104.64	4/21/2005	1.91
5/2/2005	105.07	4/22/2005	1.92
5/3/2005	105.16	4/25/2005	1.91
5/4/2005	104.77	4/26/2005	1.9
5/5/2005	104.41	4/27/2005	1.9
5/6/2005	104.93	4/28/2005	1.91
5/9/2005	105.54	4/29/2005	1.91
5/10/2005	105.53	5/2/2005	1.9
5/11/2005	105.74	5/3/2005	1.89

5/12/2005	106.68	5/4/2005	1.9
5/13/2005	107.14	5/5/2005	1.9
5/16/2005	107.02	5/6/2005	1.89
5/17/2005	107.15	5/9/2005	1.88
5/18/2005	107.05	5/10/2005	1.88
5/19/2005	107.43	5/11/2005	1.87
5/20/2005	108.17	5/12/2005	1.87
5/23/2005	107.72	5/13/2005	1.85
5/24/2005	107.46	5/16/2005	1.84
5/25/2005	107.73	5/17/2005	1.84
5/26/2005	107.95	5/18/2005	1.84
5/27/2005	107.88	5/19/2005	1.84
5/31/2005	107.97	5/20/2005	1.82
6/1/2005	108.42	5/23/2005	1.83
6/2/2005	108.31	5/24/2005	1.83
6/3/2005	107.84	5/25/2005	1.83
6/6/2005	106.86	5/26/2005	1.82
6/7/2005	106.64	5/27/2005	1.82
6/8/2005	106.89	5/31/2005	1.82
6/9/2005	107.52	6/1/2005	1.81
6/10/2005	108.45	6/2/2005	1.82
6/13/2005	109.58	6/3/2005	1.81
6/14/2005	109.38	6/6/2005	1.82
6/15/2005	109.34	6/7/2005	1.83
6/16/2005	109.08	6/8/2005	1.84
6/17/2005	108.83	6/9/2005	1.82
6/20/2005	109.42	6/10/2005	1.81
6/21/2005	108.52	6/13/2005	1.8
6/22/2005	108.89	6/14/2005	1.81
6/23/2005	108.79	6/15/2005	1.82
6/24/2005	109.22	6/16/2005	1.82
6/27/2005	109.39	6/17/2005	1.83
6/28/2005	109.89	6/20/2005	1.82
6/29/2005	110.27	6/21/2005	1.82
6/30/2005	110.91	6/22/2005	1.82
7/1/2005	111.68	6/23/2005	1.82
7/5/2005	111.61	6/24/2005	1.82
7/6/2005	112.07	6/27/2005	1.83
7/7/2005	112.08	6/28/2005	1.82
7/8/2005	112.17	6/29/2005	1.81
7/11/2005	111.76	6/30/2005	1.79
7/12/2005	110.94	7/1/2005	1.77
7/13/2005	112.08	7/5/2005	1.76
7/14/2005	112.14	7/6/2005	1.76

7/15/2005	112.32	7/7/2005	1.74
7/18/2005	111.62	7/8/2005	1.74
7/19/2005	112.95	7/11/2005	1.76
7/20/2005	113.42	7/12/2005	1.78
7/21/2005	110.47	7/13/2005	1.76
7/22/2005	110.98	7/14/2005	1.76
7/25/2005	111.59	7/15/2005	1.75
7/26/2005	112.3	7/18/2005	1.75
7/27/2005	112.3	7/19/2005	1.74
7/28/2005	112.34	7/20/2005	1.73
7/29/2005	112.25	7/21/2005	1.75
8/1/2005	112.12	7/22/2005	1.74
8/2/2005	111.28	7/25/2005	1.75
8/3/2005	111.05	7/26/2005	1.74
8/4/2005	111.17	7/27/2005	1.74
8/5/2005	112.09	7/28/2005	1.75
8/8/2005	111.87	7/29/2005	1.76
8/9/2005	112.07	8/1/2005	1.77
8/10/2005	110.67	8/2/2005	1.77
8/11/2005	109.92	8/3/2005	1.78
8/12/2005	109.55	8/4/2005	1.78
8/15/2005	109.4	8/5/2005	1.77
8/16/2005	109.37	8/8/2005	1.79
8/17/2005	109.63	8/9/2005	1.78
8/18/2005	110.54	8/10/2005	1.79
8/19/2005	110.68	8/11/2005	1.81
8/22/2005	109.75	8/12/2005	1.81
8/23/2005	109.83	8/15/2005	1.81
8/24/2005	110.35	8/16/2005	1.81
8/25/2005	109.9	8/17/2005	1.81
8/26/2005	109.85	8/18/2005	1.79
8/29/2005	110.53	8/19/2005	1.79
8/30/2005	111.49	8/22/2005	1.8
8/31/2005	110.84	8/23/2005	1.8
9/1/2005	110.16	8/24/2005	1.8
9/2/2005	109.66	8/25/2005	1.8
9/6/2005	109.67	8/26/2005	1.81
9/7/2005	110.06	8/29/2005	1.8
9/8/2005	110.49	8/30/2005	1.78
9/9/2005	109.69	8/31/2005	1.8
9/12/2005	109.91	9/1/2005	1.83
9/13/2005	110.85	9/2/2005	1.84
9/14/2005	110.27	9/6/2005	1.84
9/15/2005	110.48	9/7/2005	1.84

9/16/2005	111.38	9/8/2005	1.84
9/19/2005	111.3	9/9/2005	1.84
9/20/2005	111.54	9/12/2005	1.82
9/21/2005	111.33	9/13/2005	1.82
9/22/2005	111.63	9/14/2005	1.82
9/23/2005	112.17	9/15/2005	1.81
9/26/2005	112.41	9/16/2005	1.8
9/27/2005	113.32	9/19/2005	1.8
9/28/2005	113.27	9/20/2005	1.8
9/29/2005	113.14	9/21/2005	1.81
9/30/2005	113.29	9/22/2005	1.79
10/3/2005	114.17	9/23/2005	1.78
10/4/2005	114.33	9/26/2005	1.77
10/5/2005	113.72	9/27/2005	1.77
10/6/2005	113.54	9/28/2005	1.76
10/7/2005	113.82	9/29/2005	1.76
10/11/2005	114.21	9/30/2005	1.77
10/12/2005	114.36	10/3/2005	1.76
10/13/2005	114.97	10/4/2005	1.76
10/14/2005	114.03	10/5/2005	1.77
10/17/2005	114.86	10/6/2005	1.77
10/18/2005	115.71	10/7/2005	1.76
10/19/2005	115.47	10/11/2005	1.75
10/20/2005	115.48	10/12/2005	1.75
10/21/2005	115.93	10/13/2005	1.75
10/24/2005	115.18	10/14/2005	1.77
10/25/2005	114.78	10/17/2005	1.76
10/26/2005	115.81	10/18/2005	1.75
10/27/2005	115.14	10/19/2005	1.76
10/28/2005	115.52	10/20/2005	1.77
10/31/2005	116.36	10/21/2005	1.77
11/1/2005	116.63	10/24/2005	1.77
11/2/2005	116.76	10/25/2005	1.79
11/3/2005	117.21	10/26/2005	1.78
11/4/2005	118.2	10/27/2005	1.78
11/7/2005	117.57	10/28/2005	1.78
11/8/2005	117.1	10/31/2005	1.77
11/9/2005	117.51	11/1/2005	1.76
11/10/2005	118.05	11/2/2005	1.78
11/14/2005	118.88	11/3/2005	1.77
11/15/2005	118.93	11/4/2005	1.75
11/16/2005	119.17	11/7/2005	1.74
11/17/2005	118.81	11/8/2005	1.74
11/18/2005	119.21	11/9/2005	1.74

11/21/2005	119.03	11/10/2005	1.75
11/22/2005	119.22	11/14/2005	1.73
11/23/2005	118.76	11/15/2005	1.74
11/25/2005	119.65	11/16/2005	1.72
11/28/2005	119.25	11/17/2005	1.72
11/29/2005	119.48	11/18/2005	1.71
11/30/2005	119.66	11/21/2005	1.72
12/1/2005	120.62	11/22/2005	1.71
12/2/2005	120.77	11/23/2005	1.72
12/5/2005	120.83	11/25/2005	1.72
12/6/2005	120.82	11/28/2005	1.72
12/7/2005	120.93	11/29/2005	1.72
12/8/2005	120.27	11/30/2005	1.73
12/9/2005	120.54	12/1/2005	1.73
12/12/2005	119.9	12/2/2005	1.73
12/13/2005	120.11	12/5/2005	1.74
12/14/2005	116.81	12/6/2005	1.74
12/15/2005	116.55	12/7/2005	1.74
12/16/2005	115.78	12/8/2005	1.75
12/19/2005	116.01	12/9/2005	1.76
12/20/2005	117.01	12/12/2005	1.77
12/21/2005	117.4	12/13/2005	1.77
12/22/2005	116.55	12/14/2005	1.77
12/23/2005	116.38	12/15/2005	1.76
12/27/2005	117.07	12/16/2005	1.77
12/28/2005	117.62	12/19/2005	1.76
12/29/2005	117.86	12/20/2005	1.75
12/30/2005	117.88	12/21/2005	1.74
1/3/2006	116.34	12/22/2005	1.74
1/4/2006	116.31	12/23/2005	1.73
1/5/2006	115.96	12/27/2005	1.73
1/6/2006	114.45	12/28/2005	1.72
1/9/2006	114.66	12/29/2005	1.73
1/10/2006	114.64	12/30/2005	1.72
1/11/2006	113.96	1/3/2006	1.74
1/12/2006	114.31	1/4/2006	1.76
1/13/2006	114.43	1/5/2006	1.76
1/17/2006	115.83	1/6/2006	1.77
1/18/2006	115.35	1/9/2006	1.76
1/19/2006	115.07	1/10/2006	1.76
1/20/2006	115.42	1/11/2006	1.76
1/23/2006	114.67	1/12/2006	1.76
1/24/2006	114.54	1/13/2006	1.77
1/25/2006	115.73	1/17/2006	1.76

1/26/2006	116.27	1/18/2006	1.76
1/27/2006	117.16	1/19/2006	1.76
1/30/2006	117.55	1/20/2006	1.77
1/31/2006	116.88	1/23/2006	1.78
2/1/2006	117.85	1/24/2006	1.79
2/2/2006	118.26	1/25/2006	1.79
2/3/2006	118.95	1/26/2006	1.78
2/6/2006	118.94	1/27/2006	1.77
2/7/2006	118.01	1/30/2006	1.77
2/8/2006	118.69	1/31/2006	1.78
2/9/2006	118.66	2/1/2006	1.78
2/10/2006	117.64	2/2/2006	1.78
2/13/2006	117.63	2/3/2006	1.76
2/14/2006	117.43	2/6/2006	1.75
2/15/2006	117.93	2/7/2006	1.74
2/16/2006	117.91	2/8/2006	1.74
2/17/2006	118.43	2/9/2006	1.74
2/21/2006	118.85	2/10/2006	1.75
2/22/2006	118.51	2/13/2006	1.74
2/23/2006	117	2/14/2006	1.73
2/24/2006	116.87	2/15/2006	1.74
2/27/2006	115.97	2/16/2006	1.74
2/28/2006	115.82	2/17/2006	1.74
3/1/2006	116.18	2/21/2006	1.74
3/2/2006	116.07	2/22/2006	1.74
3/3/2006	116.46	2/23/2006	1.75
3/6/2006	117.46	2/24/2006	1.74
3/7/2006	117.76	2/27/2006	1.74
3/8/2006	117.9	2/28/2006	1.75
3/9/2006	117.96	3/1/2006	1.75
3/10/2006	119.07	3/2/2006	1.75
3/13/2006	119.01	3/3/2006	1.75
3/14/2006	117.36	3/6/2006	1.75
3/15/2006	117.3	3/7/2006	1.74
3/16/2006	117.13	3/8/2006	1.74
3/17/2006	115.89	3/9/2006	1.74
3/20/2006	116.25	3/10/2006	1.73
3/21/2006	117.23	3/13/2006	1.73
3/22/2006	116.72	3/14/2006	1.75
3/23/2006	117.6	3/15/2006	1.75
3/24/2006	117.5	3/16/2006	1.76
3/27/2006	116.62	3/17/2006	1.76
3/28/2006	117.23	3/20/2006	1.76
3/29/2006	117.8	3/21/2006	1.75

3/30/2006	117.41	3/22/2006	1.75
3/31/2006	117.48	3/23/2006	1.74
4/3/2006	117.82	3/24/2006	1.74
4/4/2006	117.44	3/27/2006	1.75
4/5/2006	117.59	3/28/2006	1.75
4/6/2006	117.72	3/29/2006	1.74
4/7/2006	118.31	3/30/2006	1.74
4/10/2006	118.66	3/31/2006	1.74
4/11/2006	118.61	4/3/2006	1.74
4/12/2006	118.47	4/4/2006	1.76
4/13/2006	118.42	4/5/2006	1.75
4/14/2006	118.65	4/6/2006	1.75
4/17/2006	117.68	4/7/2006	1.74
4/18/2006	117.75	4/10/2006	1.74
4/19/2006	117.58	4/11/2006	1.75
4/20/2006	117.49	4/12/2006	1.75
4/21/2006	116.91	4/13/2006	1.75
4/24/2006	114.93	4/14/2006	1.75
4/25/2006	114.83	4/17/2006	1.77
4/26/2006	114.72	4/18/2006	1.78
4/27/2006	114.02	4/19/2006	1.79
4/28/2006	113.79	4/20/2006	1.78
5/1/2006	113.06	4/21/2006	1.78
5/2/2006	113.26	4/24/2006	1.78
5/3/2006	113.44	4/25/2006	1.79
5/4/2006	113.46	4/26/2006	1.79
5/5/2006	112.45	4/27/2006	1.8
5/8/2006	111.55	4/28/2006	1.82
5/9/2006	111.31	5/1/2006	1.83
5/10/2006	110.55	5/2/2006	1.84
5/11/2006	110.26	5/3/2006	1.84
5/12/2006	110.49	5/4/2006	1.85
5/15/2006	110.21	5/5/2006	1.86
5/16/2006	110.07	5/8/2006	1.86
5/17/2006	110.6	5/9/2006	1.86
5/18/2006	110.89	5/10/2006	1.86
5/19/2006	111.76	5/11/2006	1.88
5/22/2006	111.62	5/12/2006	1.89
5/23/2006	111.35	5/15/2006	1.88
5/24/2006	112.8	5/16/2006	1.88
5/25/2006	111.92	5/17/2006	1.88
5/26/2006	112.58	5/18/2006	1.89
5/30/2006	112.18	5/19/2006	1.88
5/31/2006	112.26	5/22/2006	1.89

6/1/2006	112.43	5/23/2006	1.88
6/2/2006	111.66	5/24/2006	1.87
6/5/2006	111.7	5/25/2006	1.87
6/6/2006	113.26	5/26/2006	1.86
6/7/2006	113.35	5/30/2006	1.88
6/8/2006	114.22	5/31/2006	1.87
6/9/2006	113.89	6/1/2006	1.87
6/12/2006	114.17	6/2/2006	1.88
6/13/2006	115.06	6/5/2006	1.88
6/14/2006	114.85	6/6/2006	1.86
6/15/2006	115.06	6/7/2006	1.86
6/16/2006	115.12	6/8/2006	1.84
6/19/2006	115.26	6/9/2006	1.84
6/20/2006	115.02	6/12/2006	1.84
6/21/2006	114.76	6/13/2006	1.84
6/22/2006	115.94	6/14/2006	1.85
6/23/2006	116.26	6/15/2006	1.85
6/26/2006	116.38	6/16/2006	1.85
6/27/2006	116.26	6/19/2006	1.84
6/28/2006	116.42	6/20/2006	1.84
6/29/2006	116.17	6/21/2006	1.85
6/30/2006	114.51	6/22/2006	1.83
7/3/2006	114.92	6/23/2006	1.82
7/5/2006	115.65	6/26/2006	1.82
7/6/2006	115.18	6/27/2006	1.82
7/7/2006	113.98	6/28/2006	1.82
7/10/2006	113.97	6/29/2006	1.81
7/11/2006	114.15	6/30/2006	1.85
7/12/2006	115.41	7/3/2006	1.84
7/13/2006	115.45	7/5/2006	1.83
7/14/2006	116.33	7/6/2006	1.84
7/17/2006	117.08	7/7/2006	1.85
7/18/2006	117.44	7/10/2006	1.84
7/19/2006	117.08	7/11/2006	1.84
7/20/2006	116.83	7/12/2006	1.83
7/21/2006	116.34	7/13/2006	1.84
7/24/2006	116.65	7/14/2006	1.84
7/25/2006	117.3	7/17/2006	1.82
7/26/2006	116.85	7/18/2006	1.83
7/27/2006	115.55	7/19/2006	1.84
7/28/2006	114.74	7/20/2006	1.85
7/31/2006	114.44	7/21/2006	1.86
8/1/2006	114.96	7/24/2006	1.85
8/2/2006	114.54	7/25/2006	1.84

8/3/2006	115.27	7/26/2006	1.85
8/4/2006	114.21	7/27/2006	1.86
8/7/2006	114.85	7/28/2006	1.86
8/8/2006	115.01	7/31/2006	1.87
8/9/2006	115.14	8/1/2006	1.87
8/10/2006	115.59	8/2/2006	1.88
8/11/2006	116.18	8/3/2006	1.88
8/14/2006	116.53	8/4/2006	1.91
8/15/2006	115.96	8/7/2006	1.91
8/16/2006	115.71	8/8/2006	1.91
8/17/2006	115.44	8/9/2006	1.91
8/18/2006	115.79	8/10/2006	1.89
8/21/2006	115.86	8/11/2006	1.9
8/22/2006	116.61	8/14/2006	1.89
8/23/2006	116.43	8/15/2006	1.89
8/24/2006	116.38	8/16/2006	1.9
8/25/2006	117.31	8/17/2006	1.89
8/28/2006	117.15	8/18/2006	1.88
8/29/2006	116.92	8/21/2006	1.9
8/30/2006	117.07	8/22/2006	1.89
8/31/2006	117.35	8/23/2006	1.89
9/1/2006	117.21	8/24/2006	1.89
9/5/2006	116.04	8/25/2006	1.89
9/6/2006	116.73	8/28/2006	1.9
9/7/2006	116.3	8/29/2006	1.89
9/8/2006	116.89	8/30/2006	1.9
9/11/2006	117.57	8/31/2006	1.9
9/12/2006	117.82	9/1/2006	1.91
9/13/2006	117.47	9/5/2006	1.89
9/14/2006	117.47	9/6/2006	1.88
9/15/2006	117.72	9/7/2006	1.88
9/18/2006	118.02	9/8/2006	1.87
9/19/2006	117.6	9/11/2006	1.86
9/20/2006	117.29	9/12/2006	1.87
9/21/2006	116.76	9/13/2006	1.88
9/22/2006	116.45	9/14/2006	1.89
9/25/2006	116.43	9/15/2006	1.88
9/26/2006	117.16	9/18/2006	1.88
9/27/2006	117.53	9/19/2006	1.88
9/28/2006	117.84	9/20/2006	1.89
9/29/2006	117.99	9/21/2006	1.9
10/2/2006	117.66	9/22/2006	1.9
10/3/2006	117.84	9/25/2006	1.9
10/4/2006	118.02	9/26/2006	1.9

10/5/2006	117.69	9/27/2006	1.89
10/6/2006	118.89	9/28/2006	1.87
10/10/2006	119.68	9/29/2006	1.87
10/11/2006	119.49	10/2/2006	1.89
10/12/2006	119.53	10/3/2006	1.89
10/13/2006	119.81	10/4/2006	1.88
10/16/2006	119.25	10/5/2006	1.88
10/17/2006	118.63	10/6/2006	1.87
10/18/2006	119.09	10/10/2006	1.85
10/19/2006	118.35	10/11/2006	1.86
10/20/2006	118.73	10/12/2006	1.86
10/23/2006	119.32	10/13/2006	1.86
10/24/2006	119.25	10/16/2006	1.86
10/25/2006	119.13	10/17/2006	1.87
10/26/2006	118.62	10/18/2006	1.87
10/27/2006	117.61	10/19/2006	1.88
10/30/2006	117.38	10/20/2006	1.88
10/31/2006	116.82	10/23/2006	1.87
11/1/2006	117.01	10/24/2006	1.87
11/2/2006	117.12	10/25/2006	1.88
11/3/2006	118.06	10/26/2006	1.89
11/6/2006	118.4	10/27/2006	1.9
11/7/2006	117.44	10/30/2006	1.9
11/8/2006	117.74	10/31/2006	1.91
11/9/2006	117.92	11/1/2006	1.91
11/10/2006	117.47	11/2/2006	1.91
11/13/2006	118.14	11/3/2006	1.9
11/14/2006	117.72	11/6/2006	1.9
11/15/2006	118.06	11/7/2006	1.91
11/16/2006	118.12	11/8/2006	1.91
11/17/2006	117.73	11/9/2006	1.91
11/20/2006	118.16	11/10/2006	1.91
11/21/2006	118	11/13/2006	1.9
11/22/2006	116.61	11/14/2006	1.89
11/24/2006	115.93	11/15/2006	1.89
11/27/2006	116.12	11/16/2006	1.89
11/28/2006	116.14	11/17/2006	1.89
11/29/2006	116.29	11/20/2006	1.9
11/30/2006	115.55	11/21/2006	1.9
12/1/2006	115.33	11/22/2006	1.91
12/4/2006	115.37	11/24/2006	1.93
12/5/2006	114.98	11/27/2006	1.94
12/6/2006	115.07	11/28/2006	1.95
12/7/2006	115.13	11/29/2006	1.95

12/8/2006	116.23	11/30/2006	1.97
12/11/2006	117.02	12/1/2006	1.98
12/12/2006	117.15	12/4/2006	1.98
12/13/2006	117.43	12/5/2006	1.97
12/14/2006	117.61	12/6/2006	1.97
12/15/2006	117.84	12/7/2006	1.96
12/18/2006	118.14	12/8/2006	1.96
12/19/2006	117.93	12/11/2006	1.96
12/20/2006	118.39	12/12/2006	1.97
12/21/2006	118.26	12/13/2006	1.97
12/22/2006	118.9	12/14/2006	1.96
12/26/2006	118.93	12/15/2006	1.95
12/27/2006	118.76	12/18/2006	1.95
12/28/2006	118.95	12/19/2006	1.97
12/29/2006	119.02	12/20/2006	1.96
1/2/2007	118.83	12/21/2006	1.96
1/3/2007	119.58	12/22/2006	1.96
1/4/2007	119.28	12/26/2006	1.96
1/5/2007	118.77	12/27/2006	1.96
1/8/2007	118.49	12/28/2006	1.96
1/9/2007	119.45	12/29/2006	1.96
1/10/2007	119.52	1/2/2007	1.97
1/11/2007	120.49	1/3/2007	1.95
1/12/2007	120.36	1/4/2007	1.94
1/16/2007	120.64	1/5/2007	1.93
1/17/2007	120.54	1/8/2007	1.94
1/18/2007	121.32	1/9/2007	1.94
1/19/2007	121.22	1/10/2007	1.93
1/22/2007	121.56	1/11/2007	1.94
1/23/2007	121.54	1/12/2007	1.96
1/24/2007	120.77	1/16/2007	1.96
1/25/2007	120.97	1/17/2007	1.97
1/26/2007	121.53	1/18/2007	1.97
1/29/2007	121.81	1/19/2007	1.98
1/30/2007	121.7	1/22/2007	1.98
1/31/2007	121.02	1/23/2007	1.98
2/1/2007	120.67	1/24/2007	1.97
2/2/2007	121.02	1/25/2007	1.97
2/5/2007	120.34	1/26/2007	1.96
2/6/2007	120.35	1/29/2007	1.96
2/7/2007	120.65	1/30/2007	1.96
2/8/2007	121.19	1/31/2007	1.96
2/9/2007	121.59	2/1/2007	1.97
2/12/2007	121.77	2/2/2007	1.97

2/13/2007	121.24	2/5/2007	1.96
2/14/2007	120.8	2/6/2007	1.97
2/15/2007	119.49	2/7/2007	1.97
2/16/2007	119.23	2/8/2007	1.96
2/20/2007	120.1	2/9/2007	1.95
2/21/2007	120.99	2/12/2007	1.95
2/22/2007	121.3	2/13/2007	1.94
2/23/2007	121.1	2/14/2007	1.96
2/26/2007	120.76	2/15/2007	1.95
2/27/2007	118.67	2/16/2007	1.95
2/28/2007	118.33	2/20/2007	1.95
3/1/2007	117.53	2/21/2007	1.95
3/2/2007	116.82	2/22/2007	1.96
3/5/2007	116.01	2/23/2007	1.96
3/6/2007	116.5	2/26/2007	1.96
3/7/2007	116.41	2/27/2007	1.97
3/8/2007	117.35	2/28/2007	1.96
3/9/2007	118.15	3/1/2007	1.96
3/12/2007	117.51	3/2/2007	1.95
3/13/2007	116.96	3/5/2007	1.92
3/14/2007	116.33	3/6/2007	1.93
3/15/2007	117.26	3/7/2007	1.93
3/16/2007	116.77	3/8/2007	1.93
3/19/2007	117.58	3/9/2007	1.93
3/20/2007	117.32	3/12/2007	1.93
3/21/2007	117.83	3/13/2007	1.93
3/22/2007	117.79	3/14/2007	1.93
3/23/2007	117.82	3/15/2007	1.94
3/26/2007	117.84	3/16/2007	1.94
3/27/2007	117.8	3/19/2007	1.95
3/28/2007	116.83	3/20/2007	1.96
3/29/2007	117.75	3/21/2007	1.96
3/30/2007	117.56	3/22/2007	1.97
4/2/2007	117.69	3/23/2007	1.96
4/3/2007	118.83	3/26/2007	1.97
4/4/2007	118.72	3/27/2007	1.97
4/5/2007	118.66	3/28/2007	1.96
4/6/2007	119.33	3/29/2007	1.96
4/9/2007	119.28	3/30/2007	1.97
4/10/2007	119.07	4/2/2007	1.98
4/11/2007	119.36	4/3/2007	1.98
4/12/2007	118.99	4/4/2007	1.98
4/13/2007	119.27	4/5/2007	1.97
4/16/2007	119.84	4/6/2007	1.97

4/17/2007	118.96	4/9/2007	1.96
4/18/2007	118.27	4/10/2007	1.97
4/19/2007	118.36	4/11/2007	1.98
4/20/2007	118.81	4/12/2007	1.98
4/23/2007	118.47	4/13/2007	1.98
4/24/2007	118.52	4/16/2007	1.99
4/25/2007	118.62	4/17/2007	2.01
4/26/2007	119.5	4/18/2007	2
4/27/2007	119.59	4/19/2007	2
4/30/2007	119.44	4/20/2007	2
5/1/2007	119.77	4/23/2007	2
5/2/2007	120.05	4/24/2007	2
5/3/2007	120.33	4/25/2007	2
5/4/2007	120.16	4/26/2007	1.99
5/7/2007	119.96	4/27/2007	2
5/8/2007	119.89	4/30/2007	2
5/9/2007	119.8	5/1/2007	2
5/10/2007	120.37	5/2/2007	1.99
5/11/2007	120.19	5/3/2007	1.99
5/14/2007	120.37	5/4/2007	1.99
5/15/2007	120.22	5/7/2007	1.99
5/16/2007	120.74	5/8/2007	1.99
5/17/2007	121.3	5/9/2007	2
5/18/2007	121.09	5/10/2007	1.98
5/21/2007	121.57	5/11/2007	1.98
5/22/2007	121.47	5/14/2007	1.98
5/23/2007	121.52	5/15/2007	1.99
5/24/2007	121.46	5/16/2007	1.98
5/25/2007	121.72	5/17/2007	1.97
5/29/2007	121.79	5/18/2007	1.98
5/30/2007	121.48	5/21/2007	1.97
5/31/2007	121.76	5/22/2007	1.98
6/1/2007	122.1	5/23/2007	1.99
6/4/2007	121.72	5/24/2007	1.99
6/5/2007	121.49	5/25/2007	1.98
6/6/2007	121.08	5/29/2007	1.98
6/7/2007	121.34	5/30/2007	1.97
6/8/2007	121.62	5/31/2007	1.98
6/11/2007	121.78	6/1/2007	1.98
6/12/2007	121.76	6/4/2007	1.99
6/13/2007	122.37	6/5/2007	1.99
6/14/2007	122.97	6/6/2007	1.99
6/15/2007	123.55	6/7/2007	1.98
6/18/2007	123.67	6/8/2007	1.97

6/19/2007	123.39	6/11/2007	1.97
6/20/2007	123.6	6/12/2007	1.98
6/21/2007	123.68	6/13/2007	1.97
6/22/2007	124.09	6/14/2007	1.97
6/25/2007	123.84	6/15/2007	1.98
6/26/2007	123.49	6/18/2007	1.98
6/27/2007	122.52	6/19/2007	1.99
6/28/2007	123.01	6/20/2007	1.99
6/29/2007	123.39	6/21/2007	1.99
7/2/2007	122.32	6/22/2007	2
7/3/2007	122.4	6/25/2007	2
7/5/2007	122.82	6/26/2007	2
7/6/2007	123.27	6/27/2007	2
7/9/2007	123.34	6/28/2007	2
7/10/2007	122.19	6/29/2007	2.01
7/11/2007	122.13	7/2/2007	2.02
7/12/2007	122.5	7/3/2007	2.02
7/13/2007	121.99	7/5/2007	2.01
7/16/2007	121.9	7/6/2007	2.01
7/17/2007	122.36	7/9/2007	2.02
7/18/2007	121.83	7/10/2007	2.02
7/19/2007	122.06	7/11/2007	2.03
7/20/2007	121.15	7/12/2007	2.03
7/23/2007	121.31	7/13/2007	2.03
7/24/2007	120.57	7/16/2007	2.04
7/25/2007	120.33	7/17/2007	2.05
7/26/2007	119.14	7/18/2007	2.05
7/27/2007	118.56	7/19/2007	2.05
7/30/2007	118.41	7/20/2007	2.06
7/31/2007	119.13	7/23/2007	2.06
8/1/2007	118.71	7/24/2007	2.06
8/2/2007	119.35	7/25/2007	2.05
8/3/2007	118.43	7/26/2007	2.05
8/6/2007	118.04	7/27/2007	2.03
8/7/2007	118.48	7/30/2007	2.02
8/8/2007	119.76	7/31/2007	2.04
8/9/2007	118.69	8/1/2007	2.03
8/10/2007	118	8/2/2007	2.03
8/13/2007	118.47	8/3/2007	2.04
8/14/2007	118.21	8/6/2007	2.03
8/15/2007	117.19	8/7/2007	2.02
8/16/2007	114.03	8/8/2007	2.04
8/17/2007	113.81	8/9/2007	2.03
8/20/2007	114.49	8/10/2007	2.02

8/21/2007	114.42	8/13/2007	2.01
8/22/2007	114.95	8/14/2007	2
8/23/2007	115.81	8/15/2007	1.99
8/24/2007	116.12	8/16/2007	1.98
8/27/2007	116.05	8/17/2007	1.98
8/28/2007	114.7	8/20/2007	1.98
8/29/2007	115.52	8/21/2007	1.98
8/30/2007	115.81	8/22/2007	1.99
8/31/2007	115.83	8/23/2007	2
9/3/2007	115.83	8/24/2007	2.01
9/4/2007	116.21	8/27/2007	2.01
9/5/2007	115.15	8/28/2007	2.01
9/6/2007	115.33	8/29/2007	2.02
9/7/2007	113.57	8/30/2007	2.02
9/10/2007	113.43	8/31/2007	2.02
9/11/2007	113.97	9/3/2007	2.02
9/12/2007	114.24	9/4/2007	2.01
9/13/2007	115.37	9/5/2007	2.02
9/14/2007	115.31	9/6/2007	2.02
9/17/2007	114.93	9/7/2007	2.03
9/18/2007	115.75	9/10/2007	2.03
9/19/2007	116.21	9/11/2007	2.03
9/20/2007	114.18	9/12/2007	2.03
9/21/2007	115.6	9/13/2007	2.03
9/24/2007	114.92	9/14/2007	2.01
9/25/2007	114.48	9/17/2007	1.99
9/26/2007	115.66	9/18/2007	2
9/27/2007	115.76	9/19/2007	2
9/28/2007	114.97	9/20/2007	2.01
10/1/2007	115.91	9/21/2007	2.02
10/2/2007	115.83	9/24/2007	2.02
10/3/2007	116.74	9/25/2007	2.02
10/4/2007	116.59	9/26/2007	2.02
10/5/2007	116.83	9/27/2007	2.02
10/8/2007	116.83	9/28/2007	2.04
10/9/2007	116.98	10/1/2007	2.04
10/10/2007	117.17	10/2/2007	2.04
10/11/2007	117.71	10/3/2007	2.04
10/12/2007	117.5	10/4/2007	2.04
10/15/2007	117.37	10/5/2007	2.04
10/16/2007	116.61	10/8/2007	2.04
10/17/2007	116.62	10/9/2007	2.03
10/18/2007	115.64	10/10/2007	2.04
10/19/2007	115.15	10/11/2007	2.03

10/22/2007	114.07	10/12/2007	2.03
10/23/2007	114.65	10/15/2007	2.04
10/24/2007	113.94	10/16/2007	2.03
10/25/2007	114.09	10/17/2007	2.04
10/26/2007	114.01	10/18/2007	2.05
10/29/2007	114.69	10/19/2007	2.05
10/30/2007	114.72	10/22/2007	2.03
10/31/2007	115.27	10/23/2007	2.05
11/1/2007	114.87	10/24/2007	2.05
11/2/2007	114.74	10/25/2007	2.05
11/5/2007	114.54	10/26/2007	2.05
11/6/2007	114.51	10/29/2007	2.06
11/7/2007	113.29	10/30/2007	2.07
11/8/2007	112.66	10/31/2007	2.08
11/9/2007	110.9	11/1/2007	2.08
11/13/2007	110.31	11/2/2007	2.08
11/14/2007	111.38	11/5/2007	2.08
11/15/2007	110.78	11/6/2007	2.09
11/16/2007	111.05	11/7/2007	2.1
11/19/2007	110.05	11/8/2007	2.11
11/20/2007	110.05	11/9/2007	2.09
11/21/2007	108.54	11/13/2007	2.07
11/22/2007	108.54	11/14/2007	2.06
11/23/2007	108.17	11/15/2007	2.05
11/26/2007	108.17	11/16/2007	2.05
11/27/2007	108.64	11/19/2007	2.05
11/28/2007	110.38	11/20/2007	2.07
11/29/2007	109.94	11/21/2007	2.06
11/30/2007	111.02	11/22/2007	2.06
12/3/2007	110.44	11/23/2007	2.06
12/4/2007	109.68	11/26/2007	2.07
12/5/2007	110.85	11/27/2007	2.07
12/6/2007	111.05	11/28/2007	2.07
12/7/2007	111.72	11/29/2007	2.06
12/10/2007	111.6	11/30/2007	2.06
12/11/2007	111.77	12/3/2007	2.07
12/12/2007	112.36	12/4/2007	2.06
12/13/2007	112.26	12/5/2007	2.03
12/14/2007	113.35	12/6/2007	2.03
12/17/2007	113.2	12/7/2007	2.03
12/18/2007	113.17	12/10/2007	2.05
12/19/2007	113.44	12/11/2007	2.04
12/20/2007	112.97	12/12/2007	2.05
12/21/2007	113.95	12/13/2007	2.04

12/24/2007	114.45	12/14/2007	2.02
12/26/2007	114.08	12/17/2007	2.02
12/27/2007	114	12/18/2007	2.01
12/28/2007	112.93	12/19/2007	1.99
12/31/2007	111.71	12/20/2007	1.98
1/2/2008	109.7	12/21/2007	1.98
1/3/2008	109.58	12/24/2007	1.98
1/4/2008	108.38	12/26/2007	1.98
1/7/2008	109.1	12/27/2007	1.99
1/8/2008	109.29	12/28/2007	1.99
1/9/2008	109.4	12/31/2007	1.98
1/10/2008	109.38	1/2/2008	1.98
1/11/2008	109.11	1/3/2008	1.97
1/14/2008	108.18	1/4/2008	1.98
1/15/2008	107.07	1/7/2008	1.97
1/16/2008	107.27	1/8/2008	1.97
1/17/2008	107.01	1/9/2008	1.96
1/18/2008	106.82	1/10/2008	1.96
1/22/2008	106.76	1/11/2008	1.96
1/23/2008	105.42	1/14/2008	1.96
1/24/2008	106.68	1/15/2008	1.97
1/25/2008	107.31	1/16/2008	1.96
1/28/2008	106.65	1/17/2008	1.97
1/29/2008	107.08	1/18/2008	1.95
1/30/2008	107.25	1/22/2008	1.96
1/31/2008	106.74	1/23/2008	1.95
2/1/2008	106.3	1/24/2008	1.97
2/4/2008	106.73	1/25/2008	1.98
2/5/2008	106.94	1/28/2008	1.99
2/6/2008	106.75	1/29/2008	1.99
2/7/2008	106.82	1/30/2008	1.99
2/8/2008	107.34	1/31/2008	1.99
2/11/2008	106.64	2/1/2008	1.97
2/12/2008	107.42	2/4/2008	1.98
2/13/2008	108.15	2/5/2008	1.96
2/14/2008	107.97	2/6/2008	1.96
2/15/2008	107.67	2/7/2008	1.94
2/19/2008	107.5	2/8/2008	1.95
2/20/2008	107.97	2/11/2008	1.95
2/21/2008	107.6	2/12/2008	1.96
2/22/2008	106.98	2/13/2008	1.96
2/25/2008	107.88	2/14/2008	1.97
2/26/2008	107.73	2/15/2008	1.96
2/27/2008	106.38	2/19/2008	1.95

2/28/2008	105.64	2/20/2008	1.94
2/29/2008	104.19	2/21/2008	1.96
3/3/2008	103.57	2/22/2008	1.97
3/4/2008	102.67	2/25/2008	1.97
3/5/2008	103.99	2/26/2008	1.97
3/6/2008	103.1	2/27/2008	1.99
3/7/2008	102.69	2/28/2008	1.99
3/10/2008	101.8	2/29/2008	1.99
3/11/2008	102.87	3/3/2008	1.99
3/12/2008	102.38	3/4/2008	1.99
3/13/2008	100.58	3/5/2008	1.99
3/14/2008	100.2	3/6/2008	2.01
3/17/2008	96.88	3/7/2008	2.01
3/18/2008	98.23	3/10/2008	2.02
3/19/2008	99.34	3/11/2008	2
3/20/2008	98.79	3/12/2008	2.02
3/21/2008	99.4	3/13/2008	2.03
3/24/2008	100.77	3/14/2008	2.03
3/25/2008	100.07	3/17/2008	2
3/26/2008	99.12	3/18/2008	2.02
3/27/2008	99.87	3/19/2008	1.99
3/28/2008	99.71	3/20/2008	1.98
3/31/2008	99.85	3/21/2008	1.98
4/1/2008	101.77	3/24/2008	1.99
4/2/2008	102.77	3/25/2008	2
4/3/2008	102.21	3/26/2008	2
4/4/2008	101.75	3/27/2008	2.01
4/7/2008	102.62	3/28/2008	1.99
4/8/2008	102.55	3/31/2008	1.99
4/9/2008	101.83	4/1/2008	1.98
4/10/2008	101.71	4/2/2008	1.98
4/11/2008	101.09	4/3/2008	2
4/14/2008	100.87	4/4/2008	1.99
4/15/2008	101.33	4/7/2008	1.99
4/16/2008	101.4	4/8/2008	1.97
4/17/2008	102.22	4/9/2008	1.97
4/18/2008	104.56	4/10/2008	1.97
4/21/2008	103.38	4/11/2008	1.97
4/22/2008	102.7	4/14/2008	1.98
4/23/2008	103.55	4/15/2008	1.96
4/24/2008	104.2	4/16/2008	1.98
4/25/2008	104.17	4/17/2008	1.99
4/28/2008	104.3	4/18/2008	2
4/29/2008	103.4	4/21/2008	1.98

4/30/2008	104.53	4/22/2008	2
5/1/2008	104.04	4/23/2008	1.98
5/2/2008	105.33	4/24/2008	1.97
5/5/2008	105.12	4/25/2008	1.98
5/6/2008	104.54	4/28/2008	1.99
5/7/2008	105.28	4/29/2008	1.97
5/8/2008	103.87	4/30/2008	1.98
5/9/2008	103.01	5/1/2008	1.97
5/12/2008	103.83	5/2/2008	1.98
5/13/2008	104.41	5/5/2008	1.97
5/14/2008	105.2	5/6/2008	1.97
5/15/2008	104.61	5/7/2008	1.95
5/16/2008	103.86	5/8/2008	1.95
5/19/2008	104.55	5/9/2008	1.95
5/20/2008	103.66	5/12/2008	1.96
5/21/2008	103.34	5/13/2008	1.95
5/22/2008	104.03	5/14/2008	1.95
5/23/2008	103.22	5/15/2008	1.95
5/27/2008	103.98	5/16/2008	1.96
5/28/2008	104.69	5/19/2008	1.95
5/29/2008	105.52	5/20/2008	1.97
5/30/2008	105.46	5/21/2008	1.97
6/2/2008	104.41	5/22/2008	1.98
6/3/2008	105.29	5/23/2008	1.98
6/4/2008	104.99	5/27/2008	1.98
6/5/2008	106	5/28/2008	1.98
6/6/2008	105.33	5/29/2008	1.98
6/9/2008	106.06	5/30/2008	1.98
6/10/2008	107.19	6/2/2008	1.97
6/11/2008	106.77	6/3/2008	1.97
6/12/2008	107.94	6/4/2008	1.95
6/13/2008	107.92	6/5/2008	1.96
6/16/2008	108.19	6/6/2008	1.97
6/17/2008	108.03	6/9/2008	1.98
6/18/2008	108.05	6/10/2008	1.95
6/19/2008	107.95	6/11/2008	1.96
6/20/2008	107.42	6/12/2008	1.95
6/23/2008	107.89	6/13/2008	1.95
6/24/2008	107.76	6/16/2008	1.96
6/25/2008	108.29	6/17/2008	1.95
6/26/2008	107.29	6/18/2008	1.96
6/27/2008	106.28	6/19/2008	1.97
6/30/2008	106.17	6/20/2008	1.97
7/1/2008	105.73	6/23/2008	1.96

7/2/2008	105.87	6/24/2008	1.97
7/3/2008	106.79	6/25/2008	1.97
7/7/2008	107.55	6/26/2008	1.99
7/8/2008	107.35	6/27/2008	1.99
7/9/2008	107.12	6/30/2008	1.99
7/10/2008	107.03	7/1/2008	1.99
7/11/2008	106.14	7/2/2008	1.99
7/14/2008	106.18	7/3/2008	1.98
7/15/2008	104.78	7/7/2008	1.97
7/16/2008	104.64	7/8/2008	1.97
7/17/2008	105.82	7/9/2008	1.98
7/18/2008	106.75	7/10/2008	1.98
7/21/2008	106.74	7/11/2008	1.99
7/22/2008	107.11	7/14/2008	1.99
7/23/2008	107.68	7/15/2008	2
7/24/2008	107.62	7/16/2008	2
7/25/2008	107.89	7/17/2008	2
7/28/2008	107.49	7/18/2008	2
7/29/2008	108.19	7/21/2008	2
7/30/2008	108.17	7/22/2008	1.99
7/31/2008	108.1	7/23/2008	2
8/1/2008	107.59	7/24/2008	1.98
8/4/2008	108.23	7/25/2008	1.99
8/5/2008	108.2	7/28/2008	1.99
8/6/2008	109.39	7/29/2008	1.98
8/7/2008	109.44	7/30/2008	1.98
8/8/2008	110.09	7/31/2008	1.98
8/11/2008	110.08	8/1/2008	1.97
8/12/2008	109.78	8/4/2008	1.96
8/13/2008	108.71	8/5/2008	1.95
8/14/2008	109.75	8/6/2008	1.95
8/15/2008	110.48	8/7/2008	1.94
8/18/2008	110.07	8/8/2008	1.92
8/19/2008	109.68	8/11/2008	1.91
8/20/2008	109.98	8/12/2008	1.9
8/21/2008	108.35	8/13/2008	1.87
8/22/2008	109.88	8/14/2008	1.87
8/25/2008	109.11	8/15/2008	1.87
8/26/2008	109.83	8/18/2008	1.87
8/27/2008	109.72	8/19/2008	1.87
8/28/2008	109.56	8/20/2008	1.86
8/29/2008	108.69	8/21/2008	1.88
9/2/2008	108.85	8/22/2008	1.85
9/3/2008	108.18	8/25/2008	1.86

9/4/2008	107.76	8/26/2008	1.84
9/5/2008	106.96	8/27/2008	1.83
9/8/2008	107.91	8/28/2008	1.83
9/9/2008	107.1	8/29/2008	1.82
9/10/2008	107.86	9/2/2008	1.79
9/11/2008	106.66	9/3/2008	1.78
9/12/2008	107.51	9/4/2008	1.77
9/15/2008	105.67	9/5/2008	1.77
9/16/2008	105.11	9/8/2008	1.75
9/17/2008	104.71	9/9/2008	1.77
9/18/2008	104.85	9/10/2008	1.75
9/19/2008	107.18	9/11/2008	1.75
9/22/2008	106.35	9/12/2008	1.79
9/23/2008	105.8	9/15/2008	1.79
9/24/2008	106.03	9/16/2008	1.78
9/25/2008	106.48	9/17/2008	1.79
9/26/2008	106.06	9/18/2008	1.82
9/29/2008	105.1	9/19/2008	1.83
9/30/2008	105.94	9/22/2008	1.85
10/1/2008	106.06	9/23/2008	1.86
10/2/2008	105.3	9/24/2008	1.85
10/3/2008	105.76	9/25/2008	1.84
10/6/2008	101.26	9/26/2008	1.84
10/7/2008	102.3	9/29/2008	1.8
10/8/2008	99.73	9/30/2008	1.78
10/9/2008	100.67	10/1/2008	1.78
10/10/2008	99.44	10/2/2008	1.77
10/14/2008	102.17	10/3/2008	1.77
10/15/2008	101.47	10/6/2008	1.74
10/16/2008	100.46	10/7/2008	1.76
10/17/2008	101.4	10/8/2008	1.73
10/20/2008	101.74	10/9/2008	1.72
10/21/2008	100.43	10/10/2008	1.7
10/22/2008	98.63	10/14/2008	1.75
10/23/2008	97.6	10/15/2008	1.74
10/24/2008	92.64	10/16/2008	1.72
10/27/2008	93.28	10/17/2008	1.73
10/28/2008	95.68	10/20/2008	1.71
10/29/2008	97.48	10/21/2008	1.68
10/30/2008	97.47	10/22/2008	1.62
10/31/2008	98.28	10/23/2008	1.62
11/3/2008	98.95	10/24/2008	1.56
11/4/2008	100.48	10/27/2008	1.55
11/5/2008	98.95	10/28/2008	1.56

11/6/2008	98.04	10/29/2008	1.63
11/7/2008	98.15	10/30/2008	1.63
11/10/2008	97.96	10/31/2008	1.62
11/12/2008	95.54	11/3/2008	1.59
11/13/2008	95.95	11/4/2008	1.61
11/14/2008	96.66	11/5/2008	1.62
11/17/2008	97.03	11/6/2008	1.58
11/18/2008	97.38	11/7/2008	1.58
11/19/2008	96.75	11/10/2008	1.56
11/20/2008	94.98	11/12/2008	1.5
11/21/2008	95.42	11/13/2008	1.48
11/24/2008	96.69	11/14/2008	1.49
11/25/2008	95.53	11/17/2008	1.5
11/26/2008	95.46	11/18/2008	1.5
11/28/2008	95.46	11/19/2008	1.51
12/1/2008	93.71	11/20/2008	1.48
12/2/2008	93.64	11/21/2008	1.48
12/3/2008	93.25	11/24/2008	1.52
12/4/2008	92.78	11/25/2008	1.53
12/5/2008	92.18	11/26/2008	1.52
12/8/2008	92.77	11/28/2008	1.53
12/9/2008	92.44	12/1/2008	1.48
12/10/2008	92.94	12/2/2008	1.49
12/11/2008	91.96	12/3/2008	1.48
12/12/2008	91.26	12/4/2008	1.48
12/15/2008	90.68	12/5/2008	1.46
12/16/2008	89.98	12/8/2008	1.48
12/17/2008	87.84	12/9/2008	1.48
12/18/2008	89.81	12/10/2008	1.48
12/19/2008	89.48	12/11/2008	1.5
12/22/2008	90.07	12/12/2008	1.49
12/23/2008	90.57	12/15/2008	1.53
12/24/2008	90.68	12/16/2008	1.53
12/26/2008	90.65	12/17/2008	1.55
12/29/2008	90.2	12/18/2008	1.51
12/30/2008	90.37	12/19/2008	1.49
12/31/2008	90.79	12/22/2008	1.48
1/2/2009	91.12	12/23/2008	1.48
1/5/2009	93.2	12/24/2008	1.47
1/6/2009	94.2	12/26/2008	1.47
1/7/2009	92.7	12/29/2008	1.46
1/8/2009	91.15	12/30/2008	1.44
1/9/2009	90.25	12/31/2008	1.46
1/12/2009	88.92	1/2/2009	1.45

1/13/2009	89.65	1/5/2009	1.46
1/14/2009	89.28	1/6/2009	1.48
1/15/2009	89.59	1/7/2009	1.53
1/16/2009	90.29	1/8/2009	1.52
1/20/2009	90.19	1/9/2009	1.52
1/21/2009	87.8	1/12/2009	1.48
1/22/2009	88.64	1/13/2009	1.45
1/23/2009	88.72	1/14/2009	1.46
1/26/2009	89.25	1/15/2009	1.46
1/27/2009	88.99	1/16/2009	1.47
1/28/2009	88.87	1/20/2009	1.4
1/29/2009	89.77	1/21/2009	1.37
1/30/2009	89.83	1/22/2009	1.38
2/2/2009	89.86	1/23/2009	1.37
2/3/2009	89.09	1/26/2009	1.4
2/4/2009	89.53	1/27/2009	1.41
2/5/2009	91.01	1/28/2009	1.43
2/6/2009	91.95	1/29/2009	1.43
2/9/2009	91.47	1/30/2009	1.44
2/10/2009	90.65	2/2/2009	1.42
2/11/2009	90.66	2/3/2009	1.44
2/12/2009	90.55	2/4/2009	1.45
2/13/2009	91.84	2/5/2009	1.46
2/17/2009	92.17	2/6/2009	1.48
2/18/2009	93.81	2/9/2009	1.49
2/19/2009	94.09	2/10/2009	1.46
2/20/2009	93.87	2/11/2009	1.44
2/23/2009	94.63	2/12/2009	1.42
2/24/2009	96.6	2/13/2009	1.44
2/25/2009	97.33	2/17/2009	1.42
2/26/2009	98.55	2/18/2009	1.42
2/27/2009	97.74	2/19/2009	1.43
3/2/2009	97.17	2/20/2009	1.43
3/3/2009	98.16	2/23/2009	1.46
3/4/2009	99.34	2/24/2009	1.44
3/5/2009	98.32	2/25/2009	1.43
3/6/2009	97.88	2/26/2009	1.43
3/9/2009	98.87	2/27/2009	1.43
3/10/2009	98.39	3/2/2009	1.4
3/11/2009	97.74	3/3/2009	1.4
3/12/2009	97.86	3/4/2009	1.41
3/13/2009	98.04	3/5/2009	1.41
3/16/2009	98.17	3/6/2009	1.41
3/17/2009	98.85	3/9/2009	1.38

3/18/2009	98.08	3/10/2009	1.38
3/19/2009	93.85	3/11/2009	1.38
3/20/2009	96.18	3/12/2009	1.38
3/23/2009	97.3	3/13/2009	1.4
3/24/2009	97.86	3/16/2009	1.41
3/25/2009	97.7	3/17/2009	1.4
3/26/2009	98.47	3/18/2009	1.4
3/27/2009	97.99	3/19/2009	1.46
3/30/2009	97.44	3/20/2009	1.44
3/31/2009	99.15	3/23/2009	1.45
4/1/2009	98.93	3/24/2009	1.47
4/2/2009	99.48	3/25/2009	1.46
4/3/2009	99.94	3/26/2009	1.45
4/6/2009	100.65	3/27/2009	1.43
4/7/2009	100.71	3/30/2009	1.41
4/8/2009	99.95	3/31/2009	1.43
4/9/2009	100.43	4/1/2009	1.44
4/10/2009	100.3	4/2/2009	1.47
4/13/2009	100.12	4/3/2009	1.48
4/14/2009	99.08	4/6/2009	1.47
4/15/2009	99.37	4/7/2009	1.47
4/16/2009	99.29	4/8/2009	1.47
4/17/2009	99.21	4/9/2009	1.46
4/20/2009	98.29	4/10/2009	1.46
4/21/2009	98.6	4/13/2009	1.48
4/22/2009	98.14	4/14/2009	1.49
4/23/2009	97.88	4/15/2009	1.5
4/24/2009	97.08	4/16/2009	1.49
4/27/2009	96.57	4/17/2009	1.48
4/28/2009	96.49	4/20/2009	1.45
4/29/2009	96.97	4/21/2009	1.47
4/30/2009	98.76	4/22/2009	1.45
5/1/2009	99.24	4/23/2009	1.46
5/4/2009	99.12	4/24/2009	1.47
5/5/2009	98.76	4/27/2009	1.47
5/6/2009	98.6	4/28/2009	1.46
5/7/2009	99	4/29/2009	1.48
5/8/2009	99.01	4/30/2009	1.48
5/11/2009	97.45	5/1/2009	1.49
5/12/2009	96.59	5/4/2009	1.5
5/13/2009	95.75	5/5/2009	1.51
5/14/2009	95.62	5/6/2009	1.51
5/15/2009	94.89	5/7/2009	1.5
5/18/2009	96.05	5/8/2009	1.51

5/19/2009	96.1	5/11/2009	1.51
5/20/2009	95.16	5/12/2009	1.52
5/21/2009	94.97	5/13/2009	1.52
5/22/2009	94.45	5/14/2009	1.52
5/26/2009	94.81	5/15/2009	1.52
5/27/2009	95.01	5/18/2009	1.53
5/28/2009	96.76	5/19/2009	1.55
5/29/2009	95.55	5/20/2009	1.57
6/1/2009	96.53	5/21/2009	1.58
6/2/2009	95.72	5/22/2009	1.59
6/3/2009	95.72	5/26/2009	1.59
6/4/2009	96.37	5/27/2009	1.61
6/5/2009	98.18	5/28/2009	1.6
6/8/2009	98.56	5/29/2009	1.62
6/9/2009	97.6	6/1/2009	1.64
6/10/2009	98.13	6/2/2009	1.65
6/11/2009	97.83	6/3/2009	1.64
6/12/2009	98.17	6/4/2009	1.62
6/15/2009	98.03	6/5/2009	1.6
6/16/2009	96.26	6/8/2009	1.6
6/17/2009	95.65	6/9/2009	1.63
6/18/2009	96.36	6/10/2009	1.63
6/19/2009	96.15	6/11/2009	1.65
6/22/2009	95.9	6/12/2009	1.65
6/23/2009	95.32	6/15/2009	1.63
6/24/2009	95.38	6/16/2009	1.64
6/25/2009	96.21	6/17/2009	1.63
6/26/2009	95.19	6/18/2009	1.64
6/29/2009	95.84	6/19/2009	1.65
6/30/2009	96.42	6/22/2009	1.63
7/1/2009	96.41	6/23/2009	1.63
7/2/2009	95.9	6/24/2009	1.65
7/3/2009	95.95	6/25/2009	1.63
7/6/2009	95	6/26/2009	1.65
7/7/2009	95.11	6/29/2009	1.65
7/8/2009	92.9	6/30/2009	1.65
7/9/2009	92.79	7/1/2009	1.65
7/10/2009	92.33	7/2/2009	1.64
7/13/2009	92.74	7/3/2009	1.63
7/14/2009	93.03	7/6/2009	1.62
7/15/2009	94.09	7/7/2009	1.62
7/16/2009	93.59	7/8/2009	1.6
7/17/2009	94.08	7/9/2009	1.63
7/20/2009	94.52	7/10/2009	1.62

7/21/2009	93.36	7/13/2009	1.62
7/22/2009	93.77	7/14/2009	1.63
7/23/2009	94.75	7/15/2009	1.64
7/24/2009	94.86	7/16/2009	1.64
7/27/2009	95.32	7/17/2009	1.63
7/28/2009	94.6	7/20/2009	1.65
7/29/2009	95.13	7/21/2009	1.64
7/30/2009	95.67	7/22/2009	1.64
7/31/2009	94.54	7/23/2009	1.66
8/3/2009	95.23	7/24/2009	1.64
8/4/2009	95.41	7/27/2009	1.65
8/5/2009	94.98	7/28/2009	1.65
8/6/2009	95.56	7/29/2009	1.64
8/7/2009	97.65	7/30/2009	1.65
8/10/2009	97.23	7/31/2009	1.67
8/11/2009	95.94	8/3/2009	1.7
8/12/2009	96.16	8/4/2009	1.69
8/13/2009	95.46	8/5/2009	1.7
8/14/2009	94.64	8/6/2009	1.68
8/17/2009	94.33	8/7/2009	1.67
8/18/2009	94.72	8/10/2009	1.65
8/19/2009	93.87	8/11/2009	1.65
8/20/2009	94.12	8/12/2009	1.65
8/21/2009	94.6	8/13/2009	1.66
8/24/2009	94.47	8/14/2009	1.65
8/25/2009	94.28	8/17/2009	1.63
8/26/2009	94.25	8/18/2009	1.64
8/27/2009	93.57	8/19/2009	1.66
8/28/2009	93.55	8/20/2009	1.65
8/31/2009	92.82	8/21/2009	1.65
9/1/2009	93.09	8/24/2009	1.64
9/2/2009	92.43	8/25/2009	1.64
9/3/2009	92.54	8/26/2009	1.62
9/4/2009	92.75	8/27/2009	1.62
9/8/2009	92.21	8/28/2009	1.63
9/9/2009	91.85	8/31/2009	1.63
9/10/2009	91.86	9/1/2009	1.62
9/11/2009	90.3	9/2/2009	1.63
9/14/2009	90.85	9/3/2009	1.64
9/15/2009	90.95	9/4/2009	1.64
9/16/2009	91	9/8/2009	1.65
9/17/2009	91.15	9/9/2009	1.66
9/18/2009	91.31	9/10/2009	1.66
9/21/2009	91.87	9/11/2009	1.67

9/22/2009	91.08	9/14/2009	1.66
9/23/2009	91.45	9/15/2009	1.64
9/24/2009	91.16	9/16/2009	1.65
9/25/2009	89.83	9/17/2009	1.65
9/28/2009	89.34	9/18/2009	1.63
9/29/2009	90.26	9/21/2009	1.62
9/30/2009	89.49	9/22/2009	1.64
10/1/2009	89.73	9/23/2009	1.64
10/2/2009	89.62	9/24/2009	1.61
10/5/2009	89.56	9/25/2009	1.6
10/6/2009	88.77	9/28/2009	1.59
10/7/2009	88.76	9/29/2009	1.59
10/8/2009	88.44	9/30/2009	1.6
10/9/2009	89.69	10/1/2009	1.6
10/13/2009	89.71	10/2/2009	1.59
10/14/2009	89.44	10/5/2009	1.59
10/15/2009	90.39	10/6/2009	1.59
10/16/2009	90.73	10/7/2009	1.59
10/19/2009	90.72	10/8/2009	1.61
10/20/2009	90.83	10/9/2009	1.59
10/21/2009	91.04	10/13/2009	1.59
10/22/2009	91.42	10/14/2009	1.6
10/23/2009	91.88	10/15/2009	1.62
10/26/2009	91.96	10/16/2009	1.64
10/27/2009	92.04	10/19/2009	1.64
10/28/2009	91.07	10/20/2009	1.64
10/29/2009	91.41	10/21/2009	1.66
10/30/2009	90.5	10/22/2009	1.66
11/2/2009	90.56	10/23/2009	1.64
11/3/2009	90.3	10/26/2009	1.64
11/4/2009	90.96	10/27/2009	1.63
11/5/2009	90.45	10/28/2009	1.64
11/6/2009	89.86	10/29/2009	1.66
11/9/2009	89.92	10/30/2009	1.65
11/10/2009	89.82	11/2/2009	1.64
11/12/2009	90.4	11/3/2009	1.64
11/13/2009	89.55	11/4/2009	1.66
11/16/2009	89.28	11/5/2009	1.66
11/17/2009	89.41	11/6/2009	1.66
11/18/2009	89.36	11/9/2009	1.67
11/19/2009	88.95	11/10/2009	1.67
11/20/2009	88.9	11/12/2009	1.65
11/23/2009	89.14	11/13/2009	1.67
11/24/2009	88.58	11/16/2009	1.68

11/25/2009	87.65	11/17/2009	1.68
11/27/2009	86.87	11/18/2009	1.68
11/30/2009	86.12	11/19/2009	1.67
12/1/2009	86.62	11/20/2009	1.65
12/2/2009	87.13	11/23/2009	1.66
12/3/2009	88.2	11/24/2009	1.66
12/4/2009	89.87	11/25/2009	1.67
12/7/2009	89.44	11/27/2009	1.65
12/8/2009	88.41	11/30/2009	1.64
12/9/2009	87.83	12/1/2009	1.66
12/10/2009	88.2	12/2/2009	1.66
12/11/2009	89.23	12/3/2009	1.66
12/14/2009	88.65	12/4/2009	1.65
12/15/2009	89.91	12/7/2009	1.64
12/16/2009	89.52	12/8/2009	1.63
12/17/2009	90.35	12/9/2009	1.62
12/18/2009	90.47	12/10/2009	1.63
12/21/2009	90.95	12/11/2009	1.62
12/22/2009	91.67	12/14/2009	1.63
12/23/2009	91.52	12/15/2009	1.62
12/24/2009	91.69	12/16/2009	1.64
12/28/2009	91.57	12/17/2009	1.61
12/29/2009	91.95	12/18/2009	1.61
12/30/2009	92.66	12/21/2009	1.61
12/31/2009	93.08	12/22/2009	1.6
1/4/2010	92.55	12/23/2009	1.6
1/5/2010	91.48	12/24/2009	1.59
1/6/2010	92.53	12/28/2009	1.6
1/7/2010	93.31	12/29/2009	1.59
1/8/2010	92.7	12/30/2009	1.61
1/11/2010	91.9	12/31/2009	1.62
1/12/2010	90.95	1/4/2010	1.61
1/13/2010	91.38	1/5/2010	1.6
1/14/2010	91.03	1/6/2010	1.6
1/15/2010	90.79	1/7/2010	1.59
1/19/2010	91.13	1/8/2010	1.6
1/20/2010	91.23	1/11/2010	1.61
1/21/2010	90.25	1/12/2010	1.62
1/22/2010	90.07	1/13/2010	1.63
1/25/2010	90.12	1/14/2010	1.63
1/26/2010	89.63	1/15/2010	1.62
1/27/2010	89.41	1/19/2010	1.64
1/28/2010	90.08	1/20/2010	1.63
1/29/2010	90.38	1/21/2010	1.62

2/1/2010	90.8	1/22/2010	1.61
2/2/2010	90.39	1/25/2010	1.62
2/3/2010	91.11	1/26/2010	1.61
2/4/2010	89.11	1/27/2010	1.62
2/5/2010	89.25	1/28/2010	1.62
2/8/2010	89.32	1/29/2010	1.6
2/9/2010	89.45	2/1/2010	1.59
2/10/2010	89.88	2/2/2010	1.6
2/11/2010	89.82	2/3/2010	1.59
2/12/2010	90	2/4/2010	1.58
2/16/2010	90.46	2/5/2010	1.56
2/17/2010	90.79	2/8/2010	1.57
2/18/2010	91.43	2/9/2010	1.57
2/19/2010	91.94	2/10/2010	1.56
2/22/2010	91.11	2/11/2010	1.57
2/23/2010	90.04	2/12/2010	1.57
2/24/2010	90.06	2/16/2010	1.57
2/25/2010	88.85	2/17/2010	1.57
2/26/2010	88.84	2/18/2010	1.56
3/1/2010	89.28	2/19/2010	1.54
3/2/2010	88.95	2/22/2010	1.55
3/3/2010	88.43	2/23/2010	1.55
3/4/2010	89.02	2/24/2010	1.54
3/5/2010	90.32	2/25/2010	1.52
3/8/2010	90.3	2/26/2010	1.52
3/9/2010	89.89	3/1/2010	1.5
3/10/2010	90.62	3/2/2010	1.49
3/11/2010	90.6	3/3/2010	1.51
3/12/2010	90.46	3/4/2010	1.5
3/15/2010	90.45	3/5/2010	1.51
3/16/2010	90.43	3/8/2010	1.51
3/17/2010	90.42	3/9/2010	1.5
3/18/2010	90.46	3/10/2010	1.5
3/19/2010	90.5	3/11/2010	1.51
3/22/2010	90.02	3/12/2010	1.52
3/23/2010	90.24	3/15/2010	1.5
3/24/2010	91.89	3/16/2010	1.52
3/25/2010	92.69	3/17/2010	1.53
3/26/2010	92.56	3/18/2010	1.52
3/29/2010	92.65	3/19/2010	1.5
3/30/2010	92.89	3/22/2010	1.51
3/31/2010	93.4	3/23/2010	1.51
4/1/2010	93.83	3/24/2010	1.49
4/2/2010	94.51	3/25/2010	1.49

4/5/2010	94.28	3/26/2010	1.49
4/6/2010	93.81	3/29/2010	1.5
4/7/2010	93.59	3/30/2010	1.51
4/8/2010	93.16	3/31/2010	1.52
4/9/2010	93.28	4/1/2010	1.53
4/12/2010	93.21	4/2/2010	1.52
4/13/2010	92.78	4/5/2010	1.53
4/14/2010	93.01	4/6/2010	1.52
4/15/2010	93.04	4/7/2010	1.52
4/16/2010	92.03	4/8/2010	1.53
4/19/2010	92.18	4/9/2010	1.54
4/20/2010	93.28	4/12/2010	1.54
4/21/2010	93.24	4/13/2010	1.54
4/22/2010	93.01	4/14/2010	1.55
4/23/2010	94.18	4/15/2010	1.55
4/26/2010	94.06	4/16/2010	1.54
4/27/2010	93.01	4/19/2010	1.53
4/28/2010	94.07	4/20/2010	1.54
4/29/2010	94.16	4/21/2010	1.54
4/30/2010	94.24	4/22/2010	1.54
5/3/2010	94.68	4/23/2010	1.54
5/4/2010	94.58	4/26/2010	1.55
5/5/2010	94.3	4/27/2010	1.53
5/6/2010	92.22	4/28/2010	1.52
5/7/2010	91.67	4/29/2010	1.53
5/10/2010	93.39	4/30/2010	1.53
5/11/2010	92.83	5/3/2010	1.52
5/12/2010	92.93	5/4/2010	1.51
5/13/2010	92.7	5/5/2010	1.51
5/14/2010	91.94	5/6/2010	1.49
5/17/2010	92.08	5/7/2010	1.47
5/18/2010	92.52	5/10/2010	1.5
5/19/2010	91.16	5/11/2010	1.5
5/20/2010	90.07	5/12/2010	1.49
5/21/2010	90.21	5/13/2010	1.47
5/24/2010	90.49	5/14/2010	1.46
5/25/2010	89.89	5/17/2010	1.44
5/26/2010	90.28	5/18/2010	1.44
5/27/2010	90.71	5/19/2010	1.43
5/28/2010	90.81	5/20/2010	1.43
6/1/2010	91.16	5/21/2010	1.45
6/2/2010	92.21	5/24/2010	1.44
6/3/2010	92.33	5/25/2010	1.44
6/4/2010	91.83	5/26/2010	1.44

6/7/2010	92	5/27/2010	1.46
6/8/2010	91.3	5/28/2010	1.45
6/9/2010	91.54	6/1/2010	1.47
6/10/2010	91.04	6/2/2010	1.46
6/11/2010	91.72	6/3/2010	1.46
6/14/2010	91.8	6/4/2010	1.45
6/15/2010	91.25	6/7/2010	1.45
6/16/2010	91.39	6/8/2010	1.44
6/17/2010	90.92	6/9/2010	1.46
6/18/2010	90.79	6/10/2010	1.47
6/21/2010	91.18	6/11/2010	1.45
6/22/2010	90.59	6/14/2010	1.48
6/23/2010	89.82	6/15/2010	1.48
6/24/2010	89.4	6/16/2010	1.48
6/25/2010	89.35	6/17/2010	1.48
6/28/2010	89.23	6/18/2010	1.48
6/29/2010	88.39	6/21/2010	1.48
6/30/2010	88.49	6/22/2010	1.49
7/1/2010	87.42	6/23/2010	1.5
7/2/2010	87.69	6/24/2010	1.5
7/6/2010	87.55	6/25/2010	1.5
7/7/2010	87.16	6/28/2010	1.51
7/8/2010	88.44	6/29/2010	1.51
7/9/2010	88.48	6/30/2010	1.49
7/12/2010	88.53	7/1/2010	1.51
7/13/2010	88.24	7/2/2010	1.52
7/14/2010	88.59	7/6/2010	1.52
7/15/2010	87.41	7/7/2010	1.52
7/16/2010	86.4	7/8/2010	1.52
7/19/2010	86.77	7/9/2010	1.51
7/20/2010	87.22	7/12/2010	1.5
7/21/2010	87.3	7/13/2010	1.52
7/22/2010	87	7/14/2010	1.53
7/23/2010	87.31	7/15/2010	1.54
7/26/2010	87.2	7/16/2010	1.53
7/27/2010	87.88	7/19/2010	1.52
7/28/2010	87.62	7/20/2010	1.53
7/29/2010	86.87	7/21/2010	1.52
7/30/2010	86.43	7/22/2010	1.53
8/2/2010	86.42	7/23/2010	1.54
8/3/2010	85.88	7/26/2010	1.55
8/4/2010	86.26	7/27/2010	1.55
8/5/2010	85.83	7/28/2010	1.56
8/6/2010	85.25	7/29/2010	1.56

8/9/2010	85.88	7/30/2010	1.57
8/10/2010	85.88	8/2/2010	1.59
8/11/2010	85.36	8/3/2010	1.59
8/12/2010	85.83	8/4/2010	1.59
8/13/2010	86.2	8/5/2010	1.59
8/16/2010	85.33	8/6/2010	1.6
8/17/2010	85.51	8/9/2010	1.59
8/18/2010	85.31	8/10/2010	1.58
8/19/2010	85.27	8/11/2010	1.57
8/20/2010	85.63	8/12/2010	1.56
8/23/2010	85.16	8/13/2010	1.56
8/24/2010	84.16	8/16/2010	1.57
8/25/2010	84.56	8/17/2010	1.56
8/26/2010	84.61	8/18/2010	1.56
8/27/2010	85.1	8/19/2010	1.56
8/30/2010	84.67	8/20/2010	1.55
8/31/2010	84.1	8/23/2010	1.55
9/1/2010	84.48	8/24/2010	1.55
9/2/2010	84.15	8/25/2010	1.55
9/3/2010	84.45	8/26/2010	1.56
9/7/2010	83.75	8/27/2010	1.55
9/8/2010	83.85	8/30/2010	1.55
9/9/2010	83.83	8/31/2010	1.54
9/10/2010	84.13	9/1/2010	1.55
9/13/2010	83.53	9/2/2010	1.54
9/14/2010	83.05	9/3/2010	1.55
9/15/2010	85.63	9/7/2010	1.53
9/16/2010	85.72	9/8/2010	1.55
9/17/2010	85.77	9/9/2010	1.54
9/20/2010	85.74	9/10/2010	1.54
9/21/2010	85.36	9/13/2010	1.55
9/22/2010	84.37	9/14/2010	1.56
9/23/2010	84.32	9/15/2010	1.56
9/24/2010	84.24	9/16/2010	1.56
9/27/2010	84.17	9/17/2010	1.56
9/28/2010	83.82	9/20/2010	1.56
9/29/2010	83.61	9/21/2010	1.56
9/30/2010	83.53	9/22/2010	1.56
10/1/2010	83.3	9/23/2010	1.57
10/4/2010	83.33	9/24/2010	1.58
10/5/2010	83.17	9/27/2010	1.59
10/6/2010	82.8	9/28/2010	1.58
10/7/2010	82.35	9/29/2010	1.58
10/8/2010	81.86	9/30/2010	1.57

10/12/2010	81.74	10/1/2010	1.58
10/13/2010	81.81	10/4/2010	1.58
10/14/2010	81.44	10/5/2010	1.59
10/15/2010	81.32	10/6/2010	1.59
10/18/2010	81.16	10/7/2010	1.59
10/19/2010	81.6	10/8/2010	1.6
10/20/2010	81.14	10/12/2010	1.58
10/21/2010	81.16	10/13/2010	1.58
10/22/2010	81.48	10/14/2010	1.6
10/25/2010	80.61	10/15/2010	1.6
10/26/2010	81.28	10/18/2010	1.59
10/27/2010	81.55	10/19/2010	1.57
10/28/2010	80.99	10/20/2010	1.59
10/29/2010	80.48	10/21/2010	1.58
11/1/2010	80.66	10/22/2010	1.57
11/2/2010	80.8	10/25/2010	1.57
11/3/2010	81.41	10/26/2010	1.59
11/4/2010	80.61	10/27/2010	1.58
11/5/2010	81.35	10/28/2010	1.59
11/8/2010	81.14	10/29/2010	1.6
11/9/2010	81.15	11/1/2010	1.61
11/10/2010	82.53	11/2/2010	1.6
11/12/2010	82.44	11/3/2010	1.61
11/15/2010	82.9	11/4/2010	1.63
11/16/2010	83.41	11/5/2010	1.62
11/17/2010	83.15	11/8/2010	1.62
11/18/2010	83.64	11/9/2010	1.61
11/19/2010	83.49	11/10/2010	1.61
11/22/2010	83.46	11/12/2010	1.62
11/23/2010	82.86	11/15/2010	1.61
11/24/2010	83.38	11/16/2010	1.59
11/26/2010	84.08	11/17/2010	1.59
11/29/2010	84.34	11/18/2010	1.6
11/30/2010	83.56	11/19/2010	1.6
12/1/2010	84	11/22/2010	1.59
12/2/2010	83.53	11/23/2010	1.58
12/3/2010	82.73	11/24/2010	1.58
12/6/2010	82.7	11/26/2010	1.56
12/7/2010	83.04	11/29/2010	1.56
12/8/2010	84.16	11/30/2010	1.56
12/9/2010	83.85	12/1/2010	1.56
12/10/2010	83.87	12/2/2010	1.56
12/13/2010	83.57	12/3/2010	1.57
12/14/2010	83.52	12/6/2010	1.57

12/15/2010	84.04	12/7/2010	1.58
12/16/2010	84.23	12/8/2010	1.58
12/17/2010	84.15	12/9/2010	1.57
12/20/2010	83.72	12/10/2010	1.58
12/21/2010	83.76	12/13/2010	1.59
12/22/2010	83.56	12/14/2010	1.58
12/23/2010	82.97	12/15/2010	1.56
12/27/2010	82.91	12/16/2010	1.56
12/28/2010	82.21	12/17/2010	1.55
12/29/2010	81.9	12/20/2010	1.55
12/30/2010	81.67	12/21/2010	1.55
1/3/2011	81.56	12/22/2010	1.54
1/4/2011	81.96	12/23/2010	1.54
1/5/2011	83.22	12/27/2010	1.54
1/6/2011	83.15	12/28/2010	1.54
1/7/2011	83.04	12/29/2010	1.55
1/10/2011	82.78	12/30/2010	1.54
1/11/2011	83.36	1/3/2011	1.55
1/12/2011	83.29	1/4/2011	1.56
1/13/2011	82.72	1/5/2011	1.55
1/14/2011	82.99	1/6/2011	1.55
1/18/2011	82.66	1/7/2011	1.56
1/19/2011	82.03	1/10/2011	1.56
1/20/2011	83.02	1/11/2011	1.56
1/21/2011	82.63	1/12/2011	1.57
1/24/2011	82.44	1/13/2011	1.59
1/25/2011	82.35	1/14/2011	1.59
1/26/2011	82.27	1/18/2011	1.6
1/27/2011	83.03	1/19/2011	1.6
1/28/2011	82.03	1/20/2011	1.59
1/31/2011	81.97	1/21/2011	1.6
2/1/2011	81.48	1/24/2011	1.6
2/2/2011	81.82	1/25/2011	1.58
2/3/2011	81.48	1/26/2011	1.59
2/4/2011	81.99	1/27/2011	1.59
2/7/2011	82.4	1/28/2011	1.58
2/8/2011	81.92	1/31/2011	1.6
2/9/2011	82.47	2/1/2011	1.61
2/10/2011	83.11	2/2/2011	1.62
2/11/2011	83.52	2/3/2011	1.62
2/14/2011	83.32	2/4/2011	1.61
2/15/2011	83.79	2/7/2011	1.61
2/16/2011	83.73	2/8/2011	1.61
2/17/2011	83.25	2/9/2011	1.61

2/18/2011	83.22	2/10/2011	1.61
2/22/2011	82.94	2/11/2011	1.6
2/23/2011	82.39	2/14/2011	1.6
2/24/2011	81.67	2/15/2011	1.61
2/25/2011	81.76	2/16/2011	1.61
2/28/2011	81.94	2/17/2011	1.62
3/1/2011	81.86	2/18/2011	1.62
3/2/2011	81.62	2/22/2011	1.61
3/3/2011	82.41	2/23/2011	1.62
3/4/2011	82.35	2/24/2011	1.61
3/7/2011	82.12	2/25/2011	1.61
3/8/2011	82.69	2/28/2011	1.62
3/9/2011	82.78	3/1/2011	1.63
3/10/2011	82.98	3/2/2011	1.63
3/11/2011	81.77	3/3/2011	1.63
3/14/2011	81.65	3/4/2011	1.63
3/15/2011	80.82	3/7/2011	1.62
3/16/2011	80.17	3/8/2011	1.62
3/17/2011	78.74	3/9/2011	1.62
3/18/2011	81.14	3/10/2011	1.61
3/21/2011	81.11	3/11/2011	1.6
3/22/2011	81	3/14/2011	1.62
3/23/2011	80.94	3/15/2011	1.61
3/24/2011	80.82	3/16/2011	1.6
3/25/2011	81.12	3/17/2011	1.61
3/28/2011	81.67	3/18/2011	1.62
3/29/2011	82.38	3/21/2011	1.63
3/30/2011	82.98	3/22/2011	1.64
3/31/2011	82.76	3/23/2011	1.62
4/1/2011	84.05	3/24/2011	1.62
4/4/2011	83.98	3/25/2011	1.61
4/5/2011	84.65	3/28/2011	1.6
4/6/2011	85.26	3/29/2011	1.6
4/7/2011	84.98	3/30/2011	1.6
4/8/2011	84.99	3/31/2011	1.6
4/11/2011	84.58	4/1/2011	1.61
4/12/2011	83.79	4/4/2011	1.61
4/13/2011	83.59	4/5/2011	1.63
4/14/2011	83.23	4/6/2011	1.63
4/15/2011	83.13	4/7/2011	1.63
4/18/2011	82.43	4/8/2011	1.63
4/19/2011	82.41	4/11/2011	1.64
4/20/2011	82.58	4/12/2011	1.63
4/21/2011	81.81	4/13/2011	1.63

4/22/2011	81.92	4/14/2011	1.64
4/25/2011	81.93	4/15/2011	1.63
4/26/2011	81.93	4/18/2011	1.62
4/27/2011	82.6	4/19/2011	1.63
4/28/2011	81.57	4/20/2011	1.64
4/29/2011	81.31	4/21/2011	1.66
5/2/2011	81.23	4/22/2011	1.65
5/3/2011	81.02	4/25/2011	1.65
5/4/2011	80.69	4/26/2011	1.65
5/5/2011	80.12	4/27/2011	1.65
5/6/2011	80.51	4/28/2011	1.66
5/9/2011	80.66	4/29/2011	1.67
5/10/2011	80.75	5/2/2011	1.67
5/11/2011	80.78	5/3/2011	1.65
5/12/2011	80.75	5/4/2011	1.65
5/13/2011	80.76	5/5/2011	1.64
5/16/2011	80.82	5/6/2011	1.64
5/17/2011	81.39	5/9/2011	1.63
5/18/2011	81.37	5/10/2011	1.63
5/19/2011	81.78	5/11/2011	1.64
5/20/2011	81.64	5/12/2011	1.63
5/23/2011	81.81	5/13/2011	1.62
5/24/2011	82.12	5/16/2011	1.62
5/25/2011	81.96	5/17/2011	1.62
5/26/2011	81.44	5/18/2011	1.61
5/27/2011	80.75	5/19/2011	1.62
5/31/2011	81.29	5/20/2011	1.62
6/1/2011	80.82	5/23/2011	1.61
6/2/2011	80.98	5/24/2011	1.62
6/3/2011	80.38	5/25/2011	1.63
6/6/2011	80.19	5/26/2011	1.63
6/7/2011	80.21	5/27/2011	1.65
6/8/2011	79.87	5/31/2011	1.64
6/9/2011	80.07	6/1/2011	1.64
6/10/2011	80.26	6/2/2011	1.63
6/13/2011	80.16	6/3/2011	1.64
6/14/2011	80.5	6/6/2011	1.64
6/15/2011	80.71	6/7/2011	1.64
6/16/2011	80.7	6/8/2011	1.64
6/17/2011	80.1	6/9/2011	1.64
6/20/2011	80.26	6/10/2011	1.63
6/21/2011	80.15	6/13/2011	1.63
6/22/2011	80.06	6/14/2011	1.64
6/23/2011	80.45	6/15/2011	1.62

6/24/2011	80.32	6/16/2011	1.61
6/27/2011	80.89	6/17/2011	1.62
6/28/2011	80.85	6/20/2011	1.62
6/29/2011	80.8	6/21/2011	1.62
6/30/2011	80.64	6/22/2011	1.61
7/1/2011	80.81	6/23/2011	1.6
7/5/2011	81.14	6/24/2011	1.6
7/6/2011	80.9	6/27/2011	1.6
7/7/2011	81.26	6/28/2011	1.6
7/8/2011	80.64	6/29/2011	1.61
7/11/2011	80.37	6/30/2011	1.61
7/12/2011	79.53	7/1/2011	1.61
7/13/2011	78.99	7/5/2011	1.61
7/14/2011	79.11	7/6/2011	1.6
7/15/2011	79.03	7/7/2011	1.6
7/18/2011	79.1	7/8/2011	1.6
7/19/2011	78.91	7/11/2011	1.59
7/20/2011	78.76	7/12/2011	1.59
7/21/2011	78.47	7/13/2011	1.61
7/22/2011	78.44	7/14/2011	1.61
7/25/2011	78.31	7/15/2011	1.61
7/26/2011	78.04	7/18/2011	1.6
7/27/2011	77.99	7/19/2011	1.61
7/28/2011	77.87	7/20/2011	1.61
7/29/2011	77.18	7/21/2011	1.63
8/1/2011	76.87	7/22/2011	1.63
8/2/2011	77.13	7/25/2011	1.63
8/3/2011	76.87	7/26/2011	1.64
8/4/2011	79.01	7/27/2011	1.64
8/5/2011	78.48	7/28/2011	1.63
8/8/2011	77.53	7/29/2011	1.65
8/9/2011	77.16	8/1/2011	1.63
8/10/2011	76.41	8/2/2011	1.63
8/11/2011	76.68	8/3/2011	1.64
8/12/2011	76.79	8/4/2011	1.63
8/15/2011	76.73	8/5/2011	1.64
8/16/2011	76.76	8/8/2011	1.64
8/17/2011	76.46	8/9/2011	1.62
8/18/2011	76.52	8/10/2011	1.62
8/19/2011	76.46	8/11/2011	1.62
8/22/2011	76.77	8/12/2011	1.63
8/23/2011	76.59	8/15/2011	1.64
8/24/2011	76.78	8/16/2011	1.64
8/25/2011	77.38	8/17/2011	1.66

8/26/2011	76.62	8/18/2011	1.65
8/29/2011	76.96	8/19/2011	1.65
8/30/2011	76.75	8/22/2011	1.65
8/31/2011	76.5	8/23/2011	1.65
9/1/2011	76.81	8/24/2011	1.64
9/2/2011	76.79	8/25/2011	1.63
9/6/2011	77.48	8/26/2011	1.63
9/7/2011	77.39	8/29/2011	1.64
9/8/2011	77.43	8/30/2011	1.63
9/9/2011	77.31	8/31/2011	1.63
9/12/2011	77.15	9/1/2011	1.62
9/13/2011	76.88	9/2/2011	1.62
9/14/2011	76.71	9/6/2011	1.6
9/15/2011	76.7	9/7/2011	1.59
9/16/2011	76.89	9/8/2011	1.6
9/19/2011	76.48	9/9/2011	1.59
9/20/2011	76.52	9/12/2011	1.58
9/21/2011	76.38	9/13/2011	1.58
9/22/2011	76.31	9/14/2011	1.58
9/23/2011	76.3	9/15/2011	1.58
9/26/2011	76.35	9/16/2011	1.58
9/27/2011	76.6	9/19/2011	1.57
9/28/2011	76.51	9/20/2011	1.57
9/29/2011	76.68	9/21/2011	1.56
9/30/2011	77.04	9/22/2011	1.54
10/3/2011	76.66	9/23/2011	1.55
10/4/2011	76.86	9/26/2011	1.56
10/5/2011	76.86	9/27/2011	1.57
10/6/2011	76.64	9/28/2011	1.56
10/7/2011	76.77	9/29/2011	1.57
10/11/2011	76.66	9/30/2011	1.56
10/12/2011	77.3	10/3/2011	1.55
10/13/2011	76.88	10/4/2011	1.54
10/14/2011	77.36	10/5/2011	1.54
10/17/2011	76.8	10/6/2011	1.54
10/18/2011	76.75	10/7/2011	1.56
10/19/2011	76.79	10/11/2011	1.56
10/20/2011	76.91	10/12/2011	1.58
10/21/2011	76.1	10/13/2011	1.57
10/24/2011	76.1	10/14/2011	1.58
10/25/2011	75.88	10/17/2011	1.58
10/26/2011	76.05	10/18/2011	1.57
10/27/2011	75.8	10/19/2011	1.58
10/28/2011	75.72	10/20/2011	1.57

10/31/2011	77.97	10/21/2011	1.59
11/1/2011	78.28	10/24/2011	1.6
11/2/2011	78.04	10/25/2011	1.6
11/3/2011	77.96	10/26/2011	1.59
11/4/2011	78.17	10/27/2011	1.61
11/7/2011	78.06	10/28/2011	1.61
11/8/2011	77.79	10/31/2011	1.61
11/9/2011	77.77	11/1/2011	1.59
11/10/2011	77.58	11/2/2011	1.6
11/14/2011	77.02	11/3/2011	1.6
11/15/2011	76.99	11/4/2011	1.6
11/16/2011	77.02	11/7/2011	1.6
11/17/2011	76.98	11/8/2011	1.61
11/18/2011	76.93	11/9/2011	1.6
11/21/2011	76.97	11/10/2011	1.59
11/22/2011	77.07	11/14/2011	1.59
11/23/2011	77.41	11/15/2011	1.58
11/25/2011	77.66	11/16/2011	1.58
11/28/2011	78.05	11/17/2011	1.58
11/29/2011	77.86	11/18/2011	1.58
11/30/2011	77.58	11/21/2011	1.57
12/1/2011	77.6	11/22/2011	1.56
12/2/2011	77.88	11/23/2011	1.55
12/5/2011	77.77	11/25/2011	1.55
12/6/2011	77.73	11/28/2011	1.55
12/7/2011	77.69	11/29/2011	1.56
12/8/2011	77.67	11/30/2011	1.57
12/9/2011	77.58	12/1/2011	1.57
12/12/2011	77.87	12/2/2011	1.56
12/13/2011	77.86	12/5/2011	1.57
12/14/2011	78.08	12/6/2011	1.56
12/15/2011	77.87	12/7/2011	1.57
12/16/2011	77.65	12/8/2011	1.56
12/19/2011	77.96	12/9/2011	1.56
12/20/2011	77.76	12/12/2011	1.56
12/21/2011	78	12/13/2011	1.55
12/22/2011	78.13	12/14/2011	1.54
12/23/2011	78.13	12/15/2011	1.55
12/27/2011	77.83	12/16/2011	1.55
12/28/2011	77.98	12/19/2011	1.55
12/29/2011	77.71	12/20/2011	1.57
12/30/2011	76.98	12/21/2011	1.57
1/3/2012	76.67	12/22/2011	1.57
1/4/2012	76.68	12/23/2011	1.56

1/5/2012	77.18	12/27/2011	1.57
1/6/2012	77.06	12/28/2011	1.55
1/9/2012	76.88	12/29/2011	1.54
1/10/2012	76.84	12/30/2011	1.55
1/11/2012	76.9	1/3/2012	1.57
1/12/2012	76.76	1/4/2012	1.56
1/13/2012	76.9	1/5/2012	1.55
1/17/2012	76.8	1/6/2012	1.54
1/18/2012	76.81	1/9/2012	1.54
1/19/2012	77.23	1/10/2012	1.55
1/20/2012	76.97	1/11/2012	1.53
1/23/2012	76.92	1/12/2012	1.53
1/24/2012	77.78	1/13/2012	1.53
1/25/2012	78.13	1/17/2012	1.54
1/26/2012	77.47	1/18/2012	1.54
1/27/2012	76.68	1/19/2012	1.55
1/30/2012	76.28	1/20/2012	1.55
1/31/2012	76.34	1/23/2012	1.56
2/1/2012	76.11	1/24/2012	1.56
2/2/2012	76.13	1/25/2012	1.56
2/3/2012	76.54	1/26/2012	1.57
2/6/2012	76.54	1/27/2012	1.57
2/7/2012	76.88	1/30/2012	1.57
2/8/2012	76.9	1/31/2012	1.58
2/9/2012	77.42	2/1/2012	1.58
2/10/2012	77.57	2/2/2012	1.58
2/13/2012	77.52	2/3/2012	1.58
2/14/2012	78.39	2/6/2012	1.58
2/15/2012	78.22	2/7/2012	1.59
2/16/2012	78.77	2/8/2012	1.58
2/17/2012	79.33	2/9/2012	1.58
2/21/2012	79.73	2/10/2012	1.57
2/22/2012	80.3	2/13/2012	1.58
2/23/2012	80.21	2/14/2012	1.57
2/24/2012	80.88	2/15/2012	1.57
2/27/2012	80.42	2/16/2012	1.58
2/28/2012	80.44	2/17/2012	1.58
2/29/2012	81.1	2/21/2012	1.58
3/1/2012	81.16	2/22/2012	1.57
3/2/2012	81.56	2/23/2012	1.57
3/5/2012	81.43	2/24/2012	1.59
3/6/2012	80.86	2/27/2012	1.58
3/7/2012	81.06	2/28/2012	1.59
3/8/2012	81.5	2/29/2012	1.6

3/9/2012	82.59	3/1/2012	1.6
3/12/2012	82.21	3/2/2012	1.59
3/13/2012	82.66	3/5/2012	1.59
3/14/2012	83.78	3/6/2012	1.57
3/15/2012	83.28	3/7/2012	1.57
3/16/2012	83.34	3/8/2012	1.58
3/19/2012	83.31	3/9/2012	1.57
3/20/2012	83.62	3/12/2012	1.56
3/21/2012	83.62	3/13/2012	1.57
3/22/2012	82.5	3/14/2012	1.57
3/23/2012	82.35	3/15/2012	1.57
3/26/2012	82.84	3/16/2012	1.58
3/27/2012	83.15	3/19/2012	1.59
3/28/2012	82.74	3/20/2012	1.59
3/29/2012	82.28	3/21/2012	1.58
3/30/2012	82.41	3/22/2012	1.58
4/2/2012	82.16	3/23/2012	1.59
4/3/2012	82.18	3/26/2012	1.59
4/4/2012	82.62	3/27/2012	1.6
4/5/2012	82.33	3/28/2012	1.59
4/6/2012	81.56	3/29/2012	1.59
4/9/2012	81.36	3/30/2012	1.6
4/10/2012	80.94	4/2/2012	1.6
4/11/2012	80.88	4/3/2012	1.6
4/12/2012	80.87	4/4/2012	1.59
4/13/2012	80.99	4/5/2012	1.58
4/16/2012	80.46	4/6/2012	1.59
4/17/2012	80.72	4/9/2012	1.59
4/18/2012	81.29	4/10/2012	1.58
4/19/2012	81.57	4/11/2012	1.59
4/20/2012	81.6	4/12/2012	1.59
4/23/2012	81.16	4/13/2012	1.59
4/24/2012	81.21	4/16/2012	1.59
4/25/2012	81.33	4/17/2012	1.59
4/26/2012	80.78	4/18/2012	1.6
4/27/2012	80.48	4/19/2012	1.61
4/30/2012	79.81	4/20/2012	1.61
5/1/2012	80.17	4/23/2012	1.61
5/2/2012	80.19	4/24/2012	1.61
5/3/2012	80.36	4/25/2012	1.61
5/4/2012	79.84	4/26/2012	1.62
5/7/2012	79.88	4/27/2012	1.62
5/8/2012	79.79	4/30/2012	1.62
5/9/2012	79.64	5/1/2012	1.62

5/10/2012	79.91	5/2/2012	1.62
5/11/2012	79.86	5/3/2012	1.62
5/14/2012	79.83	5/4/2012	1.61
5/15/2012	80.09	5/7/2012	1.62
5/16/2012	80.32	5/8/2012	1.62
5/17/2012	79.26	5/9/2012	1.61
5/18/2012	79.14	5/10/2012	1.62
5/21/2012	79.31	5/11/2012	1.61
5/22/2012	79.98	5/14/2012	1.61
5/23/2012	79.33	5/15/2012	1.6
5/24/2012	79.47	5/16/2012	1.59
5/25/2012	79.64	5/17/2012	1.58
5/29/2012	79.44	5/18/2012	1.58
5/30/2012	78.93	5/21/2012	1.58
5/31/2012	78.29	5/22/2012	1.58
6/1/2012	78.21	5/23/2012	1.57
6/4/2012	78.3	5/24/2012	1.57
6/5/2012	78.57	5/25/2012	1.56
6/6/2012	79.11	5/29/2012	1.56
6/7/2012	79.67	5/30/2012	1.55
6/8/2012	79.47	5/31/2012	1.54
6/11/2012	79.5	6/1/2012	1.54
6/12/2012	79.44	6/4/2012	1.54
6/13/2012	79.35	6/5/2012	1.54
6/14/2012	79.29	6/6/2012	1.55
6/15/2012	78.65	6/7/2012	1.56
6/18/2012	78.95	6/8/2012	1.54
6/19/2012	78.92	6/11/2012	1.55
6/20/2012	79.54	6/12/2012	1.56
6/21/2012	80.18	6/13/2012	1.56
6/22/2012	80.52	6/14/2012	1.55
6/25/2012	79.5	6/15/2012	1.57
6/26/2012	79.46	6/18/2012	1.57
6/27/2012	79.83	6/19/2012	1.57
6/28/2012	79.35	6/20/2012	1.58
6/29/2012	79.81	6/21/2012	1.56
7/2/2012	79.42	6/22/2012	1.56
7/3/2012	79.77	6/25/2012	1.56
7/5/2012	79.95	6/26/2012	1.56
7/6/2012	79.61	6/27/2012	1.55
7/9/2012	79.66	6/28/2012	1.55
7/10/2012	79.44	6/29/2012	1.57
7/11/2012	79.7	7/2/2012	1.57
7/12/2012	79.29	7/3/2012	1.57

7/13/2012	79.2	7/5/2012	1.55
7/16/2012	78.8	7/6/2012	1.55
7/17/2012	79.04	7/9/2012	1.55
7/18/2012	78.79	7/10/2012	1.55
7/19/2012	78.6	7/11/2012	1.55
7/20/2012	78.49	7/12/2012	1.54
7/23/2012	78.38	7/13/2012	1.56
7/24/2012	78.19	7/16/2012	1.56
7/25/2012	78.21	7/17/2012	1.56
7/26/2012	78.24	7/18/2012	1.56
7/27/2012	78.55	7/19/2012	1.57
7/30/2012	78.2	7/20/2012	1.56
7/31/2012	78.1	7/23/2012	1.55
8/1/2012	78.19	7/24/2012	1.55
8/2/2012	78.22	7/25/2012	1.55
8/3/2012	78.6	7/26/2012	1.57
8/6/2012	78.17	7/27/2012	1.57
8/7/2012	78.71	7/30/2012	1.57
8/8/2012	78.44	7/31/2012	1.57
8/9/2012	78.64	8/1/2012	1.56
8/10/2012	78.24	8/2/2012	1.55
8/13/2012	78.34	8/3/2012	1.57
8/14/2012	78.82	8/6/2012	1.56
8/15/2012	78.89	8/7/2012	1.57
8/16/2012	79.25	8/8/2012	1.57
8/17/2012	79.5	8/9/2012	1.56
8/20/2012	79.41	8/10/2012	1.57
8/21/2012	79.43	8/13/2012	1.57
8/22/2012	79.19	8/14/2012	1.57
8/23/2012	78.46	8/15/2012	1.57
8/24/2012	78.65	8/16/2012	1.57
8/27/2012	78.67	8/17/2012	1.57
8/28/2012	78.5	8/20/2012	1.57
8/29/2012	78.72	8/21/2012	1.58
8/30/2012	78.55	8/22/2012	1.58
8/31/2012	78.3	8/23/2012	1.59
9/4/2012	78.35	8/24/2012	1.58
9/5/2012	78.34	8/27/2012	1.58
9/6/2012	78.96	8/28/2012	1.58
9/7/2012	78.14	8/29/2012	1.58
9/10/2012	78.24	8/30/2012	1.58
9/11/2012	77.78	8/31/2012	1.59
9/12/2012	77.86	9/4/2012	1.59
9/13/2012	77.41	9/5/2012	1.59

9/14/2012	78.22	9/6/2012	1.59
9/17/2012	78.68	9/7/2012	1.6
9/18/2012	78.59	9/10/2012	1.6
9/19/2012	78.4	9/11/2012	1.61
9/20/2012	78.3	9/12/2012	1.61
9/21/2012	78.17	9/13/2012	1.61
9/24/2012	77.9	9/14/2012	1.62
9/25/2012	77.91	9/17/2012	1.63
9/26/2012	77.78	9/18/2012	1.63
9/27/2012	77.62	9/19/2012	1.62
9/28/2012	77.92	9/20/2012	1.62
10/1/2012	78	9/21/2012	1.63
10/2/2012	78.01	9/24/2012	1.62
10/3/2012	78.57	9/25/2012	1.62
10/4/2012	78.44	9/26/2012	1.61
10/5/2012	78.66	9/27/2012	1.62
10/9/2012	78.23	9/28/2012	1.61
10/10/2012	78.26	10/1/2012	1.61
10/11/2012	78.44	10/2/2012	1.62
10/12/2012	78.31	10/3/2012	1.61
10/15/2012	78.76	10/4/2012	1.62
10/16/2012	78.92	10/5/2012	1.62
10/17/2012	78.74	10/9/2012	1.6
10/18/2012	79.24	10/10/2012	1.6
10/19/2012	79.26	10/11/2012	1.6
10/22/2012	79.84	10/12/2012	1.61
10/23/2012	79.79	10/15/2012	1.61
10/24/2012	79.82	10/16/2012	1.61
10/25/2012	80.04	10/17/2012	1.62
10/26/2012	79.63	10/18/2012	1.61
10/29/2012	79.81	10/19/2012	1.6
10/30/2012	79.58	10/22/2012	1.6
10/31/2012	79.94	10/23/2012	1.59
11/1/2012	80.14	10/24/2012	1.6
11/2/2012	80.53	10/25/2012	1.61
11/5/2012	80.17	10/26/2012	1.61
11/6/2012	80.28	10/29/2012	1.6
11/7/2012	79.85	10/30/2012	1.61
11/8/2012	79.74	10/31/2012	1.61
11/9/2012	79.46	11/1/2012	1.61
11/13/2012	79.42	11/2/2012	1.6
11/14/2012	80.2	11/5/2012	1.6
11/15/2012	81.16	11/6/2012	1.6
11/16/2012	81.28	11/7/2012	1.6

11/19/2012	81.18	11/8/2012	1.6
11/20/2012	81.72	11/9/2012	1.59
11/21/2012	82.36	11/13/2012	1.59
11/23/2012	82.34	11/14/2012	1.58
11/26/2012	82.11	11/15/2012	1.59
11/27/2012	82.23	11/16/2012	1.59
11/28/2012	81.84	11/19/2012	1.59
11/29/2012	82.06	11/20/2012	1.59
11/30/2012	82.54	11/21/2012	1.59
12/3/2012	82.24	11/23/2012	1.6
12/4/2012	81.86	11/26/2012	1.6
12/5/2012	82.4	11/27/2012	1.6
12/6/2012	82.29	11/28/2012	1.6
12/7/2012	82.37	11/29/2012	1.6
12/10/2012	82.37	11/30/2012	1.6
12/11/2012	82.42	12/3/2012	1.61
12/12/2012	83.1	12/4/2012	1.61
12/13/2012	83.54	12/5/2012	1.61
12/14/2012	83.52	12/6/2012	1.61
12/17/2012	83.7	12/7/2012	1.6
12/18/2012	84	12/10/2012	1.61
12/19/2012	84.32	12/11/2012	1.61
12/20/2012	84.33	12/12/2012	1.61
12/21/2012	84.1	12/13/2012	1.61
12/24/2012	84.81	12/14/2012	1.61
12/26/2012	85.62	12/17/2012	1.62
12/27/2012	86.06	12/18/2012	1.63
12/28/2012	86.12	12/19/2012	1.63
12/31/2012	86.64	12/20/2012	1.63
1/2/2013	87.1	12/21/2012	1.62
1/3/2013	86.92	12/24/2012	1.61
1/4/2013	88.14	12/26/2012	1.61
1/7/2013	87.68	12/27/2012	1.61
1/8/2013	87.31	12/28/2012	1.62
1/9/2013	87.9	12/31/2012	1.63
1/10/2013	88.16	1/2/2013	1.63
1/11/2013	89.22	1/3/2013	1.62
1/14/2013	89.34	1/4/2013	1.6
1/15/2013	88.65	1/7/2013	1.61
1/16/2013	88.64	1/8/2013	1.6
1/17/2013	89.41	1/9/2013	1.6
1/18/2013	89.9	1/10/2013	1.61
1/22/2013	88.62	1/11/2013	1.61
1/23/2013	88.44	1/14/2013	1.61

1/24/2013	90.04	1/15/2013	1.61
1/25/2013	91.04	1/16/2013	1.6
1/28/2013	90.73	1/17/2013	1.6
1/29/2013	90.65	1/18/2013	1.59
1/30/2013	91.05	1/22/2013	1.59
1/31/2013	91.28	1/23/2013	1.58
2/1/2013	92.54	1/24/2013	1.58
2/4/2013	92.57	1/25/2013	1.58
2/5/2013	93.34	1/28/2013	1.57
2/6/2013	93.56	1/29/2013	1.58
2/7/2013	93.24	1/30/2013	1.58
2/8/2013	92.72	1/31/2013	1.59
2/11/2013	93.44	2/1/2013	1.57
2/12/2013	93.14	2/4/2013	1.57
2/13/2013	93.39	2/5/2013	1.57
2/14/2013	93.1	2/6/2013	1.57
2/15/2013	93.64	2/7/2013	1.57
2/19/2013	93.54	2/8/2013	1.58
2/20/2013	93.53	2/11/2013	1.57
2/21/2013	92.96	2/12/2013	1.57
2/22/2013	93.35	2/13/2013	1.55
2/25/2013	93.35	2/14/2013	1.55
2/26/2013	91.38	2/15/2013	1.55
2/27/2013	91.88	2/19/2013	1.54
2/28/2013	92.36	2/20/2013	1.53
3/1/2013	93.38	2/21/2013	1.53
3/4/2013	93.32	2/22/2013	1.53
3/5/2013	93.39	2/25/2013	1.51
3/6/2013	93.64	2/26/2013	1.51
3/7/2013	95	2/27/2013	1.51
3/8/2013	96	2/28/2013	1.52
3/11/2013	96.12	3/1/2013	1.5
3/12/2013	95.96	3/4/2013	1.51
3/13/2013	96	3/5/2013	1.51
3/14/2013	96.16	3/6/2013	1.5
3/15/2013	95.26	3/7/2013	1.5
3/18/2013	94.92	3/8/2013	1.49
3/19/2013	94.85	3/11/2013	1.49
3/20/2013	95.51	3/12/2013	1.49
3/21/2013	95.06	3/13/2013	1.49
3/22/2013	94.48	3/14/2013	1.5
3/25/2013	94.34	3/15/2013	1.51
3/26/2013	94.22	3/18/2013	1.51
3/27/2013	94.38	3/19/2013	1.51

3/28/2013	94.02	3/20/2013	1.51
3/29/2013	94.16	3/21/2013	1.52
4/1/2013	93.3	3/22/2013	1.52
4/2/2013	93.43	3/25/2013	1.52
4/3/2013	92.96	3/26/2013	1.52
4/4/2013	96.12	3/27/2013	1.51
4/5/2013	96.86	3/28/2013	1.52
4/8/2013	98.9	3/29/2013	1.52
4/9/2013	99.02	4/1/2013	1.52
4/10/2013	99.61	4/2/2013	1.51
4/11/2013	99.42	4/3/2013	1.51
4/12/2013	98.98	4/4/2013	1.52
4/15/2013	98	4/5/2013	1.53
4/16/2013	97.86	4/8/2013	1.53
4/17/2013	97.74	4/9/2013	1.53
4/18/2013	98.22	4/10/2013	1.53
4/19/2013	99.28	4/11/2013	1.54
4/22/2013	99.29	4/12/2013	1.54
4/23/2013	99.43	4/15/2013	1.53
4/24/2013	99.39	4/16/2013	1.53
4/25/2013	99.42	4/17/2013	1.53
4/26/2013	97.84	4/18/2013	1.53
4/29/2013	98.09	4/19/2013	1.53
4/30/2013	97.52	4/22/2013	1.53
5/1/2013	97.28	4/23/2013	1.53
5/2/2013	97.96	4/24/2013	1.53
5/3/2013	99.1	4/25/2013	1.54
5/6/2013	99.35	4/26/2013	1.55
5/7/2013	99	4/29/2013	1.55
5/8/2013	98.9	4/30/2013	1.55
5/9/2013	99.29	5/1/2013	1.56
5/10/2013	101.74	5/2/2013	1.55
5/13/2013	101.84	5/3/2013	1.56
5/14/2013	102.18	5/6/2013	1.55
5/15/2013	102.44	5/7/2013	1.55
5/16/2013	102.22	5/8/2013	1.56
5/17/2013	102.98	5/9/2013	1.55
5/20/2013	102.54	5/10/2013	1.53
5/21/2013	102.36	5/13/2013	1.53
5/22/2013	103.52	5/14/2013	1.53
5/23/2013	101.66	5/15/2013	1.52
5/24/2013	100.98	5/16/2013	1.53
5/28/2013	102.07	5/17/2013	1.52
5/29/2013	100.91	5/20/2013	1.52

5/30/2013	101.06	5/21/2013	1.52
5/31/2013	100.83	5/22/2013	1.5
6/3/2013	99.18	5/23/2013	1.51
6/4/2013	100.15	5/24/2013	1.51
6/5/2013	99.16	5/28/2013	1.51
6/6/2013	97.76	5/29/2013	1.51
6/7/2013	97.2	5/30/2013	1.52
6/10/2013	98.88	5/31/2013	1.52
6/11/2013	96.82	6/3/2013	1.53
6/12/2013	95.36	6/4/2013	1.53
6/13/2013	94.29	6/5/2013	1.54
6/14/2013	94.34	6/6/2013	1.56
6/17/2013	94.87	6/7/2013	1.56
6/18/2013	95.2	6/10/2013	1.56
6/19/2013	95.22	6/11/2013	1.56
6/20/2013	98.18	6/12/2013	1.57
6/21/2013	97.48	6/13/2013	1.57
6/24/2013	97.7	6/14/2013	1.57
6/25/2013	97.87	6/17/2013	1.57
6/26/2013	97.43	6/18/2013	1.56
6/27/2013	98.4	6/19/2013	1.57
6/28/2013	99.21	6/20/2013	1.55
7/1/2013	99.62	6/21/2013	1.54
7/2/2013	100.43	6/24/2013	1.54
7/3/2013	99.82	6/25/2013	1.54
7/5/2013	100.94	6/26/2013	1.53
7/8/2013	101.07	6/27/2013	1.52
7/9/2013	101.08	6/28/2013	1.52
7/10/2013	100.1	7/1/2013	1.52
7/11/2013	98.8	7/2/2013	1.52
7/12/2013	99.39	7/3/2013	1.53
7/15/2013	100.04	7/5/2013	1.49
7/16/2013	99.37	7/8/2013	1.49
7/17/2013	99.7	7/9/2013	1.48
7/18/2013	100.6	7/10/2013	1.49
7/19/2013	100.3	7/11/2013	1.51
7/22/2013	99.6	7/12/2013	1.51
7/23/2013	99.76	7/15/2013	1.51
7/24/2013	100.21	7/16/2013	1.51
7/25/2013	99.56	7/17/2013	1.52
7/26/2013	98.24	7/18/2013	1.52
7/29/2013	97.8	7/19/2013	1.53
7/30/2013	98.02	7/22/2013	1.54
7/31/2013	98.35	7/23/2013	1.54

8/1/2013	99.3	7/24/2013	1.54
8/2/2013	99.04	7/25/2013	1.53
8/5/2013	98.54	7/26/2013	1.54
8/6/2013	97.85	7/29/2013	1.54
8/7/2013	96.72	7/30/2013	1.52
8/8/2013	96.03	7/31/2013	1.52
8/9/2013	96.24	8/1/2013	1.51
8/12/2013	96.44	8/2/2013	1.53
8/13/2013	98.06	8/5/2013	1.53
8/14/2013	98.15	8/6/2013	1.54
8/15/2013	97.81	8/7/2013	1.55
8/16/2013	97.6	8/8/2013	1.56
8/19/2013	97.94	8/9/2013	1.55
8/20/2013	97.12	8/12/2013	1.55
8/21/2013	97.66	8/13/2013	1.55
8/22/2013	98.53	8/14/2013	1.55
8/23/2013	98.57	8/15/2013	1.56
8/26/2013	98.64	8/16/2013	1.56
8/27/2013	97.3	8/19/2013	1.57
8/28/2013	97.65	8/20/2013	1.57
8/29/2013	98.46	8/21/2013	1.57
8/30/2013	98.22	8/22/2013	1.56
9/3/2013	99.43	8/23/2013	1.56
9/4/2013	99.61	8/26/2013	1.56
9/5/2013	100.08	8/27/2013	1.55
9/6/2013	99.04	8/28/2013	1.55
9/9/2013	99.55	8/29/2013	1.55
9/10/2013	100.22	8/30/2013	1.55
9/11/2013	100.08	9/3/2013	1.55
9/12/2013	99.24	9/4/2013	1.56
9/13/2013	99.38	9/5/2013	1.56
9/16/2013	98.98	9/6/2013	1.56
9/17/2013	99.16	9/9/2013	1.57
9/18/2013	99.04	9/10/2013	1.57
9/19/2013	99.33	9/11/2013	1.58
9/20/2013	99.38	9/12/2013	1.58
9/23/2013	98.76	9/13/2013	1.59
9/24/2013	98.76	9/16/2013	1.59
9/25/2013	98.62	9/17/2013	1.59
9/26/2013	98.95	9/18/2013	1.6
9/27/2013	98.3	9/19/2013	1.6
9/30/2013	98.29	9/20/2013	1.6
10/1/2013	98.05	9/23/2013	1.61
10/2/2013	97.36	9/24/2013	1.6

10/3/2013	97.08	9/25/2013	1.61
10/4/2013	97.2	9/26/2013	1.6
10/7/2013	97.02	9/27/2013	1.61
10/8/2013	96.94	9/30/2013	1.62
10/9/2013	97.23	10/1/2013	1.62
10/10/2013	98.09	10/2/2013	1.62
10/11/2013	98.42	10/3/2013	1.62
10/15/2013	98.58	10/4/2013	1.61
10/16/2013	98.9	10/7/2013	1.61
10/17/2013	97.85	10/8/2013	1.61
10/18/2013	97.77	10/9/2013	1.59
10/21/2013	98.14	10/10/2013	1.6
10/22/2013	98.18	10/11/2013	1.59
10/23/2013	97.28	10/15/2013	1.6
10/24/2013	97.36	10/16/2013	1.59
10/25/2013	97.46	10/17/2013	1.62
10/28/2013	97.7	10/18/2013	1.62
10/29/2013	98.09	10/21/2013	1.61
10/30/2013	98.14	10/22/2013	1.62
10/31/2013	98.1	10/23/2013	1.62
11/1/2013	98.78	10/24/2013	1.62
11/4/2013	98.62	10/25/2013	1.62
11/5/2013	98.6	10/28/2013	1.61
11/6/2013	98.6	10/29/2013	1.61
11/7/2013	98.56	10/30/2013	1.61
11/8/2013	99.03	10/31/2013	1.61
11/12/2013	99.65	11/1/2013	1.59
11/13/2013	99.31	11/4/2013	1.6
11/14/2013	99.93	11/5/2013	1.6
11/15/2013	100.17	11/6/2013	1.61
11/18/2013	100.04	11/7/2013	1.61
11/19/2013	100.14	11/8/2013	1.6
11/20/2013	100.02	11/12/2013	1.59
11/21/2013	100.95	11/13/2013	1.6
11/22/2013	101.29	11/14/2013	1.61
11/25/2013	101.7	11/15/2013	1.61
11/26/2013	101.38	11/18/2013	1.61
11/27/2013	102.18	11/19/2013	1.61
11/29/2013	102.45	11/20/2013	1.62
12/2/2013	103.04	11/21/2013	1.62
12/3/2013	102.36	11/22/2013	1.62
12/4/2013	102.48	11/25/2013	1.61
12/5/2013	101.82	11/26/2013	1.62
12/6/2013	102.88	11/27/2013	1.63

12/9/2013	103.22	11/29/2013	1.64
12/10/2013	102.8	12/2/2013	1.64
12/11/2013	102.38	12/3/2013	1.64
12/12/2013	103.11	12/4/2013	1.64
12/13/2013	103.28	12/5/2013	1.63
12/16/2013	102.91	12/6/2013	1.63
12/17/2013	102.63	12/9/2013	1.64
12/18/2013	103.18	12/10/2013	1.64
12/19/2013	104.16	12/11/2013	1.64
12/20/2013	104.07	12/12/2013	1.63
12/23/2013	104.06	12/13/2013	1.63
12/24/2013	104.26	12/16/2013	1.63
12/26/2013	104.72	12/17/2013	1.63
12/27/2013	105.05	12/18/2013	1.64
12/30/2013	105	12/19/2013	1.64
12/31/2013	105.25	12/20/2013	1.64
1/2/2014	104.84	12/23/2013	1.64
1/3/2014	104.46	12/24/2013	1.64
1/6/2014	104.38	12/26/2013	1.64
1/7/2014	104.54	12/27/2013	1.65
1/8/2014	104.87	12/30/2013	1.65
1/9/2014	104.74	12/31/2013	1.66
1/10/2014	104.06	1/2/2014	1.64
1/13/2014	103.31	1/3/2014	1.64
1/14/2014	103.8	1/6/2014	1.64
1/15/2014	104.42	1/7/2014	1.64
1/16/2014	104.32	1/8/2014	1.65
1/17/2014	104.32	1/9/2014	1.65
1/21/2014	104.14	1/10/2014	1.65
1/22/2014	104.36	1/13/2014	1.64
1/23/2014	103.65	1/14/2014	1.65
1/24/2014	102.41	1/15/2014	1.64
1/27/2014	102.26	1/16/2014	1.63
1/28/2014	102.8	1/17/2014	1.64
1/29/2014	102.2	1/21/2014	1.65
1/30/2014	102.83	1/22/2014	1.66
1/31/2014	102.28	1/23/2014	1.66
2/3/2014	101.11	1/24/2014	1.65
2/4/2014	101.62	1/27/2014	1.66
2/5/2014	101.38	1/28/2014	1.66
2/6/2014	101.84	1/29/2014	1.66
2/7/2014	102.32	1/30/2014	1.65
2/10/2014	102.14	1/31/2014	1.65
2/11/2014	102.63	2/3/2014	1.63

2/12/2014	102.48	2/4/2014	1.63
2/13/2014	102.2	2/5/2014	1.63
2/14/2014	101.82	2/6/2014	1.63
2/18/2014	102.31	2/7/2014	1.64
2/19/2014	102.3	2/10/2014	1.64
2/20/2014	102.32	2/11/2014	1.65
2/21/2014	102.71	2/12/2014	1.66
2/24/2014	102.44	2/13/2014	1.66
2/25/2014	102.2	2/14/2014	1.67
2/26/2014	102.36	2/18/2014	1.67
2/27/2014	102.12	2/19/2014	1.67
2/28/2014	102.08	2/20/2014	1.66
3/3/2014	101.36	2/21/2014	1.66
3/4/2014	102.18	2/24/2014	1.66
3/5/2014	102.32	2/25/2014	1.67
3/6/2014	103.03	2/26/2014	1.66
3/7/2014	103.38	2/27/2014	1.67
3/10/2014	103.23	2/28/2014	1.68
3/11/2014	103.18	3/3/2014	1.67
3/12/2014	102.74	3/4/2014	1.67
3/13/2014	102.12	3/5/2014	1.67
3/14/2014	101.46	3/6/2014	1.67
3/17/2014	101.62	3/7/2014	1.67
3/18/2014	101.37	3/10/2014	1.66
3/19/2014	101.54	3/11/2014	1.66
3/20/2014	102.39	3/12/2014	1.66
3/21/2014	102.38	3/13/2014	1.67
3/24/2014	102.21	3/14/2014	1.66
3/25/2014	102.32	3/17/2014	1.66
3/26/2014	102.3	3/18/2014	1.66
3/27/2014	102.1	3/19/2014	1.66
3/28/2014	102.92	3/20/2014	1.65
3/31/2014	102.98	3/21/2014	1.65
4/1/2014	103.52	3/24/2014	1.65
4/2/2014	103.82	3/25/2014	1.65
4/3/2014	103.94	3/26/2014	1.66
4/4/2014	103.39	3/27/2014	1.66
4/7/2014	103.04	3/28/2014	1.66
4/8/2014	102.12	3/31/2014	1.67
4/9/2014	101.85	4/1/2014	1.66
4/10/2014	101.43	4/2/2014	1.66
4/11/2014	101.56	4/3/2014	1.66
4/14/2014	101.81	4/4/2014	1.66
4/15/2014	101.6	4/7/2014	1.66

4/16/2014	102.3	4/8/2014	1.67
4/17/2014	102.22	4/9/2014	1.68
4/18/2014	102.43	4/10/2014	1.68
4/21/2014	102.56	4/11/2014	1.67
4/22/2014	102.6	4/14/2014	1.67
4/23/2014	102.26	4/15/2014	1.67
4/24/2014	102.34	4/16/2014	1.68
4/25/2014	102.12	4/17/2014	1.68
4/28/2014	102.46	4/18/2014	1.68
4/29/2014	102.57	4/21/2014	1.68
4/30/2014	102.14	4/22/2014	1.68
5/1/2014	102.3	4/23/2014	1.68
5/2/2014	102.34	4/24/2014	1.68
5/5/2014	102.06	4/25/2014	1.68
5/6/2014	101.57	4/28/2014	1.68
5/7/2014	101.72	4/29/2014	1.68
5/8/2014	101.66	4/30/2014	1.69
5/9/2014	101.74	5/1/2014	1.69
5/12/2014	102.1	5/2/2014	1.69
5/13/2014	102.2	5/5/2014	1.69
5/14/2014	101.75	5/6/2014	1.7
5/15/2014	101.44	5/7/2014	1.7
5/16/2014	101.5	5/8/2014	1.69
5/19/2014	101.26	5/9/2014	1.68
5/20/2014	101.26	5/12/2014	1.69
5/21/2014	101.44	5/13/2014	1.68
5/22/2014	101.76	5/14/2014	1.68
5/23/2014	101.88	5/15/2014	1.68
5/27/2014	102.14	5/16/2014	1.68
5/28/2014	101.78	5/19/2014	1.68
5/29/2014	101.58	5/20/2014	1.68
5/30/2014	101.77	5/21/2014	1.69
6/2/2014	102.3	5/22/2014	1.69
6/3/2014	102.42	5/23/2014	1.68
6/4/2014	102.69	5/27/2014	1.68
6/5/2014	102.44	5/28/2014	1.67
6/6/2014	102.5	5/29/2014	1.67
6/9/2014	102.52	5/30/2014	1.68
6/10/2014	102.37	6/2/2014	1.68
6/11/2014	101.94	6/3/2014	1.68
6/12/2014	101.83	6/4/2014	1.67
6/13/2014	102.06	6/5/2014	1.68
6/16/2014	101.82	6/6/2014	1.68
6/17/2014	102.18	6/9/2014	1.68

6/18/2014	102.16	6/10/2014	1.68
6/19/2014	101.84	6/11/2014	1.68
6/20/2014	102.14	6/12/2014	1.69
6/23/2014	101.9	6/13/2014	1.7
6/24/2014	102.13	6/16/2014	1.7
6/25/2014	101.75	6/17/2014	1.7
6/26/2014	101.66	6/18/2014	1.7
6/27/2014	101.39	6/19/2014	1.7
6/30/2014	101.28	6/20/2014	1.7
7/1/2014	101.51	6/23/2014	1.7
7/2/2014	101.76	6/24/2014	1.7
7/3/2014	102.19	6/25/2014	1.7
7/7/2014	101.84	6/26/2014	1.7
7/8/2014	101.53	6/27/2014	1.7
7/9/2014	101.7	6/30/2014	1.71
7/10/2014	101.26	7/1/2014	1.71
7/11/2014	101.33	7/2/2014	1.72
7/14/2014	101.58	7/3/2014	1.72
7/15/2014	101.62	7/7/2014	1.71
7/16/2014	101.69	7/8/2014	1.71
7/17/2014	101.3	7/9/2014	1.71
7/18/2014	101.37	7/10/2014	1.71
7/21/2014	101.34	7/11/2014	1.71
7/22/2014	101.54	7/14/2014	1.71
7/23/2014	101.5	7/15/2014	1.71
7/24/2014	101.82	7/16/2014	1.71
7/25/2014	101.81	7/17/2014	1.71
7/28/2014	101.82	7/18/2014	1.71
7/29/2014	102.12	7/21/2014	1.71
7/30/2014	102.9	7/22/2014	1.71
7/31/2014	102.75	7/23/2014	1.7
8/1/2014	102.45	7/24/2014	1.7
8/4/2014	102.47	7/25/2014	1.7
8/5/2014	102.77	7/28/2014	1.7
8/6/2014	102.34	7/29/2014	1.69
8/7/2014	102.06	7/30/2014	1.69
8/8/2014	101.91	7/31/2014	1.69
8/11/2014	102.14	8/1/2014	1.68
8/12/2014	102.22	8/4/2014	1.68
8/13/2014	102.48	8/5/2014	1.69
8/14/2014	102.44	8/6/2014	1.68
8/15/2014	102.19	8/7/2014	1.68
8/18/2014	102.54	8/8/2014	1.68
8/19/2014	102.86	8/11/2014	1.68

8/20/2014	103.36	8/12/2014	1.68
8/21/2014	103.78	8/13/2014	1.67
8/22/2014	103.97	8/14/2014	1.67
8/25/2014	103.96	8/15/2014	1.67
8/26/2014	104.12	8/18/2014	1.67
8/27/2014	103.98	8/19/2014	1.66
8/28/2014	103.78	8/20/2014	1.66
8/29/2014	104	8/21/2014	1.66
9/2/2014	105.1	8/22/2014	1.66
9/3/2014	104.88	8/25/2014	1.66
9/4/2014	105.22	8/26/2014	1.66
9/5/2014	104.94	8/27/2014	1.66
9/8/2014	105.65	8/28/2014	1.66
9/9/2014	106.32	8/29/2014	1.66
9/10/2014	106.76	9/2/2014	1.65
9/11/2014	106.87	9/3/2014	1.65
9/12/2014	107.24	9/4/2014	1.63
9/15/2014	107.18	9/5/2014	1.63
9/16/2014	106.91	9/8/2014	1.61
9/17/2014	107.58	9/9/2014	1.61
9/18/2014	108.69	9/10/2014	1.61
9/19/2014	108.96	9/11/2014	1.62
9/22/2014	108.88	9/12/2014	1.62
9/23/2014	108.82	9/15/2014	1.62
9/24/2014	108.92	9/16/2014	1.63
9/25/2014	108.7	9/17/2014	1.63
9/26/2014	109.32	9/18/2014	1.64
9/29/2014	109.34	9/19/2014	1.63
9/30/2014	109.66	9/22/2014	1.63
10/1/2014	109.3	9/23/2014	1.64
10/2/2014	108.1	9/24/2014	1.63
10/3/2014	109.7	9/25/2014	1.63
10/6/2014	109.08	9/26/2014	1.63
10/7/2014	108.3	9/29/2014	1.63
10/8/2014	108.41	9/30/2014	1.62
10/9/2014	108	10/1/2014	1.62
10/10/2014	107.83	10/2/2014	1.61
10/14/2014	107.15	10/3/2014	1.6
10/15/2014	106.06	10/6/2014	1.6
10/16/2014	105.98	10/7/2014	1.61
10/17/2014	106.72	10/8/2014	1.61
10/20/2014	106.87	10/9/2014	1.61
10/21/2014	106.7	10/10/2014	1.6
10/22/2014	107.32	10/14/2014	1.59

10/23/2014	108.16	10/15/2014	1.6
10/24/2014	108.06	10/16/2014	1.61
10/27/2014	107.71	10/17/2014	1.61
10/28/2014	108	10/20/2014	1.61
10/29/2014	108.1	10/21/2014	1.61
10/30/2014	108.94	10/22/2014	1.61
10/31/2014	112.09	10/23/2014	1.6
11/3/2014	113.92	10/24/2014	1.61
11/4/2014	113.44	10/27/2014	1.61
11/5/2014	114.62	10/28/2014	1.62
11/6/2014	114.87	10/29/2014	1.61
11/7/2014	114.73	10/30/2014	1.6
11/10/2014	114.78	10/31/2014	1.6
11/12/2014	115.42	11/3/2014	1.6
11/13/2014	115.63	11/4/2014	1.6
11/14/2014	116.52	11/5/2014	1.6
11/17/2014	116.44	11/6/2014	1.59
11/18/2014	116.76	11/7/2014	1.58
11/19/2014	117.7	11/10/2014	1.59
11/20/2014	118.14	11/12/2014	1.58
11/21/2014	117.74	11/13/2014	1.57
11/24/2014	118.39	11/14/2014	1.57
11/25/2014	117.99	11/17/2014	1.56
11/26/2014	117.6	11/18/2014	1.56
11/28/2014	118.7	11/19/2014	1.57
12/1/2014	118.14	11/20/2014	1.57
12/2/2014	119.1	11/21/2014	1.57
12/3/2014	119.82	11/24/2014	1.57
12/4/2014	119.67	11/25/2014	1.57
12/5/2014	121.38	11/26/2014	1.58
12/8/2014	120.89	11/28/2014	1.56
12/9/2014	118.87	12/1/2014	1.57
12/10/2014	118.5	12/2/2014	1.57
12/11/2014	119.4	12/3/2014	1.57
12/12/2014	118.22	12/4/2014	1.57
12/15/2014	117.75	12/5/2014	1.56
12/16/2014	117.28	12/8/2014	1.56
12/17/2014	117.64	12/9/2014	1.57
12/18/2014	118.84	12/10/2014	1.57
12/19/2014	119.56	12/11/2014	1.57
12/22/2014	119.84	12/12/2014	1.57
12/23/2014	120.68	12/15/2014	1.57
12/24/2014	120.45	12/16/2014	1.57
12/29/2014	120.57	12/17/2014	1.57

12/30/2014	119.34	12/18/2014	1.57
12/31/2014	119.85	12/19/2014	1.56
1/2/2015	120.2	12/22/2014	1.56
1/5/2015	119.64	12/23/2014	1.55
1/6/2015	118.26	12/24/2014	1.55
1/7/2015	119.52	12/29/2014	1.55
1/8/2015	119.51	12/30/2014	1.56
1/9/2015	118.66	12/31/2014	1.56
1/12/2015	118.32	1/2/2015	1.54
1/13/2015	118.16	1/5/2015	1.52
1/14/2015	116.78	1/6/2015	1.52
1/15/2015	116.95	1/7/2015	1.51
1/16/2015	117.45	1/8/2015	1.51
1/20/2015	118.48	1/9/2015	1.52
1/21/2015	117.86	1/12/2015	1.52
1/22/2015	117.92	1/13/2015	1.52
1/23/2015	117.8	1/14/2015	1.52
1/26/2015	118.38	1/15/2015	1.52
1/27/2015	117.62	1/16/2015	1.51
1/28/2015	117.74	1/20/2015	1.52
1/29/2015	118.31	1/21/2015	1.51
1/30/2015	117.44	1/22/2015	1.51
2/2/2015	117.33	1/23/2015	1.5
2/3/2015	117.48	1/26/2015	1.51
2/4/2015	117.58	1/27/2015	1.52
2/5/2015	117.4	1/28/2015	1.52
2/6/2015	119.16	1/29/2015	1.5
2/9/2015	118.7	1/30/2015	1.5
2/10/2015	119.32	2/2/2015	1.5
2/11/2015	120.38	2/3/2015	1.51
2/12/2015	118.72	2/4/2015	1.52
2/13/2015	118.7	2/5/2015	1.53
2/17/2015	118.99	2/6/2015	1.52
2/18/2015	119.19	2/9/2015	1.52
2/19/2015	118.84	2/10/2015	1.53
2/20/2015	118.68	2/11/2015	1.52
2/23/2015	118.88	2/12/2015	1.54
2/24/2015	119.13	2/13/2015	1.54
2/25/2015	118.88	2/17/2015	1.53
2/26/2015	119.36	2/18/2015	1.54
2/27/2015	119.72	2/19/2015	1.55
3/2/2015	120.06	2/20/2015	1.54
3/3/2015	119.47	2/23/2015	1.55
3/4/2015	119.76	2/24/2015	1.54

3/5/2015	120.22	2/25/2015	1.55
3/6/2015	120.93	2/26/2015	1.54
3/9/2015	121.17	2/27/2015	1.54
3/10/2015	121.2	3/2/2015	1.54
3/11/2015	121.5	3/3/2015	1.54
3/12/2015	121.28	3/4/2015	1.53
3/13/2015	121.17	3/5/2015	1.52
3/16/2015	121.3	3/6/2015	1.51
3/17/2015	121.28	3/9/2015	1.51
3/18/2015	120.92	3/10/2015	1.51
3/19/2015	120.9	3/11/2015	1.49
3/20/2015	120.28	3/12/2015	1.49
3/23/2015	119.74	3/13/2015	1.48
3/24/2015	119.9	3/16/2015	1.48
3/25/2015	119.37	3/17/2015	1.47
3/26/2015	119.01	3/18/2015	1.47
3/27/2015	119.15	3/19/2015	1.47
3/30/2015	120.11	3/20/2015	1.49
3/31/2015	119.96	3/23/2015	1.49
4/1/2015	119.62	3/24/2015	1.49
4/2/2015	119.74	3/25/2015	1.49
4/3/2015	118.96	3/26/2015	1.48
4/6/2015	119.05	3/27/2015	1.49
4/7/2015	120.36	3/30/2015	1.48
4/8/2015	119.96	3/31/2015	1.49
4/9/2015	120.32	4/1/2015	1.48
4/10/2015	120.29	4/2/2015	1.48
4/13/2015	120.32	4/3/2015	1.49
4/14/2015	119.26	4/6/2015	1.5
4/15/2015	119.23	4/7/2015	1.49
4/16/2015	119.18	4/8/2015	1.49
4/17/2015	119.02	4/9/2015	1.47
4/20/2015	119.27	4/10/2015	1.46
4/21/2015	119.45	4/13/2015	1.47
4/22/2015	119.9	4/14/2015	1.48
4/23/2015	119.69	4/15/2015	1.48
4/24/2015	118.98	4/16/2015	1.49
4/27/2015	119.12	4/17/2015	1.49
4/28/2015	118.8	4/20/2015	1.49
4/29/2015	118.83	4/21/2015	1.49
4/30/2015	119.86	4/22/2015	1.5
5/1/2015	120.21	4/23/2015	1.5
5/4/2015	120.25	4/24/2015	1.52
5/5/2015	119.87	4/27/2015	1.52

5/6/2015	119.42	4/28/2015	1.53
5/7/2015	119.74	4/29/2015	1.55
5/8/2015	119.78	4/30/2015	1.53
5/11/2015	120.05	5/1/2015	1.51
5/12/2015	119.8	5/4/2015	1.51
5/13/2015	119.09	5/5/2015	1.52
5/14/2015	119.2	5/6/2015	1.52
5/15/2015	119.36	5/7/2015	1.52
5/18/2015	119.82	5/8/2015	1.55
5/19/2015	120.58	5/11/2015	1.56
5/20/2015	121.28	5/12/2015	1.57
5/21/2015	121.06	5/13/2015	1.57
5/22/2015	121.45	5/14/2015	1.58
5/26/2015	123.08	5/15/2015	1.58
5/27/2015	123.76	5/18/2015	1.57
5/28/2015	124.18	5/19/2015	1.55
5/29/2015	123.98	5/20/2015	1.55
6/1/2015	124.64	5/21/2015	1.57
6/2/2015	124.19	5/22/2015	1.55
6/3/2015	124.06	5/26/2015	1.54
6/4/2015	124.56	5/27/2015	1.53
6/5/2015	125.58	5/28/2015	1.53
6/8/2015	125.08	5/29/2015	1.53
6/9/2015	124.16	6/1/2015	1.52
6/10/2015	122.72	6/2/2015	1.53
6/11/2015	123.62	6/3/2015	1.54
6/12/2015	123.23	6/4/2015	1.54
6/15/2015	123.38	6/5/2015	1.53
6/16/2015	123.39	6/8/2015	1.53
6/17/2015	124.25	6/9/2015	1.54
6/18/2015	122.87	6/10/2015	1.55
6/19/2015	122.7	6/11/2015	1.55
6/22/2015	123.28	6/12/2015	1.56
6/23/2015	123.71	6/15/2015	1.56
6/24/2015	124.24	6/16/2015	1.56
6/25/2015	123.63	6/17/2015	1.57
6/26/2015	123.92	6/18/2015	1.59
6/29/2015	122.5	6/19/2015	1.59
6/30/2015	122.1	6/22/2015	1.58
7/1/2015	123.02	6/23/2015	1.58
7/2/2015	123.14	6/24/2015	1.57
7/6/2015	122.53	6/25/2015	1.57
7/7/2015	122.16	6/26/2015	1.57
7/8/2015	120.54	6/29/2015	1.58

7/9/2015	121.22	6/30/2015	1.57
7/10/2015	122.75	7/1/2015	1.56
7/13/2015	123.35	7/2/2015	1.56
7/14/2015	123.39	7/6/2015	1.56
7/15/2015	123.89	7/7/2015	1.54
7/16/2015	124.04	7/8/2015	1.54
7/17/2015	124	7/9/2015	1.54
7/20/2015	124.24	7/10/2015	1.55
7/21/2015	123.93	7/13/2015	1.55
7/22/2015	124.08	7/14/2015	1.56
7/23/2015	123.88	7/15/2015	1.56
7/24/2015	123.74	7/16/2015	1.56
7/27/2015	123.24	7/17/2015	1.56
7/28/2015	123.52	7/20/2015	1.56
7/29/2015	123.86	7/21/2015	1.56
7/30/2015	124.38	7/22/2015	1.56
7/31/2015	123.94	7/23/2015	1.55
8/3/2015	123.98	7/24/2015	1.55
8/4/2015	124	7/27/2015	1.56
8/5/2015	124.84	7/28/2015	1.56
8/6/2015	124.6	7/29/2015	1.56
8/7/2015	124.27	7/30/2015	1.56
8/10/2015	124.55	7/31/2015	1.56
8/11/2015	124.9	8/3/2015	1.56
8/12/2015	123.87	8/4/2015	1.56
8/13/2015	124.32	8/5/2015	1.56
8/14/2015	124.27	8/6/2015	1.55
8/17/2015	124.33	8/7/2015	1.55
8/18/2015	124.39	8/10/2015	1.55
8/19/2015	124.1	8/11/2015	1.56
8/20/2015	123.54	8/12/2015	1.56
8/21/2015	122.11	8/13/2015	1.56
8/24/2015	118.56	8/14/2015	1.56
8/25/2015	119.91	8/17/2015	1.56
8/26/2015	119.07	8/18/2015	1.57
8/27/2015	120.89	8/19/2015	1.56
8/28/2015	121.32	8/20/2015	1.57
8/31/2015	121.26	8/21/2015	1.57
9/1/2015	119.94	8/24/2015	1.57
9/2/2015	120	8/25/2015	1.57
9/3/2015	120.2	8/26/2015	1.55
9/4/2015	119.05	8/27/2015	1.54
9/8/2015	119.72	8/28/2015	1.54
9/9/2015	120.94	8/31/2015	1.54

9/10/2015	120.71	9/1/2015	1.53
9/11/2015	120.66	9/2/2015	1.53
9/14/2015	119.92	9/3/2015	1.53
9/15/2015	120.3	9/4/2015	1.52
9/16/2015	120.62	9/8/2015	1.54
9/17/2015	120.9	9/9/2015	1.54
9/18/2015	119.85	9/10/2015	1.55
9/21/2015	120.46	9/11/2015	1.54
9/22/2015	120.04	9/14/2015	1.54
9/23/2015	120.12	9/15/2015	1.54
9/24/2015	119.54	9/16/2015	1.55
9/25/2015	120.74	9/17/2015	1.55
9/28/2015	119.82	9/18/2015	1.56
9/29/2015	119.76	9/21/2015	1.55
9/30/2015	119.81	9/22/2015	1.54
10/1/2015	119.58	9/23/2015	1.52
10/2/2015	119.42	9/24/2015	1.53
10/5/2015	120.36	9/25/2015	1.52
10/6/2015	120.18	9/28/2015	1.52
10/7/2015	119.9	9/29/2015	1.52
10/8/2015	119.94	9/30/2015	1.51
10/9/2015	120.3	10/1/2015	1.52
10/13/2015	119.8	10/2/2015	1.52
10/14/2015	119.21	10/5/2015	1.52
10/15/2015	118.26	10/6/2015	1.52
10/16/2015	119.6	10/7/2015	1.53
10/19/2015	119.5	10/8/2015	1.53
10/20/2015	119.79	10/9/2015	1.53
10/21/2015	119.91	10/13/2015	1.52
10/22/2015	120.5	10/14/2015	1.54
10/23/2015	121.2	10/15/2015	1.55
10/26/2015	120.87	10/16/2015	1.54
10/27/2015	120.29	10/19/2015	1.55
10/28/2015	120.56	10/20/2015	1.55
10/29/2015	121.14	10/21/2015	1.55
10/30/2015	120.7	10/22/2015	1.54
11/2/2015	120.7	10/23/2015	1.53
11/3/2015	121.2	10/26/2015	1.54
11/4/2015	121.52	10/27/2015	1.53
11/5/2015	121.71	10/28/2015	1.53
11/6/2015	123.2	10/29/2015	1.53
11/9/2015	123.04	10/30/2015	1.54
11/10/2015	123.22	11/2/2015	1.54
11/12/2015	122.84	11/3/2015	1.54

11/13/2015	122.93	11/4/2015	1.54
11/16/2015	123.11	11/5/2015	1.52
11/17/2015	123.48	11/6/2015	1.51
11/18/2015	123.51	11/9/2015	1.51
11/19/2015	122.71	11/10/2015	1.51
11/20/2015	122.8	11/12/2015	1.52
11/23/2015	123.02	11/13/2015	1.52
11/24/2015	122.47	11/16/2015	1.52
11/25/2015	122.7	11/17/2015	1.52
11/27/2015	122.84	11/18/2015	1.52
11/30/2015	123.22	11/19/2015	1.53
12/1/2015	122.88	11/20/2015	1.52
12/2/2015	123.52	11/23/2015	1.51
12/3/2015	123.06	11/24/2015	1.51
12/4/2015	123.1	11/25/2015	1.51
12/7/2015	123.31	11/27/2015	1.5
12/8/2015	123	11/30/2015	1.5
12/9/2015	121.86	12/1/2015	1.51
12/10/2015	121.44	12/2/2015	1.49
12/11/2015	120.94	12/3/2015	1.51
12/14/2015	120.57	12/4/2015	1.51
12/15/2015	121.66	12/7/2015	1.51
12/16/2015	121.88	12/8/2015	1.5
12/17/2015	122.75	12/9/2015	1.52
12/18/2015	121.2	12/10/2015	1.52
12/21/2015	120.99	12/11/2015	1.52
12/22/2015	120.94	12/14/2015	1.51
12/23/2015	120.94	12/15/2015	1.5
12/24/2015	120.32	12/16/2015	1.5
12/28/2015	120.3	12/17/2015	1.49
12/29/2015	120.44	12/18/2015	1.49
12/30/2015	120.6	12/21/2015	1.49
12/31/2015	120.27	12/22/2015	1.48
1/4/2016	119.3	12/23/2015	1.49
1/5/2016	118.95	12/24/2015	1.49
1/6/2016	118.54	12/28/2015	1.49
1/7/2016	118	12/29/2015	1.48
1/8/2016	117.74	12/30/2015	1.48
1/11/2016	117.48	12/31/2015	1.47
1/12/2016	117.78	1/4/2016	1.47
1/13/2016	118.06	1/5/2016	1.47
1/14/2016	118.03	1/6/2016	1.46
1/15/2016	116.78	1/7/2016	1.46
1/19/2016	117.66	1/8/2016	1.45

1/20/2016	116.38	1/11/2016	1.46
1/21/2016	117.61	1/12/2016	1.44
1/22/2016	118.37	1/13/2016	1.45
1/25/2016	118.55	1/14/2016	1.44
1/26/2016	118.5	1/15/2016	1.43
1/27/2016	118.9	1/19/2016	1.42
1/28/2016	118.61	1/20/2016	1.42
1/29/2016	121.05	1/21/2016	1.42
2/1/2016	121.06	1/22/2016	1.43
2/2/2016	120.27	1/25/2016	1.42
2/3/2016	117.92	1/26/2016	1.43
2/4/2016	116.75	1/27/2016	1.43
2/5/2016	116.99	1/28/2016	1.44
2/8/2016	115.7	1/29/2016	1.42
2/9/2016	114.8	2/1/2016	1.44
2/10/2016	114.03	2/2/2016	1.44
2/11/2016	111.72	2/3/2016	1.46
2/12/2016	112.96	2/4/2016	1.46
2/16/2016	113.9	2/5/2016	1.45
2/17/2016	114.14	2/8/2016	1.44
2/18/2016	113.62	2/9/2016	1.45
2/19/2016	112.42	2/10/2016	1.45
2/22/2016	113.12	2/11/2016	1.44
2/23/2016	112.17	2/12/2016	1.45
2/24/2016	111.36	2/16/2016	1.43
2/25/2016	112.7	2/17/2016	1.43
2/26/2016	113.78	2/18/2016	1.43
2/29/2016	112.9	2/19/2016	1.43
3/1/2016	113.94	2/22/2016	1.42
3/2/2016	113.81	2/23/2016	1.4
3/3/2016	113.53	2/24/2016	1.39
3/4/2016	113.91	2/25/2016	1.39
3/7/2016	113.6	2/26/2016	1.39
3/8/2016	112.58	2/29/2016	1.39
3/9/2016	113.06	3/1/2016	1.39
3/10/2016	113.1	3/2/2016	1.41
3/11/2016	113.66	3/3/2016	1.42
3/14/2016	113.59	3/4/2016	1.42
3/15/2016	112.88	3/7/2016	1.43
3/16/2016	113.69	3/8/2016	1.42
3/17/2016	111.3	3/9/2016	1.42
3/18/2016	111.38	3/10/2016	1.43
3/21/2016	111.62	3/11/2016	1.44
3/22/2016	111.82	3/14/2016	1.43

3/23/2016	112.63	3/15/2016	1.42
3/24/2016	112.64	3/16/2016	1.41
3/25/2016	113.05	3/17/2016	1.45
3/28/2016	113.29	3/18/2016	1.45
3/29/2016	113.33	3/21/2016	1.44
3/30/2016	112.6	3/22/2016	1.42
3/31/2016	112.42	3/23/2016	1.41
4/1/2016	112.06	3/24/2016	1.41
4/4/2016	111.18	3/25/2016	1.41
4/5/2016	110.26	3/28/2016	1.43
4/6/2016	109.63	3/29/2016	1.43
4/7/2016	107.98	3/30/2016	1.44
4/8/2016	108.36	3/31/2016	1.44
4/11/2016	107.96	4/1/2016	1.42
4/12/2016	108.54	4/4/2016	1.43
4/13/2016	109.21	4/5/2016	1.41
4/14/2016	109.2	4/6/2016	1.42
4/15/2016	108.76	4/7/2016	1.41
4/18/2016	108.85	4/8/2016	1.41
4/19/2016	109.16	4/11/2016	1.42
4/20/2016	109.51	4/12/2016	1.42
4/21/2016	109.41	4/13/2016	1.42
4/22/2016	111.5	4/14/2016	1.41
4/25/2016	111.08	4/15/2016	1.42
4/26/2016	111.23	4/18/2016	1.43
4/27/2016	111.26	4/19/2016	1.44
4/28/2016	108.55	4/20/2016	1.44
4/29/2016	106.9	4/21/2016	1.43
5/16/2016	108.89	4/22/2016	1.44
5/17/2016	109.02	4/25/2016	1.45
5/18/2016	109.65	4/26/2016	1.46
5/19/2016	109.81	4/27/2016	1.46
5/20/2016	110.52	4/28/2016	1.46
5/23/2016	109.47	4/29/2016	1.46
5/24/2016	110	5/16/2016	1.4411
5/25/2016	110.22	5/17/2016	1.4485
5/26/2016	109.74	5/18/2016	1.4615
5/27/2016	109.86	5/19/2016	1.4608
5/31/2016	110.75	5/20/2016	1.4513
6/1/2016	109.55	5/23/2016	1.4444
6/2/2016	108.75	5/24/2016	1.4623
6/3/2016	106.88	5/25/2016	1.4694
6/6/2016	107.33	5/26/2016	1.4673
6/7/2016	107.3	5/27/2016	1.4644

6/8/2016	106.99	5/31/2016	1.453
6/9/2016	107.1	6/1/2016	1.4395
6/10/2016	106.97	6/2/2016	1.4419
6/13/2016	106.26	6/3/2016	1.4521
6/14/2016	106.11	6/6/2016	1.445
6/15/2016	106.01	6/7/2016	1.4564
6/16/2016	104.26	6/8/2016	1.4504
6/17/2016	104.16	6/9/2016	1.4458
6/20/2016	103.94	6/10/2016	1.4257
6/21/2016	104.75	6/13/2016	1.427
6/22/2016	104.41	6/14/2016	1.4114
6/23/2016	106.16	6/15/2016	1.4204
6/24/2016	102.22	6/16/2016	1.4203
6/27/2016	102	6/17/2016	1.4358
6/28/2016	102.75	6/20/2016	1.4698
6/29/2016	102.83	6/21/2016	1.4652
6/30/2016	103.2	6/22/2016	1.4707
7/1/2016	102.52	6/23/2016	1.4877
7/4/2016	102.56	6/24/2016	1.3679
7/5/2016	101.74	6/27/2016	1.3225
7/6/2016	101.32	6/28/2016	1.3344
7/7/2016	100.77	6/29/2016	1.3429
7/8/2016	100.54	6/30/2016	1.3311
7/11/2016	102.8	7/1/2016	1.3267
7/12/2016	104.69	7/4/2016	1.3287
7/13/2016	104.49	7/5/2016	1.3022
7/14/2016	105.35	7/6/2016	1.2931
7/15/2016	104.88	7/7/2016	1.2908
7/18/2016	106.16	7/8/2016	1.2954
7/19/2016	106.12	7/11/2016	1.2998
7/20/2016	106.89	7/12/2016	1.3247
7/21/2016	105.82	7/13/2016	1.3147
7/22/2016	106.13	7/14/2016	1.3343
7/25/2016	105.81	7/15/2016	1.3192
7/26/2016	104.66	7/18/2016	1.3255
7/27/2016	105.4	7/19/2016	1.3111
7/28/2016	105.27	7/20/2016	1.3208
7/29/2016	102.06	7/21/2016	1.3233
8/1/2016	102.39	7/22/2016	1.3109
8/2/2016	100.89	7/25/2016	1.314
8/3/2016	101.24	7/26/2016	1.313
8/4/2016	101.22	7/27/2016	1.3223
8/5/2016	101.82	7/28/2016	1.3164
8/8/2016	102.45	7/29/2016	1.323

8/9/2016	101.88	8/1/2016	1.3179
8/10/2016	101.29	8/2/2016	1.3357
8/11/2016	101.96	8/3/2016	1.3325
8/12/2016	101.3	8/4/2016	1.3107
8/15/2016	101.26	8/5/2016	1.3073
8/16/2016	100.31	8/8/2016	1.304
8/17/2016	100.28	8/9/2016	1.3003
8/18/2016	99.89	8/10/2016	1.301
8/19/2016	100.22	8/11/2016	1.2956
8/22/2016	100.33	8/12/2016	1.292
8/23/2016	100.24	8/15/2016	1.288
8/24/2016	100.45	8/16/2016	1.3046
8/25/2016	100.53	8/17/2016	1.3042
8/26/2016	101.84	8/18/2016	1.3168
8/29/2016	101.92	8/19/2016	1.3075
8/30/2016	102.96	8/22/2016	1.3137
8/31/2016	103.43	8/23/2016	1.3198
9/1/2016	103.23	8/24/2016	1.3232
9/2/2016	103.92	8/25/2016	1.3192
9/5/2016	103.43	8/26/2016	1.3137
9/6/2016	102.02	8/29/2016	1.3106
9/7/2016	101.74	8/30/2016	1.308
9/8/2016	102.49	8/31/2016	1.3138
9/9/2016	102.69	9/1/2016	1.3268
9/12/2016	101.85	9/2/2016	1.3294
9/13/2016	102.56	9/5/2016	1.3304
9/14/2016	102.43	9/6/2016	1.344
9/15/2016	102.1	9/7/2016	1.3341
9/16/2016	102.29	9/8/2016	1.3295
9/19/2016	101.93	9/9/2016	1.3267
9/20/2016	101.7	9/12/2016	1.3337
9/21/2016	100.32	9/13/2016	1.3193
9/22/2016	100.76	9/14/2016	1.3235
9/23/2016	101.02	9/15/2016	1.3239
9/26/2016	100.33	9/16/2016	1.3002
9/27/2016	100.43	9/19/2016	1.303
9/28/2016	100.69	9/20/2016	1.2988
9/29/2016	101.03	9/21/2016	1.3032
9/30/2016	101.35	9/22/2016	1.3078
10/3/2016	101.65	9/23/2016	1.2966
10/4/2016	102.9	9/26/2016	1.2975
10/5/2016	103.5	9/27/2016	1.3023
10/6/2016	103.95	9/28/2016	1.3019
10/7/2016	102.98	9/29/2016	1.2968

10/10/2016	103.61	9/30/2016	1.2972
10/11/2016	103.51	10/3/2016	1.2842
10/12/2016	104.21	10/4/2016	1.2728
10/13/2016	103.71	10/5/2016	1.2749
10/14/2016	104.18	10/6/2016	1.2616
10/17/2016	103.89	10/7/2016	1.2434
10/18/2016	103.87	10/10/2016	1.2362
10/19/2016	103.44	10/11/2016	1.2123
10/20/2016	103.95	10/12/2016	1.2204
10/21/2016	103.8	10/13/2016	1.2254
10/24/2016	104.18	10/14/2016	1.2191
10/25/2016	104.22	10/17/2016	1.2183
10/26/2016	104.47	10/18/2016	1.2298
10/27/2016	105.29	10/19/2016	1.2285
10/28/2016	104.74	10/20/2016	1.2254
10/31/2016	104.82	10/21/2016	1.2234
11/1/2016	104.15	10/24/2016	1.2238
11/2/2016	103.3	10/25/2016	1.2188
11/3/2016	102.98	10/26/2016	1.2247
11/4/2016	103.12	10/27/2016	1.2164
11/7/2016	104.46	10/28/2016	1.2185
11/8/2016	105.16	10/31/2016	1.2242
11/9/2016	105.67	11/1/2016	1.2243
11/10/2016	106.83	11/2/2016	1.2304
11/11/2016	106.65	11/3/2016	1.2461
11/14/2016	108.42	11/4/2016	1.2517
11/15/2016	109.2	11/7/2016	1.2396
11/16/2016	109.08	11/8/2016	1.2379
11/17/2016	110.12	11/9/2016	1.2406
11/18/2016	110.91	11/10/2016	1.2555
11/21/2016	110.82	11/11/2016	1.2596
11/22/2016	111.14	11/14/2016	1.249
11/23/2016	112.52	11/15/2016	1.2457
11/24/2016	113.33	11/16/2016	1.2443
11/25/2016	113.22	11/17/2016	1.2417
11/28/2016	111.94	11/18/2016	1.2342
11/29/2016	112.38	11/21/2016	1.2494
11/30/2016	114.46	11/22/2016	1.2423
12/1/2016	114.1	11/23/2016	1.2443
12/2/2016	113.51	11/24/2016	1.2451
12/5/2016	113.85	11/25/2016	1.2477
12/6/2016	114.02	11/28/2016	1.2416
12/7/2016	113.77	11/29/2016	1.2493
12/8/2016	114.04	11/30/2016	1.2506

12/9/2016	115.32	12/1/2016	1.2591
12/12/2016	115.02	12/2/2016	1.2729
12/13/2016	115.19	12/5/2016	1.2732
12/14/2016	117.04	12/6/2016	1.2678
12/15/2016	118.18	12/7/2016	1.2626
12/16/2016	117.93	12/8/2016	1.2586
12/19/2016	117.09	12/9/2016	1.2572
12/20/2016	117.86	12/12/2016	1.2679
12/21/2016	117.55	12/13/2016	1.2658
12/22/2016	117.54	12/14/2016	1.2564
12/23/2016	117.33	12/15/2016	1.2418
12/26/2016	117.1	12/16/2016	1.2496
12/27/2016	117.43	12/19/2016	1.2395
12/28/2016	117.26	12/20/2016	1.2368
12/29/2016	116.54	12/21/2016	1.2353
12/30/2016	116.96	12/22/2016	1.2283
1/2/2017	117.55	12/23/2016	1.2282
1/3/2017	117.75	12/26/2016	1.2282
1/4/2017	117.25	12/27/2016	1.2271
1/5/2017	115.35	12/28/2016	1.2226
1/6/2017	117.02	12/29/2016	1.2261
1/9/2017	116.03	12/30/2016	1.234
1/10/2017	115.77	1/2/2017	1.2278
1/11/2017	115.41	1/3/2017	1.2237
1/12/2017	114.72	1/4/2017	1.2323
1/13/2017	114.49	1/5/2017	1.2419
1/16/2017	114.2	1/6/2017	1.2287
1/17/2017	112.62	1/9/2017	1.2163
1/18/2017	114.65	1/10/2017	1.2177
1/19/2017	114.86	1/11/2017	1.2213
1/20/2017	114.62	1/12/2017	1.2162
1/23/2017	112.71	1/13/2017	1.2182
1/24/2017	113.79	1/16/2017	1.2047
1/25/2017	113.28	1/17/2017	1.2414
1/26/2017	114.53	1/18/2017	1.2261
1/27/2017	115.1	1/19/2017	1.2342
1/30/2017	113.77	1/20/2017	1.2375
1/31/2017	112.8	1/23/2017	1.2535
2/1/2017	113.25	1/24/2017	1.252
2/2/2017	112.8	1/25/2017	1.2634
2/3/2017	112.61	1/26/2017	1.2597
2/6/2017	111.74	1/27/2017	1.2555
2/7/2017	112.39	1/30/2017	1.2486
2/8/2017	111.93	1/31/2017	1.2579

2/9/2017	113.25	2/1/2017	1.2659
2/10/2017	113.22	2/2/2017	1.2527
2/13/2017	113.74	2/3/2017	1.2484
2/14/2017	114.26	2/6/2017	1.2469
2/15/2017	114.16	2/7/2017	1.2509
2/16/2017	113.24	2/8/2017	1.2541
2/17/2017	112.84	2/9/2017	1.2497
2/20/2017	113.1	2/10/2017	1.2491
2/21/2017	113.68	2/13/2017	1.2526
2/22/2017	113.31	2/14/2017	1.2468
2/23/2017	112.61	2/15/2017	1.2461
2/24/2017	112.12	2/16/2017	1.2489
2/27/2017	112.7	2/17/2017	1.2412
2/28/2017	112.77	2/20/2017	1.2463
3/1/2017	113.73	2/21/2017	1.2473
3/2/2017	114.41	2/22/2017	1.245
3/3/2017	114.04	2/23/2017	1.2556
3/6/2017	113.89	2/24/2017	1.2462
3/7/2017	113.98	2/27/2017	1.2442
3/8/2017	114.35	2/28/2017	1.238
3/9/2017	114.95	3/1/2017	1.2293
3/10/2017	114.79	3/2/2017	1.2267
3/13/2017	114.88	3/3/2017	1.2291
3/14/2017	114.75	3/6/2017	1.2236
3/15/2017	113.38	3/7/2017	1.22
3/16/2017	113.31	3/8/2017	1.2168
3/17/2017	112.7	3/9/2017	1.2165
3/20/2017	112.55	3/10/2017	1.2167
3/21/2017	111.71	3/13/2017	1.2219
3/22/2017	111.16	3/14/2017	1.2153
3/23/2017	110.94	3/15/2017	1.2291
3/24/2017	111.34	3/16/2017	1.236
3/27/2017	110.66	3/17/2017	1.2396
3/28/2017	111.15	3/20/2017	1.2358
3/29/2017	111.04	3/21/2017	1.2478
3/30/2017	111.92	3/22/2017	1.2485
3/31/2017	111.39	3/23/2017	1.2521
4/3/2017	110.9	3/24/2017	1.2473
4/4/2017	110.74	3/27/2017	1.2559
4/5/2017	110.7	3/28/2017	1.245
4/6/2017	110.81	3/29/2017	1.2434
4/7/2017	111.09	3/30/2017	1.2468
4/10/2017	110.94	3/31/2017	1.255
4/11/2017	109.62	4/3/2017	1.2486

4/12/2017	109.03	4/4/2017	1.244
4/13/2017	109.09	4/5/2017	1.2483
4/14/2017	108.64	4/6/2017	1.247
4/17/2017	108.91	4/7/2017	1.2371
4/18/2017	108.43	4/10/2017	1.2415
4/19/2017	108.86	4/11/2017	1.2491
4/20/2017	109.32	4/12/2017	1.254
4/21/2017	109.09	4/13/2017	1.2503
4/24/2017	109.77	4/14/2017	1.2523
4/25/2017	111.09	4/17/2017	1.2565
4/26/2017	111.06	4/18/2017	1.2841
4/27/2017	111.26	4/19/2017	1.2777
4/28/2017	111.49	4/20/2017	1.2813
5/1/2017	111.84	4/21/2017	1.2817
5/2/2017	111.99	4/24/2017	1.2796
5/3/2017	112.75	4/25/2017	1.2842
5/4/2017	112.46	4/26/2017	1.2848
5/5/2017	112.71	4/27/2017	1.2904
5/8/2017	113.26	4/28/2017	1.2951
5/9/2017	113.98	5/1/2017	1.2886
5/10/2017	114.28	5/2/2017	1.2939
5/11/2017	113.86	5/3/2017	1.2867
5/12/2017	113.38	5/4/2017	1.2923
5/15/2017	113.79	5/5/2017	1.2982
5/16/2017	113.12	5/8/2017	1.294
5/17/2017	110.83	5/9/2017	1.2934
5/18/2017	111.49	5/10/2017	1.2938
5/19/2017	111.26	5/11/2017	1.2886
5/22/2017	111.3	5/12/2017	1.289
5/23/2017	111.78	5/15/2017	1.2896
5/24/2017	111.49	5/16/2017	1.2917
5/25/2017	111.84	5/17/2017	1.297
5/26/2017	111.33	5/18/2017	1.2938
5/29/2017	111.27	5/19/2017	1.3036
5/30/2017	110.85	5/22/2017	1.3
5/31/2017	110.78	5/23/2017	1.2961
6/1/2017	111.37	5/24/2017	1.2972
6/2/2017	110.4	5/25/2017	1.2942
6/5/2017	110.45	5/26/2017	1.2804
6/6/2017	109.41	5/29/2017	1.284
6/7/2017	109.82	5/30/2017	1.2859
6/8/2017	110.02	5/31/2017	1.289
6/9/2017	110.32	6/1/2017	1.2882
6/12/2017	109.95	6/2/2017	1.2888

6/13/2017	110.07	6/5/2017	1.2904
6/14/2017	109.58	6/6/2017	1.2911
6/15/2017	110.93	6/7/2017	1.296
6/16/2017	110.88	6/8/2017	1.2956
6/19/2017	111.53	6/9/2017	1.2746
6/20/2017	111.45	6/12/2017	1.2659
6/21/2017	111.38	6/13/2017	1.2754
6/22/2017	111.33	6/14/2017	1.2751
6/23/2017	111.28	6/15/2017	1.2758
6/26/2017	111.86	6/16/2017	1.2783
6/27/2017	112.35	6/19/2017	1.2737
6/28/2017	112.3	6/20/2017	1.2629
6/29/2017	112.18	6/21/2017	1.2671
6/30/2017	112.39	6/22/2017	1.2682
7/3/2017	113.38	6/23/2017	1.2718
7/4/2017	113.28	6/26/2017	1.2723
7/5/2017	113.26	6/27/2017	1.2814
7/6/2017	113.22	6/28/2017	1.2926
7/7/2017	113.92	6/29/2017	1.3007
7/10/2017	114.04	6/30/2017	1.3025
7/11/2017	113.94	7/3/2017	1.294
7/12/2017	113.17	7/4/2017	1.292
7/13/2017	113.28	7/5/2017	1.2934
7/14/2017	112.53	7/6/2017	1.2971
7/17/2017	112.63	7/7/2017	1.289
7/18/2017	112.07	7/10/2017	1.2881
7/19/2017	111.97	7/11/2017	1.2848
7/20/2017	111.91	7/12/2017	1.2885
7/21/2017	111.13	7/13/2017	1.2939
7/24/2017	111.1	7/14/2017	1.3098
7/25/2017	111.89	7/17/2017	1.3055
7/26/2017	111.18	7/18/2017	1.304
7/27/2017	111.26	7/19/2017	1.3022
7/28/2017	110.68	7/20/2017	1.2973
7/31/2017	110.26	7/21/2017	1.2997
8/1/2017	110.36	7/24/2017	1.3028
8/2/2017	110.72	7/25/2017	1.3025
8/3/2017	110.05	7/26/2017	1.3122
8/4/2017	110.69	7/27/2017	1.3066
8/7/2017	110.75	7/28/2017	1.3136
8/8/2017	110.32	7/31/2017	1.3215
8/9/2017	110.07	8/1/2017	1.3203
8/10/2017	109.2	8/2/2017	1.3223
8/11/2017	109.19	8/3/2017	1.3138

8/14/2017	109.63	8/4/2017	1.304
8/15/2017	110.67	8/7/2017	1.3035
8/16/2017	110.19	8/8/2017	1.2992
8/17/2017	109.57	8/9/2017	1.3004
8/18/2017	109.18	8/10/2017	1.2977
8/21/2017	108.98	8/11/2017	1.3014
8/22/2017	109.57	8/14/2017	1.2964
8/23/2017	109.04	8/15/2017	1.2869
8/24/2017	109.56	8/16/2017	1.2891
8/25/2017	109.36	8/17/2017	1.2868
8/28/2017	109.25	8/18/2017	1.287
8/29/2017	109.71	8/21/2017	1.29
8/30/2017	110.24	8/22/2017	1.2824
8/31/2017	109.98	8/23/2017	1.28
9/1/2017	110.25	8/24/2017	1.2801
9/4/2017	109.72	8/25/2017	1.2882
9/5/2017	108.81	8/28/2017	1.2933
9/6/2017	109.22	8/29/2017	1.2918
9/7/2017	108.45	8/30/2017	1.2925
9/8/2017	107.84	8/31/2017	1.293
9/11/2017	109.39	9/1/2017	1.2951
9/12/2017	110.17	9/4/2017	1.2931
9/13/2017	110.49	9/5/2017	1.3033
9/14/2017	110.24	9/6/2017	1.3043
9/15/2017	110.83	9/7/2017	1.3101
9/18/2017	111.57	9/8/2017	1.32
9/19/2017	111.59	9/11/2017	1.3163
9/20/2017	112.22	9/12/2017	1.3283
9/21/2017	112.48	9/13/2017	1.3211
9/22/2017	111.99	9/14/2017	1.3399
9/25/2017	111.73	9/15/2017	1.3594
9/26/2017	112.24	9/18/2017	1.3495
9/27/2017	112.84	9/19/2017	1.3503
9/28/2017	112.34	9/20/2017	1.3495
9/29/2017	112.51	9/21/2017	1.358
10/2/2017	112.77	9/22/2017	1.3504
10/3/2017	112.85	9/25/2017	1.3466
10/4/2017	112.76	9/26/2017	1.3458
10/5/2017	112.82	9/27/2017	1.3387
10/6/2017	112.65	9/28/2017	1.3442
10/9/2017	112.68	9/29/2017	1.3398
10/10/2017	112.45	10/2/2017	1.3276
10/11/2017	112.5	10/3/2017	1.3237
10/12/2017	112.28	10/4/2017	1.3248

10/13/2017	111.82	10/5/2017	1.3119
10/16/2017	112.19	10/6/2017	1.3066
10/17/2017	112.2	10/9/2017	1.3142
10/18/2017	112.94	10/10/2017	1.3203
10/19/2017	112.54	10/11/2017	1.3223
10/20/2017	113.52	10/12/2017	1.3262
10/23/2017	113.43	10/13/2017	1.3285
10/24/2017	113.9	10/16/2017	1.3251
10/25/2017	113.74	10/17/2017	1.319
10/26/2017	113.98	10/18/2017	1.3205
10/27/2017	113.67	10/19/2017	1.3159
10/30/2017	113.18	10/20/2017	1.319
10/31/2017	113.64	10/23/2017	1.3198
11/1/2017	114.18	10/24/2017	1.3134
11/2/2017	114.08	10/25/2017	1.3262
11/3/2017	114.07	10/26/2017	1.3161
11/6/2017	113.71	10/27/2017	1.3128
11/7/2017	114.01	10/30/2017	1.3208
11/8/2017	113.87	10/31/2017	1.3283
11/9/2017	113.47	11/1/2017	1.3245
11/10/2017	113.53	11/2/2017	1.3059
11/13/2017	113.62	11/3/2017	1.3077
11/14/2017	113.46	11/6/2017	1.3171
11/15/2017	112.88	11/7/2017	1.3166
11/16/2017	113.06	11/8/2017	1.3116
11/17/2017	112.1	11/9/2017	1.3145
11/20/2017	112.62	11/10/2017	1.3196
11/21/2017	112.45	11/13/2017	1.3116
11/22/2017	111.22	11/14/2017	1.3165
11/23/2017	111.22	11/15/2017	1.3171
11/24/2017	111.53	11/16/2017	1.3195
11/27/2017	111.09	11/17/2017	1.3215
11/28/2017	111.48	11/20/2017	1.3235
11/29/2017	111.93	11/21/2017	1.3239
11/30/2017	112.54	11/22/2017	1.3325
12/1/2017	112.17	11/23/2017	1.3309
12/4/2017	112.41	11/24/2017	1.3337
12/5/2017	112.6	11/27/2017	1.3318
12/6/2017	112.29	11/28/2017	1.3339
12/7/2017	113.09	11/29/2017	1.3409
12/8/2017	113.48	11/30/2017	1.3525
12/11/2017	113.56	12/1/2017	1.3477
12/12/2017	113.55	12/4/2017	1.348
12/13/2017	112.54	12/5/2017	1.3443

12/14/2017	112.39	12/6/2017	1.3393
12/15/2017	112.6	12/7/2017	1.3474
12/18/2017	112.55	12/8/2017	1.339
12/19/2017	112.89	12/11/2017	1.3341
12/20/2017	113.4	12/12/2017	1.3318
12/21/2017	113.33	12/13/2017	1.342
12/22/2017	113.29	12/14/2017	1.3431
12/25/2017	113.26	12/15/2017	1.332
12/26/2017	113.23	12/18/2017	1.3383
12/27/2017	113.35	12/19/2017	1.3385
12/28/2017	112.87	12/20/2017	1.3376
12/29/2017	112.69	12/21/2017	1.3386
1/1/2018	112.63	12/22/2017	1.3363
1/2/2018	112.29	12/25/2017	1.3371
1/3/2018	112.51	12/26/2017	1.3374
1/4/2018	112.75	12/27/2017	1.34
1/5/2018	113.05	12/28/2017	1.3443
1/8/2018	113.09	12/29/2017	1.3513
1/9/2018	112.65	1/1/2018	1.3503
1/10/2018	111.44	1/2/2018	1.359
1/11/2018	111.26	1/3/2018	1.3516
1/12/2018	111.06	1/4/2018	1.3551
1/15/2018	110.54	1/5/2018	1.3571
1/16/2018	110.45	1/8/2018	1.3568
1/17/2018	111.29	1/9/2018	1.354
1/18/2018	111.11	1/10/2018	1.3507
1/19/2018	110.77	1/11/2018	1.3538
1/22/2018	110.92	1/12/2018	1.3728
1/23/2018	110.31	1/15/2018	1.3792
1/24/2018	109.22	1/16/2018	1.3792
1/25/2018	109.41	1/17/2018	1.3831
1/26/2018	108.58	1/18/2018	1.3894
1/29/2018	108.96	1/19/2018	1.3858
1/30/2018	108.78	1/22/2018	1.3987
1/31/2018	109.19	1/23/2018	1.4
2/1/2018	109.4	1/24/2018	1.4242
2/2/2018	110.17	1/25/2018	1.4142
2/5/2018	109.09	1/26/2018	1.416
2/6/2018	109.56	1/29/2018	1.4074
2/7/2018	109.33	1/30/2018	1.4147
2/8/2018	108.74	1/31/2018	1.4191
2/9/2018	108.8	2/1/2018	1.4264
2/12/2018	108.66	2/2/2018	1.4118
2/13/2018	107.82	2/5/2018	1.3959

2/14/2018	107.01	2/6/2018	1.3949
2/15/2018	106.13	2/7/2018	1.3881
2/16/2018	106.21	2/8/2018	1.3913
2/19/2018	106.59	2/9/2018	1.3827
2/20/2018	107.33	2/12/2018	1.3838
2/21/2018	107.78	2/13/2018	1.3894
2/22/2018	106.75	2/14/2018	1.3999
2/23/2018	106.796	2/15/2018	1.4099
2/24/2018	106.796	2/16/2018	1.4026
2/25/2018	107.073	2/19/2018	1.4
2/26/2018	107.073	2/20/2018	1.3996
2/27/2018	107.422	2/21/2018	1.3918
2/28/2018	106.635	2/22/2018	1.3956
3/1/2018	106.176	2/23/2018	1.3971
3/2/2018	105.716	2/24/2018	1.3971
3/3/2018	105.716	2/25/2018	1.3968
3/4/2018	105.557	2/26/2018	1.3966
3/5/2018	106.248	2/27/2018	1.3906
3/6/2018	105.535	2/28/2018	1.3751
3/7/2018	106.181	3/1/2018	1.3773
3/8/2018	106.41	3/2/2018	1.3803
3/9/2018	106.77	3/3/2018	1.3803
3/10/2018	106.77	3/4/2018	1.3795
3/11/2018	106.882	3/5/2018	1.385
3/12/2018	106.28	3/6/2018	1.3898
3/13/2018	106.492	3/7/2018	1.3904
3/14/2018	106.157	3/8/2018	1.3804
3/15/2018	106.314	3/9/2018	1.3849
3/16/2018	105.976	3/10/2018	1.3849
3/17/2018	105.976	3/11/2018	1.3854
3/18/2018	105.964	3/12/2018	1.3906
3/19/2018	106.002	3/13/2018	1.397
3/20/2018	106.46	3/14/2018	1.3971
3/21/2018	105.939	3/15/2018	1.3937
3/22/2018	104.973	3/16/2018	1.3934
3/23/2018	104.729	3/17/2018	1.3934
3/24/2018	104.729	3/18/2018	1.3943
3/25/2018	104.842	3/19/2018	1.4024
3/26/2018	105.505	3/20/2018	1.4005
3/27/2018	105.473	3/21/2018	1.4145
3/28/2018	106.81	3/22/2018	1.4114
3/29/2018	106.477	3/23/2018	1.4131
3/30/2018	106.248	3/24/2018	1.4131
3/31/2018	106.248	3/25/2018	1.4147

4/1/2018	106.312	3/26/2018	1.4238
4/2/2018	105.804	3/27/2018	1.4178
4/3/2018	106.434	3/28/2018	1.408
4/4/2018	106.779	3/29/2018	1.4027
4/5/2018	107.072	3/30/2018	1.4016
4/6/2018	106.892	3/31/2018	1.4016
4/7/2018	106.892	4/1/2018	1.4038
4/8/2018	106.967	4/2/2018	1.4047
4/9/2018	106.749	4/3/2018	1.4068
4/10/2018	107.122	4/4/2018	1.4086
4/11/2018	106.834	4/5/2018	1.4008
4/12/2018	107.2	4/6/2018	1.409
4/13/2018	107.3204	4/7/2018	1.409
4/14/2018	107.3204	4/8/2018	1.4092
4/15/2018	107.503	4/9/2018	1.4135
4/16/2018	107.047	4/10/2018	1.4182
4/17/2018	107.013	4/11/2018	1.4188
4/18/2018	107.339	4/12/2018	1.4238
4/19/2018	107.44	4/13/2018	1.4235
4/20/2018	107.647	4/14/2018	1.4235
4/21/2018	107.647	4/15/2018	1.4247
4/22/2018	107.878	4/16/2018	1.4341
4/23/2018	108.77	4/17/2018	1.4297
4/24/2018	108.8	4/18/2018	1.4205
4/25/2018	109.36	4/19/2018	1.4085
4/26/2018	109.309	4/20/2018	1.4003
4/27/2018	109.033	4/21/2018	1.4003
4/28/2018	109.033	4/22/2018	1.4001
4/29/2018	109.113	4/23/2018	1.3939
4/30/2018	109.314	4/24/2018	1.3995
5/1/2018	109.86	4/25/2018	1.3938
5/2/2018	109.825	4/26/2018	1.3919
5/3/2018	109.1	4/27/2018	1.3777
5/4/2018	109.101	4/28/2018	1.3777
5/5/2018	109.101	4/29/2018	1.3771
5/6/2018	109.173	4/30/2018	1.377
5/7/2018	108.939	5/1/2018	1.361
5/8/2018	109.025	5/2/2018	1.3571
5/9/2018	109.853	5/3/2018	1.3571
5/10/2018	109.448	5/4/2018	1.3529
5/11/2018	109.38	5/5/2018	1.3529
5/12/2018	109.38	5/6/2018	1.3535
5/13/2018	109.35	5/7/2018	1.3566
5/14/2018	109.713	5/8/2018	1.3554

5/15/2018	110.299	5/9/2018	1.3544
5/16/2018	110.368	5/10/2018	1.3522
5/17/2018	110.833	5/11/2018	1.3542
5/18/2018	110.776	5/12/2018	1.3542
5/19/2018	110.776	5/13/2018	1.3551
5/20/2018	110.879	5/14/2018	1.3564
5/21/2018	110.98	5/15/2018	1.3497
5/22/2018	110.729	5/16/2018	1.3547
5/23/2018	109.887	5/17/2018	1.3512
5/24/2018	109.317	5/18/2018	1.3469
5/25/2018	109.425	5/19/2018	1.3469
5/26/2018	109.425	5/20/2018	1.3478
5/27/2018	109.59	5/21/2018	1.343
5/28/2018	109.398	5/22/2018	1.344
5/29/2018	108.393	5/23/2018	1.337
5/30/2018	108.711	5/24/2018	1.3383
5/31/2018	108.753	5/25/2018	1.3299
6/1/2018	109.518	5/26/2018	1.3299
6/2/2018	109.518	5/27/2018	1.3309
6/3/2018	109.601	5/28/2018	1.3313
6/4/2018	109.96	5/29/2018	1.3255
6/5/2018	109.877	5/30/2018	1.3285
6/6/2018	110.137	5/31/2018	1.329
6/7/2018	109.704	6/1/2018	1.3345
6/8/2018	109.515	6/2/2018	1.3345
6/9/2018	109.515	6/3/2018	1.3354
6/10/2018	109.455	6/4/2018	1.3317
6/11/2018	110.382	6/5/2018	1.3407
6/12/2018	110.452	6/6/2018	1.342
6/13/2018	110.247	6/7/2018	1.3418
6/14/2018	110.642	6/8/2018	1.3404
6/15/2018	110.635	6/9/2018	1.3404
6/16/2018	110.635	6/10/2018	1.3414
6/17/2018	110.627	6/11/2018	1.3373
6/18/2018	110.122	6/12/2018	1.3374
6/19/2018	110.074	6/13/2018	1.3383
6/20/2018	110.359	6/14/2018	1.3256
6/21/2018	109.962	6/15/2018	1.3286
6/22/2018	109.855	6/16/2018	1.3286
6/23/2018	109.855	6/17/2018	1.3275
6/24/2018	109.922	6/18/2018	1.3259
6/25/2018	109.642	6/19/2018	1.3175
6/26/2018	110.112	6/20/2018	1.3173
6/27/2018	110.222	6/21/2018	1.3248

6/28/2018	110.489	6/22/2018	1.3265
6/29/2018	110.67	6/23/2018	1.3265
6/30/2018	110.67	6/24/2018	1.3263
7/1/2018	110.713	6/25/2018	1.3279
7/2/2018	110.87	6/26/2018	1.3221
7/3/2018	110.442	6/27/2018	1.312
7/4/2018	110.49	6/28/2018	1.3075
7/5/2018	110.562	6/29/2018	1.3206
7/6/2018	110.464	6/30/2018	1.3206
7/7/2018	110.464	7/1/2018	1.3209
7/8/2018	110.425	7/2/2018	1.3143
7/9/2018	110.959	7/3/2018	1.3192
7/10/2018	110.844	7/4/2018	1.3231
7/11/2018	111.956	7/5/2018	1.3222
7/12/2018	112.66	7/6/2018	1.3289
7/13/2018	112.33	7/7/2018	1.3289
7/14/2018	112.33	7/8/2018	1.3296
7/15/2018	112.4	7/9/2018	1.3253
7/16/2018	112.385	7/10/2018	1.3258
7/17/2018	113	7/11/2018	1.3208
7/18/2018	112.81	7/12/2018	1.318
7/19/2018	112.35	7/13/2018	1.3235
7/20/2018	111.416	7/14/2018	1.3235
7/21/2018	111.416	7/15/2018	1.3227
7/22/2018	111.4161	7/16/2018	1.3236
7/23/2018	111.464	7/17/2018	1.3105
7/24/2018	111.235	7/18/2018	1.3078
7/25/2018	110.86	7/19/2018	1.3025
7/26/2018	111.148	7/20/2018	1.3123
7/27/2018	111.021	7/21/2018	1.3123
7/28/2018	111.021	7/22/2018	1.3123
7/29/2018	110.9375	7/23/2018	1.3103
7/30/2018	110.9965	7/24/2018	1.3151
7/31/2018	111.811	7/25/2018	1.32
8/1/2018	111.6225	7/26/2018	1.3108
8/2/2018	111.6925	7/27/2018	1.3114
8/3/2018	111.265	7/28/2018	1.3114
8/4/2018	111.265	7/29/2018	1.3111
8/5/2018	111.2365	7/30/2018	1.3135
8/6/2018	111.3375	7/31/2018	1.312
8/7/2018	111.344	8/1/2018	1.3126
8/8/2018	110.904	8/2/2018	1.3018
8/9/2018	111.0875	8/3/2018	1.3001
8/10/2018	110.875	8/4/2018	1.3001

8/11/2018	110.875	8/5/2018	1.3003
8/12/2018	110.6475	8/6/2018	1.2943
8/13/2018	110.6765	8/7/2018	1.2947
8/14/2018	111.2565	8/8/2018	1.2878
8/15/2018	110.6345	8/9/2018	1.2829
8/16/2018	111.001	8/10/2018	1.2769
8/17/2018	110.505	8/11/2018	1.2769
8/18/2018	110.505	8/12/2018	1.276
8/19/2018	110.483	8/13/2018	1.2763
8/20/2018	109.986	8/14/2018	1.2718
8/21/2018	110.1655	8/15/2018	1.2695
8/22/2018	110.6131	8/16/2018	1.2712
8/23/2018	111.3955	8/17/2018	1.2756
8/24/2018	111.235	8/18/2018	1.2756
8/25/2018	111.235	8/19/2018	1.2747
8/26/2018	111.2855	8/20/2018	1.2801
8/27/2018	111.1405	8/21/2018	1.2905
8/28/2018	111.165	8/22/2018	1.2907
8/29/2018	111.7145	8/23/2018	1.2809
8/30/2018	111.004	8/24/2018	1.2845
8/31/2018	111.0404	8/25/2018	1.2845
9/1/2018	111.0404	8/26/2018	1.286
9/2/2018	111.1471	8/27/2018	1.2896
9/3/2018	111.0905	8/28/2018	1.2867
9/4/2018	111.4635	8/29/2018	1.3035
9/5/2018	111.4515	8/30/2018	1.301
9/6/2018	110.4975	8/31/2018	1.2961
9/7/2018	111.005	9/1/2018	1.2961
9/8/2018	111.005	9/2/2018	1.2923
9/9/2018	110.923	9/3/2018	1.2868
9/10/2018	111.1515	9/4/2018	1.2858
9/11/2018	111.6095	9/5/2018	1.2914
9/12/2018	111.223	9/6/2018	1.2925
9/13/2018	112.036	9/7/2018	1.2921
9/14/2018	112.055	9/8/2018	1.2921
9/15/2018	112.055	9/9/2018	1.293
9/17/2018	111.751	9/10/2018	1.3026
9/18/2018	112.3445	9/11/2018	1.3015
9/19/2018	112.278	9/12/2018	1.3045
9/20/2018	112.475	9/13/2018	1.3112
9/21/2018	112.565	9/14/2018	1.307
9/22/2018	112.565	9/15/2018	1.307
9/24/2018	112.8055	9/17/2018	1.3152
9/25/2018	112.9801	9/18/2018	1.3167

9/26/2018	112.732	9/19/2018	1.3139
9/27/2018	113.3885	9/20/2018	1.3271
9/28/2018	113.688	9/21/2018	1.3073
9/29/2018	113.688	9/22/2018	1.3073
10/1/2018	113.996	9/24/2018	1.3117
10/2/2018	113.6525	9/25/2018	1.3179
10/3/2018	114.441	9/26/2018	1.3174
10/4/2018	113.899	9/27/2018	1.3077
10/5/2018	113.725	9/28/2018	1.303
10/6/2018	113.725	9/29/2018	1.303
10/8/2018	113.161	10/1/2018	1.3043
10/9/2018	113.005	10/2/2018	1.2982
10/10/2018	112.2315	10/3/2018	1.2949
10/11/2018	112.0745	10/4/2018	1.3025
10/12/2018	112.213	10/5/2018	1.312
10/13/2018	112.213	10/6/2018	1.312
10/15/2018	111.7702	10/8/2018	1.3092
10/16/2018	112.306	10/9/2018	1.3144
10/17/2018	112.6195	10/10/2018	1.3205
10/18/2018	112.1965	10/11/2018	1.3238
10/19/2018	112.5504	10/12/2018	1.3154
10/20/2018	112.5504	10/13/2018	1.3154
10/22/2018	112.8203	10/15/2018	1.3153
10/23/2018	112.3905	10/16/2018	1.3187
10/24/2018	112.0755	10/17/2018	1.3105
10/25/2018	112.368	10/18/2018	1.3022
10/26/2018	111.897	10/19/2018	1.3072
10/27/2018	111.897	10/20/2018	1.3072
10/29/2018	112.3525	10/22/2018	1.2967
10/30/2018	113.092	10/23/2018	1.2985
10/31/2018	112.945	10/24/2018	1.2887
11/1/2018	112.604	10/25/2018	1.2821
11/2/2018	113.205	10/26/2018	1.2833
11/3/2018	113.205	10/27/2018	1.2833
11/5/2018	113.198	10/29/2018	1.2801
11/6/2018	113.423	10/30/2018	1.2706
11/7/2018	113.5185	10/31/2018	1.2773
11/8/2018	114.038	11/1/2018	1.2999
11/9/2018	113.8304	11/2/2018	1.2982
11/10/2018	113.8304	11/3/2018	1.2982
11/12/2018	113.807	11/5/2018	1.3062
11/13/2018	113.8215	11/6/2018	1.3093
11/14/2018	113.598	11/7/2018	1.313
11/15/2018	113.554	11/8/2018	1.3067

11/16/2018	112.835	11/9/2018	1.2978
11/17/2018	112.835	11/10/2018	1.2978
11/19/2018	112.4955	11/12/2018	1.2853
11/20/2018	112.732	11/13/2018	1.3029
11/21/2018	113.102	11/14/2018	1.2995
11/22/2018	112.9595	11/15/2018	1.2773
11/23/2018	112.9504	11/16/2018	1.284
11/24/2018	112.9504	11/17/2018	1.284
11/26/2018	113.567	11/19/2018	1.286
11/27/2018	113.753	11/20/2018	1.2789
11/28/2018	113.622	11/21/2018	1.2772
11/29/2018	113.432	11/22/2018	1.2879
11/30/2018	113.508	11/23/2018	1.2822
12/1/2018	113.508	11/24/2018	1.2822
12/3/2018	113.6297	11/26/2018	1.2812
12/4/2018	112.77	11/27/2018	1.274
12/5/2018	113.142	11/28/2018	1.2826
12/6/2018	112.727	11/29/2018	1.2783
12/7/2018	112.733	11/30/2018	1.2762
12/8/2018	112.733	12/1/2018	1.2762
12/10/2018	113.263	12/3/2018	1.2726
12/11/2018	113.381	12/4/2018	1.2715
12/12/2018	113.2785	12/5/2018	1.2738
12/13/2018	113.608	12/6/2018	1.2778
12/14/2018	113.436	12/7/2018	1.2731
12/15/2018	113.436	12/8/2018	1.2731
12/17/2018	112.826	12/10/2018	1.2563
12/18/2018	112.485	12/11/2018	1.2488
12/19/2018	112.422	12/12/2018	1.2634
12/20/2018	111.286	12/13/2018	1.266
12/21/2018	111.235	12/14/2018	1.2588
12/22/2018	111.235	12/15/2018	1.2588
12/24/2018	110.442	12/17/2018	1.2614
12/25/2018	110.226	12/18/2018	1.2648
12/26/2018	111.3098	12/19/2018	1.2619
12/27/2018	110.9501	12/20/2018	1.266
12/28/2018	110.275	12/21/2018	1.2658
12/29/2018	110.275	12/22/2018	1.2658
12/31/2018	109.655	12/24/2018	1.2698
1/1/2019	109.694	12/25/2018	1.2671
1/2/2019	106.765	12/26/2018	1.2641
1/3/2019	107.672	12/27/2018	1.2648
1/4/2019	108.5304	12/28/2018	1.2708
1/5/2019	108.5304	12/29/2018	1.2708

1/7/2019	108.6655	12/31/2018	1.2747
1/8/2019	108.803	1/1/2019	1.2738
1/9/2019	108.152	1/2/2019	1.2474
1/10/2019	108.415	1/3/2019	1.2635
1/11/2019	108.5504	1/4/2019	1.273
1/12/2019	108.5504	1/5/2019	1.273
1/14/2019	108.1603	1/7/2019	1.2786
1/15/2019	108.651	1/8/2019	1.2715
1/16/2019	109.11	1/9/2019	1.2795
1/17/2019	109.2115	1/10/2019	1.2752
1/18/2019	109.775	1/11/2019	1.2852
1/19/2019	109.775	1/12/2019	1.2852
1/21/2019	109.627	1/14/2019	1.2865
1/22/2019	109.338	1/15/2019	1.2868
1/23/2019	109.557	1/16/2019	1.2881
1/24/2019	109.579	1/17/2019	1.2985
1/25/2019	109.545	1/18/2019	1.2883
1/26/2019	109.545	1/19/2019	1.2883
1/28/2019	109.3105	1/21/2019	1.2898
1/29/2019	109.3705	1/22/2019	1.2958
1/30/2019	109.042	1/23/2019	1.3078
1/31/2019	108.8295	1/24/2019	1.3071
2/1/2019	109.495	1/25/2019	1.3202
2/2/2019	109.495	1/26/2019	1.3202
2/4/2019	109.9005	1/28/2019	1.3149
2/5/2019	109.9597	1/29/2019	1.3079
2/6/2019	109.958	1/30/2019	1.3118
2/7/2019	109.771	1/31/2019	1.3109
2/8/2019	109.737	2/1/2019	1.3091
2/9/2019	109.737	2/2/2019	1.3091
2/11/2019	110.3875	2/4/2019	1.3041
2/12/2019	110.469	2/5/2019	1.295
2/13/2019	111.0035	2/6/2019	1.2938
2/14/2019	110.4985	2/7/2019	1.2953
2/15/2019	110.495	2/8/2019	1.2944
2/16/2019	110.495	2/9/2019	1.2944
2/18/2019	110.612	2/11/2019	1.2859
2/19/2019	110.589	2/12/2019	1.2893
2/20/2019	110.81	2/13/2019	1.2849
2/21/2019	110.668	2/14/2019	1.2801
2/22/2019	110.679	2/15/2019	1.2896
2/23/2019	110.679	2/16/2019	1.2896
2/25/2019	111.0661	2/18/2019	1.2923
2/26/2019	110.5785	2/19/2019	1.306

2/27/2019	110.947	2/20/2019	1.305
2/28/2019	111.378	2/21/2019	1.3037
3/1/2019	111.915	2/22/2019	1.3053
3/2/2019	111.915	2/23/2019	1.3053
3/4/2019	111.751	2/25/2019	1.3118
3/5/2019	111.9015	2/26/2019	1.3255
3/6/2019	111.724	2/27/2019	1.331
3/7/2019	111.6095	2/28/2019	1.3262
3/8/2019	111.165	3/1/2019	1.3209
3/9/2019	111.165	3/2/2019	1.3209
3/11/2019	111.3045	3/4/2019	1.3179
3/12/2019	111.315	3/5/2019	1.3149
3/13/2019	111.2675	3/6/2019	1.3171
3/14/2019	111.6805	3/7/2019	1.3081
3/15/2019	111.425	3/8/2019	1.3017
3/16/2019	111.425	3/9/2019	1.3017
3/18/2019	111.3951	3/11/2019	1.3246
3/19/2019	111.374	3/12/2019	1.3075
3/20/2019	110.7203	3/13/2019	1.3312
3/21/2019	110.793	3/14/2019	1.3249
3/22/2019	109.925	3/15/2019	1.3318
3/23/2019	109.925	3/16/2019	1.3318
3/25/2019	110.012	3/18/2019	1.3243
3/26/2019	110.543	3/19/2019	1.3269
3/27/2019	110.502	3/20/2019	1.3194
3/28/2019	110.663	3/21/2019	1.3128
3/29/2019	110.875	3/22/2019	1.3211
3/30/2019	110.875	3/23/2019	1.3211
4/1/2019	111.372	3/25/2019	1.3209
4/2/2019	111.3385	3/26/2019	1.3208
4/3/2019	111.4565	3/27/2019	1.3158
4/4/2019	111.6455	3/28/2019	1.3047
4/5/2019	111.725	3/29/2019	1.3044
4/6/2019	111.725	3/30/2019	1.3044
4/8/2019	111.483	4/1/2019	1.3132
4/9/2019	111.1301	4/2/2019	1.3132
4/10/2019	110.953	4/3/2019	1.3176
4/11/2019	111.632	4/4/2019	1.3074
4/12/2019	112.025	4/5/2019	1.3038
4/13/2019	112.025	4/6/2019	1.3038
4/15/2019	111.977	4/8/2019	1.3061
4/16/2019	111.9825	4/9/2019	1.3056
4/17/2019	112.0301	4/10/2019	1.3086
4/18/2019	111.983	4/11/2019	1.3058

4/19/2019	111.9204	4/12/2019	1.3083
4/20/2019	111.9204	4/13/2019	1.3083
4/22/2019	111.9375	4/15/2019	1.3097
4/23/2019	111.863	4/16/2019	1.304
4/24/2019	112.0835	4/17/2019	1.304
4/25/2019	111.575	4/18/2019	1.2989
4/26/2019	111.585	4/19/2019	1.2996
4/27/2019	111.585	4/20/2019	1.2996
4/29/2019	111.662	4/22/2019	1.298
4/30/2019	111.443	4/23/2019	1.2935
5/1/2019	111.391	4/24/2019	1.2908
5/2/2019	111.533	4/25/2019	1.2898
5/3/2019	111.105	4/26/2019	1.2917
5/4/2019	111.105	4/27/2019	1.2917
5/6/2019	110.7815	4/29/2019	1.2931
5/7/2019	110.256	4/30/2019	1.3032
5/8/2019	110.063	5/1/2019	1.3058
5/9/2019	109.719	5/2/2019	1.3032
5/10/2019	109.945	5/3/2019	1.3173
5/11/2019	109.945	5/4/2019	1.3173
5/13/2019	109.2189	5/6/2019	1.3094
5/14/2019	109.645	5/7/2019	1.3071
5/15/2019	109.5535	5/8/2019	1.3014
5/16/2019	109.857	5/9/2019	1.3009
5/17/2019	110.075	5/10/2019	1.2996
5/18/2019	110.075	5/11/2019	1.2996
5/20/2019	110.0255	5/13/2019	1.2952
5/21/2019	110.547	5/14/2019	1.291
5/22/2019	110.3155	5/15/2019	1.2845
5/23/2019	109.4815	5/16/2019	1.2797
5/24/2019	109.305	5/17/2019	1.2718
5/25/2019	109.305	5/18/2019	1.2718
5/27/2019	109.546	5/20/2019	1.2729
5/28/2019	109.3625	5/21/2019	1.2702
5/29/2019	109.578	5/22/2019	1.2665
5/30/2019	109.5755	5/23/2019	1.2664
5/31/2019	108.275	5/24/2019	1.2713
6/1/2019	108.275	5/25/2019	1.2713
6/3/2019	107.9615	5/27/2019	1.2682
6/4/2019	108.227	5/28/2019	1.2658
6/5/2019	108.2615	5/29/2019	1.2628
6/6/2019	108.349	5/30/2019	1.2611
6/7/2019	108.185	5/31/2019	1.2638
6/8/2019	108.185	6/1/2019	1.2638

6/10/2019	108.421	6/3/2019	1.2666
6/11/2019	108.525	6/4/2019	1.2699
6/12/2019	108.4615	6/5/2019	1.269
6/13/2019	108.372	6/6/2019	1.2698
6/14/2019	108.565	6/7/2019	1.274
6/15/2019	108.565	6/8/2019	1.274
6/17/2019	108.5345	6/10/2019	1.2688
6/18/2019	108.522	6/11/2019	1.2722
6/19/2019	108.0835	6/12/2019	1.2692
6/20/2019	107.3441	6/13/2019	1.2682
6/21/2019	107.315	6/14/2019	1.2589
6/22/2019	107.315	6/15/2019	1.2589
6/24/2019	107.315	6/17/2019	1.2541
6/25/2019	107.2145	6/18/2019	1.2558
6/26/2019	107.726	6/19/2019	1.2652
6/27/2019	107.7855	6/20/2019	1.2706
6/28/2019	107.895	6/21/2019	1.2742
6/29/2019	107.895	6/22/2019	1.2742
7/2/2019	107.855	6/24/2019	1.2737
7/3/2019	107.776	6/25/2019	1.2687
7/4/2019	107.786	6/26/2019	1.2694
7/5/2019	108.465	6/27/2019	1.267
7/6/2019	108.465	6/28/2019	1.2695
7/8/2019	108.724	6/29/2019	1.2695
7/9/2019	108.8769	7/2/2019	1.2598
7/10/2019	108.322	7/3/2019	1.258
7/11/2019	108.474	7/4/2019	1.2582
7/12/2019	107.915	7/5/2019	1.2522
7/13/2019	107.915	7/6/2019	1.2522
7/15/2019	107.8655	7/8/2019	1.2518
7/16/2019	108.234	7/9/2019	1.2461
7/17/2019	107.9625	7/10/2019	1.2509
7/18/2019	107.4705	7/11/2019	1.2528
7/19/2019	107.715	7/12/2019	1.2572
7/20/2019	107.715	7/13/2019	1.2572
7/22/2019	107.8945	7/15/2019	1.2518
7/23/2019	108.2155	7/16/2019	1.241
7/24/2019	108.1598	7/17/2019	1.2433
7/25/2019	108.619	7/18/2019	1.253
7/26/2019	108.675	7/19/2019	1.2501
7/27/2019	108.675	7/20/2019	1.2501
7/29/2019	108.807	7/22/2019	1.2477
7/30/2019	108.594	7/23/2019	1.2438
7/31/2019	108.7495	7/24/2019	1.2485

8/1/2019	107.522	7/25/2019	1.2454
8/2/2019	106.585	7/26/2019	1.2381
8/3/2019	106.585	7/27/2019	1.2381
8/5/2019	105.665	7/29/2019	1.2226
8/6/2019	106.3961	7/30/2019	1.2162
8/7/2019	106.109	7/31/2019	1.216
8/8/2019	105.8285	8/1/2019	1.212
8/9/2019	105.675	8/2/2019	1.2159
8/10/2019	105.675	8/3/2019	1.2159
8/12/2019	105.275	8/5/2019	1.2154
8/13/2019	106.612	8/6/2019	1.2166
8/14/2019	105.813	8/7/2019	1.2146
8/15/2019	106.148	8/8/2019	1.2142
8/16/2019	106.375	8/9/2019	1.2037
8/17/2019	106.375	8/10/2019	1.2037
8/19/2019	106.619	8/12/2019	1.2079
8/20/2019	106.263	8/13/2019	1.2058
8/21/2019	106.575	8/14/2019	1.2061
8/22/2019	106.4495	8/15/2019	1.2093
8/23/2019	105.405	8/16/2019	1.2151
8/24/2019	105.405	8/17/2019	1.2151
8/26/2019	106.0985	8/19/2019	1.2126
8/27/2019	105.783	8/20/2019	1.2166
8/28/2019	106.004	8/21/2019	1.213
8/29/2019	106.512	8/22/2019	1.2253
8/30/2019	106.295	8/23/2019	1.2278
8/31/2019	106.295	8/24/2019	1.2278
9/2/2019	106.193	8/26/2019	1.2224
9/3/2019	105.9655	8/27/2019	1.2285
9/4/2019	106.336	8/28/2019	1.2218
9/5/2019	107.023	8/29/2019	1.2183
9/6/2019	106.915	8/30/2019	1.2158
9/7/2019	106.915	8/31/2019	1.2158
9/9/2019	107.204	9/2/2019	1.2066
9/10/2019	107.524	9/3/2019	1.2088
9/11/2019	107.797	9/4/2019	1.2247
9/12/2019	108.173	9/5/2019	1.2327
9/13/2019	108.085	9/6/2019	1.2281
9/14/2019	108.085	9/7/2019	1.2281
9/16/2019	108.119	9/9/2019	1.2349
9/17/2019	108.1125	9/10/2019	1.2355
9/18/2019	108.393	9/11/2019	1.2329
9/19/2019	108.0225	9/12/2019	1.2335
9/20/2019	107.556	9/13/2019	1.2506

9/21/2019	107.556	9/14/2019	1.2506
9/23/2019	107.4935	9/16/2019	1.2429
9/24/2019	107.104	9/17/2019	1.2503
9/25/2019	107.7495	9/18/2019	1.2477
9/26/2019	107.814	9/19/2019	1.2524
9/27/2019	107.9604	9/20/2019	1.247
9/28/2019	107.9604	9/21/2019	1.247
9/30/2019	108.075	9/23/2019	1.2437
10/1/2019	107.745	9/24/2019	1.2494
10/2/2019	107.169	9/25/2019	1.2358
10/3/2019	106.901	9/26/2019	1.2326
10/4/2019	106.927	9/27/2019	1.229
10/5/2019	106.927	9/28/2019	1.229
10/7/2019	107.2406	9/30/2019	1.229
10/8/2019	107.013	10/1/2019	1.2287
10/9/2019	107.049	10/2/2019	1.2299
10/10/2019	107.922	10/3/2019	1.2337
10/11/2019	108.378	10/4/2019	1.2333
10/12/2019	108.378	10/5/2019	1.2333
10/14/2019	108.364	10/7/2019	1.2287
10/15/2019	108.8415	10/8/2019	1.2225
10/16/2019	108.7005	10/9/2019	1.2215
10/17/2019	108.603	10/10/2019	1.2435
10/18/2019	108.407	10/11/2019	1.265
10/19/2019	108.407	10/12/2019	1.265
10/21/2019	108.6015	10/14/2019	1.2605
10/22/2019	108.475	10/15/2019	1.2762
10/23/2019	108.644	10/16/2019	1.2819
10/24/2019	108.617	10/17/2019	1.288
10/25/2019	108.665	10/18/2019	1.2985
10/26/2019	108.665	10/19/2019	1.2985
10/28/2019	108.9695	10/21/2019	1.2967
10/29/2019	108.8665	10/22/2019	1.2886
10/30/2019	108.8185	10/23/2019	1.2915
10/31/2019	108.031	10/24/2019	1.2843
11/1/2019	108.205	10/25/2019	1.2827
11/2/2019	108.205	10/26/2019	1.2827
11/4/2019	108.6075	10/28/2019	1.2857
11/5/2019	109.163	10/29/2019	1.2865
11/6/2019	108.9645	10/30/2019	1.2902
11/7/2019	109.3165	10/31/2019	1.2932
11/8/2019	109.253	11/1/2019	1.2942
11/9/2019	109.253	11/2/2019	1.2942
11/11/2019	109.0535	11/4/2019	1.2883

11/12/2019	108.9745	11/5/2019	1.2879
11/13/2019	108.7975	11/6/2019	1.2855
11/14/2019	108.401	11/7/2019	1.2812
11/15/2019	108.769	11/8/2019	1.2775
11/16/2019	108.769	11/9/2019	1.2775
11/18/2019	108.663	11/11/2019	1.2856
11/19/2019	108.5451	11/12/2019	1.2851
11/20/2019	108.4645	11/13/2019	1.2852
11/21/2019	108.613	11/14/2019	1.2883
11/22/2019	108.6415	11/15/2019	1.2904
11/23/2019	108.6415	11/16/2019	1.2905
11/25/2019	108.938	11/18/2019	1.2951
11/26/2019	109.053	11/19/2019	1.2926
11/27/2019	109.536	11/20/2019	1.2926
11/28/2019	109.5201	11/21/2019	1.291
11/29/2019	109.4845	11/22/2019	1.2835
11/30/2019	109.4845	11/23/2019	1.2835
12/2/2019	109.0295	11/25/2019	1.2902
12/3/2019	108.654	11/26/2019	1.2862
12/4/2019	108.876	11/27/2019	1.2948
12/5/2019	108.736	11/28/2019	1.291
12/6/2019	108.581	11/29/2019	1.2925
12/7/2019	108.581	11/30/2019	1.2928
12/9/2019	108.5845	12/2/2019	1.2944
12/10/2019	108.802	12/3/2019	1.2995
12/11/2019	108.543	12/4/2019	1.3104
12/12/2019	109.5231	12/5/2019	1.316
12/13/2019	109.3315	12/6/2019	1.314
12/14/2019	109.3315	12/7/2019	1.314
12/16/2019	109.588	12/9/2019	1.3139
12/17/2019	109.514	12/10/2019	1.3123
12/18/2019	109.574	12/11/2019	1.3197
12/19/2019	109.3795	12/12/2019	1.3447
12/20/2019	109.449	12/13/2019	1.3332
12/21/2019	109.449	12/14/2019	1.3325
12/23/2019	109.404	12/16/2019	1.3274
12/24/2019	109.395	12/17/2019	1.3134
12/25/2019	109.385	12/18/2019	1.3083
12/26/2019	109.5749	12/19/2019	1.3007
12/27/2019	109.4775	12/20/2019	1.3005
12/28/2019	109.4775	12/21/2019	1.3005
12/30/2019	108.877	12/23/2019	1.2942
12/31/2019	108.675	12/24/2019	1.2933
		12/25/2019	1.2974

12/26/2019	1.2999
12/27/2019	1.308
12/28/2019	1.308
12/30/2019	1.3122
12/31/2019	1.3262

DATE	USD/CHF	DATE	AUD/USD
1/2/1991	1.2645	1/2/1991	0.775
1/3/1991	1.2655	1/3/1991	0.779
1/4/1991	1.275	1/4/1991	0.778
1/7/1991	1.2925	1/7/1991	0.778
1/8/1991	1.297	1/8/1991	0.777
1/9/1991	1.2915	1/9/1991	0.774
1/10/1991	1.2822	1/10/1991	0.775
1/11/1991	1.2775	1/11/1991	0.775
1/14/1991	1.283	1/14/1991	0.778
1/15/1991	1.2855	1/15/1991	0.783
1/16/1991	1.2885	1/16/1991	0.788
1/17/1991	1.27	1/17/1991	0.779
1/18/1991	1.262	1/18/1991	0.779
1/21/1991	1.251	1/21/1991	0.781
1/22/1991	1.26	1/22/1991	0.782
1/23/1991	1.251	1/23/1991	0.785
1/24/1991	1.2568	1/24/1991	0.779
1/25/1991	1.263	1/25/1991	0.777
1/28/1991	1.264	1/28/1991	0.783
1/29/1991	1.267	1/29/1991	0.784
1/30/1991	1.2625	1/30/1991	0.786
1/31/1991	1.259	1/31/1991	0.783
2/1/1991	1.2525	2/1/1991	0.784
2/4/1991	1.251	2/4/1991	0.783
2/5/1991	1.2437	2/5/1991	0.777
2/6/1991	1.2333	2/6/1991	0.781
2/7/1991	1.244	2/7/1991	0.782
2/8/1991	1.2445	2/8/1991	0.78
2/11/1991	1.2372	2/11/1991	0.781
2/12/1991	1.2475	2/12/1991	0.782
2/13/1991	1.2535	2/13/1991	0.787
2/14/1991	1.2573	2/14/1991	0.787
2/15/1991	1.2685	2/15/1991	0.79
2/19/1991	1.279	2/19/1991	0.788
2/20/1991	1.2795	2/20/1991	0.788
2/21/1991	1.2755	2/21/1991	0.789
2/22/1991	1.2945	2/22/1991	0.785

2/25/1991	1.302	2/25/1991	0.783
2/26/1991	1.308	2/26/1991	0.785
2/27/1991	1.3155	2/27/1991	0.786
2/28/1991	1.3238	2/28/1991	0.786
3/1/1991	1.337	3/1/1991	0.785
3/4/1991	1.3362	3/4/1991	0.778
3/5/1991	1.344	3/5/1991	0.773
3/6/1991	1.339	3/6/1991	0.772
3/7/1991	1.349	3/7/1991	0.767
3/8/1991	1.37	3/8/1991	0.766
3/11/1991	1.371	3/11/1991	0.768
3/12/1991	1.361	3/12/1991	0.768
3/13/1991	1.366	3/13/1991	0.768
3/14/1991	1.372	3/14/1991	0.77
3/15/1991	1.3935	3/15/1991	0.768
3/18/1991	1.407	3/18/1991	0.769
3/19/1991	1.421	3/19/1991	0.77
3/20/1991	1.4155	3/20/1991	0.771
3/21/1991	1.407	3/21/1991	0.772
3/22/1991	1.4145	3/22/1991	0.773
3/25/1991	1.4375	3/25/1991	0.769
3/26/1991	1.432	3/26/1991	0.775
3/27/1991	1.456	3/27/1991	0.774
3/28/1991	1.454	3/28/1991	0.775
4/1/1991	1.4215	4/1/1991	0.775
4/2/1991	1.4175	4/2/1991	0.775
4/3/1991	1.423	4/3/1991	0.78
4/4/1991	1.4035	4/4/1991	0.785
4/5/1991	1.422	4/5/1991	0.785
4/8/1991	1.4375	4/8/1991	0.785
4/9/1991	1.408	4/9/1991	0.785
4/10/1991	1.428	4/10/1991	0.786
4/11/1991	1.4115	4/11/1991	0.782
4/12/1991	1.426	4/12/1991	0.784
4/15/1991	1.418	4/15/1991	0.779
4/16/1991	1.417	4/16/1991	0.78
4/17/1991	1.423	4/17/1991	0.779
4/18/1991	1.4553	4/18/1991	0.777
4/19/1991	1.468	4/19/1991	0.772
4/22/1991	1.47	4/22/1991	0.769
4/23/1991	1.4525	4/23/1991	0.774
4/24/1991	1.4615	4/24/1991	0.776
4/25/1991	1.4661	4/25/1991	0.776
4/26/1991	1.476	4/26/1991	0.779

4/29/1991	1.4725	4/29/1991	0.778
4/30/1991	1.4427	4/30/1991	0.783
5/1/1991	1.4475	5/1/1991	0.779
5/2/1991	1.458	5/2/1991	0.777
5/3/1991	1.4755	5/3/1991	0.777
5/6/1991	1.467	5/6/1991	0.78
5/7/1991	1.4515	5/7/1991	0.781
5/8/1991	1.4625	5/8/1991	0.784
5/9/1991	1.461	5/9/1991	0.784
5/10/1991	1.454	5/10/1991	0.784
5/13/1991	1.442	5/13/1991	0.78
5/14/1991	1.4295	5/14/1991	0.78
5/15/1991	1.425	5/15/1991	0.783
5/16/1991	1.4367	5/16/1991	0.783
5/17/1991	1.4705	5/17/1991	0.782
5/20/1991	1.4615	5/20/1991	0.781
5/21/1991	1.4475	5/21/1991	0.775
5/22/1991	1.4595	5/22/1991	0.764
5/23/1991	1.454	5/23/1991	0.759
5/24/1991	1.451	5/24/1991	0.76
5/28/1991	1.443	5/28/1991	0.761
5/29/1991	1.46	5/29/1991	0.761
5/30/1991	1.462	5/30/1991	0.756
5/31/1991	1.4845	5/31/1991	0.761
6/3/1991	1.492	6/3/1991	0.757
6/4/1991	1.491	6/4/1991	0.761
6/5/1991	1.4953	6/5/1991	0.759
6/6/1991	1.503	6/6/1991	0.751
6/7/1991	1.518	6/7/1991	0.752
6/10/1991	1.51	6/10/1991	0.753
6/11/1991	1.515	6/11/1991	0.755
6/12/1991	1.5295	6/12/1991	0.755
6/13/1991	1.5385	6/13/1991	0.754
6/14/1991	1.538	6/14/1991	0.755
6/17/1991	1.5415	6/17/1991	0.762
6/18/1991	1.5635	6/18/1991	0.763
6/19/1991	1.538	6/19/1991	0.762
6/20/1991	1.535	6/20/1991	0.763
6/21/1991	1.548	6/21/1991	0.764
6/24/1991	1.534	6/24/1991	0.763
6/25/1991	1.5495	6/25/1991	0.767
6/26/1991	1.5465	6/26/1991	0.766
6/27/1991	1.5495	6/27/1991	0.767
6/28/1991	1.552	6/28/1991	0.767

7/1/1991	1.567	7/1/1991	0.766
7/2/1991	1.582	7/2/1991	0.764
7/3/1991	1.5795	7/3/1991	0.763
7/5/1991	1.574	7/5/1991	0.765
7/8/1991	1.558	7/8/1991	0.766
7/9/1991	1.5745	7/9/1991	0.765
7/10/1991	1.57	7/10/1991	0.766
7/11/1991	1.5895	7/11/1991	0.767
7/12/1991	1.548	7/12/1991	0.771
7/15/1991	1.551	7/15/1991	0.774
7/16/1991	1.562	7/16/1991	0.775
7/17/1991	1.5555	7/17/1991	0.775
7/18/1991	1.5395	7/18/1991	0.772
7/19/1991	1.5105	7/19/1991	0.778
7/22/1991	1.525	7/22/1991	0.776
7/23/1991	1.526	7/23/1991	0.776
7/24/1991	1.5125	7/24/1991	0.775
7/25/1991	1.5325	7/25/1991	0.77
7/26/1991	1.522	7/26/1991	0.776
7/29/1991	1.526	7/29/1991	0.776
7/30/1991	1.531	7/30/1991	0.78
7/31/1991	1.522	7/31/1991	0.778
8/1/1991	1.5325	8/1/1991	0.777
8/2/1991	1.513	8/2/1991	0.779
8/5/1991	1.496	8/5/1991	0.78
8/6/1991	1.4925	8/6/1991	0.783
8/7/1991	1.498	8/7/1991	0.784
8/8/1991	1.501	8/8/1991	0.783
8/9/1991	1.514	8/9/1991	0.784
8/12/1991	1.508	8/12/1991	0.784
8/13/1991	1.514	8/13/1991	0.783
8/14/1991	1.5217	8/14/1991	0.782
8/15/1991	1.536	8/15/1991	0.778
8/16/1991	1.5435	8/16/1991	0.778
8/19/1991	1.553	8/19/1991	0.778
8/20/1991	1.541	8/20/1991	0.782
8/21/1991	1.5135	8/21/1991	0.782
8/22/1991	1.5195	8/22/1991	0.787
8/23/1991	1.5275	8/23/1991	0.786
8/26/1991	1.5245	8/26/1991	0.785
8/27/1991	1.523	8/27/1991	0.785
8/28/1991	1.5165	8/28/1991	0.785
8/29/1991	1.523	8/29/1991	0.784
8/30/1991	1.5266	8/30/1991	0.784

9/3/1991	1.522	9/3/1991	0.781
9/4/1991	1.523	9/4/1991	0.785
9/5/1991	1.526	9/5/1991	0.785
9/6/1991	1.505	9/6/1991	0.788
9/9/1991	1.485	9/9/1991	0.792
9/10/1991	1.48	9/10/1991	0.788
9/11/1991	1.4775	9/11/1991	0.79
9/12/1991	1.476	9/12/1991	0.796
9/13/1991	1.4805	9/13/1991	0.796
9/16/1991	1.4615	9/16/1991	0.798
9/17/1991	1.459	9/17/1991	0.8
9/18/1991	1.4714	9/18/1991	0.8
9/19/1991	1.4745	9/19/1991	0.796
9/20/1991	1.47	9/20/1991	0.796
9/23/1991	1.457	9/23/1991	0.801
9/24/1991	1.4685	9/24/1991	0.799
9/25/1991	1.4635	9/25/1991	0.797
9/26/1991	1.4675	9/26/1991	0.791
9/27/1991	1.4525	9/27/1991	0.799
9/30/1991	1.452	9/30/1991	0.799
10/1/1991	1.455	10/1/1991	0.796
10/2/1991	1.456	10/2/1991	0.8
10/3/1991	1.454	10/3/1991	0.795
10/4/1991	1.469	10/4/1991	0.794
10/7/1991	1.472	10/7/1991	0.795
10/8/1991	1.4905	10/8/1991	0.794
10/9/1991	1.479	10/9/1991	0.794
10/10/1991	1.483	10/10/1991	0.797
10/11/1991	1.478	10/11/1991	0.797
10/14/1991	1.486	10/14/1991	0.798
10/15/1991	1.4945	10/15/1991	0.799
10/16/1991	1.491	10/16/1991	0.795
10/17/1991	1.4805	10/17/1991	0.799
10/18/1991	1.475	10/18/1991	0.799
10/21/1991	1.482	10/21/1991	0.796
10/22/1991	1.4825	10/22/1991	0.792
10/23/1991	1.4965	10/23/1991	0.783
10/24/1991	1.487	10/24/1991	0.786
10/25/1991	1.487	10/25/1991	0.786
10/28/1991	1.506	10/28/1991	0.784
10/29/1991	1.4756	10/29/1991	0.787
10/30/1991	1.4635	10/30/1991	0.784
10/31/1991	1.467	10/31/1991	0.779
11/1/1991	1.443	11/1/1991	0.78

11/4/1991	1.4425	11/4/1991	0.784
11/5/1991	1.4445	11/5/1991	0.78
11/6/1991	1.4465	11/6/1991	0.784
11/7/1991	1.45	11/7/1991	0.784
11/8/1991	1.451	11/8/1991	0.785
11/11/1991	1.4478	11/11/1991	0.785
11/12/1991	1.4535	11/12/1991	0.786
11/13/1991	1.448	11/13/1991	0.785
11/14/1991	1.4458	11/14/1991	0.786
11/15/1991	1.435	11/15/1991	0.786
11/18/1991	1.43	11/18/1991	0.785
11/19/1991	1.4175	11/19/1991	0.789
11/20/1991	1.419	11/20/1991	0.789
11/21/1991	1.421	11/21/1991	0.792
11/22/1991	1.41	11/22/1991	0.79
11/25/1991	1.4125	11/25/1991	0.791
11/26/1991	1.425	11/26/1991	0.787
11/27/1991	1.4255	11/27/1991	0.787
11/29/1991	1.433	11/29/1991	0.785
12/2/1991	1.4265	12/2/1991	0.783
12/3/1991	1.421	12/3/1991	0.785
12/4/1991	1.4135	12/4/1991	0.785
12/5/1991	1.404	12/5/1991	0.78
12/6/1991	1.3848	12/6/1991	0.778
12/9/1991	1.3885	12/9/1991	0.773
12/10/1991	1.3965	12/10/1991	0.773
12/11/1991	1.392	12/11/1991	0.771
12/12/1991	1.399	12/12/1991	0.771
12/13/1991	1.4025	12/13/1991	0.77
12/16/1991	1.393	12/16/1991	0.774
12/17/1991	1.389	12/17/1991	0.773
12/18/1991	1.391	12/18/1991	0.773
12/19/1991	1.3815	12/19/1991	0.772
12/20/1991	1.3645	12/20/1991	0.766
12/23/1991	1.349	12/23/1991	0.761
12/24/1991	1.352	12/24/1991	0.76
12/26/1991	1.3425	12/26/1991	0.76
12/27/1991	1.3505	12/27/1991	0.761
12/30/1991	1.355	12/30/1991	0.759
12/31/1991	1.3575	12/31/1991	0.76
1/2/1992	1.3655	1/2/1992	0.756
1/3/1992	1.3725	1/3/1992	0.757
1/6/1992	1.3435	1/6/1992	0.762
1/7/1992	1.3385	1/7/1992	0.757

1/8/1992	1.3435	1/8/1992	0.755
1/9/1992	1.393	1/9/1992	0.745
1/10/1992	1.41	1/10/1992	0.738
1/13/1992	1.4045	1/13/1992	0.742
1/14/1992	1.412	1/14/1992	0.742
1/15/1992	1.4435	1/15/1992	0.741
1/16/1992	1.434	1/16/1992	0.742
1/17/1992	1.4045	1/17/1992	0.743
1/20/1992	1.413	1/20/1992	0.752
1/21/1992	1.4055	1/21/1992	0.751
1/22/1992	1.4085	1/22/1992	0.752
1/23/1992	1.427	1/23/1992	0.743
1/24/1992	1.412	1/24/1992	0.741
1/27/1992	1.4295	1/27/1992	0.74
1/28/1992	1.422	1/28/1992	0.745
1/29/1992	1.428	1/29/1992	0.742
1/30/1992	1.435	1/30/1992	0.748
1/31/1992	1.4328	1/31/1992	0.751
2/3/1992	1.425	2/3/1992	0.751
2/4/1992	1.4205	2/4/1992	0.749
2/5/1992	1.41	2/5/1992	0.746
2/6/1992	1.406	2/6/1992	0.748
2/7/1992	1.389	2/7/1992	0.751
2/10/1992	1.4075	2/10/1992	0.748
2/11/1992	1.4265	2/11/1992	0.751
2/12/1992	1.439	2/12/1992	0.752
2/13/1992	1.4615	2/13/1992	0.754
2/14/1992	1.4645	2/14/1992	0.754
2/18/1992	1.4853	2/18/1992	0.755
2/19/1992	1.4855	2/19/1992	0.757
2/20/1992	1.485	2/20/1992	0.755
2/21/1992	1.501	2/21/1992	0.752
2/24/1992	1.492	2/24/1992	0.751
2/25/1992	1.5045	2/25/1992	0.751
2/26/1992	1.4935	2/26/1992	0.753
2/27/1992	1.48	2/27/1992	0.753
2/28/1992	1.485	2/28/1992	0.752
3/2/1992	1.4907	3/2/1992	0.753
3/3/1992	1.507	3/3/1992	0.752
3/4/1992	1.52	3/4/1992	0.754
3/5/1992	1.525	3/5/1992	0.755
3/6/1992	1.5135	3/6/1992	0.756
3/9/1992	1.5055	3/9/1992	0.757
3/10/1992	1.5165	3/10/1992	0.757

3/11/1992	1.506	3/11/1992	0.755
3/12/1992	1.509	3/12/1992	0.754
3/13/1992	1.5095	3/13/1992	0.754
3/16/1992	1.506	3/16/1992	0.754
3/17/1992	1.489	3/17/1992	0.758
3/18/1992	1.4955	3/18/1992	0.761
3/19/1992	1.5142	3/19/1992	0.759
3/20/1992	1.5175	3/20/1992	0.76
3/23/1992	1.5147	3/23/1992	0.761
3/24/1992	1.513	3/24/1992	0.762
3/25/1992	1.501	3/25/1992	0.764
3/26/1992	1.5143	3/26/1992	0.764
3/27/1992	1.4925	3/27/1992	0.766
3/30/1992	1.501	3/30/1992	0.768
3/31/1992	1.498	3/31/1992	0.769
4/1/1992	1.5095	4/1/1992	0.767
4/2/1992	1.501	4/2/1992	0.766
4/3/1992	1.488	4/3/1992	0.767
4/6/1992	1.493	4/6/1992	0.763
4/7/1992	1.489	4/7/1992	0.764
4/8/1992	1.495	4/8/1992	0.761
4/9/1992	1.4855	4/9/1992	0.763
4/10/1992	1.507	4/10/1992	0.763
4/13/1992	1.5215	4/13/1992	0.765
4/14/1992	1.522	4/14/1992	0.766
4/15/1992	1.5318	4/15/1992	0.765
4/16/1992	1.544	4/16/1992	0.766
4/20/1992	1.538	4/20/1992	0.768
4/21/1992	1.5445	4/21/1992	0.765
4/22/1992	1.5405	4/22/1992	0.763
4/23/1992	1.5385	4/23/1992	0.755
4/24/1992	1.529	4/24/1992	0.755
4/27/1992	1.5233	4/27/1992	0.755
4/28/1992	1.5155	4/28/1992	0.756
4/29/1992	1.521	4/29/1992	0.76
4/30/1992	1.51	4/30/1992	0.756
5/1/1992	1.5005	5/1/1992	0.756
5/4/1992	1.512	5/4/1992	0.756
5/5/1992	1.5073	5/5/1992	0.758
5/6/1992	1.4975	5/6/1992	0.755
5/7/1992	1.51	5/7/1992	0.755
5/8/1992	1.525	5/8/1992	0.753
5/11/1992	1.525	5/11/1992	0.75
5/12/1992	1.5035	5/12/1992	0.752

5/13/1992	1.479	5/13/1992	0.753
5/14/1992	1.476	5/14/1992	0.757
5/15/1992	1.485	5/15/1992	0.757
5/18/1992	1.465	5/18/1992	0.759
5/19/1992	1.4595	5/19/1992	0.757
5/20/1992	1.47	5/20/1992	0.756
5/21/1992	1.4845	5/21/1992	0.757
5/22/1992	1.486	5/22/1992	0.758
5/26/1992	1.4825	5/26/1992	0.759
5/27/1992	1.4886	5/27/1992	0.757
5/28/1992	1.4778	5/28/1992	0.758
5/29/1992	1.4555	5/29/1992	0.757
6/1/1992	1.4555	6/1/1992	0.757
6/2/1992	1.4665	6/2/1992	0.757
6/3/1992	1.4695	6/3/1992	0.761
6/4/1992	1.458	6/4/1992	0.762
6/5/1992	1.452	6/5/1992	0.763
6/8/1992	1.4484	6/8/1992	0.763
6/9/1992	1.454	6/9/1992	0.763
6/10/1992	1.45	6/10/1992	0.762
6/11/1992	1.429	6/11/1992	0.762
6/12/1992	1.426	6/12/1992	0.759
6/15/1992	1.4145	6/15/1992	0.753
6/16/1992	1.404	6/16/1992	0.753
6/17/1992	1.4165	6/17/1992	0.753
6/18/1992	1.413	6/18/1992	0.754
6/19/1992	1.419	6/19/1992	0.752
6/22/1992	1.415	6/22/1992	0.751
6/23/1992	1.416	6/23/1992	0.751
6/24/1992	1.3995	6/24/1992	0.752
6/25/1992	1.3822	6/25/1992	0.749
6/26/1992	1.3806	6/26/1992	0.746
6/29/1992	1.373	6/29/1992	0.748
6/30/1992	1.372	6/30/1992	0.748
7/1/1992	1.3695	7/1/1992	0.746
7/2/1992	1.351	7/2/1992	0.743
7/6/1992	1.354	7/6/1992	0.743
7/7/1992	1.3405	7/7/1992	0.743
7/8/1992	1.342	7/8/1992	0.746
7/9/1992	1.366	7/9/1992	0.744
7/10/1992	1.3525	7/10/1992	0.746
7/13/1992	1.3305	7/13/1992	0.748
7/14/1992	1.3425	7/14/1992	0.748
7/15/1992	1.3395	7/15/1992	0.743

7/16/1992	1.3304	7/16/1992	0.743
7/17/1992	1.3005	7/17/1992	0.746
7/20/1992	1.322	7/20/1992	0.746
7/21/1992	1.323	7/21/1992	0.746
7/22/1992	1.317	7/22/1992	0.749
7/23/1992	1.314	7/23/1992	0.748
7/24/1992	1.3324	7/24/1992	0.747
7/27/1992	1.31	7/27/1992	0.744
7/28/1992	1.3033	7/28/1992	0.744
7/29/1992	1.318	7/29/1992	0.743
7/30/1992	1.3155	7/30/1992	0.745
7/31/1992	1.314	7/31/1992	0.744
8/3/1992	1.316	8/3/1992	0.744
8/4/1992	1.324	8/4/1992	0.742
8/5/1992	1.3285	8/5/1992	0.737
8/6/1992	1.3275	8/6/1992	0.737
8/7/1992	1.3145	8/7/1992	0.737
8/10/1992	1.313	8/10/1992	0.737
8/11/1992	1.319	8/11/1992	0.729
8/12/1992	1.32	8/12/1992	0.718
8/13/1992	1.3075	8/13/1992	0.717
8/14/1992	1.321	8/14/1992	0.721
8/17/1992	1.316	8/17/1992	0.722
8/18/1992	1.306	8/18/1992	0.721
8/19/1992	1.302	8/19/1992	0.725
8/20/1992	1.288	8/20/1992	0.723
8/21/1992	1.2685	8/21/1992	0.721
8/24/1992	1.2415	8/24/1992	0.715
8/25/1992	1.247	8/25/1992	0.712
8/26/1992	1.2585	8/26/1992	0.717
8/27/1992	1.2595	8/27/1992	0.716
8/28/1992	1.259	8/28/1992	0.718
8/31/1992	1.249	8/31/1992	0.714
9/1/1992	1.2355	9/1/1992	0.717
9/2/1992	1.2425	9/2/1992	0.72
9/3/1992	1.265	9/3/1992	0.72
9/4/1992	1.248	9/4/1992	0.72
9/8/1992	1.234	9/8/1992	0.714
9/9/1992	1.2535	9/9/1992	0.719
9/10/1992	1.2665	9/10/1992	0.722
9/11/1992	1.2894	9/11/1992	0.725
9/14/1992	1.312	9/14/1992	0.733
9/15/1992	1.321	9/15/1992	0.731
9/16/1992	1.3185	9/16/1992	0.731

9/17/1992	1.2842	9/17/1992	0.727
9/18/1992	1.298	9/18/1992	0.732
9/21/1992	1.301	9/21/1992	0.725
9/22/1992	1.3075	9/22/1992	0.723
9/23/1992	1.3051	9/23/1992	0.72
9/24/1992	1.3055	9/24/1992	0.72
9/25/1992	1.2945	9/25/1992	0.723
9/28/1992	1.269	9/28/1992	0.715
9/29/1992	1.227	9/29/1992	0.713
9/30/1992	1.2358	9/30/1992	0.713
10/1/1992	1.241	10/1/1992	0.715
10/2/1992	1.2315	10/2/1992	0.716
10/5/1992	1.2393	10/5/1992	0.723
10/6/1992	1.248	10/6/1992	0.72
10/7/1992	1.2735	10/7/1992	0.719
10/8/1992	1.3137	10/8/1992	0.721
10/9/1992	1.3155	10/9/1992	0.719
10/12/1992	1.307	10/12/1992	0.719
10/13/1992	1.304	10/13/1992	0.723
10/14/1992	1.301	10/14/1992	0.723
10/15/1992	1.3005	10/15/1992	0.723
10/16/1992	1.322	10/16/1992	0.719
10/19/1992	1.3445	10/19/1992	0.718
10/20/1992	1.3568	10/20/1992	0.715
10/21/1992	1.359	10/21/1992	0.717
10/22/1992	1.3465	10/22/1992	0.721
10/23/1992	1.3625	10/23/1992	0.719
10/26/1992	1.3635	10/26/1992	0.712
10/27/1992	1.3589	10/27/1992	0.705
10/28/1992	1.3727	10/28/1992	0.695
10/29/1992	1.373	10/29/1992	0.695
10/30/1992	1.3735	10/30/1992	0.695
11/2/1992	1.3955	11/2/1992	0.693
11/3/1992	1.398	11/3/1992	0.696
11/4/1992	1.4021	11/4/1992	0.687
11/5/1992	1.4193	11/5/1992	0.697
11/6/1992	1.4335	11/6/1992	0.698
11/9/1992	1.436	11/9/1992	0.695
11/10/1992	1.434	11/10/1992	0.689
11/11/1992	1.4297	11/11/1992	0.691
11/12/1992	1.4265	11/12/1992	0.695
11/13/1992	1.4185	11/13/1992	0.693
11/16/1992	1.437	11/16/1992	0.687
11/17/1992	1.4465	11/17/1992	0.686

11/18/1992	1.4465	11/18/1992	0.688
11/19/1992	1.4175	11/19/1992	0.684
11/20/1992	1.4455	11/20/1992	0.686
11/23/1992	1.4335	11/23/1992	0.683
11/24/1992	1.429	11/24/1992	0.685
11/25/1992	1.4265	11/25/1992	0.689
11/27/1992	1.44	11/27/1992	0.689
11/30/1992	1.433	11/30/1992	0.682
12/1/1992	1.404	12/1/1992	0.684
12/2/1992	1.3962	12/2/1992	0.685
12/3/1992	1.4135	12/3/1992	0.696
12/4/1992	1.428	12/4/1992	0.693
12/7/1992	1.393	12/7/1992	0.694
12/8/1992	1.396	12/8/1992	0.693
12/9/1992	1.4093	12/9/1992	0.694
12/10/1992	1.4085	12/10/1992	0.689
12/11/1992	1.4065	12/11/1992	0.69
12/14/1992	1.4081	12/14/1992	0.687
12/15/1992	1.4095	12/15/1992	0.689
12/16/1992	1.3986	12/16/1992	0.689
12/17/1992	1.397	12/17/1992	0.69
12/18/1992	1.407	12/18/1992	0.692
12/21/1992	1.4135	12/21/1992	0.692
12/22/1992	1.44	12/22/1992	0.69
12/23/1992	1.4435	12/23/1992	0.69
12/24/1992	1.449	12/24/1992	0.692
12/28/1992	1.467	12/28/1992	0.689
12/29/1992	1.4642	12/29/1992	0.688
12/30/1992	1.464	12/30/1992	0.688
12/31/1992	1.4665	12/31/1992	0.688
1/4/1993	1.4787	1/4/1993	0.681
1/5/1993	1.4712	1/5/1993	0.674
1/6/1993	1.488	1/6/1993	0.67
1/7/1993	1.4947	1/7/1993	0.669
1/8/1993	1.5015	1/8/1993	0.672
1/11/1993	1.491	1/11/1993	0.673
1/12/1993	1.4988	1/12/1993	0.673
1/13/1993	1.4825	1/13/1993	0.669
1/14/1993	1.484	1/14/1993	0.671
1/15/1993	1.4965	1/15/1993	0.6745
1/18/1993	1.4792	1/18/1993	0.675
1/19/1993	1.473	1/19/1993	0.671
1/20/1993	1.467	1/20/1993	0.669
1/21/1993	1.4793	1/21/1993	0.671

1/22/1993	1.458	1/22/1993	0.672
1/25/1993	1.446	1/25/1993	0.672
1/26/1993	1.4521	1/26/1993	0.676
1/27/1993	1.4625	1/27/1993	0.674
1/28/1993	1.4625	1/28/1993	0.679
1/29/1993	1.488	1/29/1993	0.679
2/1/1993	1.518	2/1/1993	0.674
2/2/1993	1.521	2/2/1993	0.679
2/3/1993	1.5249	2/3/1993	0.678
2/4/1993	1.5325	2/4/1993	0.681
2/5/1993	1.532	2/5/1993	0.674
2/8/1993	1.536	2/8/1993	0.67
2/9/1993	1.531	2/9/1993	0.669
2/10/1993	1.538	2/10/1993	0.672
2/11/1993	1.535	2/11/1993	0.677
2/12/1993	1.5375	2/12/1993	0.677
2/16/1993	1.5035	2/16/1993	0.686
2/17/1993	1.4975	2/17/1993	0.687
2/18/1993	1.505	2/18/1993	0.688
2/19/1993	1.5085	2/19/1993	0.69
2/22/1993	1.4867	2/22/1993	0.691
2/23/1993	1.4976	2/23/1993	0.697
2/24/1993	1.5052	2/24/1993	0.693
2/25/1993	1.5165	2/25/1993	0.696
2/26/1993	1.526	2/26/1993	0.696
3/1/1993	1.5375	3/1/1993	0.705
3/2/1993	1.521	3/2/1993	0.707
3/3/1993	1.5233	3/3/1993	0.706
3/4/1993	1.521	3/4/1993	0.712
3/5/1993	1.5455	3/5/1993	0.708
3/8/1993	1.5395	3/8/1993	0.703
3/9/1993	1.54	3/9/1993	0.701
3/10/1993	1.534	3/10/1993	0.704
3/11/1993	1.5235	3/11/1993	0.706
3/12/1993	1.52	3/12/1993	0.711
3/15/1993	1.522	3/15/1993	0.705
3/16/1993	1.5255	3/16/1993	0.706
3/17/1993	1.532	3/17/1993	0.709
3/18/1993	1.506	3/18/1993	0.714
3/19/1993	1.508	3/19/1993	0.717
3/22/1993	1.5143	3/22/1993	0.712
3/23/1993	1.5105	3/23/1993	0.705
3/24/1993	1.5154	3/24/1993	0.706
3/25/1993	1.523	3/25/1993	0.707

3/26/1993	1.5125	3/26/1993	0.709
3/29/1993	1.5038	3/29/1993	0.706
3/30/1993	1.494	3/30/1993	0.71
3/31/1993	1.4885	3/31/1993	0.705
4/1/1993	1.4755	4/1/1993	0.696
4/2/1993	1.479	4/2/1993	0.697
4/5/1993	1.4763	4/5/1993	0.702
4/6/1993	1.4845	4/6/1993	0.707
4/7/1993	1.4905	4/7/1993	0.706
4/8/1993	1.4775	4/8/1993	0.709
4/12/1993	1.462	4/12/1993	0.712
4/13/1993	1.4455	4/13/1993	0.718
4/14/1993	1.4578	4/14/1993	0.721
4/15/1993	1.466	4/15/1993	0.72
4/16/1993	1.4825	4/16/1993	0.716
4/19/1993	1.4683	4/19/1993	0.718
4/20/1993	1.459	4/20/1993	0.716
4/21/1993	1.4555	4/21/1993	0.715
4/22/1993	1.4493	4/22/1993	0.709
4/23/1993	1.428	4/23/1993	0.715
4/26/1993	1.4195	4/26/1993	0.721
4/27/1993	1.4272	4/27/1993	0.715
4/28/1993	1.4275	4/28/1993	0.714
4/29/1993	1.4245	4/29/1993	0.71
4/30/1993	1.4305	4/30/1993	0.706
5/3/1993	1.4275	5/3/1993	0.706
5/4/1993	1.42	5/4/1993	0.698
5/5/1993	1.417	5/5/1993	0.703
5/6/1993	1.4125	5/6/1993	0.706
5/7/1993	1.429	5/7/1993	0.708
5/10/1993	1.4568	5/10/1993	0.702
5/11/1993	1.4575	5/11/1993	0.702
5/12/1993	1.461	5/12/1993	0.702
5/13/1993	1.4618	5/13/1993	0.704
5/14/1993	1.448	5/14/1993	0.703
5/17/1993	1.4655	5/17/1993	0.701
5/18/1993	1.4795	5/18/1993	0.692
5/19/1993	1.4725	5/19/1993	0.691
5/20/1993	1.4662	5/20/1993	0.696
5/21/1993	1.4675	5/21/1993	0.695
5/24/1993	1.4695	5/24/1993	0.694
5/25/1993	1.4575	5/25/1993	0.7
5/26/1993	1.4545	5/26/1993	0.698
5/27/1993	1.429	5/27/1993	0.692

5/28/1993	1.4176	5/28/1993	0.686
6/1/1993	1.418	6/1/1993	0.678
6/2/1993	1.4238	6/2/1993	0.676
6/3/1993	1.429	6/3/1993	0.679
6/4/1993	1.4623	6/4/1993	0.676
6/7/1993	1.454	6/7/1993	0.671
6/8/1993	1.4622	6/8/1993	0.669
6/9/1993	1.471	6/9/1993	0.675
6/10/1993	1.462	6/10/1993	0.676
6/11/1993	1.4535	6/11/1993	0.679
6/14/1993	1.4536	6/14/1993	0.674
6/15/1993	1.4718	6/15/1993	0.677
6/16/1993	1.4838	6/16/1993	0.676
6/17/1993	1.4818	6/17/1993	0.672
6/18/1993	1.5005	6/18/1993	0.677
6/21/1993	1.5009	6/21/1993	0.685
6/22/1993	1.5102	6/22/1993	0.683
6/23/1993	1.505	6/23/1993	0.674
6/24/1993	1.517	6/24/1993	0.668
6/25/1993	1.5143	6/25/1993	0.67
6/28/1993	1.5043	6/28/1993	0.668
6/29/1993	1.4977	6/29/1993	0.669
6/30/1993	1.5133	6/30/1993	0.666
7/1/1993	1.5068	7/1/1993	0.669
7/2/1993	1.5113	7/2/1993	0.669
7/6/1993	1.5118	7/6/1993	0.677
7/7/1993	1.512	7/7/1993	0.679
7/8/1993	1.5121	7/8/1993	0.684
7/9/1993	1.5313	7/9/1993	0.68
7/12/1993	1.5298	7/12/1993	0.679
7/13/1993	1.5173	7/13/1993	0.676
7/14/1993	1.5103	7/14/1993	0.676
7/15/1993	1.5163	7/15/1993	0.681
7/16/1993	1.5061	7/16/1993	0.679
7/19/1993	1.5008	7/19/1993	0.675
7/20/1993	1.4963	7/20/1993	0.678
7/21/1993	1.4995	7/21/1993	0.678
7/22/1993	1.5028	7/22/1993	0.674
7/23/1993	1.5198	7/23/1993	0.679
7/26/1993	1.5195	7/26/1993	0.679
7/27/1993	1.5204	7/27/1993	0.677
7/28/1993	1.5119	7/28/1993	0.677
7/29/1993	1.528	7/29/1993	0.682
7/30/1993	1.5245	7/30/1993	0.689

8/2/1993	1.4963	8/2/1993	0.691
8/3/1993	1.5018	8/3/1993	0.69
8/4/1993	1.5033	8/4/1993	0.689
8/5/1993	1.5068	8/5/1993	0.68
8/6/1993	1.5025	8/6/1993	0.681
8/9/1993	1.5033	8/9/1993	0.681
8/10/1993	1.5266	8/10/1993	0.686
8/11/1993	1.5328	8/11/1993	0.683
8/12/1993	1.5236	8/12/1993	0.676
8/13/1993	1.5236	8/13/1993	0.676
8/16/1993	1.4957	8/16/1993	0.679
8/17/1993	1.5021	8/17/1993	0.673
8/18/1993	1.4855	8/18/1993	0.675
8/19/1993	1.4858	8/19/1993	0.68
8/20/1993	1.468	8/20/1993	0.676
8/23/1993	1.4807	8/23/1993	0.668
8/24/1993	1.4751	8/24/1993	0.669
8/25/1993	1.4813	8/25/1993	0.672
8/26/1993	1.4702	8/26/1993	0.669
8/27/1993	1.4668	8/27/1993	0.665
8/30/1993	1.4723	8/30/1993	0.67
8/31/1993	1.4783	8/31/1993	0.673
9/1/1993	1.4583	9/1/1993	0.666
9/2/1993	1.4453	9/2/1993	0.656
9/3/1993	1.4193	9/3/1993	0.647
9/7/1993	1.4188	9/7/1993	0.65
9/8/1993	1.4168	9/8/1993	0.659
9/9/1993	1.4005	9/9/1993	0.655
9/10/1993	1.3913	9/10/1993	0.649
9/13/1993	1.4018	9/13/1993	0.651
9/14/1993	1.4023	9/14/1993	0.645
9/15/1993	1.3918	9/15/1993	0.649
9/16/1993	1.4005	9/16/1993	0.649
9/17/1993	1.4032	9/17/1993	0.651
9/20/1993	1.4013	9/20/1993	0.65
9/21/1993	1.4225	9/21/1993	0.656
9/22/1993	1.4228	9/22/1993	0.655
9/23/1993	1.4326	9/23/1993	0.654
9/24/1993	1.4284	9/24/1993	0.654
9/27/1993	1.4203	9/27/1993	0.649
9/28/1993	1.4108	9/28/1993	0.647
9/29/1993	1.4125	9/29/1993	0.646
9/30/1993	1.4252	9/30/1993	0.646
10/1/1993	1.4233	10/1/1993	0.648

10/4/1993	1.4185	10/4/1993	0.645
10/5/1993	1.4225	10/5/1993	0.646
10/6/1993	1.4245	10/6/1993	0.654
10/7/1993	1.4255	10/7/1993	0.654
10/8/1993	1.4048	10/8/1993	0.659
10/11/1993	1.4081	10/11/1993	0.66
10/12/1993	1.3995	10/12/1993	0.661
10/13/1993	1.4041	10/13/1993	0.661
10/14/1993	1.4223	10/14/1993	0.664
10/15/1993	1.4275	10/15/1993	0.663
10/18/1993	1.4453	10/18/1993	0.661
10/19/1993	1.4477	10/19/1993	0.664
10/20/1993	1.4503	10/20/1993	0.669
10/21/1993	1.4698	10/21/1993	0.67
10/22/1993	1.4773	10/22/1993	0.669
10/25/1993	1.4845	10/25/1993	0.669
10/26/1993	1.4776	10/26/1993	0.667
10/27/1993	1.4807	10/27/1993	0.666
10/28/1993	1.4778	10/28/1993	0.666
10/29/1993	1.4916	10/29/1993	0.666
11/1/1993	1.5023	11/1/1993	0.674
11/2/1993	1.5089	11/2/1993	0.674
11/3/1993	1.4988	11/3/1993	0.676
11/4/1993	1.5012	11/4/1993	0.674
11/5/1993	1.4962	11/5/1993	0.675
11/8/1993	1.4848	11/8/1993	0.666
11/9/1993	1.4921	11/9/1993	0.666
11/10/1993	1.489	11/10/1993	0.663
11/11/1993	1.4972	11/11/1993	0.66
11/12/1993	1.4888	11/12/1993	0.659
11/15/1993	1.4923	11/15/1993	0.656
11/16/1993	1.5014	11/16/1993	0.658
11/17/1993	1.4953	11/17/1993	0.663
11/18/1993	1.5033	11/18/1993	0.66
11/19/1993	1.5053	11/19/1993	0.663
11/22/1993	1.4943	11/22/1993	0.661
11/23/1993	1.4918	11/23/1993	0.663
11/24/1993	1.4929	11/24/1993	0.664
11/26/1993	1.4993	11/26/1993	0.662
11/29/1993	1.4909	11/29/1993	0.657
11/30/1993	1.4976	11/30/1993	0.659
12/1/1993	1.5008	12/1/1993	0.658
12/2/1993	1.4975	12/2/1993	0.666
12/3/1993	1.4896	12/3/1993	0.668

12/6/1993	1.4608	12/6/1993	0.671
12/7/1993	1.4588	12/7/1993	0.667
12/8/1993	1.4683	12/8/1993	0.672
12/9/1993	1.4663	12/9/1993	0.67
12/10/1993	1.4531	12/10/1993	0.671
12/13/1993	1.4651	12/13/1993	0.671
12/14/1993	1.4648	12/14/1993	0.674
12/15/1993	1.4689	12/15/1993	0.675
12/16/1993	1.4603	12/16/1993	0.674
12/17/1993	1.4594	12/17/1993	0.679
12/20/1993	1.4583	12/20/1993	0.678
12/21/1993	1.4503	12/21/1993	0.679
12/22/1993	1.436	12/22/1993	0.68
12/23/1993	1.4333	12/23/1993	0.678
12/27/1993	1.4427	12/27/1993	0.679
12/28/1993	1.4388	12/28/1993	0.679
12/29/1993	1.4668	12/29/1993	0.674
12/30/1993	1.4818	12/30/1993	0.676
12/31/1993	1.4883	12/31/1993	0.679
1/3/1994	1.4883	1/3/1994	0.679
1/4/1994	1.4834	1/4/1994	0.685
1/5/1994	1.4799	1/5/1994	0.685
1/6/1994	1.4829	1/6/1994	0.685
1/7/1994	1.4664	1/7/1994	0.686
1/10/1994	1.4721	1/10/1994	0.687
1/11/1994	1.4778	1/11/1994	0.69
1/12/1994	1.4633	1/12/1994	0.691
1/13/1994	1.478	1/13/1994	0.691
1/14/1994	1.477	1/14/1994	0.689
1/17/1994	1.4744	1/17/1994	0.695
1/18/1994	1.462	1/18/1994	0.697
1/19/1994	1.4618	1/19/1994	0.701
1/20/1994	1.4552	1/20/1994	0.703
1/21/1994	1.467	1/21/1994	0.702
1/24/1994	1.4664	1/24/1994	0.703
1/25/1994	1.4668	1/25/1994	0.708
1/26/1994	1.4708	1/26/1994	0.708
1/27/1994	1.4608	1/27/1994	0.707
1/28/1994	1.4692	1/28/1994	0.709
1/31/1994	1.4564	1/31/1994	0.709
2/1/1994	1.4483	2/1/1994	0.715
2/2/1994	1.4508	2/2/1994	0.715
2/3/1994	1.4516	2/3/1994	0.714
2/4/1994	1.4717	2/4/1994	0.711

2/7/1994	1.4688	2/7/1994	0.715
2/8/1994	1.4808	2/8/1994	0.717
2/9/1994	1.4765	2/9/1994	0.717
2/10/1994	1.4783	2/10/1994	0.718
2/11/1994	1.4801	2/11/1994	0.716
2/14/1994	1.4565	2/14/1994	0.708
2/15/1994	1.4555	2/15/1994	0.709
2/16/1994	1.4528	2/16/1994	0.713
2/17/1994	1.4558	2/17/1994	0.717
2/18/1994	1.4435	2/18/1994	0.714
2/22/1994	1.4502	2/22/1994	0.723
2/23/1994	1.4538	2/23/1994	0.724
2/24/1994	1.4308	2/24/1994	0.724
2/25/1994	1.4298	2/25/1994	0.718
2/28/1994	1.425	2/28/1994	0.713
3/1/1994	1.4365	3/1/1994	0.711
3/2/1994	1.4308	3/2/1994	0.706
3/3/1994	1.4373	3/3/1994	0.706
3/4/1994	1.4404	3/4/1994	0.714
3/7/1994	1.4386	3/7/1994	0.717
3/8/1994	1.4387	3/8/1994	0.716
3/9/1994	1.4348	3/9/1994	0.715
3/10/1994	1.4153	3/10/1994	0.707
3/11/1994	1.4213	3/11/1994	0.715
3/14/1994	1.4357	3/14/1994	0.718
3/15/1994	1.4421	3/15/1994	0.718
3/16/1994	1.4324	3/16/1994	0.714
3/17/1994	1.4381	3/17/1994	0.712
3/18/1994	1.4409	3/18/1994	0.712
3/21/1994	1.4308	3/21/1994	0.708
3/22/1994	1.4287	3/22/1994	0.711
3/23/1994	1.427	3/23/1994	0.712
3/24/1994	1.4154	3/24/1994	0.706
3/25/1994	1.4175	3/25/1994	0.711
3/28/1994	1.4212	3/28/1994	0.71
3/29/1994	1.4237	3/29/1994	0.703
3/30/1994	1.419	3/30/1994	0.701
3/31/1994	1.4124	3/31/1994	0.702
4/4/1994	1.425	4/4/1994	0.702
4/5/1994	1.4474	4/5/1994	0.704
4/6/1994	1.4481	4/6/1994	0.708
4/7/1994	1.4455	4/7/1994	0.717
4/8/1994	1.4452	4/8/1994	0.724
4/11/1994	1.441	4/11/1994	0.721

4/12/1994	1.445	4/12/1994	0.72
4/13/1994	1.4397	4/13/1994	0.721
4/14/1994	1.4464	4/14/1994	0.721
4/15/1994	1.453	4/15/1994	0.724
4/18/1994	1.4484	4/18/1994	0.717
4/19/1994	1.4433	4/19/1994	0.715
4/20/1994	1.4329	4/20/1994	0.711
4/21/1994	1.4349	4/21/1994	0.716
4/22/1994	1.4346	4/22/1994	0.719
4/25/1994	1.4338	4/25/1994	0.717
4/26/1994	1.4303	4/26/1994	0.717
4/28/1994	1.4119	4/28/1994	0.712
4/29/1994	1.4011	4/29/1994	0.715
5/2/1994	1.402	5/2/1994	0.712
5/3/1994	1.3962	5/3/1994	0.704
5/4/1994	1.4054	5/4/1994	0.712
5/5/1994	1.4155	5/5/1994	0.717
5/6/1994	1.4124	5/6/1994	0.716
5/9/1994	1.4107	5/9/1994	0.721
5/10/1994	1.4322	5/10/1994	0.724
5/11/1994	1.4261	5/11/1994	0.72
5/12/1994	1.4244	5/12/1994	0.719
5/13/1994	1.4257	5/13/1994	0.723
5/16/1994	1.4263	5/16/1994	0.727
5/17/1994	1.4218	5/17/1994	0.728
5/18/1994	1.408	5/18/1994	0.728
5/19/1994	1.4119	5/19/1994	0.728
5/20/1994	1.4055	5/20/1994	0.728
5/23/1994	1.4038	5/23/1994	0.734
5/24/1994	1.414	5/24/1994	0.735
5/25/1994	1.4036	5/25/1994	0.734
5/26/1994	1.4073	5/26/1994	0.733
5/27/1994	1.4017	5/27/1994	0.733
5/31/1994	1.4031	5/31/1994	0.737
6/1/1994	1.4012	6/1/1994	0.738
6/2/1994	1.4031	6/2/1994	0.738
6/3/1994	1.4191	6/3/1994	0.738
6/6/1994	1.4164	6/6/1994	0.734
6/7/1994	1.4127	6/7/1994	0.734
6/8/1994	1.4138	6/8/1994	0.734
6/9/1994	1.4105	6/9/1994	0.734
6/10/1994	1.4058	6/10/1994	0.735
6/13/1994	1.3863	6/13/1994	0.735
6/14/1994	1.3855	6/14/1994	0.729

6/15/1994	1.3713	6/15/1994	0.73
6/16/1994	1.3703	6/16/1994	0.731
6/17/1994	1.3542	6/17/1994	0.735
6/20/1994	1.3496	6/20/1994	0.739
6/21/1994	1.3421	6/21/1994	0.746
6/22/1994	1.3484	6/22/1994	0.735
6/23/1994	1.3493	6/23/1994	0.732
6/24/1994	1.3294	6/24/1994	0.729
6/27/1994	1.3276	6/27/1994	0.723
6/28/1994	1.3273	6/28/1994	0.722
6/29/1994	1.3344	6/29/1994	0.728
6/30/1994	1.3328	6/30/1994	0.728
7/1/1994	1.3383	7/1/1994	0.731
7/5/1994	1.3251	7/5/1994	0.725
7/6/1994	1.3276	7/6/1994	0.73
7/7/1994	1.3228	7/7/1994	0.727
7/8/1994	1.3168	7/8/1994	0.733
7/11/1994	1.2898	7/11/1994	0.736
7/12/1994	1.2903	7/12/1994	0.736
7/13/1994	1.2978	7/13/1994	0.738
7/14/1994	1.3108	7/14/1994	0.735
7/15/1994	1.3082	7/15/1994	0.732
7/18/1994	1.3038	7/18/1994	0.73
7/19/1994	1.3268	7/19/1994	0.736
7/20/1994	1.3206	7/20/1994	0.736
7/21/1994	1.3477	7/21/1994	0.737
7/22/1994	1.3553	7/22/1994	0.744
7/25/1994	1.3483	7/25/1994	0.744
7/26/1994	1.3456	7/26/1994	0.742
7/27/1994	1.3336	7/27/1994	0.738
7/28/1994	1.349	7/28/1994	0.739
7/29/1994	1.34	7/29/1994	0.739
8/1/1994	1.3306	8/1/1994	0.737
8/2/1994	1.3369	8/2/1994	0.733
8/3/1994	1.3317	8/3/1994	0.73
8/4/1994	1.3408	8/4/1994	0.736
8/5/1994	1.3333	8/5/1994	0.743
8/8/1994	1.335	8/8/1994	0.739
8/9/1994	1.3336	8/9/1994	0.741
8/10/1994	1.3348	8/10/1994	0.743
8/11/1994	1.3132	8/11/1994	0.744
8/12/1994	1.303	8/12/1994	0.741
8/15/1994	1.303	8/15/1994	0.741
8/16/1994	1.3076	8/16/1994	0.743

8/17/1994	1.305	8/17/1994	0.737
8/18/1994	1.2959	8/18/1994	0.739
8/19/1994	1.2945	8/19/1994	0.738
8/22/1994	1.2876	8/22/1994	0.734
8/23/1994	1.2913	8/23/1994	0.736
8/24/1994	1.3017	8/24/1994	0.742
8/25/1994	1.3023	8/25/1994	0.744
8/26/1994	1.3303	8/26/1994	0.742
8/29/1994	1.3318	8/29/1994	0.743
8/30/1994	1.3293	8/30/1994	0.744
8/31/1994	1.3325	8/31/1994	0.743
9/1/1994	1.3226	9/1/1994	0.744
9/2/1994	1.3065	9/2/1994	0.742
9/6/1994	1.2932	9/6/1994	0.741
9/7/1994	1.2963	9/7/1994	0.743
9/8/1994	1.3013	9/8/1994	0.747
9/9/1994	1.2809	9/9/1994	0.745
9/12/1994	1.286	9/12/1994	0.743
9/13/1994	1.2853	9/13/1994	0.743
9/14/1994	1.2808	9/14/1994	0.743
9/15/1994	1.2848	9/15/1994	0.743
9/16/1994	1.2793	9/16/1994	0.744
9/19/1994	1.2852	9/19/1994	0.742
9/20/1994	1.2866	9/20/1994	0.743
9/21/1994	1.2828	9/21/1994	0.734
9/22/1994	1.2833	9/22/1994	0.735
9/23/1994	1.2858	9/23/1994	0.742
9/26/1994	1.2856	9/26/1994	0.74
9/27/1994	1.2777	9/27/1994	0.739
9/28/1994	1.2863	9/28/1994	0.739
9/29/1994	1.2858	9/29/1994	0.739
9/30/1994	1.2868	9/30/1994	0.739
10/3/1994	1.2923	10/3/1994	0.74
10/4/1994	1.2843	10/4/1994	0.739
10/5/1994	1.2788	10/5/1994	0.74
10/6/1994	1.2793	10/6/1994	0.739
10/7/1994	1.2796	10/7/1994	0.738
10/10/1994	1.2823	10/10/1994	0.738
10/11/1994	1.2892	10/11/1994	0.736
10/12/1994	1.2848	10/12/1994	0.736
10/13/1994	1.2743	10/13/1994	0.737
10/14/1994	1.2638	10/14/1994	0.734
10/17/1994	1.2471	10/17/1994	0.734
10/18/1994	1.2477	10/18/1994	0.735

10/19/1994	1.2458	10/19/1994	0.736
10/20/1994	1.2381	10/20/1994	0.732
10/21/1994	1.2474	10/21/1994	0.732
10/24/1994	1.2436	10/24/1994	0.736
10/25/1994	1.2473	10/25/1994	0.738
10/26/1994	1.2432	10/26/1994	0.743
10/27/1994	1.2523	10/27/1994	0.744
10/28/1994	1.2598	10/28/1994	0.743
10/31/1994	1.2556	10/31/1994	0.743
11/1/1994	1.2458	11/1/1994	0.74
11/2/1994	1.2638	11/2/1994	0.743
11/3/1994	1.2688	11/3/1994	0.743
11/4/1994	1.2675	11/4/1994	0.751
11/7/1994	1.2685	11/7/1994	0.753
11/8/1994	1.262	11/8/1994	0.753
11/9/1994	1.2816	11/9/1994	0.753
11/10/1994	1.2843	11/10/1994	0.755
11/11/1994	1.2828	11/11/1994	0.752
11/14/1994	1.2973	11/14/1994	0.751
11/15/1994	1.3093	11/15/1994	0.752
11/16/1994	1.3043	11/16/1994	0.751
11/17/1994	1.3034	11/17/1994	0.753
11/18/1994	1.3183	11/18/1994	0.758
11/21/1994	1.3186	11/21/1994	0.762
11/22/1994	1.3208	11/22/1994	0.763
11/23/1994	1.3194	11/23/1994	0.76
11/25/1994	1.3203	11/25/1994	0.759
11/28/1994	1.3283	11/28/1994	0.763
11/29/1994	1.3289	11/29/1994	0.763
11/30/1994	1.3263	11/30/1994	0.768
12/1/1994	1.3293	12/1/1994	0.766
12/2/1994	1.3333	12/2/1994	0.769
12/5/1994	1.3269	12/5/1994	0.77
12/6/1994	1.3273	12/6/1994	0.771
12/7/1994	1.3255	12/7/1994	0.77
12/8/1994	1.3355	12/8/1994	0.773
12/9/1994	1.337	12/9/1994	0.774
12/12/1994	1.3328	12/12/1994	0.774
12/13/1994	1.3296	12/13/1994	0.775
12/14/1994	1.3273	12/14/1994	0.776
12/15/1994	1.3261	12/15/1994	0.778
12/16/1994	1.3326	12/16/1994	0.775
12/19/1994	1.3319	12/19/1994	0.776
12/20/1994	1.3278	12/20/1994	0.775

12/21/1994	1.332	12/21/1994	0.775
12/22/1994	1.3314	12/22/1994	0.777
12/23/1994	1.3327	12/23/1994	0.775
12/27/1994	1.3298	12/27/1994	0.776
12/28/1994	1.3021	12/28/1994	0.776
12/29/1994	1.3123	12/29/1994	0.776
12/30/1994	1.3088	12/30/1994	0.776
1/3/1995	1.3133	1/3/1995	0.768
1/4/1995	1.3098	1/4/1995	0.769
1/5/1995	1.3014	1/5/1995	0.768
1/6/1995	1.3103	1/6/1995	0.765
1/9/1995	1.2868	1/9/1995	0.763
1/10/1995	1.2813	1/10/1995	0.767
1/11/1995	1.2888	1/11/1995	0.768
1/12/1995	1.2809	1/12/1995	0.767
1/13/1995	1.2878	1/13/1995	0.756
1/16/1995	1.284	1/16/1995	0.76
1/17/1995	1.2856	1/17/1995	0.759
1/18/1995	1.2912	1/18/1995	0.762
1/19/1995	1.2743	1/19/1995	0.767
1/20/1995	1.2713	1/20/1995	0.769
1/23/1995	1.2695	1/23/1995	0.768
1/24/1995	1.271	1/24/1995	0.77
1/25/1995	1.2765	1/25/1995	0.765
1/26/1995	1.2765	1/26/1995	0.766
1/27/1995	1.2738	1/27/1995	0.759
1/30/1995	1.2673	1/30/1995	0.76
1/31/1995	1.2861	1/31/1995	0.757
2/1/1995	1.2845	2/1/1995	0.758
2/2/1995	1.2843	2/2/1995	0.758
2/3/1995	1.2931	2/3/1995	0.75
2/6/1995	1.2943	2/6/1995	0.751
2/7/1995	1.3006	2/7/1995	0.745
2/8/1995	1.2958	2/8/1995	0.745
2/9/1995	1.2933	2/9/1995	0.742
2/10/1995	1.2825	2/10/1995	0.744
2/13/1995	1.2848	2/13/1995	0.744
2/14/1995	1.2735	2/14/1995	0.747
2/15/1995	1.2756	2/15/1995	0.746
2/16/1995	1.2602	2/16/1995	0.744
2/17/1995	1.2542	2/17/1995	0.737
2/21/1995	1.2428	2/21/1995	0.743
2/22/1995	1.2466	2/22/1995	0.739
2/23/1995	1.2484	2/23/1995	0.737

2/24/1995	1.2456	2/24/1995	0.738
2/27/1995	1.2433	2/27/1995	0.739
2/28/1995	1.2368	2/28/1995	0.739
3/1/1995	1.2391	3/1/1995	0.735
3/2/1995	1.2235	3/2/1995	0.736
3/3/1995	1.201	3/3/1995	0.736
3/6/1995	1.1743	3/6/1995	0.74
3/7/1995	1.14	3/7/1995	0.738
3/8/1995	1.1643	3/8/1995	0.739
3/9/1995	1.1646	3/9/1995	0.742
3/10/1995	1.1815	3/10/1995	0.744
3/13/1995	1.1725	3/13/1995	0.746
3/14/1995	1.1768	3/14/1995	0.744
3/15/1995	1.1525	3/15/1995	0.746
3/16/1995	1.1638	3/16/1995	0.746
3/17/1995	1.1518	3/17/1995	0.734
3/20/1995	1.1663	3/20/1995	0.724
3/21/1995	1.1723	3/21/1995	0.726
3/22/1995	1.1638	3/22/1995	0.725
3/23/1995	1.1623	3/23/1995	0.726
3/24/1995	1.1728	3/24/1995	0.73
3/27/1995	1.1595	3/27/1995	0.726
3/28/1995	1.1458	3/28/1995	0.728
3/29/1995	1.1418	3/29/1995	0.723
3/30/1995	1.1688	3/30/1995	0.73
3/31/1995	1.1313	3/31/1995	0.734
4/3/1995	1.1234	4/3/1995	0.734
4/4/1995	1.1323	4/4/1995	0.733
4/5/1995	1.1233	4/5/1995	0.74
4/6/1995	1.1275	4/6/1995	0.74
4/7/1995	1.1262	4/7/1995	0.743
4/10/1995	1.1605	4/10/1995	0.738
4/11/1995	1.1542	4/11/1995	0.74
4/12/1995	1.1529	4/12/1995	0.742
4/13/1995	1.144	4/13/1995	0.739
4/17/1995	1.1266	4/17/1995	0.743
4/18/1995	1.115	4/18/1995	0.742
4/19/1995	1.1328	4/19/1995	0.733
4/20/1995	1.1418	4/20/1995	0.735
4/21/1995	1.132	4/21/1995	0.728
4/24/1995	1.14	4/24/1995	0.728
4/25/1995	1.129	4/25/1995	0.727
4/26/1995	1.131	4/26/1995	0.726
4/27/1995	1.1362	4/27/1995	0.729

4/28/1995	1.1443	4/28/1995	0.728
5/1/1995	1.145	5/1/1995	0.729
5/2/1995	1.135	5/2/1995	0.728
5/3/1995	1.1335	5/3/1995	0.733
5/4/1995	1.1325	5/4/1995	0.741
5/5/1995	1.1333	5/5/1995	0.743
5/8/1995	1.1278	5/8/1995	0.737
5/9/1995	1.1398	5/9/1995	0.726
5/10/1995	1.1496	5/10/1995	0.727
5/11/1995	1.1941	5/11/1995	0.734
5/12/1995	1.206	5/12/1995	0.74
5/15/1995	1.198	5/15/1995	0.733
5/16/1995	1.207	5/16/1995	0.729
5/17/1995	1.2078	5/17/1995	0.732
5/18/1995	1.202	5/18/1995	0.718
5/19/1995	1.2015	5/19/1995	0.717
5/22/1995	1.1991	5/22/1995	0.716
5/23/1995	1.2028	5/23/1995	0.719
5/24/1995	1.1993	5/24/1995	0.716
5/25/1995	1.1578	5/25/1995	0.721
5/26/1995	1.1336	5/26/1995	0.719
5/30/1995	1.145	5/30/1995	0.721
5/31/1995	1.167	5/31/1995	0.718
6/1/1995	1.1621	6/1/1995	0.715
6/2/1995	1.1583	6/2/1995	0.715
6/5/1995	1.1597	6/5/1995	0.714
6/6/1995	1.1634	6/6/1995	0.717
6/7/1995	1.1641	6/7/1995	0.72
6/8/1995	1.1626	6/8/1995	0.721
6/9/1995	1.1617	6/9/1995	0.719
6/12/1995	1.1548	6/12/1995	0.719
6/13/1995	1.1609	6/13/1995	0.72
6/14/1995	1.155	6/14/1995	0.721
6/15/1995	1.1633	6/15/1995	0.727
6/16/1995	1.1612	6/16/1995	0.728
6/19/1995	1.1603	6/19/1995	0.726
6/20/1995	1.153	6/20/1995	0.723
6/21/1995	1.1435	6/21/1995	0.725
6/22/1995	1.1579	6/22/1995	0.72
6/23/1995	1.1462	6/23/1995	0.72
6/26/1995	1.1503	6/26/1995	0.72
6/27/1995	1.1465	6/27/1995	0.714
6/28/1995	1.1594	6/28/1995	0.716
6/29/1995	1.1473	6/29/1995	0.715

6/30/1995	1.1495	6/30/1995	0.709
7/3/1995	1.1456	7/3/1995	0.709
7/5/1995	1.1454	7/5/1995	0.711
7/6/1995	1.1427	7/6/1995	0.712
7/7/1995	1.1576	7/7/1995	0.716
7/10/1995	1.1584	7/10/1995	0.714
7/11/1995	1.1678	7/11/1995	0.72
7/12/1995	1.166	7/12/1995	0.724
7/13/1995	1.1591	7/13/1995	0.733
7/14/1995	1.1629	7/14/1995	0.73
7/17/1995	1.1663	7/17/1995	0.733
7/18/1995	1.1588	7/18/1995	0.733
7/19/1995	1.147	7/19/1995	0.731
7/20/1995	1.1502	7/20/1995	0.734
7/21/1995	1.155	7/21/1995	0.735
7/24/1995	1.1501	7/24/1995	0.739
7/25/1995	1.1583	7/25/1995	0.738
7/26/1995	1.1515	7/26/1995	0.738
7/27/1995	1.1471	7/27/1995	0.734
7/28/1995	1.1478	7/28/1995	0.738
7/31/1995	1.1521	7/31/1995	0.739
8/1/1995	1.1381	8/1/1995	0.74
8/2/1995	1.1578	8/2/1995	0.742
8/3/1995	1.1496	8/3/1995	0.738
8/4/1995	1.1525	8/4/1995	0.743
8/7/1995	1.1655	8/7/1995	0.741
8/8/1995	1.167	8/8/1995	0.743
8/9/1995	1.1632	8/9/1995	0.741
8/10/1995	1.1758	8/10/1995	0.741
8/11/1995	1.1948	8/11/1995	0.743
8/14/1995	1.1925	8/14/1995	0.742
8/15/1995	1.2295	8/15/1995	0.736
8/16/1995	1.2295	8/16/1995	0.733
8/17/1995	1.2208	8/17/1995	0.732
8/18/1995	1.2223	8/18/1995	0.735
8/21/1995	1.2254	8/21/1995	0.737
8/22/1995	1.2326	8/22/1995	0.74
8/23/1995	1.2261	8/23/1995	0.741
8/24/1995	1.217	8/24/1995	0.74
8/25/1995	1.2105	8/25/1995	0.743
8/28/1995	1.2055	8/28/1995	0.743
8/29/1995	1.2163	8/29/1995	0.752
8/30/1995	1.2112	8/30/1995	0.753
8/31/1995	1.2013	8/31/1995	0.751

9/1/1995	1.1963	9/1/1995	0.751
9/5/1995	1.2001	9/5/1995	0.751
9/6/1995	1.2133	9/6/1995	0.752
9/7/1995	1.2155	9/7/1995	0.752
9/8/1995	1.2161	9/8/1995	0.752
9/11/1995	1.2088	9/11/1995	0.753
9/12/1995	1.2033	9/12/1995	0.759
9/13/1995	1.2185	9/13/1995	0.766
9/14/1995	1.2124	9/14/1995	0.761
9/15/1995	1.2073	9/15/1995	0.76
9/18/1995	1.2054	9/18/1995	0.755
9/19/1995	1.2043	9/19/1995	0.761
9/20/1995	1.172	9/20/1995	0.755
9/21/1995	1.1385	9/21/1995	0.748
9/22/1995	1.1453	9/22/1995	0.746
9/25/1995	1.1515	9/25/1995	0.75
9/26/1995	1.1638	9/26/1995	0.748
9/27/1995	1.152	9/27/1995	0.749
9/28/1995	1.1432	9/28/1995	0.752
9/29/1995	1.1543	9/29/1995	0.755
10/2/1995	1.1511	10/2/1995	0.761
10/3/1995	1.1565	10/3/1995	0.769
10/4/1995	1.1533	10/4/1995	0.764
10/5/1995	1.1385	10/5/1995	0.758
10/6/1995	1.144	10/6/1995	0.762
10/9/1995	1.1408	10/9/1995	0.764
10/10/1995	1.1493	10/10/1995	0.76
10/11/1995	1.1571	10/11/1995	0.762
10/12/1995	1.1491	10/12/1995	0.759
10/13/1995	1.1548	10/13/1995	0.759
10/16/1995	1.1518	10/16/1995	0.759
10/17/1995	1.1481	10/17/1995	0.753
10/18/1995	1.1568	10/18/1995	0.754
10/19/1995	1.1475	10/19/1995	0.751
10/20/1995	1.141	10/20/1995	0.749
10/23/1995	1.1279	10/23/1995	0.747
10/24/1995	1.1353	10/24/1995	0.747
10/25/1995	1.131	10/25/1995	0.748
10/26/1995	1.1295	10/26/1995	0.755
10/27/1995	1.1353	10/27/1995	0.754
10/30/1995	1.1377	10/30/1995	0.76
10/31/1995	1.1361	10/31/1995	0.76
11/1/1995	1.139	11/1/1995	0.76
11/2/1995	1.1456	11/2/1995	0.757

11/3/1995	1.139	11/3/1995	0.758
11/6/1995	1.1374	11/6/1995	0.754
11/7/1995	1.1395	11/7/1995	0.752
11/8/1995	1.1448	11/8/1995	0.752
11/9/1995	1.1362	11/9/1995	0.736
11/10/1995	1.1388	11/10/1995	0.738
11/13/1995	1.143	11/13/1995	0.738
11/14/1995	1.1415	11/14/1995	0.74
11/15/1995	1.1363	11/15/1995	0.735
11/16/1995	1.1391	11/16/1995	0.74
11/17/1995	1.1373	11/17/1995	0.74
11/20/1995	1.1365	11/20/1995	0.744
11/21/1995	1.1366	11/21/1995	0.744
11/22/1995	1.1366	11/22/1995	0.74
11/24/1995	1.1448	11/24/1995	0.739
11/27/1995	1.1574	11/27/1995	0.743
11/28/1995	1.1573	11/28/1995	0.748
11/29/1995	1.1655	11/29/1995	0.748
11/30/1995	1.1765	11/30/1995	0.743
12/1/1995	1.1765	12/1/1995	0.739
12/4/1995	1.1678	12/4/1995	0.738
12/5/1995	1.1653	12/5/1995	0.739
12/6/1995	1.169	12/6/1995	0.739
12/7/1995	1.17	12/7/1995	0.739
12/8/1995	1.169	12/8/1995	0.737
12/11/1995	1.168	12/11/1995	0.736
12/12/1995	1.175	12/12/1995	0.74
12/13/1995	1.177	12/13/1995	0.744
12/14/1995	1.163	12/14/1995	0.739
12/15/1995	1.163	12/15/1995	0.743
12/18/1995	1.146	12/18/1995	0.74
12/19/1995	1.157	12/19/1995	0.741
12/20/1995	1.154	12/20/1995	0.741
12/21/1995	1.158	12/21/1995	0.74
12/22/1995	1.157	12/22/1995	0.74
12/26/1995	1.152	12/26/1995	0.741
12/27/1995	1.157	12/27/1995	0.748
12/28/1995	1.155	12/28/1995	0.744
12/29/1995	1.153	12/29/1995	0.744
1/2/1996	1.159	1/2/1996	0.744
1/3/1996	1.165	1/3/1996	0.748
1/4/1996	1.163	1/4/1996	0.739
1/5/1996	1.161	1/5/1996	0.747
1/8/1996	1.161	1/8/1996	0.747

1/9/1996	1.163	1/9/1996	0.744
1/10/1996	1.16	1/10/1996	0.746
1/11/1996	1.162	1/11/1996	0.744
1/12/1996	1.163	1/12/1996	0.743
1/15/1996	1.166	1/15/1996	0.741
1/16/1996	1.179	1/16/1996	0.744
1/17/1996	1.189	1/17/1996	0.741
1/18/1996	1.189	1/18/1996	0.739
1/19/1996	1.194	1/19/1996	0.734
1/22/1996	1.187	1/22/1996	0.734
1/23/1996	1.188	1/23/1996	0.734
1/24/1996	1.192	1/24/1996	0.738
1/25/1996	1.197	1/25/1996	0.738
1/26/1996	1.211	1/26/1996	0.738
1/29/1996	1.206	1/29/1996	0.741
1/30/1996	1.216	1/30/1996	0.742
1/31/1996	1.212	1/31/1996	0.745
2/1/1996	1.215	2/1/1996	0.748
2/2/1996	1.214	2/2/1996	0.758
2/5/1996	1.196	2/5/1996	0.755
2/6/1996	1.199	2/6/1996	0.754
2/7/1996	1.206	2/7/1996	0.752
2/8/1996	1.204	2/8/1996	0.758
2/9/1996	1.207	2/9/1996	0.755
2/12/1996	1.205	2/12/1996	0.755
2/13/1996	1.203	2/13/1996	0.754
2/14/1996	1.195	2/14/1996	0.754
2/15/1996	1.197	2/15/1996	0.755
2/16/1996	1.184	2/16/1996	0.755
2/20/1996	1.179	2/20/1996	0.753
2/21/1996	1.184	2/21/1996	0.751
2/22/1996	1.181	2/22/1996	0.756
2/23/1996	1.176	2/23/1996	0.757
2/26/1996	1.178	2/26/1996	0.757
2/27/1996	1.181	2/27/1996	0.759
2/28/1996	1.195	2/28/1996	0.763
2/29/1996	1.201	2/29/1996	0.765
3/1/1996	1.204	3/1/1996	0.761
3/4/1996	1.202	3/4/1996	0.76
3/5/1996	1.199	3/5/1996	0.76
3/6/1996	1.201	3/6/1996	0.764
3/7/1996	1.199	3/7/1996	0.763
3/8/1996	1.202	3/8/1996	0.767
3/11/1996	1.201	3/11/1996	0.767

3/12/1996	1.193	3/12/1996	0.77
3/13/1996	1.188	3/13/1996	0.774
3/14/1996	1.187	3/14/1996	0.774
3/15/1996	1.186	3/15/1996	0.774
3/18/1996	1.191	3/18/1996	0.774
3/19/1996	1.189	3/19/1996	0.773
3/20/1996	1.192	3/20/1996	0.776
3/21/1996	1.196	3/21/1996	0.778
3/22/1996	1.193	3/22/1996	0.776
3/25/1996	1.192	3/25/1996	0.773
3/26/1996	1.193	3/26/1996	0.773
3/27/1996	1.197	3/27/1996	0.78
3/28/1996	1.189	3/28/1996	0.781
3/29/1996	1.19	3/29/1996	0.781
4/1/1996	1.194	4/1/1996	0.785
4/2/1996	1.194	4/2/1996	0.782
4/3/1996	1.197	4/3/1996	0.781
4/4/1996	1.192	4/4/1996	0.781
4/8/1996	1.195	4/8/1996	0.784
4/9/1996	1.212	4/9/1996	0.786
4/10/1996	1.214	4/10/1996	0.788
4/11/1996	1.221	4/11/1996	0.79
4/12/1996	1.227	4/12/1996	0.791
4/15/1996	1.235	4/15/1996	0.789
4/16/1996	1.229	4/16/1996	0.786
4/17/1996	1.227	4/17/1996	0.787
4/18/1996	1.217	4/18/1996	0.783
4/19/1996	1.228	4/19/1996	0.783
4/22/1996	1.228	4/22/1996	0.786
4/23/1996	1.232	4/23/1996	0.79
4/24/1996	1.23	4/24/1996	0.785
4/25/1996	1.238	4/25/1996	0.789
4/26/1996	1.235	4/26/1996	0.79
4/29/1996	1.237	4/29/1996	0.787
4/30/1996	1.243	4/30/1996	0.787
5/1/1996	1.251	5/1/1996	0.79
5/2/1996	1.244	5/2/1996	0.798
5/3/1996	1.242	5/3/1996	0.796
5/6/1996	1.244	5/6/1996	0.797
5/7/1996	1.244	5/7/1996	0.799
5/8/1996	1.234	5/8/1996	0.801
5/9/1996	1.239	5/9/1996	0.798
5/10/1996	1.248	5/10/1996	0.802
5/13/1996	1.249	5/13/1996	0.802

5/14/1996	1.251	5/14/1996	0.802
5/15/1996	1.253	5/15/1996	0.8
5/16/1996	1.255	5/16/1996	0.801
5/17/1996	1.26	5/17/1996	0.799
5/20/1996	1.262	5/20/1996	0.794
5/21/1996	1.269	5/21/1996	0.793
5/22/1996	1.268	5/22/1996	0.795
5/23/1996	1.266	5/23/1996	0.794
5/24/1996	1.266	5/24/1996	0.791
5/28/1996	1.272	5/28/1996	0.794
5/29/1996	1.263	5/29/1996	0.798
5/30/1996	1.259	5/30/1996	0.797
5/31/1996	1.249	5/31/1996	0.798
6/3/1996	1.253	6/3/1996	0.802
6/4/1996	1.257	6/4/1996	0.797
6/5/1996	1.256	6/5/1996	0.792
6/6/1996	1.258	6/6/1996	0.786
6/7/1996	1.27	6/7/1996	0.792
6/10/1996	1.267	6/10/1996	0.794
6/11/1996	1.264	6/11/1996	0.791
6/12/1996	1.263	6/12/1996	0.791
6/13/1996	1.254	6/13/1996	0.791
6/14/1996	1.256	6/14/1996	0.793
6/17/1996	1.252	6/17/1996	0.791
6/18/1996	1.246	6/18/1996	0.789
6/19/1996	1.253	6/19/1996	0.788
6/20/1996	1.255	6/20/1996	0.789
6/21/1996	1.267	6/21/1996	0.789
6/24/1996	1.262	6/24/1996	0.79
6/25/1996	1.26	6/25/1996	0.79
6/26/1996	1.257	6/26/1996	0.79
6/27/1996	1.247	6/27/1996	0.788
6/28/1996	1.253	6/28/1996	0.787
7/1/1996	1.25	7/1/1996	0.787
7/2/1996	1.251	7/2/1996	0.782
7/3/1996	1.253	7/3/1996	0.783
7/5/1996	1.261	7/5/1996	0.795
7/8/1996	1.263	7/8/1996	0.793
7/9/1996	1.263	7/9/1996	0.793
7/10/1996	1.262	7/10/1996	0.798
7/11/1996	1.257	7/11/1996	0.797
7/12/1996	1.26	7/12/1996	0.797
7/15/1996	1.252	7/15/1996	0.795
7/16/1996	1.217	7/16/1996	0.79

7/17/1996	1.212	7/17/1996	0.787
7/18/1996	1.219	7/18/1996	0.791
7/19/1996	1.216	7/19/1996	0.792
7/22/1996	1.207	7/22/1996	0.79
7/23/1996	1.213	7/23/1996	0.79
7/24/1996	1.214	7/24/1996	0.79
7/25/1996	1.205	7/25/1996	0.788
7/26/1996	1.209	7/26/1996	0.787
7/29/1996	1.206	7/29/1996	0.787
7/30/1996	1.202	7/30/1996	0.779
7/31/1996	1.197	7/31/1996	0.774
8/1/1996	1.202	8/1/1996	0.773
8/2/1996	1.201	8/2/1996	0.774
8/5/1996	1.202	8/5/1996	0.772
8/6/1996	1.207	8/6/1996	0.775
8/7/1996	1.209	8/7/1996	0.777
8/8/1996	1.21	8/8/1996	0.779
8/9/1996	1.204	8/9/1996	0.779
8/12/1996	1.202	8/12/1996	0.778
8/13/1996	1.199	8/13/1996	0.779
8/14/1996	1.21	8/14/1996	0.78
8/15/1996	1.206	8/15/1996	0.783
8/16/1996	1.208	8/16/1996	0.783
8/19/1996	1.206	8/19/1996	0.791
8/20/1996	1.206	8/20/1996	0.786
8/21/1996	1.2	8/21/1996	0.791
8/22/1996	1.207	8/22/1996	0.791
8/23/1996	1.193	8/23/1996	0.791
8/26/1996	1.193	8/26/1996	0.791
8/27/1996	1.194	8/27/1996	0.788
8/28/1996	1.192	8/28/1996	0.791
8/29/1996	1.194	8/29/1996	0.791
8/30/1996	1.201	8/30/1996	0.79
9/3/1996	1.207	9/3/1996	0.791
9/4/1996	1.206	9/4/1996	0.791
9/5/1996	1.208	9/5/1996	0.794
9/6/1996	1.219	9/6/1996	0.799
9/9/1996	1.223	9/9/1996	0.801
9/10/1996	1.236	9/10/1996	0.799
9/11/1996	1.235	9/11/1996	0.799
9/12/1996	1.237	9/12/1996	0.797
9/13/1996	1.243	9/13/1996	0.79
9/16/1996	1.24	9/16/1996	0.789
9/17/1996	1.244	9/17/1996	0.79

9/18/1996	1.242	9/18/1996	0.788
9/19/1996	1.242	9/19/1996	0.791
9/20/1996	1.239	9/20/1996	0.793
9/23/1996	1.236	9/23/1996	0.792
9/24/1996	1.226	9/24/1996	0.786
9/25/1996	1.241	9/25/1996	0.791
9/26/1996	1.253	9/26/1996	0.793
9/27/1996	1.256	9/27/1996	0.791
9/30/1996	1.255	9/30/1996	0.791
10/1/1996	1.255	10/1/1996	0.791
10/2/1996	1.258	10/2/1996	0.794
10/3/1996	1.255	10/3/1996	0.791
10/4/1996	1.257	10/4/1996	0.789
10/7/1996	1.255	10/7/1996	0.788
10/8/1996	1.253	10/8/1996	0.791
10/9/1996	1.253	10/9/1996	0.79
10/10/1996	1.249	10/10/1996	0.79
10/11/1996	1.253	10/11/1996	0.79
10/14/1996	1.254	10/14/1996	0.791
10/15/1996	1.268	10/15/1996	0.79
10/16/1996	1.267	10/16/1996	0.791
10/17/1996	1.269	10/17/1996	0.793
10/18/1996	1.27	10/18/1996	0.795
10/21/1996	1.263	10/21/1996	0.797
10/22/1996	1.253	10/22/1996	0.794
10/23/1996	1.253	10/23/1996	0.794
10/24/1996	1.255	10/24/1996	0.792
10/25/1996	1.262	10/25/1996	0.79
10/28/1996	1.261	10/28/1996	0.791
10/29/1996	1.255	10/29/1996	0.791
10/30/1996	1.254	10/30/1996	0.792
10/31/1996	1.268	10/31/1996	0.791
11/1/1996	1.269	11/1/1996	0.789
11/4/1996	1.266	11/4/1996	0.788
11/5/1996	1.276	11/5/1996	0.786
11/6/1996	1.277	11/6/1996	0.791
11/7/1996	1.273	11/7/1996	0.783
11/8/1996	1.266	11/8/1996	0.787
11/11/1996	1.255	11/11/1996	0.787
11/12/1996	1.269	11/12/1996	0.788
11/13/1996	1.271	11/13/1996	0.788
11/14/1996	1.276	11/14/1996	0.79
11/15/1996	1.279	11/15/1996	0.79
11/18/1996	1.267	11/18/1996	0.793

11/19/1996	1.271	11/19/1996	0.794
11/20/1996	1.265	11/20/1996	0.8
11/21/1996	1.267	11/21/1996	0.811
11/22/1996	1.271	11/22/1996	0.814
11/25/1996	1.287	11/25/1996	0.81
11/26/1996	1.29	11/26/1996	0.81
11/27/1996	1.291	11/27/1996	0.81
11/29/1996	1.304	11/29/1996	0.816
12/2/1996	1.323	12/2/1996	0.817
12/3/1996	1.32	12/3/1996	0.795
12/4/1996	1.32	12/4/1996	0.799
12/5/1996	1.314	12/5/1996	0.799
12/6/1996	1.316	12/6/1996	0.798
12/9/1996	1.328	12/9/1996	0.803
12/10/1996	1.326	12/10/1996	0.802
12/11/1996	1.31	12/11/1996	0.79
12/12/1996	1.312	12/12/1996	0.793
12/13/1996	1.325	12/13/1996	0.791
12/16/1996	1.32	12/16/1996	0.792
12/17/1996	1.325	12/17/1996	0.796
12/18/1996	1.329	12/18/1996	0.791
12/19/1996	1.339	12/19/1996	0.794
12/20/1996	1.334	12/20/1996	0.796
12/23/1996	1.337	12/23/1996	0.798
12/24/1996	1.344	12/24/1996	0.795
12/26/1996	1.346	12/26/1996	0.795
12/27/1996	1.35	12/27/1996	0.794
12/30/1996	1.35	12/30/1996	0.796
12/31/1996	1.341	12/31/1996	0.794
1/2/1997	1.345	1/2/1997	0.791
1/3/1997	1.359	1/3/1997	0.791
1/6/1997	1.352	1/6/1997	0.789
1/7/1997	1.354	1/7/1997	0.79
1/8/1997	1.364	1/8/1997	0.781
1/9/1997	1.369	1/9/1997	0.781
1/10/1997	1.376	1/10/1997	0.781
1/13/1997	1.377	1/13/1997	0.778
1/14/1997	1.376	1/14/1997	0.78
1/15/1997	1.372	1/15/1997	0.775
1/16/1997	1.377	1/16/1997	0.779
1/17/1997	1.399	1/17/1997	0.78
1/20/1997	1.416	1/20/1997	0.776
1/21/1997	1.418	1/21/1997	0.777
1/22/1997	1.429	1/22/1997	0.776

1/23/1997	1.417	1/23/1997	0.771
1/24/1997	1.406	1/24/1997	0.771
1/27/1997	1.429	1/27/1997	0.772
1/28/1997	1.427	1/28/1997	0.768
1/29/1997	1.426	1/29/1997	0.771
1/30/1997	1.423	1/30/1997	0.765
1/31/1997	1.423	1/31/1997	0.762
2/3/1997	1.417	2/3/1997	0.765
2/4/1997	1.426	2/4/1997	0.764
2/5/1997	1.424	2/5/1997	0.763
2/6/1997	1.426	2/6/1997	0.765
2/7/1997	1.427	2/7/1997	0.761
2/10/1997	1.425	2/10/1997	0.758
2/11/1997	1.437	2/11/1997	0.758
2/12/1997	1.452	2/12/1997	0.759
2/13/1997	1.455	2/13/1997	0.766
2/14/1997	1.464	2/14/1997	0.765
2/18/1997	1.47	2/18/1997	0.765
2/19/1997	1.485	2/19/1997	0.767
2/20/1997	1.474	2/20/1997	0.772
2/21/1997	1.471	2/21/1997	0.777
2/24/1997	1.458	2/24/1997	0.777
2/25/1997	1.46	2/25/1997	0.776
2/26/1997	1.479	2/26/1997	0.776
2/27/1997	1.474	2/27/1997	0.775
2/28/1997	1.478	2/28/1997	0.779
3/3/1997	1.477	3/3/1997	0.788
3/4/1997	1.486	3/4/1997	0.789
3/5/1997	1.481	3/5/1997	0.784
3/6/1997	1.482	3/6/1997	0.786
3/7/1997	1.48	3/7/1997	0.787
3/10/1997	1.473	3/10/1997	0.789
3/11/1997	1.471	3/11/1997	0.793
3/12/1997	1.455	3/12/1997	0.795
3/13/1997	1.464	3/13/1997	0.794
3/14/1997	1.456	3/14/1997	0.8
3/17/1997	1.459	3/17/1997	0.793
3/18/1997	1.438	3/18/1997	0.788
3/19/1997	1.442	3/19/1997	0.787
3/20/1997	1.455	3/20/1997	0.787
3/21/1997	1.457	3/21/1997	0.786
3/24/1997	1.458	3/24/1997	0.789
3/25/1997	1.465	3/25/1997	0.783
3/26/1997	1.463	3/26/1997	0.785

3/27/1997	1.445	3/27/1997	0.785
3/31/1997	1.448	3/31/1997	0.786
4/1/1997	1.44	4/1/1997	0.786
4/2/1997	1.442	4/2/1997	0.783
4/3/1997	1.434	4/3/1997	0.777
4/4/1997	1.442	4/4/1997	0.776
4/7/1997	1.469	4/7/1997	0.776
4/8/1997	1.473	4/8/1997	0.78
4/9/1997	1.48	4/9/1997	0.785
4/10/1997	1.468	4/10/1997	0.785
4/11/1997	1.462	4/11/1997	0.788
4/14/1997	1.471	4/14/1997	0.779
4/15/1997	1.467	4/15/1997	0.774
4/16/1997	1.472	4/16/1997	0.773
4/17/1997	1.463	4/17/1997	0.777
4/18/1997	1.455	4/18/1997	0.773
4/21/1997	1.441	4/21/1997	0.778
4/22/1997	1.462	4/22/1997	0.777
4/23/1997	1.462	4/23/1997	0.776
4/24/1997	1.461	4/24/1997	0.776
4/25/1997	1.468	4/25/1997	0.776
4/28/1997	1.474	4/28/1997	0.78
4/29/1997	1.468	4/29/1997	0.782
4/30/1997	1.474	4/30/1997	0.782
5/1/1997	1.47	5/1/1997	0.783
5/2/1997	1.472	5/2/1997	0.783
5/5/1997	1.474	5/5/1997	0.78
5/6/1997	1.462	5/6/1997	0.777
5/7/1997	1.459	5/7/1997	0.776
5/8/1997	1.445	5/8/1997	0.779
5/9/1997	1.423	5/9/1997	0.777
5/12/1997	1.439	5/12/1997	0.779
5/13/1997	1.438	5/13/1997	0.777
5/14/1997	1.436	5/14/1997	0.776
5/15/1997	1.43	5/15/1997	0.777
5/16/1997	1.42	5/16/1997	0.776
5/19/1997	1.426	5/19/1997	0.775
5/20/1997	1.384	5/20/1997	0.775
5/21/1997	1.408	5/21/1997	0.787
5/22/1997	1.412	5/22/1997	0.777
5/23/1997	1.404	5/23/1997	0.766
5/27/1997	1.42	5/27/1997	0.764
5/28/1997	1.411	5/28/1997	0.765
5/29/1997	1.41	5/29/1997	0.766

5/30/1997	1.414	5/30/1997	0.76
6/2/1997	1.432	6/2/1997	0.757
6/3/1997	1.438	6/3/1997	0.762
6/4/1997	1.444	6/4/1997	0.757
6/5/1997	1.445	6/5/1997	0.759
6/6/1997	1.449	6/6/1997	0.762
6/9/1997	1.438	6/9/1997	0.761
6/10/1997	1.441	6/10/1997	0.762
6/11/1997	1.438	6/11/1997	0.756
6/12/1997	1.443	6/12/1997	0.752
6/13/1997	1.443	6/13/1997	0.75
6/16/1997	1.442	6/16/1997	0.748
6/17/1997	1.444	6/17/1997	0.751
6/18/1997	1.447	6/18/1997	0.749
6/19/1997	1.438	6/19/1997	0.75
6/20/1997	1.438	6/20/1997	0.751
6/23/1997	1.431	6/23/1997	0.752
6/24/1997	1.438	6/24/1997	0.751
6/25/1997	1.437	6/25/1997	0.751
6/26/1997	1.436	6/26/1997	0.75
6/27/1997	1.452	6/27/1997	0.746
6/30/1997	1.462	6/30/1997	0.754
7/1/1997	1.466	7/1/1997	0.751
7/2/1997	1.47	7/2/1997	0.752
7/3/1997	1.467	7/3/1997	0.752
7/7/1997	1.461	7/7/1997	0.744
7/8/1997	1.464	7/8/1997	0.746
7/9/1997	1.458	7/9/1997	0.744
7/10/1997	1.448	7/10/1997	0.742
7/11/1997	1.464	7/11/1997	0.74
7/14/1997	1.477	7/14/1997	0.737
7/15/1997	1.473	7/15/1997	0.734
7/16/1997	1.474	7/16/1997	0.737
7/17/1997	1.48	7/17/1997	0.737
7/18/1997	1.475	7/18/1997	0.741
7/21/1997	1.474	7/21/1997	0.741
7/22/1997	1.482	7/22/1997	0.74
7/23/1997	1.484	7/23/1997	0.737
7/24/1997	1.506	7/24/1997	0.736
7/25/1997	1.516	7/25/1997	0.737
7/28/1997	1.515	7/28/1997	0.738
7/29/1997	1.518	7/29/1997	0.746
7/30/1997	1.512	7/30/1997	0.744
7/31/1997	1.512	7/31/1997	0.748

8/1/1997	1.526	8/1/1997	0.739
8/4/1997	1.525	8/4/1997	0.741
8/5/1997	1.534	8/5/1997	0.738
8/6/1997	1.532	8/6/1997	0.736
8/7/1997	1.53	8/7/1997	0.729
8/8/1997	1.51	8/8/1997	0.734
8/11/1997	1.526	8/11/1997	0.738
8/12/1997	1.525	8/12/1997	0.739
8/13/1997	1.511	8/13/1997	0.744
8/14/1997	1.517	8/14/1997	0.742
8/15/1997	1.506	8/15/1997	0.742
8/18/1997	1.515	8/18/1997	0.738
8/19/1997	1.513	8/19/1997	0.742
8/20/1997	1.523	8/20/1997	0.746
8/21/1997	1.513	8/21/1997	0.751
8/22/1997	1.498	8/22/1997	0.747
8/25/1997	1.498	8/25/1997	0.746
8/26/1997	1.485	8/26/1997	0.748
8/27/1997	1.493	8/27/1997	0.742
8/28/1997	1.485	8/28/1997	0.737
8/29/1997	1.491	8/29/1997	0.731
9/2/1997	1.507	9/2/1997	0.725
9/3/1997	1.501	9/3/1997	0.728
9/4/1997	1.497	9/4/1997	0.732
9/5/1997	1.478	9/5/1997	0.731
9/8/1997	1.484	9/8/1997	0.729
9/9/1997	1.488	9/9/1997	0.728
9/10/1997	1.478	9/10/1997	0.729
9/11/1997	1.474	9/11/1997	0.72
9/12/1997	1.463	9/12/1997	0.722
9/15/1997	1.446	9/15/1997	0.72
9/16/1997	1.451	9/16/1997	0.715
9/17/1997	1.461	9/17/1997	0.716
9/18/1997	1.466	9/18/1997	0.716
9/19/1997	1.462	9/19/1997	0.717
9/22/1997	1.471	9/22/1997	0.72
9/23/1997	1.469	9/23/1997	0.72
9/24/1997	1.458	9/24/1997	0.724
9/25/1997	1.448	9/25/1997	0.725
9/26/1997	1.451	9/26/1997	0.721
9/29/1997	1.453	9/29/1997	0.719
9/30/1997	1.448	9/30/1997	0.726
10/1/1997	1.46	10/1/1997	0.727
10/2/1997	1.456	10/2/1997	0.728

10/3/1997	1.449	10/3/1997	0.729
10/6/1997	1.447	10/6/1997	0.724
10/7/1997	1.447	10/7/1997	0.724
10/8/1997	1.442	10/8/1997	0.728
10/9/1997	1.456	10/9/1997	0.734
10/10/1997	1.456	10/10/1997	0.738
10/13/1997	1.462	10/13/1997	0.74
10/14/1997	1.461	10/14/1997	0.736
10/15/1997	1.459	10/15/1997	0.734
10/16/1997	1.455	10/16/1997	0.739
10/17/1997	1.475	10/17/1997	0.732
10/20/1997	1.472	10/20/1997	0.729
10/21/1997	1.488	10/21/1997	0.719
10/22/1997	1.483	10/22/1997	0.705
10/23/1997	1.464	10/23/1997	0.704
10/24/1997	1.466	10/24/1997	0.688
10/27/1997	1.444	10/27/1997	0.688
10/28/1997	1.419	10/28/1997	0.706
10/29/1997	1.408	10/29/1997	0.698
10/30/1997	1.397	10/30/1997	0.702
10/31/1997	1.398	10/31/1997	0.701
11/3/1997	1.413	11/3/1997	0.712
11/4/1997	1.403	11/4/1997	0.703
11/5/1997	1.404	11/5/1997	0.703
11/6/1997	1.411	11/6/1997	0.697
11/7/1997	1.39	11/7/1997	0.693
11/10/1997	1.388	11/10/1997	0.696
11/11/1997	1.389	11/11/1997	0.697
11/12/1997	1.394	11/12/1997	0.691
11/13/1997	1.401	11/13/1997	0.697
11/14/1997	1.403	11/14/1997	0.697
11/17/1997	1.408	11/17/1997	0.699
11/18/1997	1.405	11/18/1997	0.698
11/19/1997	1.403	11/19/1997	0.69
11/20/1997	1.411	11/20/1997	0.69
11/21/1997	1.409	11/21/1997	0.693
11/24/1997	1.405	11/24/1997	0.693
11/25/1997	1.41	11/25/1997	0.686
11/26/1997	1.417	11/26/1997	0.686
11/28/1997	1.426	11/28/1997	0.681
12/1/1997	1.431	12/1/1997	0.675
12/2/1997	1.434	12/2/1997	0.677
12/3/1997	1.43	12/3/1997	0.677
12/4/1997	1.432	12/4/1997	0.671

12/5/1997	1.44	12/5/1997	0.672
12/8/1997	1.458	12/8/1997	0.671
12/9/1997	1.452	12/9/1997	0.669
12/10/1997	1.446	12/10/1997	0.668
12/11/1997	1.424	12/11/1997	0.664
12/12/1997	1.436	12/12/1997	0.661
12/15/1997	1.432	12/15/1997	0.655
12/16/1997	1.439	12/16/1997	0.648
12/17/1997	1.435	12/17/1997	0.661
12/18/1997	1.439	12/18/1997	0.651
12/19/1997	1.435	12/19/1997	0.652
12/22/1997	1.439	12/22/1997	0.652
12/23/1997	1.434	12/23/1997	0.655
12/24/1997	1.434	12/24/1997	0.656
12/26/1997	1.433	12/26/1997	0.656
12/29/1997	1.449	12/29/1997	0.655
12/30/1997	1.454	12/30/1997	0.652
12/31/1997	1.462	12/31/1997	0.651
1/2/1998	1.468	1/2/1998	0.65
1/5/1998	1.482	1/5/1998	0.64
1/6/1998	1.481	1/6/1998	0.636
1/7/1998	1.477	1/7/1998	0.643
1/8/1998	1.475	1/8/1998	0.634
1/9/1998	1.477	1/9/1998	0.644
1/12/1998	1.477	1/12/1998	0.643
1/13/1998	1.478	1/13/1998	0.649
1/14/1998	1.483	1/14/1998	0.648
1/15/1998	1.498	1/15/1998	0.652
1/16/1998	1.498	1/16/1998	0.665
1/20/1998	1.495	1/20/1998	0.668
1/21/1998	1.476	1/21/1998	0.663
1/22/1998	1.47	1/22/1998	0.659
1/23/1998	1.439	1/23/1998	0.665
1/26/1998	1.455	1/26/1998	0.668
1/27/1998	1.448	1/27/1998	0.677
1/28/1998	1.464	1/28/1998	0.681
1/29/1998	1.472	1/29/1998	0.674
1/30/1998	1.477	1/30/1998	0.686
2/2/1998	1.474	2/2/1998	0.684
2/3/1998	1.464	2/3/1998	0.68
2/4/1998	1.451	2/4/1998	0.681
2/5/1998	1.443	2/5/1998	0.677
2/6/1998	1.458	2/6/1998	0.672
2/9/1998	1.465	2/9/1998	0.674

2/10/1998	1.46	2/10/1998	0.678
2/11/1998	1.462	2/11/1998	0.678
2/12/1998	1.454	2/12/1998	0.673
2/13/1998	1.461	2/13/1998	0.673
2/17/1998	1.472	2/17/1998	0.669
2/18/1998	1.47	2/18/1998	0.668
2/19/1998	1.467	2/19/1998	0.675
2/20/1998	1.469	2/20/1998	0.669
2/23/1998	1.449	2/23/1998	0.666
2/24/1998	1.451	2/24/1998	0.666
2/25/1998	1.468	2/25/1998	0.665
2/26/1998	1.468	2/26/1998	0.672
2/27/1998	1.465	2/27/1998	0.679
3/2/1998	1.466	3/2/1998	0.683
3/3/1998	1.469	3/3/1998	0.679
3/4/1998	1.48	3/4/1998	0.674
3/5/1998	1.493	3/5/1998	0.667
3/6/1998	1.491	3/6/1998	0.668
3/9/1998	1.487	3/9/1998	0.667
3/10/1998	1.49	3/10/1998	0.669
3/11/1998	1.49	3/11/1998	0.666
3/12/1998	1.485	3/12/1998	0.6715
3/13/1998	1.475	3/13/1998	0.6753
3/16/1998	1.48	3/16/1998	0.6687
3/17/1998	1.48	3/17/1998	0.671
3/18/1998	1.49	3/18/1998	0.6616
3/19/1998	1.496	3/19/1998	0.6609
3/20/1998	1.498	3/20/1998	0.6645
3/23/1998	1.488	3/23/1998	0.6701
3/24/1998	1.49	3/24/1998	0.6713
3/25/1998	1.492	3/25/1998	0.6685
3/26/1998	1.486	3/26/1998	0.6762
3/27/1998	1.497	3/27/1998	0.6724
3/30/1998	1.523	3/30/1998	0.6633
3/31/1998	1.523	3/31/1998	0.6619
4/1/1998	1.534	4/1/1998	0.6568
4/2/1998	1.533	4/2/1998	0.655
4/3/1998	1.526	4/3/1998	0.656
4/6/1998	1.526	4/6/1998	0.6585
4/7/1998	1.524	4/7/1998	0.6578
4/8/1998	1.509	4/8/1998	0.6606
4/9/1998	1.516	4/9/1998	0.653
4/13/1998	1.511	4/13/1998	0.6552
4/14/1998	1.493	4/14/1998	0.6469

4/15/1998	1.496	4/15/1998	0.6494
4/16/1998	1.503	4/16/1998	0.651
4/17/1998	1.499	4/17/1998	0.6497
4/20/1998	1.498	4/20/1998	0.6464
4/21/1998	1.481	4/21/1998	0.6515
4/22/1998	1.486	4/22/1998	0.6517
4/23/1998	1.49	4/23/1998	0.6532
4/24/1998	1.491	4/24/1998	0.6504
4/27/1998	1.486	4/27/1998	0.6464
4/28/1998	1.493	4/28/1998	0.6445
4/29/1998	1.499	4/29/1998	0.6491
4/30/1998	1.501	4/30/1998	0.6497
5/1/1998	1.492	5/1/1998	0.6484
5/4/1998	1.489	5/4/1998	0.6465
5/5/1998	1.479	5/5/1998	0.6401
5/6/1998	1.473	5/6/1998	0.637
5/7/1998	1.473	5/7/1998	0.6375
5/8/1998	1.48	5/8/1998	0.6348
5/11/1998	1.484	5/11/1998	0.6357
5/12/1998	1.48	5/12/1998	0.6311
5/13/1998	1.481	5/13/1998	0.628
5/14/1998	1.48	5/14/1998	0.6287
5/15/1998	1.486	5/15/1998	0.6271
5/18/1998	1.485	5/18/1998	0.6185
5/19/1998	1.48	5/19/1998	0.6224
5/20/1998	1.476	5/20/1998	0.6254
5/21/1998	1.464	5/21/1998	0.6335
5/22/1998	1.465	5/22/1998	0.6268
5/26/1998	1.47	5/26/1998	0.6212
5/27/1998	1.474	5/27/1998	0.6203
5/28/1998	1.475	5/28/1998	0.6219
5/29/1998	1.484	5/29/1998	0.623
6/1/1998	1.475	6/1/1998	0.615
6/2/1998	1.48	6/2/1998	0.615
6/3/1998	1.474	6/3/1998	0.609
6/4/1998	1.469	6/4/1998	0.61
6/5/1998	1.477	6/5/1998	0.6
6/8/1998	1.479	6/8/1998	0.6
6/9/1998	1.476	6/9/1998	0.594
6/10/1998	1.486	6/10/1998	0.588
6/11/1998	1.496	6/11/1998	0.586
6/12/1998	1.499	6/12/1998	0.587
6/15/1998	1.506	6/15/1998	0.589
6/16/1998	1.497	6/16/1998	0.592

6/17/1998	1.489	6/17/1998	0.613
6/18/1998	1.497	6/18/1998	0.6084
6/19/1998	1.495	6/19/1998	0.6161
6/22/1998	1.497	6/22/1998	0.6085
6/23/1998	1.504	6/23/1998	0.6082
6/24/1998	1.508	6/24/1998	0.6045
6/25/1998	1.516	6/25/1998	0.6052
6/26/1998	1.525	6/26/1998	0.6015
6/29/1998	1.525	6/29/1998	0.6077
6/30/1998	1.52	6/30/1998	0.6184
7/1/1998	1.528	7/1/1998	0.62
7/2/1998	1.533	7/2/1998	0.614
7/6/1998	1.523	7/6/1998	0.6155
7/7/1998	1.527	7/7/1998	0.6198
7/8/1998	1.529	7/8/1998	0.6175
7/9/1998	1.54	7/9/1998	0.6132
7/10/1998	1.538	7/10/1998	0.616
7/13/1998	1.519	7/13/1998	0.6173
7/14/1998	1.52	7/14/1998	0.6226
7/15/1998	1.512	7/15/1998	0.623
7/16/1998	1.503	7/16/1998	0.6317
7/17/1998	1.502	7/17/1998	0.6285
7/20/1998	1.506	7/20/1998	0.6315
7/21/1998	1.51	7/21/1998	0.6262
7/22/1998	1.511	7/22/1998	0.6225
7/23/1998	1.506	7/23/1998	0.6203
7/24/1998	1.497	7/24/1998	0.6166
7/27/1998	1.504	7/27/1998	0.6088
7/28/1998	1.488	7/28/1998	0.6133
7/29/1998	1.484	7/29/1998	0.6115
7/30/1998	1.49	7/30/1998	0.6095
7/31/1998	1.492	7/31/1998	0.606
8/3/1998	1.5	8/3/1998	0.6019
8/4/1998	1.491	8/4/1998	0.6043
8/5/1998	1.488	8/5/1998	0.6086
8/6/1998	1.493	8/6/1998	0.6051
8/7/1998	1.495	8/7/1998	0.5997
8/10/1998	1.495	8/10/1998	0.6005
8/11/1998	1.491	8/11/1998	0.5928
8/12/1998	1.489	8/12/1998	0.5937
8/13/1998	1.489	8/13/1998	0.5964
8/14/1998	1.508	8/14/1998	0.5933
8/17/1998	1.506	8/17/1998	0.5918
8/18/1998	1.51	8/18/1998	0.5951

8/19/1998	1.506	8/19/1998	0.5913
8/20/1998	1.506	8/20/1998	0.5863
8/21/1998	1.502	8/21/1998	0.5811
8/24/1998	1.5	8/24/1998	0.5804
8/25/1998	1.504	8/25/1998	0.5762
8/26/1998	1.505	8/26/1998	0.5646
8/27/1998	1.482	8/27/1998	0.5569
8/28/1998	1.44	8/28/1998	0.567
8/31/1998	1.444	8/31/1998	0.569
9/1/1998	1.442	9/1/1998	0.5829
9/2/1998	1.443	9/2/1998	0.5854
9/3/1998	1.419	9/3/1998	0.5845
9/4/1998	1.424	9/4/1998	0.5865
9/8/1998	1.417	9/8/1998	0.5918
9/9/1998	1.4121	9/9/1998	0.5854
9/10/1998	1.3838	9/10/1998	0.5976
9/11/1998	1.3898	9/11/1998	0.5992
9/14/1998	1.3994	9/14/1998	0.5945
9/15/1998	1.3948	9/15/1998	0.595
9/16/1998	1.393	9/16/1998	0.5897
9/17/1998	1.3883	9/17/1998	0.5933
9/18/1998	1.3941	9/18/1998	0.5892
9/21/1998	1.3903	9/21/1998	0.5832
9/22/1998	1.3893	9/22/1998	0.5812
9/23/1998	1.3893	9/23/1998	0.5797
9/24/1998	1.3858	9/24/1998	0.5845
9/25/1998	1.3865	9/25/1998	0.587
9/28/1998	1.3881	9/28/1998	0.59
9/29/1998	1.3865	9/29/1998	0.5968
9/30/1998	1.3778	9/30/1998	0.594
10/1/1998	1.3586	10/1/1998	0.598
10/2/1998	1.3561	10/2/1998	0.5949
10/5/1998	1.3428	10/5/1998	0.5938
10/6/1998	1.3396	10/6/1998	0.5922
10/7/1998	1.3083	10/7/1998	0.622
10/8/1998	1.3178	10/8/1998	0.616
10/9/1998	1.3215	10/9/1998	0.6138
10/12/1998	1.3411	10/12/1998	0.6232
10/13/1998	1.3235	10/13/1998	0.6249
10/14/1998	1.3345	10/14/1998	0.6335
10/15/1998	1.3143	10/15/1998	0.6373
10/16/1998	1.3173	10/16/1998	0.634
10/19/1998	1.3268	10/19/1998	0.6324
10/20/1998	1.3452	10/20/1998	0.6314

10/21/1998	1.3541	10/21/1998	0.6256
10/22/1998	1.3393	10/22/1998	0.6249
10/23/1998	1.3378	10/23/1998	0.6183
10/26/1998	1.3611	10/26/1998	0.616
10/27/1998	1.3438	10/27/1998	0.6173
10/28/1998	1.3472	10/28/1998	0.617
10/29/1998	1.3451	10/29/1998	0.6234
10/30/1998	1.3514	10/30/1998	0.6241
11/2/1998	1.3505	11/2/1998	0.6246
11/3/1998	1.3583	11/3/1998	0.6235
11/4/1998	1.3663	11/4/1998	0.6299
11/5/1998	1.3637	11/5/1998	0.6317
11/6/1998	1.3788	11/6/1998	0.6353
11/9/1998	1.3958	11/9/1998	0.6365
11/10/1998	1.3878	11/10/1998	0.6266
11/11/1998	1.3821	11/11/1998	0.6312
11/12/1998	1.3865	11/12/1998	0.638
11/13/1998	1.387	11/13/1998	0.6362
11/16/1998	1.3748	11/16/1998	0.6371
11/17/1998	1.3745	11/17/1998	0.6327
11/18/1998	1.3788	11/18/1998	0.6441
11/19/1998	1.3874	11/19/1998	0.6424
11/20/1998	1.3933	11/20/1998	0.643
11/23/1998	1.4038	11/23/1998	0.639
11/24/1998	1.406	11/24/1998	0.6415
11/25/1998	1.4094	11/25/1998	0.6393
11/27/1998	1.4133	11/27/1998	0.633
11/30/1998	1.3939	11/30/1998	0.6277
12/1/1998	1.3818	12/1/1998	0.6325
12/2/1998	1.3668	12/2/1998	0.629
12/3/1998	1.3638	12/3/1998	0.6236
12/4/1998	1.3658	12/4/1998	0.6168
12/7/1998	1.3778	12/7/1998	0.6197
12/8/1998	1.3613	12/8/1998	0.615
12/9/1998	1.3583	12/9/1998	0.6151
12/10/1998	1.3358	12/10/1998	0.619
12/11/1998	1.3283	12/11/1998	0.6204
12/14/1998	1.3266	12/14/1998	0.619
12/15/1998	1.3428	12/15/1998	0.6235
12/16/1998	1.3503	12/16/1998	0.6222
12/17/1998	1.3488	12/17/1998	0.6209
12/18/1998	1.3483	12/18/1998	0.62
12/21/1998	1.3585	12/21/1998	0.6162
12/22/1998	1.363	12/22/1998	0.6125

12/23/1998	1.3628	12/23/1998	0.61
12/24/1998	1.3765	12/24/1998	0.6098
12/28/1998	1.368	12/28/1998	0.6065
12/29/1998	1.3675	12/29/1998	0.6116
12/30/1998	1.3803	12/30/1998	0.6112
12/31/1998	1.3751	12/31/1998	0.6101
1/4/1999	1.3673	1/4/1999	0.6212
1/5/1999	1.3708	1/5/1999	0.6223
1/6/1999	1.3923	1/6/1999	0.6287
1/7/1999	1.378	1/7/1999	0.6354
1/8/1999	1.3933	1/8/1999	0.6345
1/11/1999	1.3998	1/11/1999	0.6401
1/12/1999	1.3863	1/12/1999	0.6374
1/13/1999	1.3643	1/13/1999	0.6317
1/14/1999	1.357	1/14/1999	0.63
1/15/1999	1.3828	1/15/1999	0.633
1/19/1999	1.3758	1/19/1999	0.6381
1/20/1999	1.3878	1/20/1999	0.6398
1/21/1999	1.3851	1/21/1999	0.6431
1/22/1999	1.3823	1/22/1999	0.6325
1/25/1999	1.3873	1/25/1999	0.6309
1/26/1999	1.3889	1/26/1999	0.629
1/27/1999	1.41	1/27/1999	0.6277
1/28/1999	1.4103	1/28/1999	0.6278
1/29/1999	1.4143	1/29/1999	0.6301
2/1/1999	1.4218	2/1/1999	0.6356
2/2/1999	1.4133	2/2/1999	0.6383
2/3/1999	1.4173	2/3/1999	0.6411
2/4/1999	1.4146	2/4/1999	0.648
2/5/1999	1.4233	2/5/1999	0.6508
2/8/1999	1.4154	2/8/1999	0.65
2/9/1999	1.4203	2/9/1999	0.6459
2/10/1999	1.4081	2/10/1999	0.6464
2/11/1999	1.4263	2/11/1999	0.6475
2/12/1999	1.4156	2/12/1999	0.6456
2/16/1999	1.4242	2/16/1999	0.6355
2/17/1999	1.4203	2/17/1999	0.6348
2/18/1999	1.4283	2/18/1999	0.6352
2/19/1999	1.4463	2/19/1999	0.6395
2/22/1999	1.4491	2/22/1999	0.6402
2/23/1999	1.4473	2/23/1999	0.6405
2/24/1999	1.4458	2/24/1999	0.632
2/25/1999	1.4388	2/25/1999	0.626
2/26/1999	1.4468	2/26/1999	0.6185

3/1/1999	1.4622	3/1/1999	0.619
3/2/1999	1.4565	3/2/1999	0.6206
3/3/1999	1.4598	3/3/1999	0.6216
3/4/1999	1.4695	3/4/1999	0.6255
3/5/1999	1.4693	3/5/1999	0.6282
3/8/1999	1.4628	3/8/1999	0.6316
3/9/1999	1.4661	3/9/1999	0.6352
3/10/1999	1.4593	3/10/1999	0.6369
3/11/1999	1.4533	3/11/1999	0.6374
3/12/1999	1.4645	3/12/1999	0.6365
3/15/1999	1.464	3/15/1999	0.6285
3/16/1999	1.4537	3/16/1999	0.6263
3/17/1999	1.4511	3/17/1999	0.6267
3/18/1999	1.4575	3/18/1999	0.6283
3/19/1999	1.4666	3/19/1999	0.6297
3/22/1999	1.463	3/22/1999	0.6365
3/23/1999	1.4573	3/23/1999	0.6399
3/24/1999	1.4638	3/24/1999	0.6372
3/25/1999	1.4713	3/25/1999	0.6374
3/26/1999	1.479	3/26/1999	0.6347
3/29/1999	1.4845	3/29/1999	0.6313
3/30/1999	1.49	3/30/1999	0.6264
3/31/1999	1.4824	3/31/1999	0.6342
4/1/1999	1.4798	4/1/1999	0.6349
4/5/1999	1.4888	4/5/1999	0.6309
4/6/1999	1.473	4/6/1999	0.6296
4/7/1999	1.4813	4/7/1999	0.6278
4/8/1999	1.4875	4/8/1999	0.6256
4/9/1999	1.4833	4/9/1999	0.6306
4/12/1999	1.4837	4/12/1999	0.6355
4/13/1999	1.4903	4/13/1999	0.636
4/14/1999	1.4833	4/14/1999	0.6333
4/15/1999	1.4985	4/15/1999	0.6433
4/16/1999	1.4953	4/16/1999	0.6469
4/19/1999	1.5045	4/19/1999	0.6512
4/20/1999	1.506	4/20/1999	0.6457
4/21/1999	1.5082	4/21/1999	0.6465
4/22/1999	1.511	4/22/1999	0.6511
4/23/1999	1.5098	4/23/1999	0.6518
4/26/1999	1.5137	4/26/1999	0.6492
4/27/1999	1.5073	4/27/1999	0.6493
4/28/1999	1.5107	4/28/1999	0.6539
4/29/1999	1.5192	4/29/1999	0.6595
4/30/1999	1.5233	4/30/1999	0.6612

5/3/1999	1.5242	5/3/1999	0.6643
5/4/1999	1.5113	5/4/1999	0.6595
5/5/1999	1.4945	5/5/1999	0.664
5/6/1999	1.4879	5/6/1999	0.6702
5/7/1999	1.495	5/7/1999	0.6715
5/10/1999	1.4898	5/10/1999	0.6664
5/11/1999	1.5013	5/11/1999	0.6682
5/12/1999	1.505	5/12/1999	0.6663
5/13/1999	1.5022	5/13/1999	0.667
5/14/1999	1.5031	5/14/1999	0.6642
5/17/1999	1.503	5/17/1999	0.6651
5/18/1999	1.5003	5/18/1999	0.667
5/19/1999	1.5033	5/19/1999	0.6593
5/20/1999	1.5085	5/20/1999	0.66
5/21/1999	1.5164	5/21/1999	0.6574
5/24/1999	1.512	5/24/1999	0.6593
5/25/1999	1.5039	5/25/1999	0.6487
5/26/1999	1.5221	5/26/1999	0.649
5/27/1999	1.5241	5/27/1999	0.6499
5/28/1999	1.5273	5/28/1999	0.652
6/1/1999	1.5234	6/1/1999	0.6429
6/2/1999	1.5368	6/2/1999	0.644
6/3/1999	1.5401	6/3/1999	0.6486
6/4/1999	1.532	6/4/1999	0.658
6/7/1999	1.5425	6/7/1999	0.6595
6/8/1999	1.525	6/8/1999	0.6565
6/9/1999	1.5223	6/9/1999	0.6584
6/10/1999	1.522	6/10/1999	0.6605
6/11/1999	1.5132	6/11/1999	0.6646
6/14/1999	1.5295	6/14/1999	0.6638
6/15/1999	1.5296	6/15/1999	0.6575
6/16/1999	1.5475	6/16/1999	0.657
6/17/1999	1.543	6/17/1999	0.6573
6/18/1999	1.5376	6/18/1999	0.6518
6/21/1999	1.542	6/21/1999	0.6495
6/22/1999	1.5453	6/22/1999	0.6535
6/23/1999	1.5448	6/23/1999	0.658
6/24/1999	1.5353	6/24/1999	0.6589
6/25/1999	1.5326	6/25/1999	0.6612
6/28/1999	1.5456	6/28/1999	0.6578
6/29/1999	1.5498	6/29/1999	0.6563
6/30/1999	1.55	6/30/1999	0.6668
7/1/1999	1.5688	7/1/1999	0.6661
7/2/1999	1.5668	7/2/1999	0.6688

7/6/1999	1.5658	7/6/1999	0.6615
7/7/1999	1.5691	7/7/1999	0.6674
7/8/1999	1.5706	7/8/1999	0.6664
7/9/1999	1.5783	7/9/1999	0.6652
7/12/1999	1.5813	7/12/1999	0.6616
7/13/1999	1.5775	7/13/1999	0.6585
7/14/1999	1.5733	7/14/1999	0.6575
7/15/1999	1.5748	7/15/1999	0.6605
7/16/1999	1.5753	7/16/1999	0.6605
7/19/1999	1.5575	7/19/1999	0.6493
7/20/1999	1.5408	7/20/1999	0.6439
7/21/1999	1.5239	7/21/1999	0.6455
7/22/1999	1.5269	7/22/1999	0.6472
7/23/1999	1.5293	7/23/1999	0.648
7/26/1999	1.5065	7/26/1999	0.6471
7/27/1999	1.507	7/27/1999	0.6445
7/28/1999	1.4973	7/28/1999	0.646
7/29/1999	1.4871	7/29/1999	0.65
7/30/1999	1.4903	7/30/1999	0.651
8/2/1999	1.4922	8/2/1999	0.65
8/3/1999	1.4965	8/3/1999	0.6537
8/4/1999	1.4853	8/4/1999	0.6587
8/5/1999	1.4876	8/5/1999	0.6543
8/6/1999	1.4857	8/6/1999	0.6525
8/9/1999	1.495	8/9/1999	0.6535
8/10/1999	1.496	8/10/1999	0.6507
8/11/1999	1.5038	8/11/1999	0.6491
8/12/1999	1.5003	8/12/1999	0.6494
8/13/1999	1.5161	8/13/1999	0.6522
8/16/1999	1.5135	8/16/1999	0.6495
8/17/1999	1.523	8/17/1999	0.6496
8/18/1999	1.5198	8/18/1999	0.6468
8/19/1999	1.5018	8/19/1999	0.6343
8/20/1999	1.4955	8/20/1999	0.6365
8/23/1999	1.5253	8/23/1999	0.635
8/24/1999	1.5193	8/24/1999	0.636
8/25/1999	1.5381	8/25/1999	0.6321
8/26/1999	1.5343	8/26/1999	0.6305
8/27/1999	1.5313	8/27/1999	0.632
8/30/1999	1.5295	8/30/1999	0.6338
8/31/1999	1.5133	8/31/1999	0.6395
9/1/1999	1.5121	9/1/1999	0.6384
9/2/1999	1.4943	9/2/1999	0.6446
9/3/1999	1.5064	9/3/1999	0.6467

9/7/1999	1.5096	9/7/1999	0.649
9/8/1999	1.5093	9/8/1999	0.6476
9/9/1999	1.518	9/9/1999	0.6529
9/10/1999	1.551	9/10/1999	0.6514
9/13/1999	1.5407	9/13/1999	0.6563
9/14/1999	1.5486	9/14/1999	0.6517
9/15/1999	1.543	9/15/1999	0.6485
9/16/1999	1.5433	9/16/1999	0.646
9/17/1999	1.5394	9/17/1999	0.6475
9/20/1999	1.5493	9/20/1999	0.6412
9/21/1999	1.528	9/21/1999	0.6477
9/22/1999	1.5378	9/22/1999	0.6507
9/23/1999	1.5278	9/23/1999	0.6491
9/24/1999	1.5334	9/24/1999	0.6511
9/27/1999	1.5295	9/27/1999	0.653
9/28/1999	1.5203	9/28/1999	0.6573
9/29/1999	1.5025	9/29/1999	0.6524
9/30/1999	1.4959	9/30/1999	0.6525
10/1/1999	1.4826	10/1/1999	0.656
10/4/1999	1.483	10/4/1999	0.6625
10/5/1999	1.481	10/5/1999	0.6629
10/6/1999	1.4883	10/6/1999	0.6609
10/7/1999	1.4863	10/7/1999	0.6585
10/8/1999	1.5021	10/8/1999	0.655
10/11/1999	1.4986	10/11/1999	0.6543
10/12/1999	1.4793	10/12/1999	0.6557
10/13/1999	1.4713	10/13/1999	0.6475
10/14/1999	1.4741	10/14/1999	0.6483
10/15/1999	1.4576	10/15/1999	0.6465
10/18/1999	1.4666	10/18/1999	0.6435
10/19/1999	1.4682	10/19/1999	0.648
10/20/1999	1.4831	10/20/1999	0.6464
10/21/1999	1.4742	10/21/1999	0.6483
10/22/1999	1.4972	10/22/1999	0.649
10/25/1999	1.4976	10/25/1999	0.6521
10/26/1999	1.5113	10/26/1999	0.6496
10/27/1999	1.5229	10/27/1999	0.644
10/28/1999	1.5253	10/28/1999	0.6453
10/29/1999	1.5215	10/29/1999	0.6371
11/1/1999	1.5264	11/1/1999	0.6383
11/2/1999	1.528	11/2/1999	0.6403
11/3/1999	1.5341	11/3/1999	0.6429
11/4/1999	1.5565	11/4/1999	0.637
11/5/1999	1.5491	11/5/1999	0.6385

11/8/1999	1.5494	11/8/1999	0.6374
11/9/1999	1.5448	11/9/1999	0.6388
11/10/1999	1.5401	11/10/1999	0.642
11/11/1999	1.5432	11/11/1999	0.6421
11/12/1999	1.5566	11/12/1999	0.6444
11/15/1999	1.5548	11/15/1999	0.6464
11/16/1999	1.5531	11/16/1999	0.6426
11/17/1999	1.5394	11/17/1999	0.6393
11/18/1999	1.5559	11/18/1999	0.6385
11/19/1999	1.5553	11/19/1999	0.6383
11/22/1999	1.5521	11/22/1999	0.6371
11/23/1999	1.5557	11/23/1999	0.636
11/24/1999	1.5701	11/24/1999	0.6325
11/26/1999	1.5803	11/26/1999	0.6345
11/29/1999	1.5876	11/29/1999	0.6371
11/30/1999	1.5871	11/30/1999	0.6349
12/1/1999	1.5873	12/1/1999	0.6369
12/2/1999	1.5967	12/2/1999	0.6324
12/3/1999	1.5913	12/3/1999	0.632
12/6/1999	1.5633	12/6/1999	0.635
12/7/1999	1.5601	12/7/1999	0.637
12/8/1999	1.5569	12/8/1999	0.6376
12/9/1999	1.567	12/9/1999	0.6392
12/10/1999	1.5795	12/10/1999	0.6362
12/13/1999	1.5787	12/13/1999	0.6344
12/14/1999	1.5922	12/14/1999	0.6359
12/15/1999	1.5893	12/15/1999	0.6358
12/16/1999	1.5759	12/16/1999	0.6424
12/17/1999	1.588	12/17/1999	0.6425
12/20/1999	1.576	12/20/1999	0.6423
12/21/1999	1.5832	12/21/1999	0.6445
12/22/1999	1.586	12/22/1999	0.6441
12/23/1999	1.5807	12/23/1999	0.6453
12/27/1999	1.5844	12/27/1999	0.6452
12/28/1999	1.5946	12/28/1999	0.6463
12/29/1999	1.5975	12/29/1999	0.6507
12/30/1999	1.597	12/30/1999	0.6534
12/31/1999	1.5913	12/31/1999	0.6568
1/3/2000	1.5913	1/3/2000	0.6568
1/4/2000	1.5572	1/4/2000	0.6548
1/5/2000	1.5545	1/5/2000	0.6583
1/6/2000	1.5528	1/6/2000	0.654
1/7/2000	1.5628	1/7/2000	0.6553
1/10/2000	1.5688	1/10/2000	0.6561

1/11/2000	1.5583	1/11/2000	0.658
1/12/2000	1.5621	1/12/2000	0.6582
1/13/2000	1.572	1/13/2000	0.6668
1/14/2000	1.5918	1/14/2000	0.6658
1/18/2000	1.5915	1/18/2000	0.6658
1/19/2000	1.5945	1/19/2000	0.6631
1/20/2000	1.5837	1/20/2000	0.6654
1/21/2000	1.5953	1/21/2000	0.6625
1/24/2000	1.5997	1/24/2000	0.6541
1/25/2000	1.6112	1/25/2000	0.6555
1/26/2000	1.6099	1/26/2000	0.6515
1/27/2000	1.6321	1/27/2000	0.654
1/28/2000	1.6468	1/28/2000	0.6316
1/31/2000	1.6588	1/31/2000	0.6356
2/1/2000	1.654	2/1/2000	0.6316
2/2/2000	1.6508	2/2/2000	0.6377
2/3/2000	1.6236	2/3/2000	0.6361
2/4/2000	1.6353	2/4/2000	0.636
2/7/2000	1.6384	2/7/2000	0.6335
2/8/2000	1.63	2/8/2000	0.6321
2/9/2000	1.6201	2/9/2000	0.6355
2/10/2000	1.6321	2/10/2000	0.6314
2/11/2000	1.6263	2/11/2000	0.6304
2/14/2000	1.6403	2/14/2000	0.6268
2/15/2000	1.6365	2/15/2000	0.6283
2/16/2000	1.6259	2/16/2000	0.6314
2/17/2000	1.6228	2/17/2000	0.6319
2/18/2000	1.629	2/18/2000	0.6286
2/22/2000	1.6014	2/22/2000	0.6236
2/23/2000	1.6058	2/23/2000	0.621
2/24/2000	1.6205	2/24/2000	0.6145
2/25/2000	1.6513	2/25/2000	0.6148
2/28/2000	1.652	2/28/2000	0.6146
2/29/2000	1.6653	2/29/2000	0.6175
3/1/2000	1.6512	3/1/2000	0.605
3/2/2000	1.664	3/2/2000	0.6068
3/3/2000	1.6715	3/3/2000	0.6082
3/6/2000	1.6768	3/6/2000	0.602
3/7/2000	1.6756	3/7/2000	0.6045
3/8/2000	1.6721	3/8/2000	0.6092
3/9/2000	1.6624	3/9/2000	0.6149
3/10/2000	1.6699	3/10/2000	0.6144
3/13/2000	1.6701	3/13/2000	0.6165
3/14/2000	1.6647	3/14/2000	0.6144

3/15/2000	1.6665	3/15/2000	0.6133
3/16/2000	1.6633	3/16/2000	0.6105
3/17/2000	1.6583	3/17/2000	0.6061
3/20/2000	1.6568	3/20/2000	0.608
3/21/2000	1.6763	3/21/2000	0.6096
3/22/2000	1.6736	3/22/2000	0.6038
3/23/2000	1.6458	3/23/2000	0.6058
3/24/2000	1.6232	3/24/2000	0.6076
3/27/2000	1.6423	3/27/2000	0.6131
3/28/2000	1.6565	3/28/2000	0.6157
3/29/2000	1.6754	3/29/2000	0.6102
3/30/2000	1.6563	3/30/2000	0.6129
3/31/2000	1.6633	3/31/2000	0.6075
4/3/2000	1.6523	4/3/2000	0.6084
4/4/2000	1.6417	4/4/2000	0.6046
4/5/2000	1.6354	4/5/2000	0.6059
4/6/2000	1.6392	4/6/2000	0.6023
4/7/2000	1.6436	4/7/2000	0.5985
4/10/2000	1.6343	4/10/2000	0.5972
4/11/2000	1.6414	4/11/2000	0.5957
4/12/2000	1.6425	4/12/2000	0.598
4/13/2000	1.6474	4/13/2000	0.5961
4/14/2000	1.6333	4/14/2000	0.5978
4/17/2000	1.6486	4/17/2000	0.5911
4/18/2000	1.6661	4/18/2000	0.5944
4/19/2000	1.6686	4/19/2000	0.5955
4/20/2000	1.6776	4/20/2000	0.5926
4/24/2000	1.6759	4/24/2000	0.5949
4/25/2000	1.7063	4/25/2000	0.5928
4/26/2000	1.7024	4/26/2000	0.5879
4/27/2000	1.7274	4/27/2000	0.5872
4/28/2000	1.7167	4/28/2000	0.5834
5/1/2000	1.7089	5/1/2000	0.5831
5/2/2000	1.7135	5/2/2000	0.5847
5/3/2000	1.7241	5/3/2000	0.5922
5/4/2000	1.7402	5/4/2000	0.591
5/5/2000	1.7307	5/5/2000	0.5961
5/8/2000	1.7246	5/8/2000	0.5815
5/9/2000	1.714	5/9/2000	0.5835
5/10/2000	1.7183	5/10/2000	0.5818
5/11/2000	1.7281	5/11/2000	0.5812
5/12/2000	1.6924	5/12/2000	0.5796
5/15/2000	1.7068	5/15/2000	0.5731
5/16/2000	1.7213	5/16/2000	0.5771

5/17/2000	1.7344	5/17/2000	0.5678
5/18/2000	1.7379	5/18/2000	0.5725
5/19/2000	1.7298	5/19/2000	0.5737
5/22/2000	1.7214	5/22/2000	0.5716
5/23/2000	1.7212	5/23/2000	0.575
5/24/2000	1.7244	5/24/2000	0.5704
5/25/2000	1.7141	5/25/2000	0.5685
5/26/2000	1.6803	5/26/2000	0.574
5/30/2000	1.6882	5/30/2000	0.5752
5/31/2000	1.6809	5/31/2000	0.5731
6/1/2000	1.6878	6/1/2000	0.5718
6/2/2000	1.6653	6/2/2000	0.5795
6/5/2000	1.6598	6/5/2000	0.5817
6/6/2000	1.646	6/6/2000	0.5882
6/7/2000	1.6303	6/7/2000	0.5932
6/8/2000	1.6375	6/8/2000	0.5886
6/9/2000	1.6416	6/9/2000	0.587
6/12/2000	1.6377	6/12/2000	0.5911
6/13/2000	1.6289	6/13/2000	0.596
6/14/2000	1.6316	6/14/2000	0.5993
6/15/2000	1.6361	6/15/2000	0.602
6/16/2000	1.6163	6/16/2000	0.6059
6/19/2000	1.6303	6/19/2000	0.6009
6/20/2000	1.6276	6/20/2000	0.6026
6/21/2000	1.6385	6/21/2000	0.6016
6/22/2000	1.6543	6/22/2000	0.5968
6/23/2000	1.6566	6/23/2000	0.5944
6/26/2000	1.6521	6/26/2000	0.597
6/27/2000	1.6348	6/27/2000	0.6014
6/28/2000	1.6459	6/28/2000	0.6021
6/29/2000	1.6358	6/29/2000	0.6017
6/30/2000	1.634	6/30/2000	0.5964
7/3/2000	1.6369	7/3/2000	0.5988
7/5/2000	1.6232	7/5/2000	0.5892
7/6/2000	1.6256	7/6/2000	0.5898
7/7/2000	1.628	7/7/2000	0.5915
7/10/2000	1.6234	7/10/2000	0.5924
7/11/2000	1.628	7/11/2000	0.5874
7/12/2000	1.6516	7/12/2000	0.5881
7/13/2000	1.6536	7/13/2000	0.5843
7/14/2000	1.6508	7/14/2000	0.5836
7/17/2000	1.6537	7/17/2000	0.5882
7/18/2000	1.6755	7/18/2000	0.581
7/19/2000	1.6758	7/19/2000	0.5766

7/20/2000	1.6625	7/20/2000	0.5825
7/21/2000	1.6595	7/21/2000	0.5859
7/24/2000	1.6647	7/24/2000	0.585
7/25/2000	1.654	7/25/2000	0.5854
7/26/2000	1.6481	7/26/2000	0.5912
7/27/2000	1.6635	7/27/2000	0.5875
7/28/2000	1.676	7/28/2000	0.5878
7/31/2000	1.67	7/31/2000	0.5795
8/1/2000	1.6896	8/1/2000	0.5785
8/2/2000	1.6889	8/2/2000	0.5842
8/3/2000	1.7039	8/3/2000	0.586
8/4/2000	1.7051	8/4/2000	0.5862
8/7/2000	1.7058	8/7/2000	0.5869
8/8/2000	1.7105	8/8/2000	0.5827
8/9/2000	1.715	8/9/2000	0.5785
8/10/2000	1.7041	8/10/2000	0.5821
8/11/2000	1.7208	8/11/2000	0.5794
8/14/2000	1.7186	8/14/2000	0.5819
8/15/2000	1.7092	8/15/2000	0.5825
8/16/2000	1.7066	8/16/2000	0.5911
8/17/2000	1.7066	8/17/2000	0.5924
8/18/2000	1.7205	8/18/2000	0.5905
8/21/2000	1.7308	8/21/2000	0.5875
8/22/2000	1.7381	8/22/2000	0.5804
8/23/2000	1.7186	8/23/2000	0.5718
8/24/2000	1.7138	8/24/2000	0.5726
8/25/2000	1.7099	8/25/2000	0.5739
8/28/2000	1.7139	8/28/2000	0.5714
8/29/2000	1.7336	8/29/2000	0.5695
8/30/2000	1.7295	8/30/2000	0.5758
8/31/2000	1.7418	8/31/2000	0.5769
9/1/2000	1.7252	9/1/2000	0.577
9/5/2000	1.7449	9/5/2000	0.5685
9/6/2000	1.7784	9/6/2000	0.5635
9/7/2000	1.7769	9/7/2000	0.5575
9/8/2000	1.7835	9/8/2000	0.5558
9/11/2000	1.7747	9/11/2000	0.562
9/12/2000	1.7656	9/12/2000	0.5575
9/13/2000	1.7721	9/13/2000	0.5539
9/14/2000	1.7728	9/14/2000	0.5487
9/15/2000	1.7855	9/15/2000	0.545
9/18/2000	1.7848	9/18/2000	0.5421
9/19/2000	1.7768	9/19/2000	0.544
9/20/2000	1.7769	9/20/2000	0.5388

9/21/2000	1.7637	9/21/2000	0.5444
9/22/2000	1.7325	9/22/2000	0.544
9/25/2000	1.7338	9/25/2000	0.5485
9/26/2000	1.7245	9/26/2000	0.5485
9/27/2000	1.7245	9/27/2000	0.5502
9/28/2000	1.7335	9/28/2000	0.5448
9/29/2000	1.7242	9/29/2000	0.5425
10/2/2000	1.7373	10/2/2000	0.5463
10/3/2000	1.7323	10/3/2000	0.54
10/4/2000	1.7353	10/4/2000	0.5375
10/5/2000	1.7512	10/5/2000	0.5342
10/6/2000	1.7494	10/6/2000	0.5335
10/9/2000	1.7515	10/9/2000	0.5364
10/10/2000	1.7434	10/10/2000	0.5344
10/11/2000	1.7407	10/11/2000	0.534
10/12/2000	1.742	10/12/2000	0.5311
10/13/2000	1.7691	10/13/2000	0.5285
10/16/2000	1.7755	10/16/2000	0.5221
10/17/2000	1.768	10/17/2000	0.5201
10/18/2000	1.7866	10/18/2000	0.5203
10/19/2000	1.7838	10/19/2000	0.5216
10/20/2000	1.7829	10/20/2000	0.5289
10/23/2000	1.7971	10/23/2000	0.5263
10/24/2000	1.7981	10/24/2000	0.5251
10/25/2000	1.8203	10/25/2000	0.5201
10/26/2000	1.8196	10/26/2000	0.5202
10/27/2000	1.8095	10/27/2000	0.523
10/30/2000	1.8079	10/30/2000	0.5229
10/31/2000	1.7984	10/31/2000	0.5191
11/1/2000	1.7731	11/1/2000	0.5258
11/2/2000	1.7779	11/2/2000	0.5205
11/3/2000	1.7547	11/3/2000	0.526
11/6/2000	1.7658	11/6/2000	0.5275
11/7/2000	1.768	11/7/2000	0.5285
11/8/2000	1.7761	11/8/2000	0.5261
11/9/2000	1.7528	11/9/2000	0.527
11/10/2000	1.7723	11/10/2000	0.5192
11/13/2000	1.7731	11/13/2000	0.5195
11/14/2000	1.7735	11/14/2000	0.519
11/15/2000	1.7793	11/15/2000	0.5206
11/16/2000	1.7851	11/16/2000	0.5205
11/17/2000	1.7998	11/17/2000	0.5185
11/20/2000	1.7925	11/20/2000	0.5144
11/21/2000	1.8047	11/21/2000	0.5099

11/22/2000	1.8003	11/22/2000	0.5254
11/24/2000	1.8055	11/24/2000	0.5232
11/27/2000	1.7754	11/27/2000	0.5266
11/28/2000	1.7635	11/28/2000	0.5221
11/29/2000	1.7619	11/29/2000	0.5215
11/30/2000	1.7284	11/30/2000	0.5284
12/1/2000	1.7227	12/1/2000	0.5386
12/4/2000	1.6999	12/4/2000	0.543
12/5/2000	1.7143	12/5/2000	0.5396
12/6/2000	1.6983	12/6/2000	0.5482
12/7/2000	1.6983	12/7/2000	0.547
12/8/2000	1.7014	12/8/2000	0.5457
12/11/2000	1.7103	12/11/2000	0.54
12/12/2000	1.7124	12/12/2000	0.5415
12/13/2000	1.7149	12/13/2000	0.54
12/14/2000	1.6866	12/14/2000	0.5438
12/15/2000	1.6813	12/15/2000	0.5452
12/18/2000	1.6789	12/18/2000	0.5421
12/19/2000	1.6825	12/19/2000	0.5449
12/20/2000	1.6686	12/20/2000	0.553
12/21/2000	1.6601	12/21/2000	0.5544
12/22/2000	1.6443	12/22/2000	0.5562
12/26/2000	1.6297	12/26/2000	0.5581
12/27/2000	1.6363	12/27/2000	0.5584
12/28/2000	1.6342	12/28/2000	0.5535
12/29/2000	1.614	12/29/2000	0.5585
1/2/2001	1.5991	1/2/2001	0.56
1/3/2001	1.6319	1/3/2001	0.556
1/4/2001	1.6044	1/4/2001	0.5664
1/5/2001	1.5991	1/5/2001	0.5719
1/8/2001	1.6085	1/8/2001	0.5674
1/9/2001	1.6141	1/9/2001	0.5643
1/10/2001	1.6316	1/10/2001	0.555
1/11/2001	1.6119	1/11/2001	0.5605
1/12/2001	1.6175	1/12/2001	0.5566
1/16/2001	1.6335	1/16/2001	0.5549
1/17/2001	1.6425	1/17/2001	0.5533
1/18/2001	1.62	1/18/2001	0.558
1/19/2001	1.6381	1/19/2001	0.556
1/22/2001	1.6311	1/22/2001	0.5572
1/23/2001	1.6341	1/23/2001	0.5514
1/24/2001	1.6586	1/24/2001	0.5425
1/25/2001	1.6507	1/25/2001	0.5462
1/26/2001	1.6521	1/26/2001	0.544

1/29/2001	1.6576	1/29/2001	0.5426
1/30/2001	1.6463	1/30/2001	0.5478
1/31/2001	1.6345	1/31/2001	0.5505
2/1/2001	1.6325	2/1/2001	0.5527
2/2/2001	1.6451	2/2/2001	0.5527
2/5/2001	1.6397	2/5/2001	0.5499
2/6/2001	1.6543	2/6/2001	0.5483
2/7/2001	1.6541	2/7/2001	0.5459
2/8/2001	1.6705	2/8/2001	0.5356
2/9/2001	1.6601	2/9/2001	0.5362
2/12/2001	1.6529	2/12/2001	0.5385
2/13/2001	1.6698	2/13/2001	0.5337
2/14/2001	1.6699	2/14/2001	0.5285
2/15/2001	1.6917	2/15/2001	0.5233
2/16/2001	1.6798	2/16/2001	0.5277
2/20/2001	1.6829	2/20/2001	0.5234
2/21/2001	1.6869	2/21/2001	0.5244
2/22/2001	1.6925	2/22/2001	0.524
2/23/2001	1.6739	2/23/2001	0.526
2/26/2001	1.6872	2/26/2001	0.5222
2/27/2001	1.6792	2/27/2001	0.5254
2/28/2001	1.6693	2/28/2001	0.5257
3/1/2001	1.6513	3/1/2001	0.5272
3/2/2001	1.6443	3/2/2001	0.5301
3/5/2001	1.652	3/5/2001	0.5221
3/6/2001	1.648	3/6/2001	0.5204
3/7/2001	1.6569	3/7/2001	0.5098
3/8/2001	1.6508	3/8/2001	0.5114
3/9/2001	1.6521	3/9/2001	0.5087
3/12/2001	1.6575	3/12/2001	0.5093
3/13/2001	1.6827	3/13/2001	0.5028
3/14/2001	1.6881	3/14/2001	0.497
3/15/2001	1.7149	3/15/2001	0.4916
3/16/2001	1.7097	3/16/2001	0.4945
3/19/2001	1.7049	3/19/2001	0.4979
3/20/2001	1.6885	3/20/2001	0.5012
3/21/2001	1.7107	3/21/2001	0.4934
3/22/2001	1.7237	3/22/2001	0.4933
3/23/2001	1.7213	3/23/2001	0.4962
3/26/2001	1.714	3/26/2001	0.4997
3/27/2001	1.7177	3/27/2001	0.4987
3/28/2001	1.7267	3/28/2001	0.4932
3/29/2001	1.7274	3/29/2001	0.4942
3/30/2001	1.7428	3/30/2001	0.4854

4/2/2001	1.7357	4/2/2001	0.4787
4/3/2001	1.7018	4/3/2001	0.4875
4/4/2001	1.6963	4/4/2001	0.4881
4/5/2001	1.7036	4/5/2001	0.49
4/6/2001	1.6913	4/6/2001	0.4978
4/9/2001	1.7035	4/9/2001	0.4914
4/10/2001	1.7169	4/10/2001	0.4959
4/11/2001	1.7099	4/11/2001	0.5027
4/12/2001	1.7077	4/12/2001	0.5084
4/16/2001	1.7148	4/16/2001	0.5112
4/17/2001	1.728	4/17/2001	0.5032
4/18/2001	1.7325	4/18/2001	0.5032
4/19/2001	1.7023	4/19/2001	0.5155
4/20/2001	1.6951	4/20/2001	0.5151
4/23/2001	1.7037	4/23/2001	0.5067
4/24/2001	1.7135	4/24/2001	0.5061
4/25/2001	1.7075	4/25/2001	0.506
4/26/2001	1.7039	4/26/2001	0.5104
4/27/2001	1.7257	4/27/2001	0.5094
4/30/2001	1.7349	4/30/2001	0.513
5/1/2001	1.7257	5/1/2001	0.5172
5/2/2001	1.7261	5/2/2001	0.5206
5/3/2001	1.7315	5/3/2001	0.5184
5/4/2001	1.7283	5/4/2001	0.5184
5/7/2001	1.7317	5/7/2001	0.5176
5/8/2001	1.7423	5/8/2001	0.516
5/9/2001	1.7407	5/9/2001	0.5242
5/10/2001	1.7429	5/10/2001	0.5235
5/11/2001	1.7503	5/11/2001	0.5213
5/14/2001	1.751	5/14/2001	0.5193
5/15/2001	1.7436	5/15/2001	0.5211
5/16/2001	1.7343	5/16/2001	0.5235
5/17/2001	1.7383	5/17/2001	0.5273
5/18/2001	1.7425	5/18/2001	0.5293
5/21/2001	1.7468	5/21/2001	0.5264
5/22/2001	1.7678	5/22/2001	0.5233
5/23/2001	1.7793	5/23/2001	0.5175
5/24/2001	1.7785	5/24/2001	0.5195
5/25/2001	1.7745	5/25/2001	0.5203
5/29/2001	1.7807	5/29/2001	0.5173
5/30/2001	1.7774	5/30/2001	0.5125
5/31/2001	1.7968	5/31/2001	0.5064
6/1/2001	1.7969	6/1/2001	0.5086
6/4/2001	1.7933	6/4/2001	0.5078

6/5/2001	1.7769	6/5/2001	0.5097
6/6/2001	1.7923	6/6/2001	0.5159
6/7/2001	1.7915	6/7/2001	0.5194
6/8/2001	1.7929	6/8/2001	0.5248
6/11/2001	1.8039	6/11/2001	0.5216
6/12/2001	1.7872	6/12/2001	0.5245
6/13/2001	1.7883	6/13/2001	0.5294
6/14/2001	1.7687	6/14/2001	0.5275
6/15/2001	1.7787	6/15/2001	0.5245
6/18/2001	1.7767	6/18/2001	0.5226
6/19/2001	1.7898	6/19/2001	0.5196
6/20/2001	1.7838	6/20/2001	0.5191
6/21/2001	1.778	6/21/2001	0.5167
6/22/2001	1.7732	6/22/2001	0.5164
6/25/2001	1.7694	6/25/2001	0.517
6/26/2001	1.7645	6/26/2001	0.5213
6/27/2001	1.766	6/27/2001	0.5188
6/28/2001	1.8016	6/28/2001	0.5064
6/29/2001	1.7938	6/29/2001	0.5111
7/2/2001	1.7963	7/2/2001	0.511
7/3/2001	1.7953	7/3/2001	0.5176
7/5/2001	1.816	7/5/2001	0.514
7/6/2001	1.7933	7/6/2001	0.508
7/9/2001	1.7926	7/9/2001	0.511
7/10/2001	1.7785	7/10/2001	0.5093
7/11/2001	1.7654	7/11/2001	0.5048
7/12/2001	1.7709	7/12/2001	0.5051
7/13/2001	1.7697	7/13/2001	0.5076
7/16/2001	1.771	7/16/2001	0.5076
7/17/2001	1.7542	7/17/2001	0.5092
7/18/2001	1.7217	7/18/2001	0.5148
7/19/2001	1.7287	7/19/2001	0.5132
7/20/2001	1.7263	7/20/2001	0.5056
7/23/2001	1.7347	7/23/2001	0.5078
7/24/2001	1.7206	7/24/2001	0.5094
7/25/2001	1.7141	7/25/2001	0.5078
7/26/2001	1.7197	7/26/2001	0.5094
7/27/2001	1.7203	7/27/2001	0.508
7/30/2001	1.7268	7/30/2001	0.5056
7/31/2001	1.7275	7/31/2001	0.5096
8/1/2001	1.7134	8/1/2001	0.5178
8/2/2001	1.7091	8/2/2001	0.5202
8/3/2001	1.7057	8/3/2001	0.5166
8/6/2001	1.7095	8/6/2001	0.5174

8/7/2001	1.7175	8/7/2001	0.515
8/8/2001	1.7095	8/8/2001	0.5189
8/9/2001	1.6891	8/9/2001	0.5117
8/10/2001	1.6943	8/10/2001	0.5133
8/13/2001	1.6931	8/13/2001	0.5172
8/14/2001	1.6782	8/14/2001	0.5218
8/15/2001	1.6599	8/15/2001	0.5289
8/16/2001	1.6658	8/16/2001	0.5241
8/17/2001	1.656	8/17/2001	0.5354
8/20/2001	1.6605	8/20/2001	0.5324
8/21/2001	1.6546	8/21/2001	0.5342
8/22/2001	1.6629	8/22/2001	0.5333
8/23/2001	1.661	8/23/2001	0.534
8/24/2001	1.6645	8/24/2001	0.5339
8/27/2001	1.6674	8/27/2001	0.5286
8/28/2001	1.663	8/28/2001	0.53
8/29/2001	1.6691	8/29/2001	0.5288
8/30/2001	1.6541	8/30/2001	0.5319
8/31/2001	1.662	8/31/2001	0.5292
9/4/2001	1.7033	9/4/2001	0.5202
9/5/2001	1.707	9/5/2001	0.5205
9/6/2001	1.6859	9/6/2001	0.5223
9/7/2001	1.6726	9/7/2001	0.5189
9/10/2001	1.6889	9/10/2001	0.513
9/11/2001	1.6387	9/11/2001	0.5216
9/12/2001	1.6591	9/12/2001	0.5169
9/13/2001	1.6483	9/13/2001	0.5154
9/14/2001	1.622	9/14/2001	0.5143
9/17/2001	1.6065	9/17/2001	0.5021
9/18/2001	1.5973	9/18/2001	0.4965
9/19/2001	1.5937	9/19/2001	0.493
9/20/2001	1.5857	9/20/2001	0.4925
9/21/2001	1.5792	9/21/2001	0.4846
9/24/2001	1.597	9/24/2001	0.4912
9/25/2001	1.5887	9/25/2001	0.4932
9/26/2001	1.5982	9/26/2001	0.4906
9/27/2001	1.6123	9/27/2001	0.4874
9/28/2001	1.6207	9/28/2001	0.4912
10/1/2001	1.6174	10/1/2001	0.4955
10/2/2001	1.6191	10/2/2001	0.495
10/3/2001	1.6226	10/3/2001	0.4953
10/4/2001	1.6196	10/4/2001	0.4984
10/5/2001	1.6171	10/5/2001	0.5067
10/8/2001	1.6077	10/8/2001	0.508

10/9/2001	1.6261	10/9/2001	0.5004
10/10/2001	1.6286	10/10/2001	0.5014
10/11/2001	1.6448	10/11/2001	0.5015
10/12/2001	1.626	10/12/2001	0.506
10/15/2001	1.6262	10/15/2001	0.5158
10/16/2001	1.6345	10/16/2001	0.5114
10/17/2001	1.6387	10/17/2001	0.5107
10/18/2001	1.6361	10/18/2001	0.5068
10/19/2001	1.643	10/19/2001	0.5089
10/22/2001	1.6582	10/22/2001	0.51
10/23/2001	1.6599	10/23/2001	0.5074
10/24/2001	1.6563	10/24/2001	0.508
10/25/2001	1.6533	10/25/2001	0.5034
10/26/2001	1.651	10/26/2001	0.5021
10/29/2001	1.6268	10/29/2001	0.5055
10/30/2001	1.625	10/30/2001	0.5045
10/31/2001	1.6348	10/31/2001	0.503
11/1/2001	1.632	11/1/2001	0.5086
11/2/2001	1.6303	11/2/2001	0.5085
11/5/2001	1.639	11/5/2001	0.509
11/6/2001	1.6466	11/6/2001	0.5131
11/7/2001	1.6351	11/7/2001	0.5151
11/8/2001	1.6401	11/8/2001	0.515
11/9/2001	1.6388	11/9/2001	0.5147
11/12/2001	1.637	11/12/2001	0.5199
11/13/2001	1.6712	11/13/2001	0.5205
11/14/2001	1.6644	11/14/2001	0.5196
11/15/2001	1.6611	11/15/2001	0.5181
11/16/2001	1.6579	11/16/2001	0.5221
11/19/2001	1.6597	11/19/2001	0.5215
11/20/2001	1.6491	11/20/2001	0.52
11/21/2001	1.6549	11/21/2001	0.5147
11/23/2001	1.6664	11/23/2001	0.5173
11/26/2001	1.664	11/26/2001	0.5181
11/27/2001	1.6563	11/27/2001	0.5223
11/28/2001	1.6465	11/28/2001	0.5212
11/29/2001	1.6562	11/29/2001	0.5175
11/30/2001	1.6415	11/30/2001	0.5214
12/3/2001	1.6546	12/3/2001	0.5167
12/4/2001	1.6523	12/4/2001	0.5139
12/5/2001	1.6585	12/5/2001	0.5178
12/6/2001	1.6477	12/6/2001	0.5186
12/7/2001	1.6588	12/7/2001	0.5139
12/10/2001	1.6627	12/10/2001	0.5145

12/11/2001	1.6531	12/11/2001	0.5152
12/12/2001	1.6417	12/12/2001	0.5196
12/13/2001	1.6516	12/13/2001	0.52
12/14/2001	1.6304	12/14/2001	0.5194
12/17/2001	1.6338	12/17/2001	0.5168
12/18/2001	1.6329	12/18/2001	0.5149
12/19/2001	1.638	12/19/2001	0.5108
12/20/2001	1.6314	12/20/2001	0.5046
12/21/2001	1.6529	12/21/2001	0.5082
12/24/2001	1.6931	12/24/2001	0.5083
12/26/2001	1.6889	12/26/2001	0.5064
12/27/2001	1.6779	12/27/2001	0.5072
12/28/2001	1.6735	12/28/2001	0.5103
12/31/2001	1.6607	12/31/2001	0.5106
1/2/2002	1.6438	1/2/2002	0.5142
1/3/2002	1.6512	1/3/2002	0.5144
1/4/2002	1.6529	1/4/2002	0.5205
1/7/2002	1.6483	1/7/2002	0.518
1/8/2002	1.6547	1/8/2002	0.5235
1/9/2002	1.6596	1/9/2002	0.5235
1/10/2002	1.6613	1/10/2002	0.5229
1/11/2002	1.6561	1/11/2002	0.5195
1/14/2002	1.6554	1/14/2002	0.5189
1/15/2002	1.672	1/15/2002	0.517
1/16/2002	1.6593	1/16/2002	0.5142
1/17/2002	1.6654	1/17/2002	0.5144
1/18/2002	1.6616	1/18/2002	0.5143
1/22/2002	1.6606	1/22/2002	0.5194
1/23/2002	1.671	1/23/2002	0.5178
1/24/2002	1.6734	1/24/2002	0.5196
1/25/2002	1.7041	1/25/2002	0.5165
1/28/2002	1.706	1/28/2002	0.5157
1/29/2002	1.6989	1/29/2002	0.5091
1/30/2002	1.7112	1/30/2002	0.5063
1/31/2002	1.7201	1/31/2002	0.5078
2/1/2002	1.7147	2/1/2002	0.5093
2/4/2002	1.6973	2/4/2002	0.5105
2/5/2002	1.6992	2/5/2002	0.5087
2/6/2002	1.6953	2/6/2002	0.5085
2/7/2002	1.6913	2/7/2002	0.5086
2/8/2002	1.6901	2/8/2002	0.5107
2/11/2002	1.6841	2/11/2002	0.5123
2/12/2002	1.6846	2/12/2002	0.5093
2/13/2002	1.7	2/13/2002	0.5098

2/14/2002	1.6975	2/14/2002	0.5159
2/15/2002	1.6966	2/15/2002	0.5175
2/19/2002	1.6873	2/19/2002	0.5189
2/20/2002	1.7015	2/20/2002	0.5175
2/21/2002	1.7	2/21/2002	0.5161
2/22/2002	1.6894	2/22/2002	0.5123
2/25/2002	1.698	2/25/2002	0.5134
2/26/2002	1.7085	2/26/2002	0.5132
2/27/2002	1.7052	2/27/2002	0.515
2/28/2002	1.6973	2/28/2002	0.5174
3/1/2002	1.7068	3/1/2002	0.519
3/4/2002	1.6994	3/4/2002	0.5201
3/5/2002	1.6939	3/5/2002	0.5201
3/6/2002	1.6813	3/6/2002	0.5225
3/7/2002	1.6694	3/7/2002	0.5247
3/8/2002	1.6859	3/8/2002	0.5229
3/11/2002	1.6792	3/11/2002	0.5215
3/12/2002	1.6768	3/12/2002	0.5206
3/13/2002	1.6754	3/13/2002	0.5198
3/14/2002	1.6549	3/14/2002	0.5235
3/15/2002	1.6568	3/15/2002	0.5256
3/18/2002	1.6581	3/18/2002	0.5248
3/19/2002	1.6592	3/19/2002	0.5228
3/20/2002	1.6533	3/20/2002	0.5303
3/21/2002	1.6567	3/21/2002	0.5306
3/22/2002	1.666	3/22/2002	0.5303
3/25/2002	1.6651	3/25/2002	0.53
3/26/2002	1.6679	3/26/2002	0.5275
3/27/2002	1.678	3/27/2002	0.5278
3/28/2002	1.6847	3/28/2002	0.5337
4/1/2002	1.6615	4/1/2002	0.5339
4/2/2002	1.6634	4/2/2002	0.5347
4/3/2002	1.6593	4/3/2002	0.5322
4/4/2002	1.6648	4/4/2002	0.5306
4/5/2002	1.6668	4/5/2002	0.5303
4/8/2002	1.6761	4/8/2002	0.5281
4/9/2002	1.6662	4/9/2002	0.5281
4/10/2002	1.668	4/10/2002	0.5307
4/11/2002	1.6598	4/11/2002	0.5344
4/12/2002	1.6667	4/12/2002	0.534
4/15/2002	1.6687	4/15/2002	0.531
4/16/2002	1.6638	4/16/2002	0.5331
4/17/2002	1.6499	4/17/2002	0.5372
4/18/2002	1.6468	4/18/2002	0.539

4/19/2002	1.6439	4/19/2002	0.54
4/22/2002	1.6514	4/22/2002	0.5407
4/23/2002	1.6501	4/23/2002	0.5382
4/24/2002	1.6418	4/24/2002	0.5433
4/25/2002	1.6297	4/25/2002	0.543
4/26/2002	1.6225	4/26/2002	0.5437
4/29/2002	1.6193	4/29/2002	0.5385
4/30/2002	1.617	4/30/2002	0.5381
5/1/2002	1.6032	5/1/2002	0.5396
5/2/2002	1.6088	5/2/2002	0.5358
5/3/2002	1.5865	5/3/2002	0.5394
5/6/2002	1.5853	5/6/2002	0.5395
5/7/2002	1.5883	5/7/2002	0.5391
5/8/2002	1.6092	5/8/2002	0.5396
5/9/2002	1.5976	5/9/2002	0.544
5/10/2002	1.5911	5/10/2002	0.5446
5/13/2002	1.5962	5/13/2002	0.5469
5/14/2002	1.6143	5/14/2002	0.5473
5/15/2002	1.5947	5/15/2002	0.549
5/16/2002	1.597	5/16/2002	0.5484
5/17/2002	1.5802	5/17/2002	0.5525
5/20/2002	1.577	5/20/2002	0.556
5/21/2002	1.5774	5/21/2002	0.556
5/22/2002	1.5693	5/22/2002	0.5593
5/23/2002	1.5783	5/23/2002	0.5563
5/24/2002	1.5829	5/24/2002	0.5565
5/28/2002	1.5742	5/28/2002	0.5615
5/29/2002	1.5681	5/29/2002	0.5627
5/30/2002	1.5605	5/30/2002	0.5642
5/31/2002	1.5708	5/31/2002	0.5671
6/3/2002	1.5606	6/3/2002	0.5709
6/4/2002	1.5649	6/4/2002	0.5719
6/5/2002	1.5652	6/5/2002	0.5736
6/6/2002	1.5556	6/6/2002	0.5757
6/7/2002	1.5585	6/7/2002	0.5715
6/10/2002	1.5589	6/10/2002	0.5704
6/11/2002	1.5551	6/11/2002	0.5702
6/12/2002	1.5659	6/12/2002	0.5699
6/13/2002	1.5633	6/13/2002	0.5666
6/14/2002	1.5609	6/14/2002	0.5601
6/17/2002	1.5626	6/17/2002	0.5585
6/18/2002	1.5507	6/18/2002	0.5661
6/19/2002	1.5368	6/19/2002	0.5649
6/20/2002	1.5237	6/20/2002	0.5717

6/21/2002	1.5102	6/21/2002	0.5745
6/24/2002	1.5123	6/24/2002	0.5692
6/25/2002	1.4983	6/25/2002	0.5726
6/26/2002	1.4956	6/26/2002	0.5606
6/27/2002	1.4871	6/27/2002	0.5638
6/28/2002	1.4806	6/28/2002	0.5634
7/1/2002	1.4822	7/1/2002	0.5619
7/2/2002	1.487	7/2/2002	0.5636
7/3/2002	1.4931	7/3/2002	0.5595
7/5/2002	1.5054	7/5/2002	0.5573
7/8/2002	1.4847	7/8/2002	0.5643
7/9/2002	1.4823	7/9/2002	0.5671
7/10/2002	1.4864	7/10/2002	0.5653
7/11/2002	1.4823	7/11/2002	0.5572
7/12/2002	1.4848	7/12/2002	0.5601
7/15/2002	1.4616	7/15/2002	0.5599
7/16/2002	1.4487	7/16/2002	0.557
7/17/2002	1.455	7/17/2002	0.551
7/18/2002	1.4482	7/18/2002	0.5536
7/19/2002	1.4425	7/19/2002	0.5563
7/22/2002	1.4417	7/22/2002	0.5471
7/23/2002	1.4693	7/23/2002	0.5377
7/24/2002	1.4578	7/24/2002	0.5444
7/25/2002	1.4392	7/25/2002	0.5414
7/26/2002	1.4655	7/26/2002	0.5359
7/29/2002	1.4866	7/29/2002	0.5412
7/30/2002	1.4816	7/30/2002	0.5435
7/31/2002	1.4847	7/31/2002	0.5431
8/1/2002	1.4716	8/1/2002	0.5384
8/2/2002	1.4694	8/2/2002	0.5387
8/5/2002	1.483	8/5/2002	0.5267
8/6/2002	1.5088	8/6/2002	0.5306
8/7/2002	1.4955	8/7/2002	0.5365
8/8/2002	1.5128	8/8/2002	0.5341
8/9/2002	1.5027	8/9/2002	0.5353
8/12/2002	1.4932	8/12/2002	0.5395
8/13/2002	1.4857	8/13/2002	0.5372
8/14/2002	1.492	8/14/2002	0.5375
8/15/2002	1.4897	8/15/2002	0.5421
8/16/2002	1.4886	8/16/2002	0.5451
8/19/2002	1.5035	8/19/2002	0.5408
8/20/2002	1.4993	8/20/2002	0.5461
8/21/2002	1.4974	8/21/2002	0.5444
8/22/2002	1.5197	8/22/2002	0.5414

8/23/2002	1.513	8/23/2002	0.5429
8/26/2002	1.5138	8/26/2002	0.544
8/27/2002	1.4921	8/27/2002	0.5534
8/28/2002	1.5012	8/28/2002	0.5513
8/29/2002	1.4933	8/29/2002	0.5522
8/30/2002	1.4975	8/30/2002	0.5506
9/3/2002	1.4704	9/3/2002	0.5474
9/4/2002	1.475	9/4/2002	0.5451
9/5/2002	1.4713	9/5/2002	0.5426
9/6/2002	1.4844	9/6/2002	0.5474
9/9/2002	1.4892	9/9/2002	0.548
9/10/2002	1.4957	9/10/2002	0.5482
9/11/2002	1.5012	9/11/2002	0.5482
9/12/2002	1.4958	9/12/2002	0.5522
9/13/2002	1.5114	9/13/2002	0.5502
9/16/2002	1.5152	9/16/2002	0.5476
9/17/2002	1.5079	9/17/2002	0.5474
9/18/2002	1.5013	9/18/2002	0.5483
9/19/2002	1.4825	9/19/2002	0.5494
9/20/2002	1.4925	9/20/2002	0.546
9/23/2002	1.4971	9/23/2002	0.5436
9/24/2002	1.4905	9/24/2002	0.5437
9/25/2002	1.4992	9/25/2002	0.5458
9/26/2002	1.5024	9/26/2002	0.5439
9/27/2002	1.4926	9/27/2002	0.5436
9/30/2002	1.4743	9/30/2002	0.5426
10/1/2002	1.488	10/1/2002	0.544
10/2/2002	1.4779	10/2/2002	0.5433
10/3/2002	1.4779	10/3/2002	0.5462
10/4/2002	1.4921	10/4/2002	0.5463
10/7/2002	1.4876	10/7/2002	0.5496
10/8/2002	1.4978	10/8/2002	0.5461
10/9/2002	1.479	10/9/2002	0.5485
10/10/2002	1.484	10/10/2002	0.5482
10/11/2002	1.4823	10/11/2002	0.5495
10/14/2002	1.4812	10/14/2002	0.5465
10/15/2002	1.4945	10/15/2002	0.5473
10/16/2002	1.4942	10/16/2002	0.5488
10/17/2002	1.5128	10/17/2002	0.5506
10/18/2002	1.5117	10/18/2002	0.5498
10/21/2002	1.5111	10/21/2002	0.5544
10/22/2002	1.5016	10/22/2002	0.5528
10/23/2002	1.5029	10/23/2002	0.5527
10/24/2002	1.5005	10/24/2002	0.554

10/25/2002	1.503	10/25/2002	0.5555
10/28/2002	1.4877	10/28/2002	0.5587
10/29/2002	1.4911	10/29/2002	0.5566
10/30/2002	1.4891	10/30/2002	0.5525
10/31/2002	1.4768	10/31/2002	0.554
11/1/2002	1.4671	11/1/2002	0.5579
11/4/2002	1.4656	11/4/2002	0.5611
11/5/2002	1.4628	11/5/2002	0.561
11/6/2002	1.4575	11/6/2002	0.5639
11/7/2002	1.4502	11/7/2002	0.5665
11/8/2002	1.4429	11/8/2002	0.5644
11/11/2002	1.4478	11/11/2002	0.5614
11/12/2002	1.4431	11/12/2002	0.5605
11/13/2002	1.4542	11/13/2002	0.5599
11/14/2002	1.4599	11/14/2002	0.5632
11/15/2002	1.4512	11/15/2002	0.5634
11/18/2002	1.4539	11/18/2002	0.562
11/19/2002	1.4622	11/19/2002	0.559
11/20/2002	1.4656	11/20/2002	0.5605
11/21/2002	1.4669	11/21/2002	0.5625
11/22/2002	1.477	11/22/2002	0.5633
11/25/2002	1.4848	11/25/2002	0.5592
11/26/2002	1.4827	11/26/2002	0.5596
11/27/2002	1.4888	11/27/2002	0.5563
11/29/2002	1.4821	11/29/2002	0.5605
12/2/2002	1.4762	12/2/2002	0.56
12/3/2002	1.4774	12/3/2002	0.5594
12/4/2002	1.4721	12/4/2002	0.5604
12/5/2002	1.4698	12/5/2002	0.5611
12/6/2002	1.4575	12/6/2002	0.5609
12/9/2002	1.4578	12/9/2002	0.5632
12/10/2002	1.4614	12/10/2002	0.5589
12/11/2002	1.4613	12/11/2002	0.5603
12/12/2002	1.4505	12/12/2002	0.5653
12/13/2002	1.4428	12/13/2002	0.5648
12/16/2002	1.4422	12/16/2002	0.5662
12/17/2002	1.4262	12/17/2002	0.566
12/18/2002	1.4247	12/18/2002	0.5651
12/19/2002	1.4235	12/19/2002	0.5659
12/20/2002	1.4239	12/20/2002	0.5631
12/23/2002	1.418	12/23/2002	0.5614
12/24/2002	1.4087	12/24/2002	0.5627
12/26/2002	1.4022	12/26/2002	0.5633
12/27/2002	1.3899	12/27/2002	0.5608

12/30/2002	1.386	12/30/2002	0.565
12/31/2002	1.3816	12/31/2002	0.5615
1/2/2003	1.4026	1/2/2003	0.5638
1/3/2003	1.3974	1/3/2003	0.5673
1/6/2003	1.3926	1/6/2003	0.5758
1/7/2003	1.4007	1/7/2003	0.574
1/8/2003	1.3875	1/8/2003	0.5765
1/9/2003	1.3913	1/9/2003	0.5763
1/10/2003	1.3804	1/10/2003	0.5824
1/13/2003	1.3863	1/13/2003	0.5851
1/14/2003	1.3865	1/14/2003	0.5835
1/15/2003	1.3836	1/15/2003	0.5842
1/16/2003	1.3745	1/16/2003	0.588
1/17/2003	1.3687	1/17/2003	0.5918
1/21/2003	1.3623	1/21/2003	0.5888
1/22/2003	1.3633	1/22/2003	0.5852
1/23/2003	1.3624	1/23/2003	0.591
1/24/2003	1.3526	1/24/2003	0.5921
1/27/2003	1.3528	1/27/2003	0.589
1/28/2003	1.3564	1/28/2003	0.5888
1/29/2003	1.355	1/29/2003	0.5901
1/30/2003	1.3558	1/30/2003	0.589
1/31/2003	1.3635	1/31/2003	0.5865
2/3/2003	1.3598	2/3/2003	0.5845
2/4/2003	1.3455	2/4/2003	0.5911
2/5/2003	1.3609	2/5/2003	0.59
2/6/2003	1.3541	2/6/2003	0.5911
2/7/2003	1.3551	2/7/2003	0.5901
2/10/2003	1.367	2/10/2003	0.5903
2/11/2003	1.3672	2/11/2003	0.5911
2/12/2003	1.3716	2/12/2003	0.5873
2/13/2003	1.3552	2/13/2003	0.5952
2/14/2003	1.3618	2/14/2003	0.592
2/18/2003	1.3761	2/18/2003	0.5894
2/19/2003	1.3675	2/19/2003	0.5942
2/20/2003	1.3559	2/20/2003	0.5982
2/21/2003	1.3645	2/21/2003	0.5974
2/24/2003	1.3556	2/24/2003	0.6043
2/25/2003	1.3577	2/25/2003	0.6055
2/26/2003	1.356	2/26/2003	0.6071
2/27/2003	1.3615	2/27/2003	0.6046
2/28/2003	1.3517	2/28/2003	0.6085
3/3/2003	1.3374	3/3/2003	0.6138
3/4/2003	1.3393	3/4/2003	0.6123

3/5/2003	1.3307	3/5/2003	0.6161
3/6/2003	1.3346	3/6/2003	0.6136
3/7/2003	1.3351	3/7/2003	0.613
3/10/2003	1.3247	3/10/2003	0.6146
3/11/2003	1.3284	3/11/2003	0.6047
3/12/2003	1.3358	3/12/2003	0.5945
3/13/2003	1.3612	3/13/2003	0.5947
3/14/2003	1.3655	3/14/2003	0.5977
3/17/2003	1.3817	3/17/2003	0.5933
3/18/2003	1.3829	3/18/2003	0.5939
3/19/2003	1.3939	3/19/2003	0.59
3/20/2003	1.3876	3/20/2003	0.5929
3/21/2003	1.4024	3/21/2003	0.5903
3/24/2003	1.3851	3/24/2003	0.5947
3/25/2003	1.3833	3/25/2003	0.5965
3/26/2003	1.3811	3/26/2003	0.5989
3/27/2003	1.3819	3/27/2003	0.601
3/28/2003	1.3697	3/28/2003	0.5999
3/31/2003	1.3502	3/31/2003	0.6044
4/1/2003	1.3534	4/1/2003	0.6048
4/2/2003	1.3786	4/2/2003	0.602
4/3/2003	1.378	4/3/2003	0.6014
4/4/2003	1.3852	4/4/2003	0.6007
4/7/2003	1.3878	4/7/2003	0.5985
4/8/2003	1.3872	4/8/2003	0.6005
4/9/2003	1.3802	4/9/2003	0.6055
4/10/2003	1.3877	4/10/2003	0.6063
4/11/2003	1.3928	4/11/2003	0.6051
4/14/2003	1.3894	4/14/2003	0.6052
4/15/2003	1.3925	4/15/2003	0.606
4/16/2003	1.3706	4/16/2003	0.6124
4/17/2003	1.3816	4/17/2003	0.6132
4/21/2003	1.3876	4/21/2003	0.6141
4/22/2003	1.3705	4/22/2003	0.6207
4/23/2003	1.3739	4/23/2003	0.618
4/24/2003	1.361	4/24/2003	0.6182
4/25/2003	1.3615	4/25/2003	0.6164
4/28/2003	1.3716	4/28/2003	0.6181
4/29/2003	1.3614	4/29/2003	0.6222
4/30/2003	1.3555	4/30/2003	0.6263
5/1/2003	1.3443	5/1/2003	0.6308
5/2/2003	1.3437	5/2/2003	0.6314
5/5/2003	1.3419	5/5/2003	0.6346
5/6/2003	1.3252	5/6/2003	0.6424

5/7/2003	1.3233	5/7/2003	0.6376
5/8/2003	1.3128	5/8/2003	0.642
5/9/2003	1.3135	5/9/2003	0.6444
5/12/2003	1.3107	5/12/2003	0.6493
5/13/2003	1.3129	5/13/2003	0.6481
5/14/2003	1.3166	5/14/2003	0.6469
5/15/2003	1.325	5/15/2003	0.6404
5/16/2003	1.3071	5/16/2003	0.6529
5/19/2003	1.2977	5/19/2003	0.6537
5/20/2003	1.292	5/20/2003	0.6582
5/21/2003	1.2992	5/21/2003	0.6548
5/22/2003	1.2944	5/22/2003	0.6579
5/23/2003	1.2885	5/23/2003	0.6599
5/27/2003	1.2871	5/27/2003	0.6546
5/28/2003	1.2952	5/28/2003	0.6509
5/29/2003	1.2832	5/29/2003	0.6524
5/30/2003	1.2973	5/30/2003	0.6535
6/2/2003	1.2999	6/2/2003	0.657
6/3/2003	1.3103	6/3/2003	0.6609
6/4/2003	1.3179	6/4/2003	0.6631
6/5/2003	1.3003	6/5/2003	0.6648
6/6/2003	1.3189	6/6/2003	0.6579
6/9/2003	1.3156	6/9/2003	0.6571
6/10/2003	1.3166	6/10/2003	0.6563
6/11/2003	1.3079	6/11/2003	0.6619
6/12/2003	1.3088	6/12/2003	0.665
6/13/2003	1.2979	6/13/2003	0.6683
6/16/2003	1.3044	6/16/2003	0.6676
6/17/2003	1.3088	6/17/2003	0.6689
6/18/2003	1.3217	6/18/2003	0.6731
6/19/2003	1.3131	6/19/2003	0.6705
6/20/2003	1.3288	6/20/2003	0.6681
6/23/2003	1.3228	6/23/2003	0.6639
6/24/2003	1.3283	6/24/2003	0.6633
6/25/2003	1.3271	6/25/2003	0.6682
6/26/2003	1.3509	6/26/2003	0.6631
6/27/2003	1.3494	6/27/2003	0.6658
6/30/2003	1.3506	6/30/2003	0.6731
7/1/2003	1.3425	7/1/2003	0.6763
7/2/2003	1.3437	7/2/2003	0.6803
7/3/2003	1.3477	7/3/2003	0.681
7/7/2003	1.3728	7/7/2003	0.6769
7/8/2003	1.3682	7/8/2003	0.6601
7/9/2003	1.3597	7/9/2003	0.657

7/10/2003	1.3605	7/10/2003	0.658
7/11/2003	1.3748	7/11/2003	0.6587
7/14/2003	1.3744	7/14/2003	0.659
7/15/2003	1.3849	7/15/2003	0.649
7/16/2003	1.3749	7/16/2003	0.6555
7/17/2003	1.3701	7/17/2003	0.653
7/18/2003	1.3627	7/18/2003	0.6482
7/21/2003	1.3526	7/21/2003	0.6515
7/22/2003	1.3612	7/22/2003	0.6508
7/23/2003	1.3458	7/23/2003	0.6595
7/24/2003	1.3449	7/24/2003	0.6657
7/25/2003	1.3437	7/25/2003	0.6625
7/28/2003	1.3444	7/28/2003	0.6629
7/29/2003	1.3518	7/29/2003	0.6622
7/30/2003	1.365	7/30/2003	0.6525
7/31/2003	1.3702	7/31/2003	0.6484
8/1/2003	1.3641	8/1/2003	0.6512
8/4/2003	1.3461	8/4/2003	0.6457
8/5/2003	1.3472	8/5/2003	0.6467
8/6/2003	1.3529	8/6/2003	0.6476
8/7/2003	1.35	8/7/2003	0.6513
8/8/2003	1.359	8/8/2003	0.6521
8/11/2003	1.358	8/11/2003	0.6577
8/12/2003	1.368	8/12/2003	0.6559
8/13/2003	1.3652	8/13/2003	0.6579
8/14/2003	1.3708	8/14/2003	0.6555
8/15/2003	1.371	8/15/2003	0.6596
8/18/2003	1.3882	8/18/2003	0.6575
8/19/2003	1.3883	8/19/2003	0.6555
8/20/2003	1.3869	8/20/2003	0.6602
8/21/2003	1.4126	8/21/2003	0.6535
8/22/2003	1.4162	8/22/2003	0.6521
8/25/2003	1.415	8/25/2003	0.6495
8/26/2003	1.4117	8/26/2003	0.6435
8/27/2003	1.4124	8/27/2003	0.6388
8/28/2003	1.4136	8/28/2003	0.6399
8/29/2003	1.3997	8/29/2003	0.6467
9/2/2003	1.418	9/2/2003	0.6362
9/3/2003	1.4146	9/3/2003	0.6401
9/4/2003	1.4041	9/4/2003	0.6419
9/5/2003	1.3814	9/5/2003	0.6483
9/8/2003	1.3904	9/8/2003	0.6481
9/9/2003	1.3776	9/9/2003	0.6594
9/10/2003	1.3829	9/10/2003	0.6565

9/11/2003	1.3829	9/11/2003	0.6598
9/12/2003	1.3786	9/12/2003	0.6633
9/15/2003	1.3799	9/15/2003	0.665
9/16/2003	1.3892	9/16/2003	0.6627
9/17/2003	1.3787	9/17/2003	0.6649
9/18/2003	1.3844	9/18/2003	0.6657
9/19/2003	1.3663	9/19/2003	0.6725
9/22/2003	1.3542	9/22/2003	0.6772
9/23/2003	1.3586	9/23/2003	0.6756
9/24/2003	1.3494	9/24/2003	0.6769
9/25/2003	1.3432	9/25/2003	0.6786
9/26/2003	1.3445	9/26/2003	0.6732
9/29/2003	1.3243	9/29/2003	0.6782
9/30/2003	1.3186	9/30/2003	0.6795
10/1/2003	1.3132	10/1/2003	0.6861
10/2/2003	1.3165	10/2/2003	0.6841
10/3/2003	1.3361	10/3/2003	0.6787
10/6/2003	1.3197	10/6/2003	0.6848
10/7/2003	1.3159	10/7/2003	0.69
10/8/2003	1.3122	10/8/2003	0.6901
10/9/2003	1.3165	10/9/2003	0.6899
10/10/2003	1.3127	10/10/2003	0.6913
10/13/2003	1.3223	10/13/2003	0.6895
10/14/2003	1.3172	10/14/2003	0.6901
10/15/2003	1.3302	10/15/2003	0.6881
10/16/2003	1.3355	10/16/2003	0.6877
10/17/2003	1.3273	10/17/2003	0.6923
10/20/2003	1.3322	10/20/2003	0.6908
10/21/2003	1.3302	10/21/2003	0.6995
10/22/2003	1.3131	10/22/2003	0.7046
10/23/2003	1.3126	10/23/2003	0.6996
10/24/2003	1.3126	10/24/2003	0.6987
10/27/2003	1.3176	10/27/2003	0.7039
10/28/2003	1.3307	10/28/2003	0.705
10/29/2003	1.3307	10/29/2003	0.7029
10/30/2003	1.3324	10/30/2003	0.7041
10/31/2003	1.339	10/31/2003	0.7066
11/3/2003	1.3603	11/3/2003	0.6966
11/4/2003	1.361	11/4/2003	0.7021
11/5/2003	1.3687	11/5/2003	0.7089
11/6/2003	1.3767	11/6/2003	0.7065
11/7/2003	1.3631	11/7/2003	0.7087
11/10/2003	1.3702	11/10/2003	0.7151
11/11/2003	1.3612	11/11/2003	0.7155

11/12/2003	1.3512	11/12/2003	0.7162
11/13/2003	1.3365	11/13/2003	0.7213
11/14/2003	1.3273	11/14/2003	0.7205
11/17/2003	1.3246	11/17/2003	0.7117
11/18/2003	1.2915	11/18/2003	0.7242
11/19/2003	1.3083	11/19/2003	0.7212
11/20/2003	1.2993	11/20/2003	0.7214
11/21/2003	1.2978	11/21/2003	0.7233
11/24/2003	1.3201	11/24/2003	0.7183
11/25/2003	1.3176	11/25/2003	0.7193
11/26/2003	1.292	11/26/2003	0.7236
11/28/2003	1.2907	11/28/2003	0.7235
12/1/2003	1.2968	12/1/2003	0.7278
12/2/2003	1.2874	12/2/2003	0.731
12/3/2003	1.2861	12/3/2003	0.737
12/4/2003	1.288	12/4/2003	0.7352
12/5/2003	1.2744	12/5/2003	0.7362
12/8/2003	1.2674	12/8/2003	0.7403
12/9/2003	1.2629	12/9/2003	0.7413
12/10/2003	1.2665	12/10/2003	0.7396
12/11/2003	1.2683	12/11/2003	0.7395
12/12/2003	1.2633	12/12/2003	0.7415
12/15/2003	1.2593	12/15/2003	0.7439
12/16/2003	1.2592	12/16/2003	0.7433
12/17/2003	1.2536	12/17/2003	0.739
12/18/2003	1.2497	12/18/2003	0.7407
12/19/2003	1.256	12/19/2003	0.7357
12/22/2003	1.2574	12/22/2003	0.7334
12/23/2003	1.2589	12/23/2003	0.7365
12/24/2003	1.2476	12/24/2003	0.7415
12/26/2003	1.2539	12/26/2003	0.7416
12/29/2003	1.2484	12/29/2003	0.744
12/30/2003	1.2423	12/30/2003	0.7489
12/31/2003	1.2387	12/31/2003	0.7528
1/2/2004	1.2389	1/2/2004	0.758
1/5/2004	1.233	1/5/2004	0.7677
1/6/2004	1.2313	1/6/2004	0.7679
1/7/2004	1.2408	1/7/2004	0.7678
1/8/2004	1.2259	1/8/2004	0.7755
1/9/2004	1.2223	1/9/2004	0.7765
1/12/2004	1.2269	1/12/2004	0.7772
1/13/2004	1.221	1/13/2004	0.779
1/14/2004	1.2328	1/14/2004	0.7736
1/15/2004	1.2452	1/15/2004	0.7701

1/16/2004	1.2644	1/16/2004	0.7631
1/20/2004	1.2469	1/20/2004	0.7671
1/21/2004	1.2398	1/21/2004	0.7736
1/22/2004	1.2321	1/22/2004	0.778
1/23/2004	1.2431	1/23/2004	0.7709
1/26/2004	1.2574	1/26/2004	0.7687
1/27/2004	1.2393	1/27/2004	0.7787
1/28/2004	1.2562	1/28/2004	0.7717
1/29/2004	1.2589	1/29/2004	0.7602
1/30/2004	1.2562	1/30/2004	0.7639
2/2/2004	1.2619	2/2/2004	0.7585
2/3/2004	1.2488	2/3/2004	0.7657
2/4/2004	1.2505	2/4/2004	0.7615
2/5/2004	1.25	2/5/2004	0.761
2/6/2004	1.2336	2/6/2004	0.7706
2/9/2004	1.2347	2/9/2004	0.7767
2/10/2004	1.2382	2/10/2004	0.7792
2/11/2004	1.2294	2/11/2004	0.7881
2/12/2004	1.23	2/12/2004	0.7893
2/13/2004	1.2384	2/13/2004	0.7897
2/17/2004	1.2265	2/17/2004	0.7984
2/18/2004	1.2412	2/18/2004	0.7895
2/19/2004	1.2389	2/19/2004	0.791
2/20/2004	1.2589	2/20/2004	0.7707
2/23/2004	1.2569	2/23/2004	0.7717
2/24/2004	1.2411	2/24/2004	0.7799
2/25/2004	1.2587	2/25/2004	0.7715
2/26/2004	1.2667	2/26/2004	0.7713
2/27/2004	1.2619	2/27/2004	0.7735
3/1/2004	1.2673	3/1/2004	0.7725
3/2/2004	1.2958	3/2/2004	0.7634
3/3/2004	1.2921	3/3/2004	0.7495
3/4/2004	1.2921	3/4/2004	0.7511
3/5/2004	1.2769	3/5/2004	0.7593
3/8/2004	1.2739	3/8/2004	0.7595
3/9/2004	1.2807	3/9/2004	0.7584
3/10/2004	1.2878	3/10/2004	0.7453
3/11/2004	1.266	3/11/2004	0.7368
3/12/2004	1.2839	3/12/2004	0.7328
3/15/2004	1.2755	3/15/2004	0.7363
3/16/2004	1.2775	3/16/2004	0.7425
3/17/2004	1.2768	3/17/2004	0.7413
3/18/2004	1.257	3/18/2004	0.7508
3/19/2004	1.2683	3/19/2004	0.7489

3/22/2004	1.2579	3/22/2004	0.7529
3/23/2004	1.2573	3/23/2004	0.7524
3/24/2004	1.2762	3/24/2004	0.7444
3/25/2004	1.2804	3/25/2004	0.7388
3/26/2004	1.2838	3/26/2004	0.7463
3/29/2004	1.2841	3/29/2004	0.7464
3/30/2004	1.2813	3/30/2004	0.7531
3/31/2004	1.266	3/31/2004	0.7666
4/1/2004	1.2631	4/1/2004	0.7666
4/2/2004	1.2907	4/2/2004	0.7576
4/5/2004	1.3037	4/5/2004	0.7538
4/6/2004	1.2894	4/6/2004	0.763
4/7/2004	1.2762	4/7/2004	0.766
4/8/2004	1.2831	4/8/2004	0.7624
4/12/2004	1.2819	4/12/2004	0.766
4/13/2004	1.2993	4/13/2004	0.7542
4/14/2004	1.2976	4/14/2004	0.7343
4/15/2004	1.2949	4/15/2004	0.741
4/16/2004	1.2948	4/16/2004	0.7438
4/19/2004	1.2889	4/19/2004	0.7463
4/20/2004	1.3113	4/20/2004	0.7326
4/21/2004	1.3129	4/21/2004	0.7301
4/22/2004	1.3081	4/22/2004	0.7345
4/23/2004	1.3145	4/23/2004	0.7335
4/26/2004	1.307	4/26/2004	0.7348
4/27/2004	1.2985	4/27/2004	0.7349
4/28/2004	1.3065	4/28/2004	0.7223
4/29/2004	1.2926	4/29/2004	0.7211
4/30/2004	1.2949	4/30/2004	0.7206
5/3/2004	1.3002	5/3/2004	0.7208
5/4/2004	1.281	5/4/2004	0.7299
5/5/2004	1.2739	5/5/2004	0.7324
5/6/2004	1.2835	5/6/2004	0.7215
5/7/2004	1.3022	5/7/2004	0.703
5/10/2004	1.2982	5/10/2004	0.6956
5/11/2004	1.296	5/11/2004	0.6968
5/12/2004	1.2942	5/12/2004	0.6986
5/13/2004	1.3016	5/13/2004	0.6884
5/14/2004	1.2954	5/14/2004	0.6913
5/17/2004	1.276	5/17/2004	0.6854
5/18/2004	1.283	5/18/2004	0.687
5/19/2004	1.2774	5/19/2004	0.6955
5/20/2004	1.2848	5/20/2004	0.6965
5/21/2004	1.2828	5/21/2004	0.6976

5/24/2004	1.2786	5/24/2004	0.6969
5/25/2004	1.2719	5/25/2004	0.7093
5/26/2004	1.2717	5/26/2004	0.7071
5/27/2004	1.2452	5/27/2004	0.7168
5/28/2004	1.2517	5/28/2004	0.7142
6/1/2004	1.246	6/1/2004	0.7072
6/2/2004	1.25	6/2/2004	0.6957
6/3/2004	1.2498	6/3/2004	0.6886
6/4/2004	1.2395	6/4/2004	0.6958
6/7/2004	1.2368	6/7/2004	0.707
6/8/2004	1.2376	6/8/2004	0.7004
6/9/2004	1.2542	6/9/2004	0.6898
6/10/2004	1.2451	6/10/2004	0.6969
6/14/2004	1.2559	6/14/2004	0.6872
6/15/2004	1.2491	6/15/2004	0.6973
6/16/2004	1.2662	6/16/2004	0.6892
6/17/2004	1.252	6/17/2004	0.6822
6/18/2004	1.2446	6/18/2004	0.6885
6/21/2004	1.2459	6/21/2004	0.6903
6/22/2004	1.2495	6/22/2004	0.6872
6/23/2004	1.2531	6/23/2004	0.6875
6/24/2004	1.2444	6/24/2004	0.6997
6/25/2004	1.2465	6/25/2004	0.7004
6/28/2004	1.2488	6/28/2004	0.6993
6/29/2004	1.2657	6/29/2004	0.69
6/30/2004	1.2483	6/30/2004	0.6988
7/1/2004	1.2488	7/1/2004	0.7046
7/2/2004	1.2331	7/2/2004	0.713
7/6/2004	1.2368	7/6/2004	0.7128
7/7/2004	1.2266	7/7/2004	0.7229
7/8/2004	1.2255	7/8/2004	0.7196
7/9/2004	1.2224	7/9/2004	0.7218
7/12/2004	1.2244	7/12/2004	0.727
7/13/2004	1.2359	7/13/2004	0.7247
7/14/2004	1.2292	7/14/2004	0.7234
7/15/2004	1.2365	7/15/2004	0.7225
7/16/2004	1.2246	7/16/2004	0.7319
7/19/2004	1.2278	7/19/2004	0.7318
7/20/2004	1.2441	7/20/2004	0.7273
7/21/2004	1.2495	7/21/2004	0.715
7/22/2004	1.2484	7/22/2004	0.7145
7/23/2004	1.2673	7/23/2004	0.7091
7/26/2004	1.2645	7/26/2004	0.7089
7/27/2004	1.2755	7/27/2004	0.6993

7/28/2004	1.275	7/28/2004	0.6999
7/29/2004	1.28	7/29/2004	0.6993
7/30/2004	1.2815	7/30/2004	0.7024
8/2/2004	1.279	8/2/2004	0.703
8/3/2004	1.2778	8/3/2004	0.707
8/4/2004	1.2761	8/4/2004	0.7039
8/5/2004	1.275	8/5/2004	0.703
8/6/2004	1.2503	8/6/2004	0.7135
8/9/2004	1.2538	8/9/2004	0.7151
8/10/2004	1.2617	8/10/2004	0.7128
8/11/2004	1.2612	8/11/2004	0.7146
8/12/2004	1.2558	8/12/2004	0.7144
8/13/2004	1.2382	8/13/2004	0.7165
8/16/2004	1.2401	8/16/2004	0.7177
8/17/2004	1.2432	8/17/2004	0.7153
8/18/2004	1.2442	8/18/2004	0.7155
8/19/2004	1.2429	8/19/2004	0.7244
8/20/2004	1.25	8/20/2004	0.7238
8/23/2004	1.2695	8/23/2004	0.7131
8/24/2004	1.2724	8/24/2004	0.7046
8/25/2004	1.2733	8/25/2004	0.7055
8/26/2004	1.2724	8/26/2004	0.7034
8/27/2004	1.2823	8/27/2004	0.7026
8/30/2004	1.2797	8/30/2004	0.6995
8/31/2004	1.2663	8/31/2004	0.7041
9/1/2004	1.26	9/1/2004	0.703
9/2/2004	1.2611	9/2/2004	0.6971
9/3/2004	1.2702	9/3/2004	0.6911
9/7/2004	1.2668	9/7/2004	0.6943
9/8/2004	1.2604	9/8/2004	0.6964
9/9/2004	1.2616	9/9/2004	0.6879
9/10/2004	1.2579	9/10/2004	0.695
9/13/2004	1.2583	9/13/2004	0.6959
9/14/2004	1.2583	9/14/2004	0.7018
9/15/2004	1.2695	9/15/2004	0.6951
9/16/2004	1.2685	9/16/2004	0.6986
9/17/2004	1.2674	9/17/2004	0.6977
9/20/2004	1.271	9/20/2004	0.7009
9/21/2004	1.2533	9/21/2004	0.7033
9/22/2004	1.2592	9/22/2004	0.7065
9/23/2004	1.2599	9/23/2004	0.7132
9/24/2004	1.2609	9/24/2004	0.7142
9/27/2004	1.2611	9/27/2004	0.7135
9/28/2004	1.2589	9/28/2004	0.7176

9/29/2004	1.2588	9/29/2004	0.7168
9/30/2004	1.2459	9/30/2004	0.7273
10/1/2004	1.2491	10/1/2004	0.7259
10/4/2004	1.2647	10/4/2004	0.7214
10/5/2004	1.2618	10/5/2004	0.7241
10/6/2004	1.2643	10/6/2004	0.7229
10/7/2004	1.2642	10/7/2004	0.7277
10/8/2004	1.2507	10/8/2004	0.7346
10/11/2004	1.2507	10/11/2004	0.7326
10/12/2004	1.2552	10/12/2004	0.7303
10/13/2004	1.2512	10/13/2004	0.7261
10/14/2004	1.2446	10/14/2004	0.728
10/15/2004	1.2335	10/15/2004	0.7308
10/18/2004	1.2312	10/18/2004	0.7251
10/19/2004	1.2291	10/19/2004	0.7264
10/20/2004	1.2207	10/20/2004	0.7344
10/21/2004	1.2175	10/21/2004	0.7371
10/22/2004	1.2106	10/22/2004	0.7399
10/25/2004	1.1964	10/25/2004	0.7465
10/26/2004	1.2008	10/26/2004	0.7465
10/27/2004	1.2063	10/27/2004	0.7445
10/28/2004	1.1999	10/28/2004	0.7461
10/29/2004	1.1938	10/29/2004	0.7483
11/1/2004	1.2017	11/1/2004	0.7459
11/2/2004	1.2025	11/2/2004	0.748
11/3/2004	1.1934	11/3/2004	0.7562
11/4/2004	1.1874	11/4/2004	0.7574
11/5/2004	1.1773	11/5/2004	0.7623
11/8/2004	1.1807	11/8/2004	0.7574
11/9/2004	1.183	11/9/2004	0.7602
11/10/2004	1.1815	11/10/2004	0.7591
11/11/2004	1.1774	11/11/2004	0.7651
11/12/2004	1.1716	11/12/2004	0.7689
11/15/2004	1.1788	11/15/2004	0.7725
11/16/2004	1.1758	11/16/2004	0.7723
11/17/2004	1.1626	11/17/2004	0.7821
11/18/2004	1.1706	11/18/2004	0.7775
11/19/2004	1.1611	11/19/2004	0.7836
11/22/2004	1.1623	11/22/2004	0.7821
11/23/2004	1.1579	11/23/2004	0.7856
11/24/2004	1.1451	11/24/2004	0.7866
11/26/2004	1.1386	11/26/2004	0.7905
11/29/2004	1.1416	11/29/2004	0.7833
11/30/2004	1.1405	11/30/2004	0.7725

12/1/2004	1.14	12/1/2004	0.7766
12/2/2004	1.1513	12/2/2004	0.7739
12/3/2004	1.1306	12/3/2004	0.7816
12/6/2004	1.1407	12/6/2004	0.7732
12/7/2004	1.1411	12/7/2004	0.7736
12/8/2004	1.1485	12/8/2004	0.7575
12/9/2004	1.1502	12/9/2004	0.7541
12/10/2004	1.1604	12/10/2004	0.751
12/13/2004	1.1536	12/13/2004	0.7584
12/14/2004	1.1541	12/14/2004	0.7568
12/15/2004	1.1422	12/15/2004	0.7635
12/16/2004	1.1588	12/16/2004	0.7562
12/17/2004	1.1568	12/17/2004	0.762
12/20/2004	1.1493	12/20/2004	0.7627
12/21/2004	1.1537	12/21/2004	0.7646
12/22/2004	1.1527	12/22/2004	0.7632
12/23/2004	1.143	12/23/2004	0.767
12/27/2004	1.1351	12/27/2004	0.777
12/28/2004	1.1339	12/28/2004	0.7783
12/29/2004	1.1333	12/29/2004	0.7736
12/30/2004	1.1319	12/30/2004	0.7796
12/31/2004	1.1393	12/31/2004	0.78
1/3/2005	1.1477	1/3/2005	0.7778
1/4/2005	1.1672	1/4/2005	0.765
1/5/2005	1.1682	1/5/2005	0.7643
1/6/2005	1.1748	1/6/2005	0.7605
1/7/2005	1.1844	1/7/2005	0.7574
1/10/2005	1.1836	1/10/2005	0.7573
1/11/2005	1.1834	1/11/2005	0.7615
1/12/2005	1.1682	1/12/2005	0.7668
1/13/2005	1.1714	1/13/2005	0.765
1/14/2005	1.1796	1/14/2005	0.7588
1/18/2005	1.1854	1/18/2005	0.7546
1/19/2005	1.1858	1/19/2005	0.7603
1/20/2005	1.1902	1/20/2005	0.7583
1/21/2005	1.1849	1/21/2005	0.7691
1/24/2005	1.1828	1/24/2005	0.77
1/25/2005	1.1929	1/25/2005	0.7649
1/26/2005	1.1836	1/26/2005	0.7747
1/27/2005	1.1839	1/27/2005	0.7771
1/28/2005	1.1862	1/28/2005	0.7748
1/31/2005	1.1886	1/31/2005	0.7753
2/1/2005	1.1908	2/1/2005	0.7737
2/2/2005	1.1927	2/2/2005	0.7779

2/3/2005	1.2018	2/3/2005	0.7707
2/4/2005	1.2111	2/4/2005	0.7701
2/7/2005	1.2245	2/7/2005	0.7671
2/8/2005	1.2215	2/8/2005	0.7662
2/9/2005	1.2165	2/9/2005	0.7704
2/10/2005	1.2082	2/10/2005	0.7829
2/11/2005	1.2107	2/11/2005	0.7857
2/14/2005	1.1977	2/14/2005	0.7878
2/15/2005	1.1896	2/15/2005	0.7875
2/16/2005	1.1871	2/16/2005	0.7844
2/17/2005	1.1838	2/17/2005	0.7877
2/18/2005	1.1828	2/18/2005	0.788
2/22/2005	1.1577	2/22/2005	0.7943
2/23/2005	1.1634	2/23/2005	0.7861
2/24/2005	1.169	2/24/2005	0.7862
2/25/2005	1.1617	2/25/2005	0.7863
2/28/2005	1.1626	2/28/2005	0.7917
3/1/2005	1.1647	3/1/2005	0.7868
3/2/2005	1.1732	3/2/2005	0.7828
3/3/2005	1.1809	3/3/2005	0.7826
3/4/2005	1.1693	3/4/2005	0.7904
3/7/2005	1.1747	3/7/2005	0.7922
3/8/2005	1.1614	3/8/2005	0.7982
3/9/2005	1.1586	3/9/2005	0.7929
3/10/2005	1.1541	3/10/2005	0.7907
3/11/2005	1.1501	3/11/2005	0.7931
3/14/2005	1.1592	3/14/2005	0.7871
3/15/2005	1.1655	3/15/2005	0.7902
3/16/2005	1.1524	3/16/2005	0.7933
3/17/2005	1.1565	3/17/2005	0.7932
3/18/2005	1.1636	3/18/2005	0.7948
3/21/2005	1.1784	3/21/2005	0.7852
3/22/2005	1.1876	3/22/2005	0.7827
3/23/2005	1.1958	3/23/2005	0.7724
3/24/2005	1.2013	3/24/2005	0.7724
3/28/2005	1.2034	3/28/2005	0.7686
3/29/2005	1.2015	3/29/2005	0.7701
3/30/2005	1.2	3/30/2005	0.7702
3/31/2005	1.1962	3/31/2005	0.7725
4/1/2005	1.2028	4/1/2005	0.7709
4/4/2005	1.2095	4/4/2005	0.7676
4/5/2005	1.2048	4/5/2005	0.7688
4/6/2005	1.2053	4/6/2005	0.7646
4/7/2005	1.2066	4/7/2005	0.7658

4/8/2005	1.1971	4/8/2005	0.7715
4/11/2005	1.1935	4/11/2005	0.7751
4/12/2005	1.1985	4/12/2005	0.775
4/13/2005	1.1996	4/13/2005	0.7775
4/14/2005	1.2138	4/14/2005	0.7701
4/15/2005	1.1996	4/15/2005	0.7679
4/18/2005	1.1876	4/18/2005	0.7679
4/19/2005	1.1805	4/19/2005	0.7715
4/20/2005	1.1779	4/20/2005	0.7752
4/21/2005	1.1827	4/21/2005	0.7756
4/22/2005	1.1809	4/22/2005	0.7809
4/25/2005	1.187	4/25/2005	0.7804
4/26/2005	1.1867	4/26/2005	0.7777
4/27/2005	1.1922	4/27/2005	0.7759
4/28/2005	1.1932	4/28/2005	0.7785
4/29/2005	1.1948	4/29/2005	0.7809
5/2/2005	1.1974	5/2/2005	0.7797
5/3/2005	1.1982	5/3/2005	0.7738
5/4/2005	1.1918	5/4/2005	0.7806
5/5/2005	1.1928	5/5/2005	0.7807
5/6/2005	1.2066	5/6/2005	0.775
5/9/2005	1.2053	5/9/2005	0.7723
5/10/2005	1.2005	5/10/2005	0.7762
5/11/2005	1.2049	5/11/2005	0.7743
5/12/2005	1.216	5/12/2005	0.7655
5/13/2005	1.2233	5/13/2005	0.7613
5/16/2005	1.2212	5/16/2005	0.7559
5/17/2005	1.2252	5/17/2005	0.7551
5/18/2005	1.2174	5/18/2005	0.7605
5/19/2005	1.2215	5/19/2005	0.7578
5/20/2005	1.2335	5/20/2005	0.7553
5/23/2005	1.2307	5/23/2005	0.7591
5/24/2005	1.2283	5/24/2005	0.763
5/25/2005	1.2266	5/25/2005	0.7625
5/26/2005	1.236	5/26/2005	0.7581
5/27/2005	1.2301	5/27/2005	0.7628
5/31/2005	1.248	5/31/2005	0.7555
6/1/2005	1.2574	6/1/2005	0.7492
6/2/2005	1.2518	6/2/2005	0.7542
6/3/2005	1.2524	6/3/2005	0.7562
6/6/2005	1.2492	6/6/2005	0.7651
6/7/2005	1.2451	6/7/2005	0.7686
6/8/2005	1.2545	6/8/2005	0.7645
6/9/2005	1.254	6/9/2005	0.7677

6/10/2005	1.2689	6/10/2005	0.7609
6/13/2005	1.2702	6/13/2005	0.7613
6/14/2005	1.277	6/14/2005	0.7629
6/15/2005	1.2707	6/15/2005	0.7694
6/16/2005	1.2716	6/16/2005	0.7728
6/17/2005	1.2573	6/17/2005	0.7774
6/20/2005	1.2707	6/20/2005	0.7755
6/21/2005	1.2655	6/21/2005	0.7806
6/22/2005	1.2716	6/22/2005	0.7785
6/23/2005	1.2792	6/23/2005	0.771
6/24/2005	1.2741	6/24/2005	0.7692
6/27/2005	1.2681	6/27/2005	0.7689
6/28/2005	1.2815	6/28/2005	0.7622
6/29/2005	1.2822	6/29/2005	0.7617
6/30/2005	1.2813	6/30/2005	0.7621
7/1/2005	1.2964	7/1/2005	0.7516
7/5/2005	1.304	7/5/2005	0.7409
7/6/2005	1.3019	7/6/2005	0.7393
7/7/2005	1.2978	7/7/2005	0.7394
7/8/2005	1.2992	7/8/2005	0.7417
7/11/2005	1.287	7/11/2005	0.7471
7/12/2005	1.2705	7/12/2005	0.7569
7/13/2005	1.2892	7/13/2005	0.7497
7/14/2005	1.2897	7/14/2005	0.7515
7/15/2005	1.2956	7/15/2005	0.7492
7/18/2005	1.2945	7/18/2005	0.7534
7/19/2005	1.2997	7/19/2005	0.7504
7/20/2005	1.2864	7/20/2005	0.7553
7/21/2005	1.2848	7/21/2005	0.7641
7/22/2005	1.2964	7/22/2005	0.7631
7/25/2005	1.2958	7/25/2005	0.7625
7/26/2005	1.2993	7/26/2005	0.7576
7/27/2005	1.2945	7/27/2005	0.7557
7/28/2005	1.2854	7/28/2005	0.7595
7/29/2005	1.2892	7/29/2005	0.7563
8/1/2005	1.2793	8/1/2005	0.7614
8/2/2005	1.277	8/2/2005	0.7647
8/3/2005	1.2611	8/3/2005	0.7712
8/4/2005	1.2578	8/4/2005	0.7722
8/5/2005	1.2617	8/5/2005	0.768
8/8/2005	1.2609	8/8/2005	0.764
8/9/2005	1.2595	8/9/2005	0.7614
8/10/2005	1.2567	8/10/2005	0.7653
8/11/2005	1.2454	8/11/2005	0.7743

8/12/2005	1.2474	8/12/2005	0.7716
8/15/2005	1.2547	8/15/2005	0.7689
8/16/2005	1.2539	8/16/2005	0.7693
8/17/2005	1.2617	8/17/2005	0.7603
8/18/2005	1.2712	8/18/2005	0.753
8/19/2005	1.2756	8/19/2005	0.7511
8/22/2005	1.27	8/22/2005	0.7548
8/23/2005	1.2697	8/23/2005	0.7555
8/24/2005	1.2642	8/24/2005	0.7553
8/25/2005	1.2562	8/25/2005	0.7594
8/26/2005	1.2588	8/26/2005	0.7557
8/29/2005	1.2665	8/29/2005	0.752
8/30/2005	1.2693	8/30/2005	0.7488
8/31/2005	1.2526	8/31/2005	0.755
9/1/2005	1.2348	9/1/2005	0.7619
9/2/2005	1.2299	9/2/2005	0.7647
9/6/2005	1.2379	9/6/2005	0.7676
9/7/2005	1.2429	9/7/2005	0.7655
9/8/2005	1.2444	9/8/2005	0.7726
9/9/2005	1.2432	9/9/2005	0.7748
9/12/2005	1.2578	9/12/2005	0.7684
9/13/2005	1.2612	9/13/2005	0.7681
9/14/2005	1.2571	9/14/2005	0.7712
9/15/2005	1.2674	9/15/2005	0.7665
9/16/2005	1.2695	9/16/2005	0.7675
9/19/2005	1.2784	9/19/2005	0.7667
9/20/2005	1.2818	9/20/2005	0.7662
9/21/2005	1.2701	9/21/2005	0.7712
9/22/2005	1.2786	9/22/2005	0.7625
9/23/2005	1.292	9/23/2005	0.7568
9/26/2005	1.2892	9/26/2005	0.7565
9/27/2005	1.2955	9/27/2005	0.7555
9/28/2005	1.2917	9/28/2005	0.7587
9/29/2005	1.2939	9/29/2005	0.7598
9/30/2005	1.2935	9/30/2005	0.7619
10/3/2005	1.3014	10/3/2005	0.763
10/4/2005	1.3015	10/4/2005	0.763
10/5/2005	1.2928	10/5/2005	0.7561
10/6/2005	1.2706	10/6/2005	0.7582
10/7/2005	1.2775	10/7/2005	0.7566
10/10/2005	1.2833	10/10/2005	0.7588
10/11/2005	1.2893	10/11/2005	0.7522
10/12/2005	1.2872	10/12/2005	0.7546
10/13/2005	1.2888	10/13/2005	0.7504

10/14/2005	1.2846	10/14/2005	0.7522
10/17/2005	1.2921	10/17/2005	0.7497
10/18/2005	1.2982	10/18/2005	0.7476
10/19/2005	1.2945	10/19/2005	0.75
10/20/2005	1.2874	10/20/2005	0.7526
10/21/2005	1.292	10/21/2005	0.7486
10/24/2005	1.2868	10/24/2005	0.7513
10/25/2005	1.2764	10/25/2005	0.7564
10/26/2005	1.2828	10/26/2005	0.7547
10/27/2005	1.2732	10/27/2005	0.7566
10/28/2005	1.2802	10/28/2005	0.749
10/31/2005	1.2884	10/31/2005	0.7479
11/1/2005	1.288	11/1/2005	0.7441
11/2/2005	1.2777	11/2/2005	0.7426
11/3/2005	1.2918	11/3/2005	0.7391
11/4/2005	1.3071	11/4/2005	0.7331
11/7/2005	1.3058	11/7/2005	0.7327
11/8/2005	1.3107	11/8/2005	0.7346
11/9/2005	1.3107	11/9/2005	0.7365
11/10/2005	1.3152	11/10/2005	0.7299
11/11/2005	1.3109	11/11/2005	0.732
11/14/2005	1.3179	11/14/2005	0.727
11/15/2005	1.3163	11/15/2005	0.7331
11/16/2005	1.3253	11/16/2005	0.7304
11/17/2005	1.3171	11/17/2005	0.7335
11/18/2005	1.3139	11/18/2005	0.7327
11/21/2005	1.3196	11/21/2005	0.7362
11/22/2005	1.3107	11/22/2005	0.7373
11/23/2005	1.3109	11/23/2005	0.7376
11/25/2005	1.3185	11/25/2005	0.7354
11/28/2005	1.3048	11/28/2005	0.7417
11/29/2005	1.3137	11/29/2005	0.7378
11/30/2005	1.3145	11/30/2005	0.7377
12/1/2005	1.3175	12/1/2005	0.7416
12/2/2005	1.3167	12/2/2005	0.7477
12/5/2005	1.3068	12/5/2005	0.7513
12/6/2005	1.3069	12/6/2005	0.753
12/7/2005	1.3132	12/7/2005	0.7477
12/8/2005	1.2999	12/8/2005	0.7496
12/9/2005	1.3026	12/9/2005	0.7502
12/12/2005	1.2899	12/12/2005	0.7553
12/13/2005	1.2928	12/13/2005	0.7544
12/14/2005	1.2817	12/14/2005	0.7546
12/15/2005	1.2888	12/15/2005	0.7482

12/16/2005	1.2898	12/16/2005	0.7434
12/19/2005	1.292	12/19/2005	0.7398
12/20/2005	1.3088	12/20/2005	0.7335
12/21/2005	1.3128	12/21/2005	0.733
12/22/2005	1.312	12/22/2005	0.7315
12/23/2005	1.3117	12/23/2005	0.7287
12/27/2005	1.3175	12/27/2005	0.7238
12/28/2005	1.3167	12/28/2005	0.729
12/29/2005	1.3143	12/29/2005	0.7315
12/30/2005	1.3129	12/30/2005	0.7327
1/3/2006	1.2901	1/3/2006	0.7399
1/4/2006	1.276	1/4/2006	0.7467
1/5/2006	1.2758	1/5/2006	0.7473
1/6/2006	1.2695	1/6/2006	0.7543
1/9/2006	1.2758	1/9/2006	0.7536
1/10/2006	1.28	1/10/2006	0.7487
1/11/2006	1.2755	1/11/2006	0.7545
1/12/2006	1.2851	1/12/2006	0.7501
1/13/2006	1.2769	1/13/2006	0.7548
1/17/2006	1.2801	1/17/2006	0.7518
1/18/2006	1.2791	1/18/2006	0.7477
1/19/2006	1.2832	1/19/2006	0.7468
1/20/2006	1.2758	1/20/2006	0.7477
1/23/2006	1.2562	1/23/2006	0.7532
1/24/2006	1.2604	1/24/2006	0.7512
1/25/2006	1.2639	1/25/2006	0.7529
1/26/2006	1.2696	1/26/2006	0.7509
1/27/2006	1.2837	1/27/2006	0.7506
1/30/2006	1.2867	1/30/2006	0.7481
1/31/2006	1.2779	1/31/2006	0.7581
2/1/2006	1.29	2/1/2006	0.7526
2/2/2006	1.2851	2/2/2006	0.753
2/3/2006	1.2946	2/3/2006	0.7486
2/6/2006	1.3008	2/6/2006	0.7417
2/7/2006	1.2972	2/7/2006	0.7401
2/8/2006	1.2995	2/8/2006	0.7386
2/9/2006	1.2991	2/9/2006	0.7399
2/10/2006	1.3068	2/10/2006	0.7373
2/13/2006	1.3076	2/13/2006	0.7365
2/14/2006	1.3075	2/14/2006	0.7419
2/15/2006	1.3105	2/15/2006	0.7382
2/16/2006	1.3093	2/16/2006	0.7392
2/17/2006	1.3103	2/17/2006	0.7389
2/21/2006	1.3083	2/21/2006	0.7387

2/22/2006	1.3105	2/22/2006	0.7361
2/23/2006	1.3084	2/23/2006	0.7385
2/24/2006	1.3171	2/24/2006	0.7394
2/27/2006	1.3225	2/27/2006	0.7356
2/28/2006	1.3123	2/28/2006	0.742
3/1/2006	1.313	3/1/2006	0.744
3/2/2006	1.2979	3/2/2006	0.7481
3/3/2006	1.2972	3/3/2006	0.7453
3/6/2006	1.2985	3/6/2006	0.7402
3/7/2006	1.3134	3/7/2006	0.7326
3/8/2006	1.3084	3/8/2006	0.734
3/9/2006	1.3132	3/9/2006	0.7341
3/10/2006	1.3168	3/10/2006	0.7313
3/13/2006	1.3118	3/13/2006	0.7351
3/14/2006	1.3027	3/14/2006	0.7371
3/15/2006	1.2953	3/15/2006	0.7386
3/16/2006	1.289	3/16/2006	0.7381
3/17/2006	1.2899	3/17/2006	0.7273
3/20/2006	1.2909	3/20/2006	0.7199
3/21/2006	1.3014	3/21/2006	0.7163
3/22/2006	1.3054	3/22/2006	0.719
3/23/2006	1.3169	3/23/2006	0.7142
3/24/2006	1.3106	3/24/2006	0.7091
3/27/2006	1.3085	3/27/2006	0.7049
3/28/2006	1.3093	3/28/2006	0.7045
3/29/2006	1.3098	3/29/2006	0.7069
3/30/2006	1.2962	3/30/2006	0.7151
3/31/2006	1.3042	3/31/2006	0.7161
4/3/2006	1.3047	4/3/2006	0.7157
4/4/2006	1.2904	4/4/2006	0.7201
4/5/2006	1.2831	4/5/2006	0.7277
4/6/2006	1.2895	4/6/2006	0.7311
4/7/2006	1.3013	4/7/2006	0.7261
4/10/2006	1.3024	4/10/2006	0.7296
4/11/2006	1.2975	4/11/2006	0.7336
4/12/2006	1.299	4/12/2006	0.7321
4/13/2006	1.2975	4/13/2006	0.7277
4/17/2006	1.2792	4/17/2006	0.7374
4/18/2006	1.269	4/18/2006	0.7419
4/19/2006	1.2668	4/19/2006	0.7465
4/20/2006	1.278	4/20/2006	0.7381
4/21/2006	1.2754	4/21/2006	0.7441
4/24/2006	1.2681	4/24/2006	0.7435
4/25/2006	1.2673	4/25/2006	0.7458

4/26/2006	1.2704	4/26/2006	0.7528
4/27/2006	1.2595	4/27/2006	0.7561
4/28/2006	1.2386	4/28/2006	0.7576
5/1/2006	1.2409	5/1/2006	0.7602
5/2/2006	1.2373	5/2/2006	0.7612
5/3/2006	1.2359	5/3/2006	0.7707
5/4/2006	1.2291	5/4/2006	0.7715
5/5/2006	1.2264	5/5/2006	0.7726
5/8/2006	1.2278	5/8/2006	0.7682
5/9/2006	1.2204	5/9/2006	0.7736
5/10/2006	1.2187	5/10/2006	0.7742
5/11/2006	1.2135	5/11/2006	0.7756
5/12/2006	1.1975	5/12/2006	0.7722
5/15/2006	1.2119	5/15/2006	0.7607
5/16/2006	1.2071	5/16/2006	0.7673
5/17/2006	1.2139	5/17/2006	0.7581
5/18/2006	1.2058	5/18/2006	0.764
5/19/2006	1.2163	5/19/2006	0.7586
5/22/2006	1.2034	5/22/2006	0.7537
5/23/2006	1.2081	5/23/2006	0.7522
5/24/2006	1.2185	5/24/2006	0.7521
5/25/2006	1.2167	5/25/2006	0.7606
5/26/2006	1.2254	5/26/2006	0.7573
5/30/2006	1.2105	5/30/2006	0.7621
5/31/2006	1.2182	5/31/2006	0.7522
6/1/2006	1.2208	6/1/2006	0.7465
6/2/2006	1.2081	6/2/2006	0.7518
6/5/2006	1.2076	6/5/2006	0.7479
6/6/2006	1.216	6/6/2006	0.7403
6/7/2006	1.2217	6/7/2006	0.7406
6/8/2006	1.2318	6/8/2006	0.7412
6/9/2006	1.231	6/9/2006	0.7476
6/12/2006	1.2339	6/12/2006	0.746
6/13/2006	1.2395	6/13/2006	0.7375
6/14/2006	1.2313	6/14/2006	0.7365
6/15/2006	1.2305	6/15/2006	0.7426
6/16/2006	1.2313	6/16/2006	0.7379
6/19/2006	1.2398	6/19/2006	0.7364
6/20/2006	1.239	6/20/2006	0.7371
6/21/2006	1.2332	6/21/2006	0.7394
6/22/2006	1.2423	6/22/2006	0.7336
6/23/2006	1.2491	6/23/2006	0.7311
6/26/2006	1.2421	6/26/2006	0.7324
6/27/2006	1.2433	6/27/2006	0.7325

6/28/2006	1.2462	6/28/2006	0.7294
6/29/2006	1.2367	6/29/2006	0.7381
6/30/2006	1.2224	6/30/2006	0.7415
7/3/2006	1.2242	7/3/2006	0.7422
7/5/2006	1.2322	7/5/2006	0.7416
7/6/2006	1.2283	7/6/2006	0.7461
7/7/2006	1.2229	7/7/2006	0.7518
7/10/2006	1.2297	7/10/2006	0.7467
7/11/2006	1.2256	7/11/2006	0.7529
7/12/2006	1.2339	7/12/2006	0.7515
7/13/2006	1.2299	7/13/2006	0.754
7/14/2006	1.2341	7/14/2006	0.7532
7/17/2006	1.2479	7/17/2006	0.7472
7/18/2006	1.2524	7/18/2006	0.7465
7/19/2006	1.2485	7/19/2006	0.7499
7/20/2006	1.2439	7/20/2006	0.7506
7/21/2006	1.2364	7/21/2006	0.7521
7/24/2006	1.2453	7/24/2006	0.7544
7/25/2006	1.2532	7/25/2006	0.7529
7/26/2006	1.2406	7/26/2006	0.7613
7/27/2006	1.2381	7/27/2006	0.7628
7/28/2006	1.2325	7/28/2006	0.7673
7/31/2006	1.2314	7/31/2006	0.7662
8/1/2006	1.2257	8/1/2006	0.7654
8/2/2006	1.2306	8/2/2006	0.7638
8/3/2006	1.231	8/3/2006	0.7604
8/4/2006	1.2232	8/4/2006	0.7654
8/7/2006	1.2254	8/7/2006	0.7632
8/8/2006	1.2232	8/8/2006	0.7654
8/9/2006	1.226	8/9/2006	0.7647
8/10/2006	1.2336	8/10/2006	0.767
8/11/2006	1.2429	8/11/2006	0.766
8/14/2006	1.242	8/14/2006	0.7592
8/15/2006	1.2369	8/15/2006	0.765
8/16/2006	1.2296	8/16/2006	0.7675
8/17/2006	1.2328	8/17/2006	0.7615
8/18/2006	1.2331	8/18/2006	0.7582
8/21/2006	1.2242	8/21/2006	0.763
8/22/2006	1.2342	8/22/2006	0.7623
8/23/2006	1.2352	8/23/2006	0.763
8/24/2006	1.2385	8/24/2006	0.762
8/25/2006	1.2399	8/25/2006	0.757
8/28/2006	1.2363	8/28/2006	0.7591
8/29/2006	1.2287	8/29/2006	0.7639

8/30/2006	1.227	8/30/2006	0.763
8/31/2006	1.2314	8/31/2006	0.764
9/1/2006	1.2304	9/1/2006	0.767
9/5/2006	1.2337	9/5/2006	0.7712
9/6/2006	1.2351	9/6/2006	0.7663
9/7/2006	1.2426	9/7/2006	0.7582
9/8/2006	1.248	9/8/2006	0.7539
9/11/2006	1.245	9/11/2006	0.7512
9/12/2006	1.2513	9/12/2006	0.7507
9/13/2006	1.2498	9/13/2006	0.7528
9/14/2006	1.2524	9/14/2006	0.755
9/15/2006	1.2558	9/15/2006	0.7531
9/18/2006	1.2506	9/18/2006	0.7557
9/19/2006	1.2521	9/19/2006	0.7519
9/20/2006	1.2514	9/20/2006	0.7522
9/21/2006	1.2426	9/21/2006	0.7574
9/22/2006	1.237	9/22/2006	0.7503
9/25/2006	1.2388	9/25/2006	0.7535
9/26/2006	1.2441	9/26/2006	0.7521
9/27/2006	1.2443	9/27/2006	0.7508
9/28/2006	1.2474	9/28/2006	0.7485
9/29/2006	1.2507	9/29/2006	0.7455
10/2/2006	1.2433	10/2/2006	0.7491
10/3/2006	1.2456	10/3/2006	0.7432
10/4/2006	1.2485	10/4/2006	0.7459
10/5/2006	1.2522	10/5/2006	0.7464
10/6/2006	1.2594	10/6/2006	0.7428
10/9/2006	1.2622	10/9/2006	0.7444
10/10/2006	1.2715	10/10/2006	0.7443
10/11/2006	1.2724	10/11/2006	0.7421
10/12/2006	1.2688	10/12/2006	0.7512
10/13/2006	1.2729	10/13/2006	0.7512
10/16/2006	1.2703	10/16/2006	0.7538
10/17/2006	1.2691	10/17/2006	0.7538
10/18/2006	1.27	10/18/2006	0.7549
10/19/2006	1.2576	10/19/2006	0.7594
10/20/2006	1.2589	10/20/2006	0.7584
10/23/2006	1.2667	10/23/2006	0.757
10/24/2006	1.2671	10/24/2006	0.7584
10/25/2006	1.2644	10/25/2006	0.7613
10/26/2006	1.2545	10/26/2006	0.7644
10/27/2006	1.2493	10/27/2006	0.7682
10/30/2006	1.2495	10/30/2006	0.7695
10/31/2006	1.2441	10/31/2006	0.7738

11/1/2006	1.2451	11/1/2006	0.775
11/2/2006	1.2449	11/2/2006	0.7744
11/3/2006	1.2534	11/3/2006	0.7685
11/6/2006	1.255	11/6/2006	0.7716
11/7/2006	1.2486	11/7/2006	0.7738
11/8/2006	1.2513	11/8/2006	0.7706
11/9/2006	1.242	11/9/2006	0.768
11/10/2006	1.2414	11/10/2006	0.7673
11/13/2006	1.245	11/13/2006	0.7621
11/14/2006	1.2435	11/14/2006	0.7656
11/15/2006	1.2454	11/15/2006	0.7653
11/16/2006	1.2478	11/16/2006	0.7664
11/17/2006	1.2428	11/17/2006	0.7683
11/20/2006	1.2436	11/20/2006	0.7707
11/21/2006	1.2405	11/21/2006	0.7713
11/22/2006	1.2263	11/22/2006	0.7755
11/24/2006	1.2085	11/24/2006	0.7781
11/27/2006	1.2063	11/27/2006	0.7783
11/28/2006	1.2028	11/28/2006	0.7836
11/29/2006	1.2099	11/29/2006	0.7833
11/30/2006	1.1984	11/30/2006	0.7888
12/1/2006	1.1933	12/1/2006	0.7887
12/4/2006	1.1932	12/4/2006	0.7894
12/5/2006	1.1927	12/5/2006	0.7865
12/6/2006	1.1959	12/6/2006	0.7843
12/7/2006	1.1953	12/7/2006	0.789
12/8/2006	1.2047	12/8/2006	0.7856
12/11/2006	1.2018	12/11/2006	0.7848
12/12/2006	1.1992	12/12/2006	0.787
12/13/2006	1.2066	12/13/2006	0.7853
12/14/2006	1.2141	12/14/2006	0.7829
12/15/2006	1.2221	12/15/2006	0.7811
12/18/2006	1.2221	12/18/2006	0.7801
12/19/2006	1.2135	12/19/2006	0.784
12/20/2006	1.2181	12/20/2006	0.7858
12/21/2006	1.2164	12/21/2006	0.7845
12/22/2006	1.2203	12/22/2006	0.7832
12/26/2006	1.2227	12/26/2006	0.7813
12/27/2006	1.2254	12/27/2006	0.7843
12/28/2006	1.2215	12/28/2006	0.791
12/29/2006	1.2192	12/29/2006	0.7888
1/3/2007	1.2257	1/3/2007	0.7915
1/4/2007	1.2328	1/4/2007	0.7841
1/5/2007	1.2371	1/5/2007	0.7782

1/8/2007	1.2358	1/8/2007	0.7799
1/9/2007	1.2414	1/9/2007	0.7808
1/10/2007	1.2462	1/10/2007	0.7773
1/11/2007	1.2495	1/11/2007	0.781
1/12/2007	1.2472	1/12/2007	0.7837
1/16/2007	1.249	1/16/2007	0.7828
1/17/2007	1.2467	1/17/2007	0.7863
1/18/2007	1.2471	1/18/2007	0.7896
1/19/2007	1.2486	1/19/2007	0.7897
1/22/2007	1.2493	1/22/2007	0.7877
1/23/2007	1.2433	1/23/2007	0.7926
1/24/2007	1.248	1/24/2007	0.7815
1/25/2007	1.2485	1/25/2007	0.7732
1/26/2007	1.2522	1/26/2007	0.774
1/29/2007	1.2536	1/29/2007	0.7723
1/30/2007	1.2514	1/30/2007	0.7725
1/31/2007	1.2449	1/31/2007	0.7769
2/1/2007	1.243	2/1/2007	0.774
2/2/2007	1.2483	2/2/2007	0.7745
2/5/2007	1.2485	2/5/2007	0.7754
2/6/2007	1.2397	2/6/2007	0.7775
2/7/2007	1.2414	2/7/2007	0.7786
2/8/2007	1.2457	2/8/2007	0.7815
2/9/2007	1.2475	2/9/2007	0.7765
2/12/2007	1.2537	2/12/2007	0.7717
2/13/2007	1.2469	2/13/2007	0.7796
2/14/2007	1.2399	2/14/2007	0.7838
2/15/2007	1.2348	2/15/2007	0.7844
2/16/2007	1.2348	2/16/2007	0.7868
2/20/2007	1.2364	2/20/2007	0.7863
2/21/2007	1.2378	2/21/2007	0.7918
2/22/2007	1.2385	2/22/2007	0.7893
2/23/2007	1.2325	2/23/2007	0.7916
2/26/2007	1.2298	2/26/2007	0.7937
2/27/2007	1.2176	2/27/2007	0.7877
2/28/2007	1.2188	2/28/2007	0.7876
3/1/2007	1.2226	3/1/2007	0.7846
3/2/2007	1.214	3/2/2007	0.782
3/5/2007	1.2206	3/5/2007	0.7702
3/6/2007	1.2233	3/6/2007	0.775
3/7/2007	1.217	3/7/2007	0.777
3/8/2007	1.2277	3/8/2007	0.7774
3/9/2007	1.227	3/9/2007	0.7795
3/12/2007	1.2248	3/12/2007	0.786

3/13/2007	1.2182	3/13/2007	0.781
3/14/2007	1.2184	3/14/2007	0.7864
3/15/2007	1.2171	3/15/2007	0.7892
3/16/2007	1.2084	3/16/2007	0.7958
3/19/2007	1.2119	3/19/2007	0.7999
3/20/2007	1.2115	3/20/2007	0.8032
3/21/2007	1.2094	3/21/2007	0.8077
3/22/2007	1.2141	3/22/2007	0.8062
3/23/2007	1.2188	3/23/2007	0.8047
3/26/2007	1.2152	3/26/2007	0.8091
3/27/2007	1.2115	3/27/2007	0.8079
3/28/2007	1.2156	3/28/2007	0.8053
3/29/2007	1.2175	3/29/2007	0.8068
3/30/2007	1.2155	3/30/2007	0.8084
4/2/2007	1.2151	4/2/2007	0.8168
4/3/2007	1.2222	4/3/2007	0.813
4/4/2007	1.2194	4/4/2007	0.8184
4/5/2007	1.2158	4/5/2007	0.819
4/9/2007	1.2262	4/9/2007	0.8165
4/10/2007	1.2172	4/10/2007	0.8261
4/11/2007	1.2206	4/11/2007	0.8248
4/12/2007	1.2165	4/12/2007	0.8286
4/13/2007	1.2148	4/13/2007	0.8332
4/16/2007	1.2149	4/16/2007	0.8324
4/17/2007	1.2083	4/17/2007	0.8361
4/18/2007	1.2035	4/18/2007	0.8382
4/19/2007	1.205	4/19/2007	0.8351
4/20/2007	1.2083	4/20/2007	0.8374
4/23/2007	1.2092	4/23/2007	0.832
4/24/2007	1.2009	4/24/2007	0.8274
4/25/2007	1.2034	4/25/2007	0.8355
4/26/2007	1.209	4/26/2007	0.826
4/27/2007	1.2055	4/27/2007	0.8296
4/30/2007	1.2076	4/30/2007	0.83
5/1/2007	1.214	5/1/2007	0.8274
5/2/2007	1.2141	5/2/2007	0.8245
5/3/2007	1.2157	5/3/2007	0.8231
5/4/2007	1.2114	5/4/2007	0.8227
5/7/2007	1.2115	5/7/2007	0.8246
5/8/2007	1.2181	5/8/2007	0.8285
5/9/2007	1.2184	5/9/2007	0.8277
5/10/2007	1.2194	5/10/2007	0.8252
5/11/2007	1.2189	5/11/2007	0.8326
5/14/2007	1.2192	5/14/2007	0.832

5/15/2007	1.2151	5/15/2007	0.8334
5/16/2007	1.2227	5/16/2007	0.8241
5/17/2007	1.227	5/17/2007	0.8235
5/18/2007	1.2273	5/18/2007	0.8225
5/21/2007	1.2308	5/21/2007	0.8211
5/22/2007	1.2293	5/22/2007	0.8191
5/23/2007	1.2272	5/23/2007	0.823
5/24/2007	1.2281	5/24/2007	0.8181
5/25/2007	1.228	5/25/2007	0.8185
5/29/2007	1.2253	5/29/2007	0.8182
5/30/2007	1.2256	5/30/2007	0.8233
5/31/2007	1.2253	5/31/2007	0.8276
6/1/2007	1.2298	6/1/2007	0.8325
6/4/2007	1.2236	6/4/2007	0.8341
6/5/2007	1.2177	6/5/2007	0.8371
6/6/2007	1.2163	6/6/2007	0.8415
6/7/2007	1.2239	6/7/2007	0.8392
6/8/2007	1.2349	6/8/2007	0.8451
6/11/2007	1.2382	6/11/2007	0.8432
6/12/2007	1.2418	6/12/2007	0.8394
6/13/2007	1.2435	6/13/2007	0.8396
6/14/2007	1.246	6/14/2007	0.8355
6/15/2007	1.2411	6/15/2007	0.8423
6/18/2007	1.2419	6/18/2007	0.843
6/19/2007	1.2407	6/19/2007	0.8463
6/20/2007	1.2373	6/20/2007	0.8436
6/21/2007	1.2417	6/21/2007	0.8468
6/22/2007	1.2292	6/22/2007	0.8476
6/25/2007	1.2287	6/25/2007	0.847
6/26/2007	1.2281	6/26/2007	0.8455
6/27/2007	1.2287	6/27/2007	0.8384
6/28/2007	1.2313	6/28/2007	0.8467
6/29/2007	1.2214	6/29/2007	0.8484
7/2/2007	1.2106	7/2/2007	0.8586
7/3/2007	1.2152	7/3/2007	0.8542
7/5/2007	1.2177	7/5/2007	0.8555
7/6/2007	1.2178	7/6/2007	0.858
7/9/2007	1.2159	7/9/2007	0.8599
7/10/2007	1.2023	7/10/2007	0.8612
7/11/2007	1.2056	7/11/2007	0.8627
7/12/2007	1.2025	7/12/2007	0.8667
7/13/2007	1.2025	7/13/2007	0.8711
7/16/2007	1.2033	7/16/2007	0.8715
7/17/2007	1.2014	7/17/2007	0.873

7/18/2007	1.2009	7/18/2007	0.8776
7/19/2007	1.2034	7/19/2007	0.88
7/20/2007	1.2004	7/20/2007	0.8796
7/23/2007	1.2051	7/23/2007	0.8837
7/24/2007	1.202	7/24/2007	0.881
7/25/2007	1.2131	7/25/2007	0.8842
7/26/2007	1.2036	7/26/2007	0.868
7/27/2007	1.2084	7/27/2007	0.851
7/30/2007	1.2028	7/30/2007	0.8566
7/31/2007	1.201	7/31/2007	0.8506
8/1/2007	1.204	8/1/2007	0.8557
8/2/2007	1.204	8/2/2007	0.8577
8/3/2007	1.1906	8/3/2007	0.854
8/6/2007	1.1922	8/6/2007	0.8581
8/7/2007	1.1972	8/7/2007	0.855
8/8/2007	1.1964	8/8/2007	0.8621
8/9/2007	1.1962	8/9/2007	0.8494
8/10/2007	1.1986	8/10/2007	0.8439
8/13/2007	1.2052	8/13/2007	0.8417
8/14/2007	1.2105	8/14/2007	0.8341
8/15/2007	1.2195	8/15/2007	0.8188
8/16/2007	1.2161	8/16/2007	0.7954
8/17/2007	1.2081	8/17/2007	0.798
8/20/2007	1.2053	8/20/2007	0.8064
8/21/2007	1.2064	8/21/2007	0.8013
8/22/2007	1.2062	8/22/2007	0.8086
8/23/2007	1.2067	8/23/2007	0.8197
8/24/2007	1.2007	8/24/2007	0.8271
8/27/2007	1.203	8/27/2007	0.8278
8/28/2007	1.2007	8/28/2007	0.8138
8/29/2007	1.1995	8/29/2007	0.8234
8/30/2007	1.204	8/30/2007	0.8154
8/31/2007	1.2086	8/31/2007	0.8176
9/4/2007	1.2119	9/4/2007	0.8236
9/5/2007	1.2041	9/5/2007	0.8221
9/6/2007	1.2016	9/6/2007	0.829
9/7/2007	1.1882	9/7/2007	0.8261
9/10/2007	1.186	9/10/2007	0.8251
9/11/2007	1.1892	9/11/2007	0.8345
9/12/2007	1.1847	9/12/2007	0.8414
9/13/2007	1.1864	9/13/2007	0.8374
9/14/2007	1.1894	9/14/2007	0.8411
9/17/2007	1.1875	9/17/2007	0.8336
9/18/2007	1.1804	9/18/2007	0.8523

9/19/2007	1.1842	9/19/2007	0.8565
9/20/2007	1.1717	9/20/2007	0.8624
9/21/2007	1.1722	9/21/2007	0.8664
9/24/2007	1.1725	9/24/2007	0.8684
9/25/2007	1.1662	9/25/2007	0.8732
9/26/2007	1.1703	9/26/2007	0.8765
9/27/2007	1.1735	9/27/2007	0.8798
9/28/2007	1.1641	9/28/2007	0.8872
10/1/2007	1.1688	10/1/2007	0.8938
10/2/2007	1.1749	10/2/2007	0.8833
10/3/2007	1.1801	10/3/2007	0.8825
10/4/2007	1.1748	10/4/2007	0.8877
10/5/2007	1.1782	10/5/2007	0.8974
10/8/2007	1.1854	10/8/2007	0.893
10/9/2007	1.1836	10/9/2007	0.9005
10/10/2007	1.1827	10/10/2007	0.8974
10/11/2007	1.1816	10/11/2007	0.8999
10/12/2007	1.1845	10/12/2007	0.904
10/15/2007	1.18	10/15/2007	0.8995
10/16/2007	1.183	10/16/2007	0.8875
10/17/2007	1.1798	10/17/2007	0.8899
10/18/2007	1.1698	10/18/2007	0.8957
10/19/2007	1.1661	10/19/2007	0.8905
10/22/2007	1.1777	10/22/2007	0.8862
10/23/2007	1.1727	10/23/2007	0.8984
10/24/2007	1.1716	10/24/2007	0.9027
10/25/2007	1.1653	10/25/2007	0.9084
10/26/2007	1.1642	10/26/2007	0.9183
10/29/2007	1.1641	10/29/2007	0.9216
10/30/2007	1.1591	10/30/2007	0.9183
10/31/2007	1.158	10/31/2007	0.9329
11/1/2007	1.1578	11/1/2007	0.9125
11/2/2007	1.154	11/2/2007	0.9233
11/5/2007	1.1537	11/5/2007	0.9196
11/6/2007	1.1452	11/6/2007	0.9282
11/7/2007	1.133	11/7/2007	0.9278
11/8/2007	1.128	11/8/2007	0.927
11/9/2007	1.1227	11/9/2007	0.9112
11/12/2007	1.1286	11/12/2007	0.8786
11/13/2007	1.127	11/13/2007	0.8968
11/14/2007	1.1239	11/14/2007	0.8969
11/15/2007	1.1222	11/15/2007	0.8861
11/16/2007	1.1165	11/16/2007	0.8911
11/19/2007	1.1154	11/19/2007	0.8836

11/20/2007	1.1069	11/20/2007	0.8901
11/21/2007	1.1019	11/21/2007	0.868
11/23/2007	1.1022	11/23/2007	0.8775
11/26/2007	1.0962	11/26/2007	0.8693
11/27/2007	1.1054	11/27/2007	0.8764
11/28/2007	1.1115	11/28/2007	0.8899
11/29/2007	1.1181	11/29/2007	0.8822
11/30/2007	1.1315	11/30/2007	0.8839
12/3/2007	1.1264	12/3/2007	0.88
12/4/2007	1.116	12/4/2007	0.873
12/5/2007	1.1273	12/5/2007	0.8692
12/6/2007	1.1301	12/6/2007	0.8782
12/7/2007	1.128	12/7/2007	0.8771
12/10/2007	1.1275	12/10/2007	0.8853
12/11/2007	1.1306	12/11/2007	0.8724
12/12/2007	1.1345	12/12/2007	0.8822
12/13/2007	1.1409	12/13/2007	0.8758
12/14/2007	1.1531	12/14/2007	0.8604
12/17/2007	1.1491	12/17/2007	0.8565
12/18/2007	1.1519	12/18/2007	0.8601
12/19/2007	1.1553	12/19/2007	0.8586
12/20/2007	1.1583	12/20/2007	0.8582
12/21/2007	1.1559	12/21/2007	0.8671
12/24/2007	1.1564	12/24/2007	0.8708
12/26/2007	1.1509	12/26/2007	0.8737
12/27/2007	1.1395	12/27/2007	0.8771
12/28/2007	1.1273	12/28/2007	0.8745
12/31/2007	1.1335	12/31/2007	0.8757
1/2/2008	1.1183	1/2/2008	0.8834
1/3/2008	1.1109	1/3/2008	0.8802
1/4/2008	1.1081	1/4/2008	0.8713
1/7/2008	1.1169	1/7/2008	0.8713
1/8/2008	1.1123	1/8/2008	0.878
1/9/2008	1.1159	1/9/2008	0.8826
1/10/2008	1.1029	1/10/2008	0.8956
1/11/2008	1.1015	1/11/2008	0.8913
1/14/2008	1.0927	1/14/2008	0.8993
1/15/2008	1.0933	1/15/2008	0.882
1/16/2008	1.0997	1/16/2008	0.878
1/17/2008	1.1011	1/17/2008	0.8763
1/18/2008	1.0996	1/18/2008	0.8791
1/22/2008	1.0948	1/22/2008	0.8689
1/23/2008	1.0912	1/23/2008	0.8734
1/24/2008	1.087	1/24/2008	0.8812

1/25/2008	1.0965	1/25/2008	0.8801
1/28/2008	1.089	1/28/2008	0.8882
1/29/2008	1.0938	1/29/2008	0.8891
1/30/2008	1.082	1/30/2008	0.8968
1/31/2008	1.0812	1/31/2008	0.896
2/1/2008	1.0894	2/1/2008	0.9037
2/4/2008	1.0882	2/4/2008	0.9084
2/5/2008	1.0993	2/5/2008	0.8963
2/6/2008	1.0981	2/6/2008	0.8958
2/7/2008	1.1037	2/7/2008	0.8944
2/8/2008	1.102	2/8/2008	0.8954
2/11/2008	1.1019	2/11/2008	0.904
2/12/2008	1.1014	2/12/2008	0.9037
2/13/2008	1.1083	2/13/2008	0.8956
2/14/2008	1.0976	2/14/2008	0.9012
2/15/2008	1.0927	2/15/2008	0.9083
2/19/2008	1.094	2/19/2008	0.9183
2/20/2008	1.0996	2/20/2008	0.9191
2/21/2008	1.0898	2/21/2008	0.9189
2/22/2008	1.0848	2/22/2008	0.924
2/25/2008	1.0891	2/25/2008	0.9267
2/26/2008	1.0747	2/26/2008	0.9334
2/27/2008	1.0631	2/27/2008	0.9416
2/28/2008	1.0499	2/28/2008	0.9486
2/29/2008	1.0408	2/29/2008	0.9314
3/3/2008	1.042	3/3/2008	0.9395
3/4/2008	1.0377	3/4/2008	0.9275
3/5/2008	1.036	3/5/2008	0.9336
3/6/2008	1.0225	3/6/2008	0.9256
3/7/2008	1.025	3/7/2008	0.9271
3/10/2008	1.0197	3/10/2008	0.9177
3/11/2008	1.0334	3/11/2008	0.9297
3/12/2008	1.0145	3/12/2008	0.9316
3/13/2008	1.0082	3/13/2008	0.9454
3/14/2008	0.9975	3/14/2008	0.9377
3/17/2008	0.9844	3/17/2008	0.9207
3/18/2008	1.0029	3/18/2008	0.928
3/19/2008	0.9967	3/19/2008	0.9122
3/20/2008	1.0084	3/20/2008	0.8984
3/24/2008	1.0194	3/24/2008	0.9061
3/25/2008	1.0066	3/25/2008	0.9169
3/26/2008	0.9883	3/26/2008	0.9206
3/27/2008	0.9933	3/27/2008	0.9189
3/28/2008	0.9948	3/28/2008	0.9176

3/31/2008	0.9935	3/31/2008	0.913
4/1/2008	1.0122	4/1/2008	0.9069
4/2/2008	1.008	4/2/2008	0.9139
4/3/2008	1.01	4/3/2008	0.9153
4/4/2008	1.006	4/4/2008	0.9229
4/7/2008	1.0128	4/7/2008	0.9252
4/8/2008	1.0146	4/8/2008	0.9309
4/9/2008	1.0012	4/9/2008	0.9288
4/10/2008	1.007	4/10/2008	0.9314
4/11/2008	1.0007	4/11/2008	0.9275
4/14/2008	0.9983	4/14/2008	0.9265
4/15/2008	1.0063	4/15/2008	0.9266
4/16/2008	0.9997	4/16/2008	0.9392
4/17/2008	1.0069	4/17/2008	0.9365
4/18/2008	1.018	4/18/2008	0.9334
4/21/2008	1.0086	4/21/2008	0.9429
4/22/2008	1.0027	4/22/2008	0.9442
4/23/2008	1.0147	4/23/2008	0.9479
4/24/2008	1.0359	4/24/2008	0.9398
4/25/2008	1.0335	4/25/2008	0.9335
4/28/2008	1.033	4/28/2008	0.938
4/29/2008	1.0377	4/29/2008	0.933
4/30/2008	1.0352	4/30/2008	0.9426
5/1/2008	1.0476	5/1/2008	0.9329
5/2/2008	1.0575	5/2/2008	0.9359
5/5/2008	1.0537	5/5/2008	0.9464
5/6/2008	1.052	5/6/2008	0.9495
5/7/2008	1.0551	5/7/2008	0.941
5/8/2008	1.0504	5/8/2008	0.9437
5/9/2008	1.0407	5/9/2008	0.9424
5/12/2008	1.0438	5/12/2008	0.9473
5/13/2008	1.0535	5/13/2008	0.9397
5/14/2008	1.0543	5/14/2008	0.9337
5/15/2008	1.0564	5/15/2008	0.9397
5/16/2008	1.0474	5/16/2008	0.9552
5/19/2008	1.053	5/19/2008	0.9529
5/20/2008	1.0369	5/20/2008	0.9586
5/21/2008	1.0241	5/21/2008	0.9629
5/22/2008	1.0306	5/22/2008	0.9576
5/23/2008	1.0236	5/23/2008	0.9593
5/27/2008	1.0345	5/27/2008	0.9583
5/28/2008	1.037	5/28/2008	0.9626
5/29/2008	1.049	5/29/2008	0.9552
5/30/2008	1.042	5/30/2008	0.9557

6/2/2008	1.0369	6/2/2008	0.9553
6/3/2008	1.0421	6/3/2008	0.9511
6/4/2008	1.042	6/4/2008	0.9565
6/5/2008	1.0382	6/5/2008	0.9581
6/6/2008	1.0182	6/6/2008	0.9624
6/9/2008	1.0272	6/9/2008	0.9488
6/10/2008	1.0419	6/10/2008	0.9452
6/11/2008	1.031	6/11/2008	0.9469
6/12/2008	1.0406	6/12/2008	0.9355
6/13/2008	1.047	6/13/2008	0.9394
6/16/2008	1.0449	6/16/2008	0.9398
6/17/2008	1.0421	6/17/2008	0.9437
6/18/2008	1.0367	6/18/2008	0.9464
6/19/2008	1.0446	6/19/2008	0.9504
6/20/2008	1.0353	6/20/2008	0.9538
6/23/2008	1.0446	6/23/2008	0.9524
6/24/2008	1.0413	6/24/2008	0.9556
6/25/2008	1.0346	6/25/2008	0.9596
6/26/2008	1.0236	6/26/2008	0.9565
6/27/2008	1.0181	6/27/2008	0.9607
6/30/2008	1.0206	6/30/2008	0.9578
7/1/2008	1.0192	7/1/2008	0.955
7/2/2008	1.0136	7/2/2008	0.9614
7/3/2008	1.0265	7/3/2008	0.9601
7/7/2008	1.0262	7/7/2008	0.9557
7/8/2008	1.0336	7/8/2008	0.9534
7/9/2008	1.0284	7/9/2008	0.9558
7/10/2008	1.0276	7/10/2008	0.9616
7/11/2008	1.0156	7/11/2008	0.967
7/14/2008	1.0161	7/14/2008	0.9718
7/15/2008	1.0085	7/15/2008	0.9787
7/16/2008	1.0172	7/16/2008	0.9744
7/17/2008	1.0189	7/17/2008	0.9724
7/18/2008	1.0225	7/18/2008	0.9705
7/21/2008	1.0171	7/21/2008	0.977
7/22/2008	1.0308	7/22/2008	0.9711
7/23/2008	1.038	7/23/2008	0.9602
7/24/2008	1.0366	7/24/2008	0.9592
7/25/2008	1.036	7/25/2008	0.9561
7/28/2008	1.0339	7/28/2008	0.9573
7/29/2008	1.0461	7/29/2008	0.9523
7/30/2008	1.0481	7/30/2008	0.9441
7/31/2008	1.0471	7/31/2008	0.9417
8/1/2008	1.0495	8/1/2008	0.929

8/4/2008	1.0483	8/4/2008	0.9291
8/5/2008	1.0542	8/5/2008	0.9159
8/6/2008	1.0596	8/6/2008	0.909
8/7/2008	1.0612	8/7/2008	0.9062
8/8/2008	1.0822	8/8/2008	0.8885
8/11/2008	1.0866	8/11/2008	0.883
8/12/2008	1.0864	8/12/2008	0.8714
8/13/2008	1.084	8/13/2008	0.8741
8/14/2008	1.0934	8/14/2008	0.8705
8/15/2008	1.0957	8/15/2008	0.866
8/18/2008	1.0974	8/18/2008	0.8687
8/19/2008	1.0905	8/19/2008	0.8721
8/20/2008	1.0993	8/20/2008	0.8729
8/21/2008	1.0857	8/21/2008	0.8808
8/22/2008	1.0987	8/22/2008	0.8648
8/25/2008	1.0956	8/25/2008	0.863
8/26/2008	1.0993	8/26/2008	0.855
8/27/2008	1.0976	8/27/2008	0.8581
8/28/2008	1.0994	8/28/2008	0.8623
8/29/2008	1.1011	8/29/2008	0.858
9/2/2008	1.1065	9/2/2008	0.8371
9/3/2008	1.1064	9/3/2008	0.8349
9/4/2008	1.1144	9/4/2008	0.8152
9/5/2008	1.1187	9/5/2008	0.8163
9/8/2008	1.1318	9/8/2008	0.8155
9/9/2008	1.1266	9/9/2008	0.8006
9/10/2008	1.1389	9/10/2008	0.7953
9/11/2008	1.1365	9/11/2008	0.8088
9/12/2008	1.1303	9/12/2008	0.8235
9/15/2008	1.1126	9/15/2008	0.8063
9/16/2008	1.1223	9/16/2008	0.8
9/17/2008	1.1035	9/17/2008	0.7843
9/18/2008	1.1065	9/18/2008	0.8018
9/19/2008	1.1049	9/19/2008	0.8338
9/22/2008	1.0737	9/22/2008	0.8434
9/23/2008	1.0868	9/23/2008	0.831
9/24/2008	1.0918	9/24/2008	0.834
9/25/2008	1.0891	9/25/2008	0.8349
9/26/2008	1.0902	9/26/2008	0.8309
9/29/2008	1.0893	9/29/2008	0.8029
9/30/2008	1.1199	9/30/2008	0.7933
10/1/2008	1.1252	10/1/2008	0.7878
10/2/2008	1.1358	10/2/2008	0.7721
10/3/2008	1.129	10/3/2008	0.7738

10/6/2008	1.148	10/6/2008	0.719
10/7/2008	1.1387	10/7/2008	0.7072
10/8/2008	1.1262	10/8/2008	0.6635
10/9/2008	1.1293	10/9/2008	0.6821
10/10/2008	1.1381	10/10/2008	0.643
10/13/2008	1.1367	10/13/2008	0.6978
10/14/2008	1.1357	10/14/2008	0.6995
10/15/2008	1.1333	10/15/2008	0.6559
10/16/2008	1.1369	10/16/2008	0.693
10/17/2008	1.1369	10/17/2008	0.6887
10/20/2008	1.1482	10/20/2008	0.7044
10/21/2008	1.1528	10/21/2008	0.6723
10/22/2008	1.1627	10/22/2008	0.6744
10/23/2008	1.1565	10/23/2008	0.674
10/24/2008	1.1668	10/24/2008	0.6231
10/27/2008	1.1573	10/27/2008	0.6018
10/28/2008	1.1564	10/28/2008	0.6469
10/29/2008	1.1285	10/29/2008	0.6673
10/30/2008	1.1409	10/30/2008	0.6804
10/31/2008	1.1576	10/31/2008	0.6676
11/3/2008	1.1737	11/3/2008	0.6785
11/4/2008	1.1597	11/4/2008	0.7005
11/5/2008	1.1584	11/5/2008	0.685
11/6/2008	1.1782	11/6/2008	0.6645
11/7/2008	1.1783	11/7/2008	0.6757
11/10/2008	1.1793	11/10/2008	0.6687
11/11/2008	1.1872	11/11/2008	0.6573
11/12/2008	1.1868	11/12/2008	0.6374
11/13/2008	1.1865	11/13/2008	0.6663
11/14/2008	1.1937	11/14/2008	0.648
11/17/2008	1.1975	11/17/2008	0.6493
11/18/2008	1.202	11/18/2008	0.6515
11/19/2008	1.2115	11/19/2008	0.6377
11/20/2008	1.2244	11/20/2008	0.6084
11/21/2008	1.2226	11/21/2008	0.6325
11/24/2008	1.1963	11/24/2008	0.652
11/25/2008	1.1839	11/25/2008	0.6486
11/26/2008	1.2042	11/26/2008	0.6542
11/28/2008	1.2136	11/28/2008	0.6549
12/1/2008	1.2052	12/1/2008	0.6393
12/2/2008	1.2062	12/2/2008	0.6451
12/3/2008	1.2102	12/3/2008	0.6477
12/4/2008	1.195	12/4/2008	0.6448
12/5/2008	1.2205	12/5/2008	0.6471

12/8/2008	1.2036	12/8/2008	0.6676
12/9/2008	1.2057	12/9/2008	0.6557
12/10/2008	1.1981	12/10/2008	0.6566
12/11/2008	1.1835	12/11/2008	0.6717
12/12/2008	1.1781	12/12/2008	0.6619
12/15/2008	1.1583	12/15/2008	0.6685
12/16/2008	1.1216	12/16/2008	0.6966
12/17/2008	1.0738	12/17/2008	0.7039
12/18/2008	1.0828	12/18/2008	0.6846
12/19/2008	1.1015	12/19/2008	0.6809
12/22/2008	1.0934	12/22/2008	0.6846
12/23/2008	1.0875	12/23/2008	0.681
12/24/2008	1.0731	12/24/2008	0.6823
12/26/2008	1.0675	12/26/2008	0.686
12/29/2008	1.0589	12/29/2008	0.6872
12/30/2008	1.0582	12/30/2008	0.6913
12/31/2008	1.0656	12/31/2008	0.7073
1/2/2009	1.0823	1/2/2009	0.7099
1/5/2009	1.11	1/5/2009	0.7185
1/6/2009	1.1146	1/6/2009	0.7228
1/7/2009	1.1012	1/7/2009	0.7125
1/8/2009	1.0926	1/8/2009	0.712
1/9/2009	1.1133	1/9/2009	0.7028
1/12/2009	1.1146	1/12/2009	0.6795
1/13/2009	1.118	1/13/2009	0.6645
1/14/2009	1.1159	1/14/2009	0.6593
1/15/2009	1.1246	1/15/2009	0.6648
1/16/2009	1.1168	1/16/2009	0.6724
1/20/2009	1.1469	1/20/2009	0.6474
1/21/2009	1.1513	1/21/2009	0.6644
1/22/2009	1.1525	1/22/2009	0.6558
1/23/2009	1.1555	1/23/2009	0.6552
1/26/2009	1.1364	1/26/2009	0.6593
1/27/2009	1.1421	1/27/2009	0.6605
1/28/2009	1.1521	1/28/2009	0.6653
1/29/2009	1.1531	1/29/2009	0.6521
1/30/2009	1.1612	1/30/2009	0.6347
2/2/2009	1.1615	2/2/2009	0.6313
2/3/2009	1.1425	2/3/2009	0.6522
2/4/2009	1.1599	2/4/2009	0.6425
2/5/2009	1.1701	2/5/2009	0.652
2/6/2009	1.1619	2/6/2009	0.6757
2/9/2009	1.1637	2/9/2009	0.6803
2/10/2009	1.1566	2/10/2009	0.6528

2/11/2009	1.1583	2/11/2009	0.6552
2/12/2009	1.1627	2/12/2009	0.652
2/13/2009	1.1611	2/13/2009	0.6574
2/17/2009	1.1676	2/17/2009	0.6345
2/18/2009	1.1773	2/18/2009	0.6378
2/19/2009	1.1742	2/19/2009	0.6441
2/20/2009	1.1551	2/20/2009	0.6458
2/23/2009	1.1686	2/23/2009	0.6407
2/24/2009	1.1602	2/24/2009	0.65
2/25/2009	1.1706	2/25/2009	0.6466
2/26/2009	1.1639	2/26/2009	0.6474
2/27/2009	1.1707	2/27/2009	0.6387
3/2/2009	1.1751	3/2/2009	0.6294
3/3/2009	1.1756	3/3/2009	0.6376
3/4/2009	1.1702	3/4/2009	0.6494
3/5/2009	1.1698	3/5/2009	0.638
3/6/2009	1.1595	3/6/2009	0.6403
3/9/2009	1.1589	3/9/2009	0.6317
3/10/2009	1.1599	3/10/2009	0.6454
3/11/2009	1.1536	3/11/2009	0.6498
3/12/2009	1.1853	3/12/2009	0.6558
3/13/2009	1.1851	3/13/2009	0.6587
3/16/2009	1.1836	3/16/2009	0.6595
3/17/2009	1.1819	3/17/2009	0.6618
3/18/2009	1.1386	3/18/2009	0.6798
3/19/2009	1.1237	3/19/2009	0.6858
3/20/2009	1.1266	3/20/2009	0.6865
3/23/2009	1.1245	3/23/2009	0.7055
3/24/2009	1.1312	3/24/2009	0.6949
3/25/2009	1.12	3/25/2009	0.6968
3/26/2009	1.1274	3/26/2009	0.7019
3/27/2009	1.144	3/27/2009	0.6933
3/30/2009	1.1475	3/30/2009	0.6806
3/31/2009	1.1393	3/31/2009	0.6918
4/1/2009	1.1463	4/1/2009	0.6984
4/2/2009	1.1337	4/2/2009	0.7149
4/3/2009	1.1305	4/3/2009	0.7148
4/6/2009	1.1362	4/6/2009	0.7123
4/7/2009	1.1424	4/7/2009	0.7096
4/8/2009	1.1478	4/8/2009	0.7092
4/9/2009	1.156	4/9/2009	0.7198
4/13/2009	1.1328	4/13/2009	0.7305
4/14/2009	1.1378	4/14/2009	0.7206
4/15/2009	1.1424	4/15/2009	0.7281

4/16/2009	1.1467	4/16/2009	0.7194
4/17/2009	1.165	4/17/2009	0.7213
4/20/2009	1.1694	4/20/2009	0.6971
4/21/2009	1.1679	4/21/2009	0.71
4/22/2009	1.1637	4/22/2009	0.7054
4/23/2009	1.1502	4/23/2009	0.7145
4/24/2009	1.139	4/24/2009	0.7231
4/27/2009	1.1563	4/27/2009	0.709
4/28/2009	1.1432	4/28/2009	0.7057
4/29/2009	1.1364	4/29/2009	0.7256
4/30/2009	1.141	4/30/2009	0.7251
5/1/2009	1.135	5/1/2009	0.7304
5/4/2009	1.1257	5/4/2009	0.7391
5/5/2009	1.1336	5/5/2009	0.7411
5/6/2009	1.1324	5/6/2009	0.7472
5/7/2009	1.1294	5/7/2009	0.7563
5/8/2009	1.1053	5/8/2009	0.7695
5/11/2009	1.1097	5/11/2009	0.7584
5/12/2009	1.1058	5/12/2009	0.7648
5/13/2009	1.107	5/13/2009	0.7529
5/14/2009	1.1039	5/14/2009	0.7597
5/15/2009	1.1209	5/15/2009	0.7485
5/18/2009	1.1138	5/18/2009	0.7641
5/19/2009	1.109	5/19/2009	0.774
5/20/2009	1.1007	5/20/2009	0.7742
5/21/2009	1.0933	5/21/2009	0.7791
5/22/2009	1.0847	5/22/2009	0.7825
5/26/2009	1.083	5/26/2009	0.7866
5/27/2009	1.0921	5/27/2009	0.7758
5/28/2009	1.085	5/28/2009	0.7847
5/29/2009	1.0663	5/29/2009	0.801
6/1/2009	1.0699	6/1/2009	0.8086
6/2/2009	1.0615	6/2/2009	0.8203
6/3/2009	1.0704	6/3/2009	0.8008
6/4/2009	1.0681	6/4/2009	0.8023
6/5/2009	1.0854	6/5/2009	0.793
6/8/2009	1.0915	6/8/2009	0.7887
6/9/2009	1.0779	6/9/2009	0.8005
6/10/2009	1.0808	6/10/2009	0.8016
6/11/2009	1.0703	6/11/2009	0.8188
6/12/2009	1.0789	6/12/2009	0.8122
6/15/2009	1.092	6/15/2009	0.7948
6/16/2009	1.0883	6/16/2009	0.7926
6/17/2009	1.0795	6/17/2009	0.7944

6/18/2009	1.0858	6/18/2009	0.7991
6/19/2009	1.0806	6/19/2009	0.806
6/22/2009	1.0865	6/22/2009	0.7856
6/23/2009	1.0665	6/23/2009	0.7951
6/24/2009	1.0979	6/24/2009	0.796
6/25/2009	1.093	6/25/2009	0.8027
6/26/2009	1.0835	6/26/2009	0.8071
6/29/2009	1.0827	6/29/2009	0.8069
6/30/2009	1.086	6/30/2009	0.8065
7/1/2009	1.0739	7/1/2009	0.8085
7/2/2009	1.0891	7/2/2009	0.7923
7/6/2009	1.0848	7/6/2009	0.797
7/7/2009	1.0886	7/7/2009	0.7892
7/8/2009	1.0902	7/8/2009	0.7781
7/9/2009	1.078	7/9/2009	0.7826
7/10/2009	1.0863	7/10/2009	0.7785
7/13/2009	1.083	7/13/2009	0.7825
7/14/2009	1.0883	7/14/2009	0.7942
7/15/2009	1.074	7/15/2009	0.8034
7/16/2009	1.0735	7/16/2009	0.805
7/17/2009	1.0761	7/17/2009	0.8024
7/20/2009	1.0675	7/20/2009	0.8158
7/21/2009	1.0666	7/21/2009	0.8171
7/22/2009	1.066	7/22/2009	0.8159
7/23/2009	1.074	7/23/2009	0.813
7/24/2009	1.0714	7/24/2009	0.8171
7/27/2009	1.0696	7/27/2009	0.8228
7/28/2009	1.0746	7/28/2009	0.8269
7/29/2009	1.0874	7/29/2009	0.8171
7/30/2009	1.0871	7/30/2009	0.8251
7/31/2009	1.0683	7/31/2009	0.8351
8/3/2009	1.0587	8/3/2009	0.8416
8/4/2009	1.0605	8/4/2009	0.8452
8/5/2009	1.0614	8/5/2009	0.8402
8/6/2009	1.0654	8/6/2009	0.8394
8/7/2009	1.0808	8/7/2009	0.837
8/10/2009	1.0851	8/10/2009	0.8366
8/11/2009	1.0814	8/11/2009	0.8294
8/12/2009	1.0769	8/12/2009	0.8318
8/13/2009	1.0696	8/13/2009	0.8426
8/14/2009	1.0717	8/14/2009	0.8325
8/17/2009	1.0778	8/17/2009	0.8212
8/18/2009	1.0755	8/18/2009	0.8258
8/19/2009	1.0648	8/19/2009	0.8291

8/20/2009	1.063	8/20/2009	0.831
8/21/2009	1.058	8/21/2009	0.8347
8/24/2009	1.0609	8/24/2009	0.838
8/25/2009	1.0611	8/25/2009	0.8342
8/26/2009	1.0677	8/26/2009	0.827
8/27/2009	1.0584	8/27/2009	0.8397
8/28/2009	1.0594	8/28/2009	0.8419
8/31/2009	1.059	8/31/2009	0.8446
9/1/2009	1.0655	9/1/2009	0.8262
9/2/2009	1.0607	9/2/2009	0.8334
9/3/2009	1.0622	9/3/2009	0.8397
9/4/2009	1.06	9/4/2009	0.8505
9/8/2009	1.047	9/8/2009	0.8613
9/9/2009	1.0407	9/9/2009	0.8628
9/10/2009	1.0385	9/10/2009	0.8631
9/11/2009	1.0378	9/11/2009	0.8634
9/14/2009	1.0342	9/14/2009	0.8611
9/15/2009	1.0342	9/15/2009	0.8632
9/16/2009	1.0315	9/16/2009	0.8739
9/17/2009	1.028	9/17/2009	0.872
9/18/2009	1.0295	9/18/2009	0.8686
9/21/2009	1.0324	9/21/2009	0.8617
9/22/2009	1.0236	9/22/2009	0.8737
9/23/2009	1.027	9/23/2009	0.8695
9/24/2009	1.0292	9/24/2009	0.865
9/25/2009	1.027	9/25/2009	0.8642
9/28/2009	1.0321	9/28/2009	0.873
9/29/2009	1.0359	9/29/2009	0.8705
9/30/2009	1.0357	9/30/2009	0.8834
10/1/2009	1.0411	10/1/2009	0.8702
10/2/2009	1.035	10/2/2009	0.8651
10/5/2009	1.0318	10/5/2009	0.8773
10/6/2009	1.027	10/6/2009	0.8905
10/7/2009	1.0326	10/7/2009	0.8909
10/8/2009	1.026	10/8/2009	0.9062
10/9/2009	1.0314	10/9/2009	0.9038
10/12/2009	1.0266	10/12/2009	0.9066
10/13/2009	1.0216	10/13/2009	0.9086
10/14/2009	1.0143	10/14/2009	0.9152
10/15/2009	1.0145	10/15/2009	0.9209
10/16/2009	1.0181	10/16/2009	0.9163
10/19/2009	1.0109	10/19/2009	0.9287
10/20/2009	1.012	10/20/2009	0.9237
10/21/2009	1.006	10/21/2009	0.9269

10/22/2009	1.0049	10/22/2009	0.9264
10/23/2009	1.0085	10/23/2009	0.9222
10/26/2009	1.0184	10/26/2009	0.9163
10/27/2009	1.0218	10/27/2009	0.9159
10/28/2009	1.0265	10/28/2009	0.8978
10/29/2009	1.018	10/29/2009	0.9156
10/30/2009	1.026	10/30/2009	0.8991
11/2/2009	1.0222	11/2/2009	0.9028
11/3/2009	1.0258	11/3/2009	0.9027
11/4/2009	1.0148	11/4/2009	0.9114
11/5/2009	1.0157	11/5/2009	0.9104
11/6/2009	1.0177	11/6/2009	0.9169
11/9/2009	1.0078	11/9/2009	0.9297
11/10/2009	1.0077	11/10/2009	0.9306
11/11/2009	1.008	11/11/2009	0.9302
11/12/2009	1.0175	11/12/2009	0.9226
11/13/2009	1.0116	11/13/2009	0.9334
11/16/2009	1.0073	11/16/2009	0.9366
11/17/2009	1.0161	11/17/2009	0.9304
11/18/2009	1.0095	11/18/2009	0.9294
11/19/2009	1.0135	11/19/2009	0.9197
11/20/2009	1.0174	11/20/2009	0.9146
11/23/2009	1.0102	11/23/2009	0.9238
11/24/2009	1.0089	11/24/2009	0.9187
11/25/2009	0.9962	11/25/2009	0.9315
11/27/2009	1.0064	11/27/2009	0.9065
11/30/2009	1.0051	11/30/2009	0.9149
12/1/2009	0.9991	12/1/2009	0.9245
12/2/2009	1.0016	12/2/2009	0.9251
12/3/2009	1	12/3/2009	0.9247
12/4/2009	1.016	12/4/2009	0.9155
12/7/2009	1.0195	12/7/2009	0.9122
12/8/2009	1.0264	12/8/2009	0.9046
12/9/2009	1.0263	12/9/2009	0.9088
12/10/2009	1.0258	12/10/2009	0.917
12/11/2009	1.0345	12/11/2009	0.9115
12/14/2009	1.0315	12/14/2009	0.9169
12/15/2009	1.0403	12/15/2009	0.9063
12/16/2009	1.0382	12/16/2009	0.9005
12/17/2009	1.0468	12/17/2009	0.8866
12/18/2009	1.042	12/18/2009	0.8905
12/21/2009	1.0459	12/21/2009	0.8816
12/22/2009	1.0483	12/22/2009	0.8759
12/23/2009	1.0387	12/23/2009	0.879

12/24/2009	1.0378	12/24/2009	0.8825
12/28/2009	1.0344	12/28/2009	0.8869
12/29/2009	1.0369	12/29/2009	0.8938
12/30/2009	1.0363	12/30/2009	0.8937
12/31/2009	1.0352	12/31/2009	0.8972
1/4/2010	1.0297	1/4/2010	0.9133
1/5/2010	1.0333	1/5/2010	0.9119
1/6/2010	1.0272	1/6/2010	0.9199
1/7/2010	1.0336	1/7/2010	0.9175
1/8/2010	1.0232	1/8/2010	0.9249
1/11/2010	1.0161	1/11/2010	0.9309
1/12/2010	1.0174	1/12/2010	0.9204
1/13/2010	1.0177	1/13/2010	0.9242
1/14/2010	1.0185	1/14/2010	0.9316
1/15/2010	1.0259	1/15/2010	0.9234
1/19/2010	1.0316	1/19/2010	0.9244
1/20/2010	1.044	1/20/2010	0.9085
1/21/2010	1.0425	1/21/2010	0.9009
1/22/2010	1.0414	1/22/2010	0.9006
1/25/2010	1.0393	1/25/2010	0.9043
1/26/2010	1.0462	1/26/2010	0.8983
1/27/2010	1.0498	1/27/2010	0.8948
1/28/2010	1.0525	1/28/2010	0.894
1/29/2010	1.0608	1/29/2010	0.8844
2/1/2010	1.0559	2/1/2010	0.8916
2/2/2010	1.0551	2/2/2010	0.8863
2/3/2010	1.0586	2/3/2010	0.8824
2/4/2010	1.0661	2/4/2010	0.8642
2/5/2010	1.0734	2/5/2010	0.868
2/8/2010	1.0722	2/8/2010	0.865
2/9/2010	1.0642	2/9/2010	0.8779
2/10/2010	1.0678	2/10/2010	0.8752
2/11/2010	1.0705	2/11/2010	0.8914
2/12/2010	1.0762	2/12/2010	0.8877
2/16/2010	1.0659	2/16/2010	0.9014
2/17/2010	1.0779	2/17/2010	0.8994
2/18/2010	1.0769	2/18/2010	0.9019
2/19/2010	1.0761	2/19/2010	0.8986
2/22/2010	1.0762	2/22/2010	0.8998
2/23/2010	1.0831	2/23/2010	0.8904
2/24/2010	1.0809	2/24/2010	0.8931
2/25/2010	1.0799	2/25/2010	0.888
2/26/2010	1.0729	2/26/2010	0.8948
3/1/2010	1.0791	3/1/2010	0.9009

3/2/2010	1.075	3/2/2010	0.9036
3/3/2010	1.0672	3/3/2010	0.9055
3/4/2010	1.0766	3/4/2010	0.9
3/5/2010	1.0741	3/5/2010	0.9073
3/8/2010	1.0731	3/8/2010	0.9089
3/9/2010	1.075	3/9/2010	0.9137
3/10/2010	1.0697	3/10/2010	0.9137
3/11/2010	1.0688	3/11/2010	0.9152
3/12/2010	1.0579	3/12/2010	0.9152
3/15/2010	1.0618	3/15/2010	0.9144
3/16/2010	1.0539	3/16/2010	0.9194
3/17/2010	1.0542	3/17/2010	0.9229
3/18/2010	1.0581	3/18/2010	0.9207
3/19/2010	1.0609	3/19/2010	0.9153
3/22/2010	1.058	3/22/2010	0.9173
3/23/2010	1.0569	3/23/2010	0.9185
3/24/2010	1.0729	3/24/2010	0.9068
3/25/2010	1.0735	3/25/2010	0.907
3/26/2010	1.0648	3/26/2010	0.9039
3/29/2010	1.0626	3/29/2010	0.9172
3/30/2010	1.0662	3/30/2010	0.9181
3/31/2010	1.0534	3/31/2010	0.9167
4/1/2010	1.054	4/1/2010	0.9206
4/5/2010	1.0621	4/5/2010	0.9216
4/6/2010	1.0686	4/6/2010	0.9279
4/7/2010	1.0737	4/7/2010	0.9269
4/8/2010	1.0727	4/8/2010	0.929
4/9/2010	1.0651	4/9/2010	0.933
4/12/2010	1.0595	4/12/2010	0.9259
4/13/2010	1.0539	4/13/2010	0.9283
4/14/2010	1.0516	4/14/2010	0.9349
4/15/2010	1.0557	4/15/2010	0.935
4/16/2010	1.0608	4/16/2010	0.9243
4/19/2010	1.0624	4/19/2010	0.9248
4/20/2010	1.0683	4/20/2010	0.9317
4/21/2010	1.0702	4/21/2010	0.9259
4/22/2010	1.0777	4/22/2010	0.9271
4/23/2010	1.0724	4/23/2010	0.9276
4/26/2010	1.0707	4/26/2010	0.9272
4/27/2010	1.089	4/27/2010	0.9145
4/28/2010	1.0845	4/28/2010	0.9252
4/29/2010	1.0823	4/29/2010	0.9274
4/30/2010	1.0773	4/30/2010	0.9244
5/3/2010	1.0853	5/3/2010	0.9268

5/4/2010	1.1045	5/4/2010	0.9074
5/5/2010	1.118	5/5/2010	0.9047
5/6/2010	1.1127	5/6/2010	0.8859
5/7/2010	1.1075	5/7/2010	0.888
5/10/2010	1.1105	5/10/2010	0.9022
5/11/2010	1.112	5/11/2010	0.8945
5/12/2010	1.1102	5/12/2010	0.894
5/13/2010	1.1185	5/13/2010	0.894
5/14/2010	1.1331	5/14/2010	0.8857
5/17/2010	1.131	5/17/2010	0.8774
5/18/2010	1.1511	5/18/2010	0.861
5/19/2010	1.1504	5/19/2010	0.8482
5/20/2010	1.1515	5/20/2010	0.8158
5/21/2010	1.1493	5/21/2010	0.8324
5/24/2010	1.1611	5/24/2010	0.8223
5/25/2010	1.1535	5/25/2010	0.8295
5/26/2010	1.1605	5/26/2010	0.8201
5/27/2010	1.1513	5/27/2010	0.8497
5/28/2010	1.1588	5/28/2010	0.8473
6/1/2010	1.1573	6/1/2010	0.8288
6/2/2010	1.1542	6/2/2010	0.8412
6/3/2010	1.1566	6/3/2010	0.8431
6/4/2010	1.1627	6/4/2010	0.8232
6/7/2010	1.1633	6/7/2010	0.8084
6/8/2010	1.1519	6/8/2010	0.8272
6/9/2010	1.148	6/9/2010	0.8276
6/10/2010	1.1424	6/10/2010	0.8482
6/11/2010	1.1487	6/11/2010	0.8502
6/14/2010	1.1418	6/14/2010	0.8572
6/15/2010	1.1333	6/15/2010	0.8656
6/16/2010	1.1316	6/16/2010	0.8624
6/17/2010	1.1102	6/17/2010	0.8676
6/18/2010	1.1082	6/18/2010	0.872
6/21/2010	1.1113	6/21/2010	0.8762
6/22/2010	1.1076	6/22/2010	0.872
6/23/2010	1.1041	6/23/2010	0.8735
6/24/2010	1.1021	6/24/2010	0.8665
6/25/2010	1.0926	6/25/2010	0.8748
6/28/2010	1.0865	6/28/2010	0.872
6/29/2010	1.0818	6/29/2010	0.8473
6/30/2010	1.0772	6/30/2010	0.8401
7/1/2010	1.0593	7/1/2010	0.8432
7/2/2010	1.0622	7/2/2010	0.8415
7/6/2010	1.0588	7/6/2010	0.8532

7/7/2010	1.0518	7/7/2010	0.8637
7/8/2010	1.0494	7/8/2010	0.8768
7/9/2010	1.0576	7/9/2010	0.8773
7/12/2010	1.0606	7/12/2010	0.8767
7/13/2010	1.0545	7/13/2010	0.8829
7/14/2010	1.0519	7/14/2010	0.884
7/15/2010	1.0412	7/15/2010	0.8833
7/16/2010	1.0503	7/16/2010	0.8688
7/19/2010	1.0549	7/19/2010	0.8677
7/20/2010	1.0526	7/20/2010	0.8826
7/21/2010	1.0501	7/21/2010	0.8767
7/22/2010	1.0432	7/22/2010	0.8931
7/23/2010	1.0545	7/23/2010	0.8955
7/26/2010	1.0483	7/26/2010	0.9026
7/27/2010	1.0602	7/27/2010	0.9012
7/28/2010	1.0565	7/28/2010	0.891
7/29/2010	1.041	7/29/2010	0.9002
7/30/2010	1.0413	7/30/2010	0.904
8/2/2010	1.0383	8/2/2010	0.9128
8/3/2010	1.0391	8/3/2010	0.9123
8/4/2010	1.0527	8/4/2010	0.9171
8/5/2010	1.0461	8/5/2010	0.915
8/6/2010	1.0388	8/6/2010	0.918
8/9/2010	1.0487	8/9/2010	0.9163
8/10/2010	1.0477	8/10/2010	0.9132
8/11/2010	1.0618	8/11/2010	0.8952
8/12/2010	1.0499	8/12/2010	0.8956
8/13/2010	1.051	8/13/2010	0.8928
8/16/2010	1.0394	8/16/2010	0.8983
8/17/2010	1.0435	8/17/2010	0.905
8/18/2010	1.0417	8/18/2010	0.8985
8/19/2010	1.0321	8/19/2010	0.8911
8/20/2010	1.0339	8/20/2010	0.8939
8/23/2010	1.0406	8/23/2010	0.8909
8/24/2010	1.0309	8/24/2010	0.8821
8/25/2010	1.0302	8/25/2010	0.8849
8/26/2010	1.0239	8/26/2010	0.8859
8/27/2010	1.0276	8/27/2010	0.8988
8/30/2010	1.0256	8/30/2010	0.8918
8/31/2010	1.0145	8/31/2010	0.8902
9/1/2010	1.0152	9/1/2010	0.9108
9/2/2010	1.0124	9/2/2010	0.911
9/3/2010	1.0163	9/3/2010	0.9165
9/7/2010	1.0112	9/7/2010	0.9099

9/8/2010	1.011	9/8/2010	0.9184
9/9/2010	1.0145	9/9/2010	0.9227
9/10/2010	1.0193	9/10/2010	0.9264
9/13/2010	1.0072	9/13/2010	0.9354
9/14/2010	0.9958	9/14/2010	0.9387
9/15/2010	1.003	9/15/2010	0.9379
9/16/2010	1.0151	9/16/2010	0.9364
9/17/2010	1.0095	9/17/2010	0.936
9/20/2010	1.0043	9/20/2010	0.9469
9/21/2010	0.9966	9/21/2010	0.9537
9/22/2010	0.9866	9/22/2010	0.9563
9/23/2010	0.9851	9/23/2010	0.9487
9/24/2010	0.9827	9/24/2010	0.9588
9/27/2010	0.9853	9/27/2010	0.9611
9/28/2010	0.9764	9/28/2010	0.9674
9/29/2010	0.9767	9/29/2010	0.9685
9/30/2010	0.9825	9/30/2010	0.9662
10/1/2010	0.9734	10/1/2010	0.9716
10/4/2010	0.9712	10/4/2010	0.9677
10/5/2010	0.9663	10/5/2010	0.9713
10/6/2010	0.9617	10/6/2010	0.9771
10/7/2010	0.9653	10/7/2010	0.9822
10/8/2010	0.9622	10/8/2010	0.9848
10/11/2010	0.9647	10/11/2010	0.9831
10/12/2010	0.957	10/12/2010	0.9857
10/13/2010	0.9581	10/13/2010	0.99
10/14/2010	0.9529	10/14/2010	0.9941
10/15/2010	0.9586	10/15/2010	0.9905
10/18/2010	0.9587	10/18/2010	0.9892
10/19/2010	0.9705	10/19/2010	0.9691
10/20/2010	0.9616	10/20/2010	0.9875
10/21/2010	0.9672	10/21/2010	0.9779
10/22/2010	0.9765	10/22/2010	0.9825
10/25/2010	0.9704	10/25/2010	0.9915
10/26/2010	0.9837	10/26/2010	0.985
10/27/2010	0.9899	10/27/2010	0.9723
10/28/2010	0.9825	10/28/2010	0.978
10/29/2010	0.982	10/29/2010	0.9834
11/1/2010	0.9912	11/1/2010	0.9871
11/2/2010	0.9782	11/2/2010	0.9994
11/3/2010	0.9701	11/3/2010	1.0053
11/4/2010	0.958	11/4/2010	1.0146
11/5/2010	0.9611	11/5/2010	1.016
11/8/2010	0.9657	11/8/2010	1.0127

11/9/2010	0.9671	11/9/2010	1.0031
11/10/2010	0.9704	11/10/2010	1.0058
11/11/2010	0.975	11/11/2010	0.9978
11/12/2010	0.9805	11/12/2010	0.9858
11/15/2010	0.9848	11/15/2010	0.9843
11/16/2010	0.9952	11/16/2010	0.9773
11/17/2010	0.9919	11/17/2010	0.9785
11/18/2010	0.9959	11/18/2010	0.9894
11/19/2010	0.9911	11/19/2010	0.9858
11/22/2010	0.9897	11/22/2010	0.9883
11/23/2010	0.9968	11/23/2010	0.9726
11/24/2010	0.9961	11/24/2010	0.9817
11/26/2010	1.0023	11/26/2010	0.9641
11/29/2010	0.9992	11/29/2010	0.9632
11/30/2010	1.0035	11/30/2010	0.9586
12/1/2010	1.0022	12/1/2010	0.9684
12/2/2010	0.9925	12/2/2010	0.9755
12/3/2010	0.974	12/3/2010	0.9932
12/6/2010	0.9815	12/6/2010	0.9898
12/7/2010	0.9875	12/7/2010	0.9839
12/8/2010	0.9859	12/8/2010	0.9785
12/9/2010	0.9826	12/9/2010	0.9843
12/10/2010	0.9794	12/10/2010	0.9852
12/13/2010	0.9679	12/13/2010	0.9951
12/14/2010	0.9589	12/14/2010	0.9992
12/15/2010	0.9676	12/15/2010	0.9859
12/16/2010	0.9647	12/16/2010	0.9891
12/17/2010	0.97	12/17/2010	0.9882
12/20/2010	0.965	12/20/2010	0.9932
12/21/2010	0.9586	12/21/2010	0.997
12/22/2010	0.9515	12/22/2010	1
12/23/2010	0.9585	12/23/2010	1.0046
12/27/2010	0.9598	12/27/2010	1.0034
12/28/2010	0.9514	12/28/2010	1.0089
12/29/2010	0.946	12/29/2010	1.0173
12/30/2010	0.9352	12/30/2010	1.017
12/31/2010	0.9335	12/31/2010	1.0228
1/3/2011	0.9339	1/3/2011	1.016
1/4/2011	0.9482	1/4/2011	1.0053
1/5/2011	0.9657	1/5/2011	0.9991
1/6/2011	0.965	1/6/2011	0.9946
1/7/2011	0.9669	1/7/2011	0.9969
1/10/2011	0.9676	1/10/2011	0.9955
1/11/2011	0.9734	1/11/2011	0.9865

1/12/2011	0.9663	1/12/2011	0.9954
1/13/2011	0.9639	1/13/2011	0.997
1/14/2011	0.964	1/14/2011	0.9891
1/18/2011	0.9638	1/18/2011	0.9978
1/19/2011	0.9548	1/19/2011	1.0002
1/20/2011	0.9673	1/20/2011	0.9868
1/21/2011	0.9584	1/21/2011	0.9896
1/24/2011	0.9485	1/24/2011	0.9976
1/25/2011	0.9415	1/25/2011	0.9969
1/26/2011	0.9428	1/26/2011	0.9982
1/27/2011	0.945	1/27/2011	0.9914
1/28/2011	0.9419	1/28/2011	0.9933
1/31/2011	0.9437	1/31/2011	0.9964
2/1/2011	0.9352	2/1/2011	1.0117
2/2/2011	0.9402	2/2/2011	1.0081
2/3/2011	0.9453	2/3/2011	1.0153
2/4/2011	0.9544	2/4/2011	1.0128
2/7/2011	0.9553	2/7/2011	1.0132
2/8/2011	0.9627	2/8/2011	1.0143
2/9/2011	0.9576	2/9/2011	1.0114
2/10/2011	0.9688	2/10/2011	1.0037
2/11/2011	0.9729	2/11/2011	1.0025
2/14/2011	0.9697	2/14/2011	1.0029
2/15/2011	0.9668	2/15/2011	0.9959
2/16/2011	0.9594	2/16/2011	1.0028
2/17/2011	0.9493	2/17/2011	1.011
2/18/2011	0.9454	2/18/2011	1.0145
2/22/2011	0.9385	2/22/2011	0.9992
2/23/2011	0.9331	2/23/2011	1.0018
2/24/2011	0.926	2/24/2011	1.0087
2/25/2011	0.9283	2/25/2011	1.0174
2/28/2011	0.9289	2/28/2011	1.0183
3/1/2011	0.9292	3/1/2011	1.0136
3/2/2011	0.9234	3/2/2011	1.0166
3/3/2011	0.9317	3/3/2011	1.0145
3/4/2011	0.9252	3/4/2011	1.0142
3/7/2011	0.9261	3/7/2011	1.0112
3/8/2011	0.9351	3/8/2011	1.0097
3/9/2011	0.9296	3/9/2011	1.0101
3/10/2011	0.9317	3/10/2011	1.0001
3/11/2011	0.9291	3/11/2011	1.0144
3/14/2011	0.9243	3/14/2011	1.0088
3/15/2011	0.9164	3/15/2011	0.9896
3/16/2011	0.9009	3/16/2011	0.9749

3/17/2011	0.8985	3/17/2011	0.9801
3/18/2011	0.9006	3/18/2011	0.9957
3/21/2011	0.9048	3/21/2011	1.0061
3/22/2011	0.9032	3/22/2011	1.0102
3/23/2011	0.908	3/23/2011	1.0131
3/24/2011	0.9084	3/24/2011	1.021
3/25/2011	0.9197	3/25/2011	1.0254
3/28/2011	0.9161	3/28/2011	1.0251
3/29/2011	0.9205	3/29/2011	1.0289
3/30/2011	0.918	3/30/2011	1.0324
3/31/2011	0.9193	3/31/2011	1.0323
4/1/2011	0.9237	4/1/2011	1.0383
4/4/2011	0.9228	4/4/2011	1.0363
4/5/2011	0.9252	4/5/2011	1.0329
4/6/2011	0.9186	4/6/2011	1.0439
4/7/2011	0.9163	4/7/2011	1.0467
4/8/2011	0.9073	4/8/2011	1.0567
4/11/2011	0.9067	4/11/2011	1.0495
4/12/2011	0.8968	4/12/2011	1.0439
4/13/2011	0.8963	4/13/2011	1.0503
4/14/2011	0.8922	4/14/2011	1.0542
4/15/2011	0.8919	4/15/2011	1.0567
4/18/2011	0.8965	4/18/2011	1.0507
4/19/2011	0.8995	4/19/2011	1.0524
4/20/2011	0.8878	4/20/2011	1.0694
4/21/2011	0.8861	4/21/2011	1.0746
4/25/2011	0.8811	4/25/2011	1.0721
4/26/2011	0.8751	4/26/2011	1.0783
4/27/2011	0.8743	4/27/2011	1.0873
4/28/2011	0.8735	4/28/2011	1.0924
4/29/2011	0.865	4/29/2011	1.0969
5/2/2011	0.8646	5/2/2011	1.094
5/3/2011	0.8611	5/3/2011	1.0846
5/4/2011	0.8618	5/4/2011	1.0746
5/5/2011	0.8702	5/5/2011	1.0577
5/6/2011	0.8774	5/6/2011	1.0703
5/9/2011	0.871	5/9/2011	1.0801
5/10/2011	0.8798	5/10/2011	1.0833
5/11/2011	0.8871	5/11/2011	1.0696
5/12/2011	0.8836	5/12/2011	1.0672
5/13/2011	0.893	5/13/2011	1.0568
5/16/2011	0.8839	5/16/2011	1.0562
5/17/2011	0.8803	5/17/2011	1.0623
5/18/2011	0.882	5/18/2011	1.0624

5/19/2011	0.8801	5/19/2011	1.0665
5/20/2011	0.8773	5/20/2011	1.0659
5/23/2011	0.8837	5/23/2011	1.0507
5/24/2011	0.8795	5/24/2011	1.0556
5/25/2011	0.8726	5/25/2011	1.053
5/26/2011	0.8655	5/26/2011	1.0643
5/27/2011	0.8487	5/27/2011	1.0707
5/31/2011	0.8528	5/31/2011	1.0667
6/1/2011	0.8415	6/1/2011	1.0611
6/2/2011	0.8419	6/2/2011	1.0675
6/3/2011	0.8334	6/3/2011	1.0717
6/6/2011	0.8352	6/6/2011	1.0713
6/7/2011	0.8366	6/7/2011	1.0715
6/8/2011	0.8355	6/8/2011	1.0617
6/9/2011	0.8417	6/9/2011	1.062
6/10/2011	0.8436	6/10/2011	1.0532
6/13/2011	0.8368	6/13/2011	1.0601
6/14/2011	0.8453	6/14/2011	1.0678
6/15/2011	0.8524	6/15/2011	1.0573
6/16/2011	0.8482	6/16/2011	1.0548
6/17/2011	0.8485	6/17/2011	1.0616
6/20/2011	0.846	6/20/2011	1.0578
6/21/2011	0.8403	6/21/2011	1.0601
6/22/2011	0.8391	6/22/2011	1.0575
6/23/2011	0.8385	6/23/2011	1.0522
6/24/2011	0.8319	6/24/2011	1.0485
6/27/2011	0.8352	6/27/2011	1.044
6/28/2011	0.8318	6/28/2011	1.0541
6/29/2011	0.8342	6/29/2011	1.0678
6/30/2011	0.8402	6/30/2011	1.0719
7/1/2011	0.8474	7/1/2011	1.0768
7/5/2011	0.841	7/5/2011	1.0686
7/6/2011	0.839	7/6/2011	1.0696
7/7/2011	0.8443	7/7/2011	1.0774
7/8/2011	0.8361	7/8/2011	1.0753
7/11/2011	0.8354	7/11/2011	1.0654
7/12/2011	0.8302	7/12/2011	1.0592
7/13/2011	0.8182	7/13/2011	1.0752
7/14/2011	0.816	7/14/2011	1.0719
7/15/2011	0.8144	7/15/2011	1.0648
7/18/2011	0.8176	7/18/2011	1.0604
7/19/2011	0.824	7/19/2011	1.0725
7/20/2011	0.819	7/20/2011	1.0739
7/21/2011	0.8149	7/21/2011	1.0841

7/22/2011	0.8182	7/22/2011	1.0851
7/25/2011	0.8058	7/25/2011	1.0842
7/26/2011	0.8011	7/26/2011	1.095
7/27/2011	0.8014	7/27/2011	1.102
7/28/2011	0.8015	7/28/2011	1.0998
7/29/2011	0.7867	7/29/2011	1.1009
8/1/2011	0.7834	8/1/2011	1.0968
8/2/2011	0.7648	8/2/2011	1.0788
8/3/2011	0.7693	8/3/2011	1.0755
8/4/2011	0.7666	8/4/2011	1.0473
8/5/2011	0.7671	8/5/2011	1.0452
8/8/2011	0.7547	8/8/2011	1.0189
8/9/2011	0.7228	8/9/2011	1.0343
8/10/2011	0.7262	8/10/2011	1.0176
8/11/2011	0.7637	8/11/2011	1.0343
8/12/2011	0.7777	8/12/2011	1.0353
8/15/2011	0.784	8/15/2011	1.05
8/16/2011	0.7956	8/16/2011	1.0483
8/17/2011	0.79	8/17/2011	1.0549
8/18/2011	0.7936	8/18/2011	1.0386
8/19/2011	0.7855	8/19/2011	1.0406
8/22/2011	0.7899	8/22/2011	1.041
8/23/2011	0.7925	8/23/2011	1.0525
8/24/2011	0.7952	8/24/2011	1.0471
8/25/2011	0.7926	8/25/2011	1.043
8/26/2011	0.8064	8/26/2011	1.0573
8/29/2011	0.8153	8/29/2011	1.0653
8/30/2011	0.8199	8/30/2011	1.0678
8/31/2011	0.8053	8/31/2011	1.0695
9/1/2011	0.795	9/1/2011	1.0724
9/2/2011	0.7894	9/2/2011	1.0653
9/6/2011	0.8617	9/6/2011	1.0483
9/7/2011	0.8581	9/7/2011	1.0655
9/8/2011	0.8752	9/8/2011	1.0571
9/9/2011	0.8838	9/9/2011	1.0461
9/12/2011	0.8804	9/12/2011	1.0346
9/13/2011	0.8798	9/13/2011	1.0317
9/14/2011	0.876	9/14/2011	1.0274
9/15/2011	0.8692	9/15/2011	1.0327
9/16/2011	0.8765	9/16/2011	1.0359
9/19/2011	0.8812	9/19/2011	1.022
9/20/2011	0.8873	9/20/2011	1.027
9/21/2011	0.8998	9/21/2011	1.0042
9/22/2011	0.9077	9/22/2011	0.9741

9/23/2011	0.9046	9/23/2011	0.9782
9/26/2011	0.9009	9/26/2011	0.983
9/27/2011	0.8961	9/27/2011	0.9903
9/28/2011	0.9	9/28/2011	0.9779
9/29/2011	0.8975	9/29/2011	0.9776
9/30/2011	0.9075	9/30/2011	0.9657
10/3/2011	0.921	10/3/2011	0.9532
10/4/2011	0.9152	10/4/2011	0.9557
10/5/2011	0.923	10/5/2011	0.9649
10/6/2011	0.9206	10/6/2011	0.974
10/7/2011	0.9283	10/7/2011	0.9768
10/10/2011	0.9033	10/10/2011	0.9992
10/11/2011	0.9079	10/11/2011	0.9957
10/12/2011	0.8954	10/12/2011	1.0157
10/13/2011	0.8975	10/13/2011	1.0196
10/14/2011	0.8918	10/14/2011	1.0341
10/17/2011	0.8994	10/17/2011	1.0158
10/18/2011	0.8985	10/18/2011	1.0257
10/19/2011	0.9026	10/19/2011	1.0226
10/20/2011	0.8935	10/20/2011	1.0239
10/21/2011	0.8824	10/21/2011	1.0365
10/24/2011	0.8807	10/24/2011	1.0468
10/25/2011	0.878	10/25/2011	1.0426
10/26/2011	0.8806	10/26/2011	1.0402
10/27/2011	0.86	10/27/2011	1.0718
10/28/2011	0.8623	10/28/2011	1.0705
10/31/2011	0.8764	10/31/2011	1.052
11/1/2011	0.8866	11/1/2011	1.033
11/2/2011	0.8841	11/2/2011	1.0337
11/3/2011	0.8776	11/3/2011	1.0413
11/4/2011	0.8851	11/4/2011	1.0376
11/7/2011	0.9005	11/7/2011	1.0368
11/8/2011	0.8949	11/8/2011	1.0388
11/9/2011	0.9091	11/9/2011	1.0153
11/10/2011	0.9059	11/10/2011	1.0151
11/11/2011	0.9006	11/11/2011	1.0285
11/14/2011	0.907	11/14/2011	1.0201
11/15/2011	0.9156	11/15/2011	1.0181
11/16/2011	0.9196	11/16/2011	1.0079
11/17/2011	0.9216	11/17/2011	0.9993
11/18/2011	0.9167	11/18/2011	1.0003
11/21/2011	0.9168	11/21/2011	0.9844
11/22/2011	0.9136	11/22/2011	0.9835
11/23/2011	0.9201	11/23/2011	0.9684

11/25/2011	0.9308	11/25/2011	0.97
11/28/2011	0.9227	11/28/2011	0.9897
11/29/2011	0.9199	11/29/2011	1.0023
11/30/2011	0.9135	11/30/2011	1.0274
12/1/2011	0.9156	12/1/2011	1.0225
12/2/2011	0.9207	12/2/2011	1.0214
12/5/2011	0.9205	12/5/2011	1.0263
12/6/2011	0.9265	12/6/2011	1.0239
12/7/2011	0.9234	12/7/2011	1.0285
12/8/2011	0.9257	12/8/2011	1.017
12/9/2011	0.9242	12/9/2011	1.0209
12/12/2011	0.9364	12/12/2011	1.007
12/13/2011	0.9453	12/13/2011	1.0017
12/14/2011	0.9532	12/14/2011	0.9903
12/15/2011	0.94	12/15/2011	0.9916
12/16/2011	0.936	12/16/2011	0.9964
12/19/2011	0.9373	12/19/2011	0.9887
12/20/2011	0.9314	12/20/2011	1.0077
12/21/2011	0.9357	12/21/2011	1.0091
12/22/2011	0.9362	12/22/2011	1.0125
12/23/2011	0.9368	12/23/2011	1.0148
12/27/2011	0.9341	12/27/2011	1.0154
12/28/2011	0.9426	12/28/2011	1.009
12/29/2011	0.9397	12/29/2011	1.014
12/30/2011	0.9376	12/30/2011	1.022
1/3/2012	0.9321	1/3/2012	1.0369
1/4/2012	0.9414	1/4/2012	1.0365
1/5/2012	0.9529	1/5/2012	1.0247
1/6/2012	0.9549	1/6/2012	1.0226
1/9/2012	0.9497	1/9/2012	1.0238
1/10/2012	0.9488	1/10/2012	1.0314
1/11/2012	0.9542	1/11/2012	1.0307
1/12/2012	0.9438	1/12/2012	1.0338
1/13/2012	0.9523	1/13/2012	1.0319
1/17/2012	0.949	1/17/2012	1.0378
1/18/2012	0.9391	1/18/2012	1.0431
1/19/2012	0.9321	1/19/2012	1.0417
1/20/2012	0.9339	1/20/2012	1.0487
1/23/2012	0.9266	1/23/2012	1.0532
1/24/2012	0.9282	1/24/2012	1.0472
1/25/2012	0.9216	1/25/2012	1.0596
1/26/2012	0.9204	1/26/2012	1.0617
1/27/2012	0.9114	1/27/2012	1.0652
1/30/2012	0.9176	1/30/2012	1.0594

1/31/2012	0.9202	1/31/2012	1.0612
2/1/2012	0.9152	2/1/2012	1.0698
2/2/2012	0.9165	2/2/2012	1.0713
2/3/2012	0.9186	2/3/2012	1.0767
2/6/2012	0.9188	2/6/2012	1.0723
2/7/2012	0.9116	2/7/2012	1.0803
2/8/2012	0.9124	2/8/2012	1.0793
2/9/2012	0.9115	2/9/2012	1.0785
2/10/2012	0.9172	2/10/2012	1.0654
2/13/2012	0.9159	2/13/2012	1.0733
2/14/2012	0.9206	2/14/2012	1.0681
2/15/2012	0.9232	2/15/2012	1.0696
2/16/2012	0.9185	2/16/2012	1.0753
2/17/2012	0.9186	2/17/2012	1.0711
2/21/2012	0.9121	2/21/2012	1.0666
2/22/2012	0.9106	2/22/2012	1.0636
2/23/2012	0.9009	2/23/2012	1.0711
2/24/2012	0.8949	2/24/2012	1.0693
2/27/2012	0.8993	2/27/2012	1.0755
2/28/2012	0.8949	2/28/2012	1.0775
2/29/2012	0.9042	2/29/2012	1.0731
3/1/2012	0.9056	3/1/2012	1.0804
3/2/2012	0.9141	3/2/2012	1.073
3/5/2012	0.9129	3/5/2012	1.0665
3/6/2012	0.9189	3/6/2012	1.0548
3/7/2012	0.9161	3/7/2012	1.0588
3/8/2012	0.908	3/8/2012	1.0644
3/9/2012	0.919	3/9/2012	1.0571
3/12/2012	0.9164	3/12/2012	1.051
3/13/2012	0.9228	3/13/2012	1.054
3/14/2012	0.9303	3/14/2012	1.0456
3/15/2012	0.9225	3/15/2012	1.0524
3/16/2012	0.9151	3/16/2012	1.0588
3/19/2012	0.911	3/19/2012	1.0609
3/20/2012	0.9111	3/20/2012	1.0478
3/21/2012	0.9121	3/21/2012	1.0458
3/22/2012	0.9133	3/22/2012	1.0387
3/23/2012	0.9077	3/23/2012	1.0464
3/26/2012	0.9026	3/26/2012	1.0535
3/27/2012	0.9051	3/27/2012	1.0454
3/28/2012	0.9049	3/28/2012	1.0385
3/29/2012	0.9062	3/29/2012	1.0386
3/30/2012	0.9023	3/30/2012	1.035
4/2/2012	0.9033	4/2/2012	1.0421

4/3/2012	0.9097	4/3/2012	1.0332
4/4/2012	0.9158	4/4/2012	1.026
4/5/2012	0.9194	4/5/2012	1.0299
4/9/2012	0.9167	4/9/2012	1.0313
4/10/2012	0.9182	4/10/2012	1.0246
4/11/2012	0.9173	4/11/2012	1.0296
4/12/2012	0.9111	4/12/2012	1.0439
4/13/2012	0.9197	4/13/2012	1.0366
4/16/2012	0.9142	4/16/2012	1.0354
4/17/2012	0.9151	4/17/2012	1.0394
4/18/2012	0.9159	4/18/2012	1.0352
4/19/2012	0.915	4/19/2012	1.0333
4/20/2012	0.9085	4/20/2012	1.0377
4/23/2012	0.9134	4/23/2012	1.032
4/24/2012	0.9105	4/24/2012	1.0308
4/25/2012	0.9087	4/25/2012	1.0349
4/26/2012	0.9072	4/26/2012	1.0393
4/27/2012	0.9066	4/27/2012	1.0462
4/30/2012	0.9072	4/30/2012	1.043
5/1/2012	0.9078	5/1/2012	1.0331
5/2/2012	0.913	5/2/2012	1.0334
5/3/2012	0.9135	5/3/2012	1.026
5/4/2012	0.9177	5/4/2012	1.0174
5/7/2012	0.9203	5/7/2012	1.0195
5/8/2012	0.9236	5/8/2012	1.0118
5/9/2012	0.928	5/9/2012	1.0052
5/10/2012	0.9279	5/10/2012	1.0086
5/11/2012	0.9294	5/11/2012	1.0018
5/14/2012	0.9362	5/14/2012	0.9957
5/15/2012	0.9433	5/15/2012	0.9929
5/16/2012	0.9443	5/16/2012	0.9913
5/17/2012	0.9458	5/17/2012	0.9892
5/18/2012	0.9401	5/18/2012	0.9831
5/21/2012	0.9373	5/21/2012	0.991
5/22/2012	0.9466	5/22/2012	0.9808
5/23/2012	0.9544	5/23/2012	0.9753
5/24/2012	0.9585	5/24/2012	0.976
5/25/2012	0.9596	5/25/2012	0.9754
5/29/2012	0.9609	5/29/2012	0.984
5/30/2012	0.971	5/30/2012	0.9705
5/31/2012	0.9714	5/31/2012	0.9726
6/1/2012	0.9667	6/1/2012	0.9685
6/4/2012	0.961	6/4/2012	0.9726
6/5/2012	0.9643	6/5/2012	0.9741

6/6/2012	0.9543	6/6/2012	0.9929
6/7/2012	0.956	6/7/2012	0.9891
6/8/2012	0.9595	6/8/2012	0.9914
6/11/2012	0.962	6/11/2012	0.9862
6/12/2012	0.9604	6/12/2012	0.9955
6/13/2012	0.956	6/13/2012	0.9931
6/14/2012	0.9505	6/14/2012	1.0023
6/15/2012	0.9484	6/15/2012	1.0077
6/18/2012	0.9552	6/18/2012	1.0116
6/19/2012	0.9464	6/19/2012	1.019
6/20/2012	0.9454	6/20/2012	1.0196
6/21/2012	0.9569	6/21/2012	1.0037
6/22/2012	0.9552	6/22/2012	1.0065
6/25/2012	0.9604	6/25/2012	1.0008
6/26/2012	0.9613	6/26/2012	1.0063
6/27/2012	0.9631	6/27/2012	1.0076
6/28/2012	0.965	6/28/2012	1.004
6/29/2012	0.9492	6/29/2012	1.0247
7/2/2012	0.9544	7/2/2012	1.0247
7/3/2012	0.9524	7/3/2012	1.028
7/5/2012	0.9692	7/5/2012	1.0285
7/6/2012	0.9767	7/6/2012	1.0211
7/9/2012	0.9749	7/9/2012	1.0204
7/10/2012	0.9801	7/10/2012	1.0189
7/11/2012	0.981	7/11/2012	1.0248
7/12/2012	0.9838	7/12/2012	1.0138
7/13/2012	0.9805	7/13/2012	1.0225
7/16/2012	0.978	7/16/2012	1.0246
7/17/2012	0.977	7/17/2012	1.031
7/18/2012	0.9778	7/18/2012	1.0364
7/19/2012	0.9775	7/19/2012	1.0425
7/20/2012	0.9872	7/20/2012	1.0377
7/23/2012	0.9892	7/23/2012	1.0279
7/24/2012	0.9954	7/24/2012	1.0226
7/25/2012	0.988	7/25/2012	1.0314
7/26/2012	0.9777	7/26/2012	1.039
7/27/2012	0.9749	7/27/2012	1.0474
7/30/2012	0.9802	7/30/2012	1.0498
7/31/2012	0.9762	7/31/2012	1.05
8/1/2012	0.9827	8/1/2012	1.0458
8/2/2012	0.9865	8/2/2012	1.0457
8/3/2012	0.9704	8/3/2012	1.056
8/6/2012	0.9682	8/6/2012	1.0566
8/7/2012	0.9686	8/7/2012	1.0554

8/8/2012	0.9715	8/8/2012	1.0567
8/9/2012	0.9763	8/9/2012	1.0577
8/10/2012	0.977	8/10/2012	1.0572
8/13/2012	0.9738	8/13/2012	1.052
8/14/2012	0.9747	8/14/2012	1.0489
8/15/2012	0.9773	8/15/2012	1.0502
8/16/2012	0.972	8/16/2012	1.051
8/17/2012	0.9735	8/17/2012	1.0417
8/20/2012	0.9728	8/20/2012	1.0445
8/21/2012	0.9625	8/21/2012	1.0486
8/22/2012	0.9589	8/22/2012	1.0502
8/23/2012	0.9554	8/23/2012	1.0438
8/24/2012	0.9594	8/24/2012	1.0405
8/27/2012	0.9608	8/27/2012	1.0366
8/28/2012	0.9556	8/28/2012	1.0376
8/29/2012	0.9582	8/29/2012	1.035
8/30/2012	0.9602	8/30/2012	1.0287
8/31/2012	0.9546	8/31/2012	1.0328
9/4/2012	0.956	9/4/2012	1.0221
9/5/2012	0.9553	9/5/2012	1.0193
9/6/2012	0.9534	9/6/2012	1.0278
9/7/2012	0.944	9/7/2012	1.0385
9/10/2012	0.9458	9/10/2012	1.0333
9/11/2012	0.9389	9/11/2012	1.0431
9/12/2012	0.9369	9/12/2012	1.0465
9/13/2012	0.9355	9/13/2012	1.0546
9/14/2012	0.9271	9/14/2012	1.0546
9/17/2012	0.927	9/17/2012	1.0471
9/18/2012	0.9286	9/18/2012	1.0448
9/19/2012	0.9271	9/19/2012	1.0477
9/20/2012	0.933	9/20/2012	1.0435
9/21/2012	0.9323	9/21/2012	1.0451
9/24/2012	0.9362	9/24/2012	1.0424
9/25/2012	0.9373	9/25/2012	1.0383
9/26/2012	0.9392	9/26/2012	1.0369
9/27/2012	0.9368	9/27/2012	1.0445
9/28/2012	0.9403	9/28/2012	1.0378
10/1/2012	0.9379	10/1/2012	1.0358
10/2/2012	0.9358	10/2/2012	1.0265
10/3/2012	0.9381	10/3/2012	1.0211
10/4/2012	0.9303	10/4/2012	1.0241
10/5/2012	0.9295	10/5/2012	1.0169
10/8/2012	0.9331	10/8/2012	1.019
10/9/2012	0.9401	10/9/2012	1.0196

10/10/2012	0.9386	10/10/2012	1.0236
10/11/2012	0.9346	10/11/2012	1.0262
10/12/2012	0.9327	10/12/2012	1.0232
10/15/2012	0.9329	10/15/2012	1.0254
10/16/2012	0.9256	10/16/2012	1.0277
10/17/2012	0.9221	10/17/2012	1.0376
10/18/2012	0.9245	10/18/2012	1.0364
10/19/2012	0.9282	10/19/2012	1.0324
10/22/2012	0.9267	10/22/2012	1.0319
10/23/2012	0.9323	10/23/2012	1.026
10/24/2012	0.932	10/24/2012	1.0357
10/25/2012	0.9352	10/25/2012	1.0334
10/26/2012	0.9348	10/26/2012	1.0366
10/29/2012	0.9363	10/29/2012	1.0328
10/30/2012	0.9321	10/30/2012	1.0357
10/31/2012	0.9314	10/31/2012	1.0376
11/1/2012	0.9317	11/1/2012	1.0397
11/2/2012	0.9402	11/2/2012	1.0334
11/5/2012	0.9432	11/5/2012	1.036
11/6/2012	0.9424	11/6/2012	1.043
11/7/2012	0.9452	11/7/2012	1.0407
11/8/2012	0.9455	11/8/2012	1.0402
11/9/2012	0.9484	11/9/2012	1.0382
11/12/2012	0.9485	11/12/2012	1.0424
11/13/2012	0.9475	11/13/2012	1.0434
11/14/2012	0.9453	11/14/2012	1.0368
11/15/2012	0.942	11/15/2012	1.0328
11/16/2012	0.9452	11/16/2012	1.0341
11/19/2012	0.94	11/19/2012	1.0409
11/20/2012	0.9397	11/20/2012	1.0384
11/21/2012	0.9386	11/21/2012	1.0365
11/23/2012	0.9276	11/23/2012	1.0458
11/26/2012	0.9276	11/26/2012	1.0462
11/27/2012	0.931	11/27/2012	1.0446
11/28/2012	0.9298	11/28/2012	1.0476
11/29/2012	0.9275	11/29/2012	1.0432
11/30/2012	0.9282	11/30/2012	1.0425
12/3/2012	0.9255	12/3/2012	1.0417
12/4/2012	0.9262	12/4/2012	1.0468
12/5/2012	0.9263	12/5/2012	1.0452
12/6/2012	0.932	12/6/2012	1.0485
12/7/2012	0.9342	12/7/2012	1.0488
12/10/2012	0.933	12/10/2012	1.0484
12/11/2012	0.9323	12/11/2012	1.0524

12/12/2012	0.9258	12/12/2012	1.0554
12/13/2012	0.9238	12/13/2012	1.0522
12/14/2012	0.9176	12/14/2012	1.056
12/17/2012	0.9175	12/17/2012	1.0552
12/18/2012	0.9129	12/18/2012	1.0532
12/19/2012	0.913	12/19/2012	1.0478
12/20/2012	0.9114	12/20/2012	1.0482
12/21/2012	0.9162	12/21/2012	1.0403
12/24/2012	0.9154	12/24/2012	1.0358
12/26/2012	0.9131	12/26/2012	1.0376
12/27/2012	0.9131	12/27/2012	1.0372
12/28/2012	0.9131	12/28/2012	1.0367
12/31/2012	0.9154	12/31/2012	1.0394
1/2/2013	0.918	1/2/2013	1.0499
1/3/2013	0.9265	1/3/2013	1.0468
1/4/2013	0.9242	1/4/2013	1.0478
1/7/2013	0.9211	1/7/2013	1.0499
1/8/2013	0.9236	1/8/2013	1.05
1/9/2013	0.9252	1/9/2013	1.0506
1/10/2013	0.9146	1/10/2013	1.0592
1/11/2013	0.9131	1/11/2013	1.0538
1/14/2013	0.9218	1/14/2013	1.0565
1/15/2013	0.9314	1/15/2013	1.0561
1/16/2013	0.9308	1/16/2013	1.0567
1/17/2013	0.9324	1/17/2013	1.0541
1/18/2013	0.9345	1/18/2013	1.0509
1/22/2013	0.929	1/22/2013	1.0566
1/23/2013	0.929	1/23/2013	1.0551
1/24/2013	0.9287	1/24/2013	1.0455
1/25/2013	0.926	1/25/2013	1.0425
1/28/2013	0.926	1/28/2013	1.0415
1/29/2013	0.9215	1/29/2013	1.047
1/30/2013	0.9109	1/30/2013	1.0415
1/31/2013	0.9102	1/31/2013	1.0426
2/1/2013	0.9069	2/1/2013	1.0403
2/4/2013	0.9078	2/4/2013	1.0433
2/5/2013	0.908	2/5/2013	1.0386
2/6/2013	0.9098	2/6/2013	1.0322
2/7/2013	0.9182	2/7/2013	1.0281
2/8/2013	0.9163	2/8/2013	1.0321
2/11/2013	0.92	2/11/2013	1.0249
2/12/2013	0.9168	2/12/2013	1.0304
2/13/2013	0.9171	2/13/2013	1.0347
2/14/2013	0.9213	2/14/2013	1.0354

2/15/2013	0.9214	2/15/2013	1.0303
2/19/2013	0.9221	2/19/2013	1.0352
2/20/2013	0.927	2/20/2013	1.0255
2/21/2013	0.9311	2/21/2013	1.0243
2/22/2013	0.9295	2/22/2013	1.0325
2/25/2013	0.9311	2/25/2013	1.0263
2/26/2013	0.9321	2/26/2013	1.0227
2/27/2013	0.9292	2/27/2013	1.023
2/28/2013	0.9359	2/28/2013	1.0214
3/1/2013	0.9433	3/1/2013	1.0201
3/4/2013	0.9406	3/4/2013	1.0192
3/5/2013	0.9407	3/5/2013	1.0253
3/6/2013	0.9479	3/6/2013	1.0232
3/7/2013	0.9423	3/7/2013	1.0267
3/8/2013	0.9517	3/8/2013	1.0233
3/11/2013	0.9471	3/11/2013	1.0281
3/12/2013	0.9468	3/12/2013	1.032
3/13/2013	0.9525	3/13/2013	1.0293
3/14/2013	0.9473	3/14/2013	1.038
3/15/2013	0.939	3/15/2013	1.0407
3/18/2013	0.946	3/18/2013	1.0401
3/19/2013	0.9467	3/19/2013	1.0369
3/20/2013	0.9448	3/20/2013	1.0372
3/21/2013	0.9461	3/21/2013	1.0437
3/22/2013	0.9404	3/22/2013	1.0443
3/25/2013	0.9485	3/25/2013	1.0459
3/26/2013	0.948	3/26/2013	1.0483
3/27/2013	0.9537	3/27/2013	1.0442
3/28/2013	0.9494	3/28/2013	1.0408
4/1/2013	0.9463	4/1/2013	1.0421
4/2/2013	0.9486	4/2/2013	1.0446
4/3/2013	0.9448	4/3/2013	1.0458
4/4/2013	0.9396	4/4/2013	1.0428
4/5/2013	0.9343	4/5/2013	1.0388
4/8/2013	0.9345	4/8/2013	1.0407
4/9/2013	0.9321	4/9/2013	1.0484
4/10/2013	0.9325	4/10/2013	1.054
4/11/2013	0.9304	4/11/2013	1.0544
4/12/2013	0.9272	4/12/2013	1.0499
4/15/2013	0.9311	4/15/2013	1.0311
4/16/2013	0.9226	4/16/2013	1.0389
4/17/2013	0.9325	4/17/2013	1.0296
4/18/2013	0.9325	4/18/2013	1.0296
4/19/2013	0.9336	4/19/2013	1.0275

4/22/2013	0.9341	4/22/2013	1.0271
4/23/2013	0.9452	4/23/2013	1.0256
4/24/2013	0.9467	4/24/2013	1.0275
4/25/2013	0.9447	4/25/2013	1.029
4/26/2013	0.9426	4/26/2013	1.0278
4/29/2013	0.9365	4/29/2013	1.0351
4/30/2013	0.9291	4/30/2013	1.037
5/1/2013	0.9271	5/1/2013	1.0277
5/2/2013	0.9348	5/2/2013	1.0244
5/3/2013	0.935	5/3/2013	1.0314
5/6/2013	0.9382	5/6/2013	1.0251
5/7/2013	0.9401	5/7/2013	1.0182
5/8/2013	0.9353	5/8/2013	1.0167
5/9/2013	0.9482	5/9/2013	1.0091
5/10/2013	0.9569	5/10/2013	1.0018
5/13/2013	0.9574	5/13/2013	0.9951
5/14/2013	0.9666	5/14/2013	0.9888
5/15/2013	0.9647	5/15/2013	0.9897
5/16/2013	0.9645	5/16/2013	0.9808
5/17/2013	0.9722	5/17/2013	0.9732
5/20/2013	0.9669	5/20/2013	0.9805
5/21/2013	0.97	5/21/2013	0.9805
5/22/2013	0.9781	5/22/2013	0.9696
5/23/2013	0.9686	5/23/2013	0.9747
5/24/2013	0.9606	5/24/2013	0.9652
5/28/2013	0.9768	5/28/2013	0.9614
5/29/2013	0.9619	5/29/2013	0.9633
5/30/2013	0.9529	5/30/2013	0.9658
5/31/2013	0.9549	5/31/2013	0.957
6/3/2013	0.947	6/3/2013	0.9764
6/4/2013	0.9469	6/4/2013	0.9647
6/5/2013	0.9418	6/5/2013	0.9537
6/6/2013	0.929	6/6/2013	0.9601
6/7/2013	0.9357	6/7/2013	0.9498
6/10/2013	0.9335	6/10/2013	0.9462
6/11/2013	0.9244	6/11/2013	0.9435
6/12/2013	0.9203	6/12/2013	0.9481
6/13/2013	0.9217	6/13/2013	0.9636
6/14/2013	0.9208	6/14/2013	0.9574
6/17/2013	0.9225	6/17/2013	0.9545
6/18/2013	0.9196	6/18/2013	0.9479
6/19/2013	0.9281	6/19/2013	0.9303
6/20/2013	0.9273	6/20/2013	0.9195
6/21/2013	0.9344	6/21/2013	0.9217

6/24/2013	0.9333	6/24/2013	0.9248
6/25/2013	0.9375	6/25/2013	0.9253
6/26/2013	0.9428	6/26/2013	0.9276
6/27/2013	0.9449	6/27/2013	0.9275
6/28/2013	0.9447	6/28/2013	0.9136
7/1/2013	0.9452	7/1/2013	0.9237
7/2/2013	0.9504	7/2/2013	0.9145
7/3/2013	0.9465	7/3/2013	0.9084
7/5/2013	0.9638	7/5/2013	0.9064
7/8/2013	0.9635	7/8/2013	0.9127
7/9/2013	0.9726	7/9/2013	0.9175
7/10/2013	0.9583	7/10/2013	0.9163
7/11/2013	0.9469	7/11/2013	0.9185
7/12/2013	0.9464	7/12/2013	0.9047
7/15/2013	0.9481	7/15/2013	0.9092
7/16/2013	0.9389	7/16/2013	0.925
7/17/2013	0.9406	7/17/2013	0.9234
7/18/2013	0.9445	7/18/2013	0.9164
7/19/2013	0.9411	7/19/2013	0.9174
7/22/2013	0.9361	7/22/2013	0.9245
7/23/2013	0.9346	7/23/2013	0.9293
7/24/2013	0.9373	7/24/2013	0.9166
7/25/2013	0.9299	7/25/2013	0.9242
7/26/2013	0.9281	7/26/2013	0.9262
7/29/2013	0.9309	7/29/2013	0.9203
7/30/2013	0.9296	7/30/2013	0.9065
7/31/2013	0.9261	7/31/2013	0.8984
8/1/2013	0.9364	8/1/2013	0.8926
8/2/2013	0.9294	8/2/2013	0.8901
8/5/2013	0.9274	8/5/2013	0.8923
8/6/2013	0.9256	8/6/2013	0.8984
8/7/2013	0.9217	8/7/2013	0.8994
8/8/2013	0.9202	8/8/2013	0.9097
8/9/2013	0.9227	8/9/2013	0.9188
8/12/2013	0.9254	8/12/2013	0.9146
8/13/2013	0.9329	8/13/2013	0.911
8/14/2013	0.9353	8/14/2013	0.9122
8/15/2013	0.926	8/15/2013	0.914
8/16/2013	0.9264	8/16/2013	0.9181
8/19/2013	0.9239	8/19/2013	0.9112
8/20/2013	0.9171	8/20/2013	0.907
8/21/2013	0.9221	8/21/2013	0.8974
8/22/2013	0.9229	8/22/2013	0.9001
8/23/2013	0.9215	8/23/2013	0.9024

8/26/2013	0.9229	8/26/2013	0.9027
8/27/2013	0.9174	8/27/2013	0.8982
8/28/2013	0.9219	8/28/2013	0.8938
8/29/2013	0.9308	8/29/2013	0.8929
8/30/2013	0.9295	8/30/2013	0.8902
9/3/2013	0.9364	9/3/2013	0.9056
9/4/2013	0.935	9/4/2013	0.9171
9/5/2013	0.9448	9/5/2013	0.9123
9/6/2013	0.9376	9/6/2013	0.9181
9/9/2013	0.9322	9/9/2013	0.9225
9/10/2013	0.9347	9/10/2013	0.9308
9/11/2013	0.9301	9/11/2013	0.9326
9/12/2013	0.9304	9/12/2013	0.9269
9/13/2013	0.9292	9/13/2013	0.9244
9/16/2013	0.9271	9/16/2013	0.9317
9/17/2013	0.926	9/17/2013	0.9351
9/18/2013	0.912	9/18/2013	0.9515
9/19/2013	0.9103	9/19/2013	0.9439
9/20/2013	0.9105	9/20/2013	0.9397
9/23/2013	0.9108	9/23/2013	0.9425
9/24/2013	0.9125	9/24/2013	0.9392
9/25/2013	0.9092	9/25/2013	0.9366
9/26/2013	0.9102	9/26/2013	0.9355
9/27/2013	0.9059	9/27/2013	0.9313
9/30/2013	0.9046	9/30/2013	0.9321
10/1/2013	0.9053	10/1/2013	0.9395
10/2/2013	0.9025	10/2/2013	0.9386
10/3/2013	0.8991	10/3/2013	0.9393
10/4/2013	0.9071	10/4/2013	0.9428
10/7/2013	0.9027	10/7/2013	0.9428
10/8/2013	0.9037	10/8/2013	0.9423
10/9/2013	0.9101	10/9/2013	0.9443
10/10/2013	0.9114	10/10/2013	0.9451
10/11/2013	0.9116	10/11/2013	0.9464
10/14/2013	0.9102	10/14/2013	0.9487
10/15/2013	0.9125	10/15/2013	0.9526
10/16/2013	0.9131	10/16/2013	0.9548
10/17/2013	0.9022	10/17/2013	0.9632
10/18/2013	0.9016	10/18/2013	0.967
10/21/2013	0.9019	10/21/2013	0.9654
10/22/2013	0.8946	10/22/2013	0.971
10/23/2013	0.8922	10/23/2013	0.962
10/24/2013	0.8922	10/24/2013	0.962
10/25/2013	0.8922	10/25/2013	0.9579

10/28/2013	0.8955	10/28/2013	0.9572
10/29/2013	0.8988	10/29/2013	0.9478
10/30/2013	0.8992	10/30/2013	0.9484
10/31/2013	0.9066	10/31/2013	0.9453
11/1/2013	0.9118	11/1/2013	0.9437
11/4/2013	0.9096	11/4/2013	0.9509
11/5/2013	0.9133	11/5/2013	0.9502
11/6/2013	0.9119	11/6/2013	0.9525
11/7/2013	0.9158	11/7/2013	0.9452
11/8/2013	0.9214	11/8/2013	0.9383
11/11/2013	0.9193	11/11/2013	0.9357
11/12/2013	0.9174	11/12/2013	0.9301
11/13/2013	0.913	11/13/2013	0.9359
11/14/2013	0.9162	11/14/2013	0.9314
11/15/2013	0.9146	11/15/2013	0.9372
11/18/2013	0.9128	11/18/2013	0.9372
11/19/2013	0.9108	11/19/2013	0.9429
11/20/2013	0.916	11/20/2013	0.9334
11/21/2013	0.9129	11/21/2013	0.9231
11/22/2013	0.9068	11/22/2013	0.9169
11/25/2013	0.9117	11/25/2013	0.9137
11/26/2013	0.9063	11/26/2013	0.9124
11/27/2013	0.9074	11/27/2013	0.908
11/29/2013	0.9061	11/29/2013	0.911
12/2/2013	0.9085	12/2/2013	0.9103
12/3/2013	0.9042	12/3/2013	0.9134
12/4/2013	0.9023	12/4/2013	0.9025
12/5/2013	0.8965	12/5/2013	0.9062
12/6/2013	0.8921	12/6/2013	0.9102
12/9/2013	0.8901	12/9/2013	0.9105
12/10/2013	0.8873	12/10/2013	0.9147
12/11/2013	0.8864	12/11/2013	0.9046
12/12/2013	0.8891	12/12/2013	0.8935
12/13/2013	0.8891	12/13/2013	0.8967
12/16/2013	0.8869	12/16/2013	0.8947
12/17/2013	0.8849	12/17/2013	0.8898
12/18/2013	0.8936	12/18/2013	0.8858
12/19/2013	0.8976	12/19/2013	0.8862
12/20/2013	0.8958	12/20/2013	0.8921
12/23/2013	0.8939	12/23/2013	0.8936
12/24/2013	0.8957	12/24/2013	0.8915
12/26/2013	0.8964	12/26/2013	0.8894
12/27/2013	0.8915	12/27/2013	0.8868
12/30/2013	0.8877	12/30/2013	0.8902

12/31/2013	0.8923	12/31/2013	0.8917
1/2/2014	0.8988	1/2/2014	0.8911
1/3/2014	0.9052	1/3/2014	0.8946
1/6/2014	0.904	1/6/2014	0.8965
1/7/2014	0.9089	1/7/2014	0.8927
1/8/2014	0.9111	1/8/2014	0.8898
1/9/2014	0.907	1/9/2014	0.8896
1/10/2014	0.9025	1/10/2014	0.8993
1/13/2014	0.8989	1/13/2014	0.9053
1/14/2014	0.9024	1/14/2014	0.8962
1/15/2014	0.9083	1/15/2014	0.8911
1/16/2014	0.9046	1/16/2014	0.882
1/17/2014	0.9099	1/17/2014	0.8779
1/21/2014	0.9099	1/21/2014	0.8807
1/22/2014	0.9114	1/22/2014	0.8846
1/23/2014	0.8973	1/23/2014	0.8769
1/24/2014	0.894	1/24/2014	0.8683
1/27/2014	0.8963	1/27/2014	0.8731
1/28/2014	0.8972	1/28/2014	0.8774
1/29/2014	0.8943	1/29/2014	0.8738
1/30/2014	0.9024	1/30/2014	0.879
1/31/2014	0.9059	1/31/2014	0.8748
2/3/2014	0.9005	2/3/2014	0.8754
2/4/2014	0.9036	2/4/2014	0.8925
2/5/2014	0.9036	2/5/2014	0.8907
2/6/2014	0.9008	2/6/2014	0.8957
2/7/2014	0.8976	2/7/2014	0.8955
2/10/2014	0.8968	2/10/2014	0.8949
2/11/2014	0.8982	2/11/2014	0.9036
2/12/2014	0.9004	2/12/2014	0.9023
2/13/2014	0.8933	2/13/2014	0.8978
2/14/2014	0.8923	2/14/2014	0.9028
2/18/2014	0.888	2/18/2014	0.9025
2/19/2014	0.8885	2/19/2014	0.9002
2/20/2014	0.8892	2/20/2014	0.9006
2/21/2014	0.8876	2/21/2014	0.897
2/24/2014	0.8886	2/24/2014	0.903
2/25/2014	0.8867	2/25/2014	0.9013
2/26/2014	0.8905	2/26/2014	0.8963
2/27/2014	0.8882	2/27/2014	0.8964
2/28/2014	0.8797	2/28/2014	0.8927
3/3/2014	0.883	3/3/2014	0.8933
3/4/2014	0.8872	3/4/2014	0.8949
3/5/2014	0.8872	3/5/2014	0.8984

3/6/2014	0.8804	3/6/2014	0.9088
3/7/2014	0.8779	3/7/2014	0.9066
3/10/2014	0.8776	3/10/2014	0.9019
3/11/2014	0.8781	3/11/2014	0.8974
3/12/2014	0.8738	3/12/2014	0.8984
3/13/2014	0.8744	3/13/2014	0.9025
3/14/2014	0.8722	3/14/2014	0.9027
3/17/2014	0.8731	3/17/2014	0.9083
3/18/2014	0.8732	3/18/2014	0.9123
3/19/2014	0.8808	3/19/2014	0.9039
3/20/2014	0.8837	3/20/2014	0.904
3/21/2014	0.8819	3/21/2014	0.9085
3/24/2014	0.8807	3/24/2014	0.9131
3/25/2014	0.8826	3/25/2014	0.9166
3/26/2014	0.885	3/26/2014	0.9225
3/27/2014	0.8863	3/27/2014	0.9263
3/28/2014	0.8865	3/28/2014	0.9244
3/31/2014	0.8843	3/31/2014	0.9266
4/1/2014	0.8833	4/1/2014	0.9245
4/2/2014	0.8864	4/2/2014	0.9243
4/3/2014	0.8908	4/3/2014	0.9227
4/4/2014	0.8924	4/4/2014	0.9292
4/7/2014	0.8878	4/7/2014	0.927
4/8/2014	0.8831	4/8/2014	0.9355
4/9/2014	0.8796	4/9/2014	0.9386
4/10/2014	0.8764	4/10/2014	0.9412
4/11/2014	0.8759	4/11/2014	0.939
4/14/2014	0.8796	4/14/2014	0.942
4/15/2014	0.8802	4/15/2014	0.9361
4/16/2014	0.8817	4/16/2014	0.9369
4/17/2014	0.883	4/17/2014	0.9335
4/21/2014	0.885	4/21/2014	0.9326
4/22/2014	0.8849	4/22/2014	0.9364
4/23/2014	0.8832	4/23/2014	0.9291
4/24/2014	0.8816	4/24/2014	0.9261
4/25/2014	0.8816	4/25/2014	0.927
4/28/2014	0.8801	4/28/2014	0.9256
4/29/2014	0.8833	4/29/2014	0.9268
4/30/2014	0.8803	4/30/2014	0.9282
5/1/2014	0.8791	5/1/2014	0.9269
5/2/2014	0.878	5/2/2014	0.9273
5/5/2014	0.8777	5/5/2014	0.9269
5/6/2014	0.8741	5/6/2014	0.935
5/7/2014	0.8762	5/7/2014	0.9325

5/8/2014	0.88	5/8/2014	0.9372
5/9/2014	0.8861	5/9/2014	0.9359
5/12/2014	0.8876	5/12/2014	0.936
5/13/2014	0.89	5/13/2014	0.9356
5/14/2014	0.8896	5/14/2014	0.9376
5/15/2014	0.8907	5/15/2014	0.9355
5/16/2014	0.8926	5/16/2014	0.936
5/19/2014	0.8921	5/19/2014	0.9328
5/20/2014	0.8918	5/20/2014	0.9242
5/21/2014	0.8905	5/21/2014	0.925
5/22/2014	0.894	5/22/2014	0.9223
5/23/2014	0.8958	5/23/2014	0.9226
5/27/2014	0.8965	5/27/2014	0.9257
5/28/2014	0.8983	5/28/2014	0.9234
5/29/2014	0.8977	5/29/2014	0.9302
5/30/2014	0.8953	5/30/2014	0.9306
6/2/2014	0.8986	6/2/2014	0.9244
6/3/2014	0.8962	6/3/2014	0.9263
6/4/2014	0.897	6/4/2014	0.9277
6/5/2014	0.8911	6/5/2014	0.9338
6/6/2014	0.8936	6/6/2014	0.933
6/9/2014	0.897	6/9/2014	0.9353
6/10/2014	0.899	6/10/2014	0.9372
6/11/2014	0.8998	6/11/2014	0.9384
6/12/2014	0.8982	6/12/2014	0.9423
6/13/2014	0.9001	6/13/2014	0.9401
6/16/2014	0.8972	6/16/2014	0.9398
6/17/2014	0.8993	6/17/2014	0.9333
6/18/2014	0.8954	6/18/2014	0.9409
6/19/2014	0.8939	6/19/2014	0.9399
6/20/2014	0.8949	6/20/2014	0.9385
6/23/2014	0.8942	6/23/2014	0.9417
6/24/2014	0.8936	6/24/2014	0.9366
6/25/2014	0.8926	6/25/2014	0.9402
6/26/2014	0.8934	6/26/2014	0.9413
6/27/2014	0.8908	6/27/2014	0.9423
6/30/2014	0.8867	6/30/2014	0.943
7/1/2014	0.8875	7/1/2014	0.9497
7/2/2014	0.8888	7/2/2014	0.9437
7/3/2014	0.893	7/3/2014	0.9345
7/7/2014	0.8933	7/7/2014	0.9371
7/8/2014	0.8929	7/8/2014	0.9398
7/9/2014	0.8907	7/9/2014	0.9407
7/10/2014	0.8922	7/10/2014	0.9389

7/11/2014	0.8917	7/11/2014	0.9386
7/14/2014	0.8918	7/14/2014	0.9391
7/15/2014	0.8956	7/15/2014	0.9372
7/16/2014	0.898	7/16/2014	0.9366
7/17/2014	0.8971	7/17/2014	0.935
7/18/2014	0.8981	7/18/2014	0.9395
7/21/2014	0.8979	7/21/2014	0.9374
7/22/2014	0.9021	7/22/2014	0.9391
7/23/2014	0.9022	7/23/2014	0.9455
7/24/2014	0.9024	7/24/2014	0.9418
7/25/2014	0.9046	7/25/2014	0.9397
7/28/2014	0.9039	7/28/2014	0.9405
7/29/2014	0.9069	7/29/2014	0.9381
7/30/2014	0.9086	7/30/2014	0.9329
7/31/2014	0.9086	7/31/2014	0.9294
8/1/2014	0.9059	8/1/2014	0.9306
8/4/2014	0.9065	8/4/2014	0.9331
8/5/2014	0.9091	8/5/2014	0.9303
8/6/2014	0.9074	8/6/2014	0.9353
8/7/2014	0.9087	8/7/2014	0.927
8/8/2014	0.9055	8/8/2014	0.9276
8/11/2014	0.9063	8/11/2014	0.926
8/12/2014	0.9072	8/12/2014	0.9268
8/13/2014	0.9073	8/13/2014	0.9304
8/14/2014	0.9063	8/14/2014	0.9319
8/15/2014	0.9024	8/15/2014	0.932
8/18/2014	0.9063	8/18/2014	0.9324
8/19/2014	0.9091	8/19/2014	0.93
8/20/2014	0.9133	8/20/2014	0.9285
8/21/2014	0.9114	8/21/2014	0.93
8/22/2014	0.9136	8/22/2014	0.9312
8/25/2014	0.9152	8/25/2014	0.9296
8/26/2014	0.9172	8/26/2014	0.9301
8/27/2014	0.9147	8/27/2014	0.9335
8/28/2014	0.9149	8/28/2014	0.935
8/29/2014	0.9179	8/29/2014	0.934
9/2/2014	0.9188	9/2/2014	0.9276
9/3/2014	0.9176	9/3/2014	0.9344
9/4/2014	0.9317	9/4/2014	0.9351
9/5/2014	0.9307	9/5/2014	0.9372
9/8/2014	0.9353	9/8/2014	0.9278
9/9/2014	0.9327	9/9/2014	0.9201
9/10/2014	0.9365	9/10/2014	0.9161
9/11/2014	0.9359	9/11/2014	0.9097

9/12/2014	0.9334	9/12/2014	0.9039
9/15/2014	0.9351	9/15/2014	0.9027
9/16/2014	0.9324	9/16/2014	0.9088
9/17/2014	0.941	9/17/2014	0.8961
9/18/2014	0.9334	9/18/2014	0.8989
9/19/2014	0.9408	9/19/2014	0.8922
9/22/2014	0.9398	9/22/2014	0.8869
9/23/2014	0.9395	9/23/2014	0.8839
9/24/2014	0.9453	9/24/2014	0.8881
9/25/2014	0.9465	9/25/2014	0.8783
9/26/2014	0.9513	9/26/2014	0.8759
9/29/2014	0.9511	9/29/2014	0.8716
9/30/2014	0.9547	9/30/2014	0.8748
10/1/2014	0.9558	10/1/2014	0.8737
10/2/2014	0.9537	10/2/2014	0.8799
10/3/2014	0.967	10/3/2014	0.8675
10/6/2014	0.9582	10/6/2014	0.876
10/7/2014	0.9567	10/7/2014	0.8814
10/8/2014	0.9516	10/8/2014	0.8835
10/9/2014	0.9543	10/9/2014	0.8776
10/10/2014	0.9571	10/10/2014	0.8685
10/13/2014	0.9482	10/13/2014	0.8769
10/14/2014	0.9534	10/14/2014	0.8711
10/15/2014	0.9398	10/15/2014	0.8827
10/16/2014	0.9423	10/16/2014	0.8754
10/17/2014	0.9464	10/17/2014	0.8748
10/20/2014	0.9427	10/20/2014	0.8783
10/21/2014	0.9491	10/21/2014	0.8781
10/22/2014	0.9536	10/22/2014	0.8777
10/23/2014	0.954	10/23/2014	0.8757
10/24/2014	0.952	10/24/2014	0.8797
10/27/2014	0.9493	10/27/2014	0.88
10/28/2014	0.9471	10/28/2014	0.8854
10/29/2014	0.9547	10/29/2014	0.8796
10/30/2014	0.9558	10/30/2014	0.8832
10/31/2014	0.9626	10/31/2014	0.8797
11/3/2014	0.9658	11/3/2014	0.8681
11/4/2014	0.96	11/4/2014	0.8735
11/5/2014	0.9638	11/5/2014	0.8591
11/6/2014	0.9731	11/6/2014	0.8557
11/7/2014	0.9656	11/7/2014	0.863
11/10/2014	0.9679	11/10/2014	0.862
11/11/2014	0.9646	11/11/2014	0.8684
11/12/2014	0.9662	11/12/2014	0.8714

11/13/2014	0.9635	11/13/2014	0.8715
11/14/2014	0.9591	11/14/2014	0.8741
11/17/2014	0.9648	11/17/2014	0.8708
11/18/2014	0.9581	11/18/2014	0.8719
11/19/2014	0.9569	11/19/2014	0.8613
11/20/2014	0.9582	11/20/2014	0.8621
11/21/2014	0.9692	11/21/2014	0.8666
11/24/2014	0.9665	11/24/2014	0.8616
11/25/2014	0.9641	11/25/2014	0.8525
11/26/2014	0.9611	11/26/2014	0.8541
11/28/2014	0.9655	11/28/2014	0.8509
12/1/2014	0.9645	12/1/2014	0.849
12/2/2014	0.9719	12/2/2014	0.8438
12/3/2014	0.9774	12/3/2014	0.8404
12/4/2014	0.9712	12/4/2014	0.8383
12/5/2014	0.9783	12/5/2014	0.8323
12/8/2014	0.9762	12/8/2014	0.8292
12/9/2014	0.9712	12/9/2014	0.8294
12/10/2014	0.9663	12/10/2014	0.8319
12/11/2014	0.9678	12/11/2014	0.8272
12/12/2014	0.964	12/12/2014	0.8244
12/15/2014	0.9653	12/15/2014	0.8211
12/16/2014	0.9599	12/16/2014	0.822
12/17/2014	0.9727	12/17/2014	0.8124
12/18/2014	0.9797	12/18/2014	0.8166
12/19/2014	0.9834	12/19/2014	0.8143
12/22/2014	0.9838	12/22/2014	0.813
12/23/2014	0.9877	12/23/2014	0.8103
12/24/2014	0.9858	12/24/2014	0.8109
12/26/2014	0.9876	12/26/2014	0.8115
12/29/2014	0.9895	12/29/2014	0.8133
12/30/2014	0.9888	12/30/2014	0.8181
12/31/2014	0.9941	12/31/2014	0.8162
1/2/2015	1.0011	1/2/2015	0.8091
1/5/2015	1.0068	1/5/2015	0.808
1/6/2015	1.0098	1/6/2015	0.8085
1/7/2015	1.0142	1/7/2015	0.8072
1/8/2015	1.0181	1/8/2015	0.8121
1/9/2015	1.014	1/9/2015	0.82
1/12/2015	1.0146	1/12/2015	0.8156
1/13/2015	1.0201	1/13/2015	0.8165
1/14/2015	1.019	1/14/2015	0.8147
1/15/2015	0.8581	1/15/2015	0.8219
1/16/2015	0.8572	1/16/2015	0.8223

1/20/2015	0.8757	1/20/2015	0.8166
1/21/2015	0.859	1/21/2015	0.8086
1/22/2015	0.8704	1/22/2015	0.8023
1/23/2015	0.8803	1/23/2015	0.7904
1/26/2015	0.9027	1/26/2015	0.7921
1/27/2015	0.9022	1/27/2015	0.7936
1/28/2015	0.9048	1/28/2015	0.7889
1/29/2015	0.9231	1/29/2015	0.776
1/30/2015	0.9189	1/30/2015	0.777
2/2/2015	0.9277	2/2/2015	0.7801
2/3/2015	0.9238	2/3/2015	0.7789
2/4/2015	0.9254	2/4/2015	0.7751
2/5/2015	0.9209	2/5/2015	0.7796
2/6/2015	0.9251	2/6/2015	0.7795
2/9/2015	0.9245	2/9/2015	0.7797
2/10/2015	0.9268	2/10/2015	0.7767
2/11/2015	0.9281	2/11/2015	0.7711
2/12/2015	0.9309	2/12/2015	0.7733
2/13/2015	0.9321	2/13/2015	0.7751
2/17/2015	0.9369	2/17/2015	0.7814
2/18/2015	0.9421	2/18/2015	0.7812
2/19/2015	0.9492	2/19/2015	0.7786
2/20/2015	0.9405	2/20/2015	0.7842
2/23/2015	0.9495	2/23/2015	0.7803
2/24/2015	0.9507	2/24/2015	0.7826
2/25/2015	0.9481	2/25/2015	0.7881
2/26/2015	0.9521	2/26/2015	0.7799
2/27/2015	0.953	2/27/2015	0.7809
3/2/2015	0.9581	3/2/2015	0.7763
3/3/2015	0.9609	3/3/2015	0.7813
3/4/2015	0.9629	3/4/2015	0.7814
3/5/2015	0.9737	3/5/2015	0.7775
3/6/2015	0.9859	3/6/2015	0.7714
3/9/2015	0.9857	3/9/2015	0.7701
3/10/2015	0.9996	3/10/2015	0.7625
3/11/2015	1.0089	3/11/2015	0.7594
3/12/2015	1.0019	3/12/2015	0.7707
3/13/2015	1.005	3/13/2015	0.7631
3/16/2015	1.0071	3/16/2015	0.7638
3/17/2015	1.006	3/17/2015	0.761
3/18/2015	0.9782	3/18/2015	0.7778
3/19/2015	0.99	3/19/2015	0.7647
3/20/2015	0.9751	3/20/2015	0.7775
3/23/2015	0.9658	3/23/2015	0.7881

3/24/2015	0.958	3/24/2015	0.7876
3/25/2015	0.9595	3/25/2015	0.7843
3/26/2015	0.9631	3/26/2015	0.7827
3/27/2015	0.9614	3/27/2015	0.7743
3/30/2015	0.9668	3/30/2015	0.7645
3/31/2015	0.9722	3/31/2015	0.7603
4/1/2015	0.9668	4/1/2015	0.7597
4/2/2015	0.9597	4/2/2015	0.7586
4/6/2015	0.9583	4/6/2015	0.759
4/7/2015	0.9659	4/7/2015	0.7631
4/8/2015	0.9663	4/8/2015	0.7682
4/9/2015	0.9776	4/9/2015	0.7693
4/10/2015	0.9793	4/10/2015	0.7678
4/13/2015	0.9776	4/13/2015	0.7588
4/14/2015	0.9723	4/14/2015	0.7626
4/15/2015	0.9642	4/15/2015	0.768
4/16/2015	0.9559	4/16/2015	0.7801
4/17/2015	0.9521	4/17/2015	0.7774
4/20/2015	0.9562	4/20/2015	0.7724
4/21/2015	0.9545	4/21/2015	0.7705
4/22/2015	0.9711	4/22/2015	0.7752
4/23/2015	0.9544	4/23/2015	0.7777
4/24/2015	0.9536	4/24/2015	0.782
4/27/2015	0.9546	4/27/2015	0.7852
4/28/2015	0.9557	4/28/2015	0.8018
4/29/2015	0.9394	4/29/2015	0.8007
4/30/2015	0.9321	4/30/2015	0.7901
5/1/2015	0.9326	5/1/2015	0.7842
5/4/2015	0.9331	5/4/2015	0.784
5/5/2015	0.9261	5/5/2015	0.7939
5/6/2015	0.916	5/6/2015	0.7967
5/7/2015	0.9211	5/7/2015	0.7904
5/8/2015	0.9317	5/8/2015	0.793
5/11/2015	0.9338	5/11/2015	0.7889
5/12/2015	0.9289	5/12/2015	0.7971
5/13/2015	0.9167	5/13/2015	0.8108
5/14/2015	0.9121	5/14/2015	0.8079
5/15/2015	0.9156	5/15/2015	0.8036
5/18/2015	0.9261	5/18/2015	0.7988
5/19/2015	0.937	5/19/2015	0.7911
5/20/2015	0.9366	5/20/2015	0.7873
5/21/2015	0.9365	5/21/2015	0.7888
5/22/2015	0.9431	5/22/2015	0.7831
5/26/2015	0.9536	5/26/2015	0.7732

5/27/2015	0.9494	5/27/2015	0.7729
5/28/2015	0.944	5/28/2015	0.7649
5/29/2015	0.9403	5/29/2015	0.7645
6/1/2015	0.946	6/1/2015	0.7606
6/2/2015	0.9331	6/2/2015	0.7772
6/3/2015	0.9338	6/3/2015	0.7787
6/4/2015	0.9336	6/4/2015	0.7688
6/5/2015	0.9397	6/5/2015	0.7623
6/8/2015	0.9274	6/8/2015	0.7703
6/9/2015	0.9308	6/9/2015	0.7691
6/10/2015	0.9315	6/10/2015	0.7761
6/11/2015	0.9331	6/11/2015	0.7755
6/12/2015	0.9288	6/12/2015	0.7731
6/15/2015	0.9295	6/15/2015	0.7766
6/16/2015	0.9322	6/16/2015	0.7752
6/17/2015	0.922	6/17/2015	0.7749
6/18/2015	0.9217	6/18/2015	0.78
6/19/2015	0.9175	6/19/2015	0.7772
6/22/2015	0.9214	6/22/2015	0.7728
6/23/2015	0.9341	6/23/2015	0.7736
6/24/2015	0.9337	6/24/2015	0.7704
6/25/2015	0.9368	6/25/2015	0.7738
6/26/2015	0.9333	6/26/2015	0.7655
6/29/2015	0.9249	6/29/2015	0.7679
6/30/2015	0.9355	6/30/2015	0.7707
7/1/2015	0.9484	7/1/2015	0.7645
7/2/2015	0.9435	7/2/2015	0.7633
7/3/2015	0.9404	7/3/2015	0.7523
7/6/2015	0.9425	7/6/2015	0.75
7/7/2015	0.9466	7/7/2015	0.7451
7/8/2015	0.9453	7/8/2015	0.7429
7/9/2015	0.9478	7/9/2015	0.7447
7/10/2015	0.9387	7/10/2015	0.7446
7/13/2015	0.9502	7/13/2015	0.7407
7/14/2015	0.9448	7/14/2015	0.7452
7/15/2015	0.9519	7/15/2015	0.7379
7/16/2015	0.9578	7/16/2015	0.7405
7/17/2015	0.9615	7/17/2015	0.7371
7/20/2015	0.9646	7/20/2015	0.7372
7/21/2015	0.9584	7/21/2015	0.7419
7/22/2015	0.96	7/22/2015	0.7377
7/23/2015	0.96	7/23/2015	0.7356
7/24/2015	0.9629	7/24/2015	0.7282
7/27/2015	0.9628	7/27/2015	0.7269

7/28/2015	0.9625	7/28/2015	0.7338
7/29/2015	0.968	7/29/2015	0.7295
7/30/2015	0.9692	7/30/2015	0.7293
7/31/2015	0.9663	7/31/2015	0.7308
8/3/2015	0.9692	8/3/2015	0.7286
8/4/2015	0.9785	8/4/2015	0.738
8/5/2015	0.9791	8/5/2015	0.7356
8/6/2015	0.9809	8/6/2015	0.7346
8/7/2015	0.9839	8/7/2015	0.7418
8/10/2015	0.9837	8/10/2015	0.7413
8/11/2015	0.9881	8/11/2015	0.7304
8/12/2015	0.9754	8/12/2015	0.7379
8/13/2015	0.9764	8/13/2015	0.736
8/14/2015	0.9757	8/14/2015	0.7379
8/17/2015	0.9788	8/17/2015	0.7372
8/18/2015	0.9772	8/18/2015	0.7341
8/19/2015	0.9656	8/19/2015	0.7348
8/20/2015	0.9586	8/20/2015	0.7337
8/21/2015	0.9466	8/21/2015	0.7316
8/24/2015	0.9303	8/24/2015	0.7156
8/25/2015	0.9392	8/25/2015	0.713
8/26/2015	0.9548	8/26/2015	0.7122
8/27/2015	0.9663	8/27/2015	0.7166
8/28/2015	0.9637	8/28/2015	0.7173
8/31/2015	0.9673	8/31/2015	0.7113
9/1/2015	0.9588	9/1/2015	0.7019
9/2/2015	0.9692	9/2/2015	0.7039
9/3/2015	0.9733	9/3/2015	0.7017
9/4/2015	0.9714	9/4/2015	0.6908
9/7/2015	0.9751	9/7/2015	0.6924
9/8/2015	0.9791	9/8/2015	0.7017
9/9/2015	0.9755	9/9/2015	0.7018
9/10/2015	0.9732	9/10/2015	0.7072
9/11/2015	0.9692	9/11/2015	0.7092
9/14/2015	0.9685	9/14/2015	0.7138
9/15/2015	0.974	9/15/2015	0.7142
9/16/2015	0.9712	9/16/2015	0.7197
9/17/2015	0.9596	9/17/2015	0.7173
9/18/2015	0.969	9/18/2015	0.7189
9/21/2015	0.9718	9/21/2015	0.7132
9/22/2015	0.9751	9/22/2015	0.7089
9/23/2015	0.9797	9/23/2015	0.7003
9/24/2015	0.9754	9/24/2015	0.7024
9/25/2015	0.9795	9/25/2015	0.7024

9/28/2015	0.9737	9/28/2015	0.6989
9/29/2015	0.9718	9/29/2015	0.6985
9/30/2015	0.9733	9/30/2015	0.7018
10/1/2015	0.9772	10/1/2015	0.703
10/2/2015	0.9715	10/2/2015	0.7045
10/5/2015	0.9756	10/5/2015	0.7083
10/6/2015	0.9668	10/6/2015	0.7166
10/7/2015	0.9736	10/7/2015	0.7208
10/8/2015	0.9661	10/8/2015	0.726
10/9/2015	0.9616	10/9/2015	0.7336
10/12/2015	0.9629	10/12/2015	0.7362
10/13/2015	0.9578	10/13/2015	0.7245
10/14/2015	0.9497	10/14/2015	0.73
10/15/2015	0.9506	10/15/2015	0.7329
10/16/2015	0.9537	10/16/2015	0.7264
10/19/2015	0.9564	10/19/2015	0.7248
10/20/2015	0.9562	10/20/2015	0.726
10/21/2015	0.9596	10/21/2015	0.721
10/22/2015	0.9732	10/22/2015	0.7208
10/23/2015	0.9786	10/23/2015	0.7216
10/26/2015	0.9836	10/26/2015	0.7249
10/27/2015	0.9863	10/27/2015	0.7193
10/28/2015	0.9942	10/28/2015	0.7115
10/29/2015	0.9895	10/29/2015	0.7074
10/30/2015	0.9879	10/30/2015	0.7138
11/2/2015	0.987	11/2/2015	0.7147
11/3/2015	0.9909	11/3/2015	0.7186
11/4/2015	0.9934	11/4/2015	0.7149
11/5/2015	0.9953	11/5/2015	0.7144
11/6/2015	1.0054	11/6/2015	0.7043
11/9/2015	1.0036	11/9/2015	0.7047
11/10/2015	1.0064	11/10/2015	0.7032
11/11/2015	1.0046	11/11/2015	0.7062
11/12/2015	1.0001	11/12/2015	0.7126
11/13/2015	1.0061	11/13/2015	0.7127
11/16/2015	1.0098	11/16/2015	0.7096
11/17/2015	1.0147	11/17/2015	0.7111
11/18/2015	1.0198	11/18/2015	0.7111
11/19/2015	1.0128	11/19/2015	0.7194
11/20/2015	1.0182	11/20/2015	0.7239
11/23/2015	1.0181	11/23/2015	0.7192
11/24/2015	1.0167	11/24/2015	0.7257
11/25/2015	1.0218	11/25/2015	0.7252
11/26/2015	1.0237	11/26/2015	0.7225

11/27/2015	1.0302	11/27/2015	0.7193
11/30/2015	1.029	11/30/2015	0.7227
12/1/2015	1.0259	12/1/2015	0.7323
12/2/2015	1.0183	12/2/2015	0.7309
12/3/2015	0.9933	12/3/2015	0.7341
12/4/2015	0.9964	12/4/2015	0.7339
12/7/2015	1.0001	12/7/2015	0.7267
12/8/2015	0.9924	12/8/2015	0.7215
12/9/2015	0.9832	12/9/2015	0.7229
12/10/2015	0.9877	12/10/2015	0.7281
12/11/2015	0.9826	12/11/2015	0.7189
12/14/2015	0.9853	12/14/2015	0.7242
12/15/2015	0.9914	12/15/2015	0.7192
12/16/2015	0.9901	12/16/2015	0.7233
12/17/2015	0.9962	12/17/2015	0.7129
12/18/2015	0.9922	12/18/2015	0.7176
12/21/2015	0.9924	12/21/2015	0.719
12/22/2015	0.9871	12/22/2015	0.7236
12/23/2015	0.9907	12/23/2015	0.7234
12/24/2015	0.9873	12/24/2015	0.7263
12/25/2015	0.9882	12/25/2015	0.728
12/28/2015	0.9882	12/28/2015	0.7249
12/29/2015	0.9932	12/29/2015	0.7296
12/30/2015	0.9888	12/30/2015	0.7287
12/31/2015	1.0021	12/31/2015	0.7286
1/1/2016	1.0014	1/1/2016	0.7303
1/4/2016	1.0021	1/4/2016	0.7191
1/5/2016	1.0087	1/5/2016	0.7161
1/6/2016	1.0075	1/6/2016	0.7072
1/7/2016	0.9933	1/7/2016	0.7012
1/8/2016	0.9948	1/8/2016	0.6953
1/11/2016	1.0015	1/11/2016	0.6995
1/12/2016	1.0022	1/12/2016	0.6986
1/13/2016	1.0061	1/13/2016	0.6955
1/14/2016	1.0051	1/14/2016	0.6985
1/15/2016	1.0012	1/15/2016	0.6864
1/18/2016	1.0053	1/18/2016	0.6866
1/19/2016	1.0035	1/19/2016	0.6909
1/20/2016	1.0043	1/20/2016	0.6908
1/21/2016	1.0075	1/21/2016	0.6999
1/22/2016	1.0161	1/22/2016	0.7002
1/25/2016	1.0128	1/25/2016	0.6955
1/26/2016	1.0168	1/26/2016	0.7005
1/27/2016	1.0151	1/27/2016	0.7027

1/28/2016	1.0138	1/28/2016	0.7084
1/29/2016	1.0231	1/29/2016	0.7084
2/1/2016	1.0198	2/1/2016	0.7114
2/2/2016	1.0186	2/2/2016	0.7039
2/3/2016	1.0043	2/3/2016	0.7169
2/4/2016	0.9933	2/4/2016	0.7201
2/5/2016	0.991	2/5/2016	0.7067
2/8/2016	0.987	2/8/2016	0.7087
2/9/2016	0.9728	2/9/2016	0.707
2/10/2016	0.9737	2/10/2016	0.7095
2/11/2016	0.9725	2/11/2016	0.7109
2/12/2016	0.9771	2/12/2016	0.7112
2/15/2016	0.9871	2/15/2016	0.7139
2/16/2016	0.9887	2/16/2016	0.7111
2/17/2016	0.9925	2/17/2016	0.7185
2/18/2016	0.993	2/18/2016	0.7157
2/19/2016	0.9904	2/19/2016	0.7148
2/22/2016	0.9997	2/22/2016	0.7227
2/23/2016	0.9913	2/23/2016	0.7202
2/24/2016	0.9888	2/24/2016	0.7196
2/25/2016	0.9904	2/25/2016	0.7236
2/26/2016	0.9968	2/26/2016	0.7126
2/29/2016	0.9984	2/29/2016	0.7141
3/1/2016	0.9974	3/1/2016	0.7175
3/2/2016	0.9968	3/2/2016	0.7295
3/3/2016	0.9922	3/3/2016	0.7352
3/4/2016	0.9927	3/4/2016	0.7439
3/7/2016	0.9955	3/7/2016	0.7469
3/8/2016	0.9957	3/8/2016	0.7439
3/9/2016	0.9973	3/9/2016	0.7486
3/10/2016	0.985	3/10/2016	0.7454
3/11/2016	0.9824	3/11/2016	0.7565
3/14/2016	0.9872	3/14/2016	0.7515
3/15/2016	0.9872	3/15/2016	0.7457
3/16/2016	0.9769	3/16/2016	0.7553
3/17/2016	0.9676	3/17/2016	0.7649
3/18/2016	0.9695	3/18/2016	0.7608
3/21/2016	0.9699	3/21/2016	0.7578
3/22/2016	0.9727	3/22/2016	0.7622
3/23/2016	0.9752	3/23/2016	0.7532
3/24/2016	0.9757	3/24/2016	0.7528
3/25/2016	0.9776	3/25/2016	0.7507
3/28/2016	0.9738	3/28/2016	0.7545
3/29/2016	0.9668	3/29/2016	0.7627

3/30/2016	0.965	3/30/2016	0.7671
3/31/2016	0.9618	3/31/2016	0.7657
4/1/2016	0.958	4/1/2016	0.7677
4/4/2016	0.9589	4/4/2016	0.7605
4/5/2016	0.9561	4/5/2016	0.7543
4/6/2016	0.9558	4/6/2016	0.7599
4/7/2016	0.9558	4/7/2016	0.7505
4/8/2016	0.9536	4/8/2016	0.7556
4/11/2016	0.9542	4/11/2016	0.7595
4/12/2016	0.9552	4/12/2016	0.7684
4/13/2016	0.9668	4/13/2016	0.7653
4/14/2016	0.9669	4/14/2016	0.7695
4/15/2016	0.9679	4/15/2016	0.7725
4/18/2016	0.9643	4/18/2016	0.775
4/19/2016	0.9619	4/19/2016	0.7813
4/20/2016	0.9722	4/20/2016	0.7794
4/21/2016	0.9752	4/21/2016	0.7738
4/22/2016	0.9786	4/22/2016	0.7708
4/25/2016	0.975	4/25/2016	0.7715
4/26/2016	0.9735	4/26/2016	0.7749
4/27/2016	0.9711	4/27/2016	0.7591
4/28/2016	0.9667	4/28/2016	0.7625
4/29/2016	0.9599	4/29/2016	0.7603
5/2/2016	0.9544	5/2/2016	0.7667
5/3/2016	0.9545	5/3/2016	0.7485
5/4/2016	0.9576	5/4/2016	0.7457
5/5/2016	0.9677	5/5/2016	0.7465
5/6/2016	0.9725	5/6/2016	0.7366
5/9/2016	0.9712	5/9/2016	0.7316
5/10/2016	0.976	5/10/2016	0.7363
5/11/2016	0.971	5/11/2016	0.7375
5/12/2016	0.9705	5/12/2016	0.7325
5/13/2016	0.9755	5/13/2016	0.7271
5/16/2016	0.9776	5/16/2016	0.7289
5/17/2016	0.9805	5/17/2016	0.7325
5/18/2016	0.9877	5/18/2016	0.7229
5/19/2016	0.9907	5/19/2016	0.7228
5/20/2016	0.9903	5/20/2016	0.7222
5/23/2016	0.9895	5/23/2016	0.7224
5/24/2016	0.9934	5/24/2016	0.7183
5/25/2016	0.9913	5/25/2016	0.7198
5/26/2016	0.9893	5/26/2016	0.7226
5/27/2016	0.9947	5/27/2016	0.7182
5/30/2016	0.9922	5/30/2016	0.7183

5/31/2016	0.9939	5/31/2016	0.7234
6/1/2016	0.9881	6/1/2016	0.7257
6/2/2016	0.9904	6/2/2016	0.7229
6/3/2016	0.9759	6/3/2016	0.7367
6/6/2016	0.9706	6/6/2016	0.7366
6/7/2016	0.9653	6/7/2016	0.7459
6/8/2016	0.9593	6/8/2016	0.7471
6/9/2016	0.9646	6/9/2016	0.7431
6/10/2016	0.9649	6/10/2016	0.7373
6/13/2016	0.9644	6/13/2016	0.7387
6/14/2016	0.9633	6/14/2016	0.7358
6/15/2016	0.9614	6/15/2016	0.7407
6/16/2016	0.965	6/16/2016	0.7363
6/17/2016	0.96	6/17/2016	0.7387
6/20/2016	0.9621	6/20/2016	0.7457
6/21/2016	0.9622	6/21/2016	0.745
6/22/2016	0.9585	6/22/2016	0.7501
6/23/2016	0.958	6/23/2016	0.7613
6/24/2016	0.972	6/24/2016	0.7466
6/27/2016	0.9785	6/27/2016	0.733
6/28/2016	0.9819	6/28/2016	0.7386
6/29/2016	0.9797	6/29/2016	0.7451
6/30/2016	0.976	6/30/2016	0.7451
7/1/2016	0.9733	7/1/2016	0.7498
7/4/2016	0.9709	7/4/2016	0.7538
7/5/2016	0.9768	7/5/2016	0.7463
7/6/2016	0.9749	7/6/2016	0.752
7/7/2016	0.9787	7/7/2016	0.7479
7/8/2016	0.9833	7/8/2016	0.7569
7/11/2016	0.9828	7/11/2016	0.7532
7/12/2016	0.989	7/12/2016	0.7623
7/13/2016	0.9853	7/13/2016	0.7608
7/14/2016	0.9809	7/14/2016	0.7632
7/15/2016	0.9827	7/15/2016	0.7578
7/18/2016	0.9824	7/18/2016	0.7591
7/19/2016	0.9856	7/19/2016	0.7504
7/20/2016	0.9873	7/20/2016	0.7478
7/21/2016	0.9857	7/21/2016	0.7495
7/22/2016	0.9871	7/22/2016	0.7462
7/25/2016	0.9859	7/25/2016	0.747
7/26/2016	0.9924	7/26/2016	0.7502
7/27/2016	0.9859	7/27/2016	0.7491
7/28/2016	0.9809	7/28/2016	0.7503
7/29/2016	0.9695	7/29/2016	0.7596

8/1/2016	0.9685	8/1/2016	0.7536
8/2/2016	0.9642	8/2/2016	0.7609
8/3/2016	0.9732	8/3/2016	0.7588
8/4/2016	0.9741	8/4/2016	0.7628
8/5/2016	0.9807	8/5/2016	0.7619
8/8/2016	0.9824	8/8/2016	0.7651
8/9/2016	0.9813	8/9/2016	0.7673
8/10/2016	0.975	8/10/2016	0.7703
8/11/2016	0.9755	8/11/2016	0.7699
8/12/2016	0.9744	8/12/2016	0.7652
8/15/2016	0.9729	8/15/2016	0.7674
8/16/2016	0.9618	8/16/2016	0.7695
8/17/2016	0.9621	8/17/2016	0.7655
8/18/2016	0.9543	8/18/2016	0.7686
8/19/2016	0.9605	8/19/2016	0.7627
8/22/2016	0.9624	8/22/2016	0.7626
8/23/2016	0.9633	8/23/2016	0.7615
8/24/2016	0.967	8/24/2016	0.7613
8/25/2016	0.9677	8/25/2016	0.7618
8/26/2016	0.9782	8/26/2016	0.7564
8/29/2016	0.9783	8/29/2016	0.7569
8/30/2016	0.9839	8/30/2016	0.7509
8/31/2016	0.9839	8/31/2016	0.7517
9/1/2016	0.9801	9/1/2016	0.7551
9/2/2016	0.9809	9/2/2016	0.7573
9/5/2016	0.9799	9/5/2016	0.7582
9/6/2016	0.9697	9/6/2016	0.7687
9/7/2016	0.9698	9/7/2016	0.7673
9/8/2016	0.9726	9/8/2016	0.7643
9/9/2016	0.9756	9/9/2016	0.7541
9/12/2016	0.9719	9/12/2016	0.7566
9/13/2016	0.9765	9/13/2016	0.7464
9/14/2016	0.9734	9/14/2016	0.7469
9/15/2016	0.9718	9/15/2016	0.7515
9/16/2016	0.9804	9/16/2016	0.7491
9/19/2016	0.9802	9/19/2016	0.7534
9/20/2016	0.9791	9/20/2016	0.7556
9/21/2016	0.9739	9/21/2016	0.7624
9/22/2016	0.9687	9/22/2016	0.7643
9/23/2016	0.9704	9/23/2016	0.7623
9/26/2016	0.9692	9/26/2016	0.7636
9/27/2016	0.9708	9/27/2016	0.7667
9/28/2016	0.971	9/28/2016	0.7692
9/29/2016	0.9662	9/29/2016	0.7636

9/30/2016	0.9714	9/30/2016	0.7664
10/3/2016	0.9735	10/3/2016	0.7675
10/4/2016	0.979	10/4/2016	0.762
10/5/2016	0.9743	10/5/2016	0.7622
10/6/2016	0.9808	10/6/2016	0.7585
10/7/2016	0.9775	10/7/2016	0.7582
10/10/2016	0.9825	10/10/2016	0.7607
10/11/2016	0.9888	10/11/2016	0.7539
10/12/2016	0.9908	10/12/2016	0.7562
10/13/2016	0.9862	10/13/2016	0.7569
10/14/2016	0.9903	10/14/2016	0.7618
10/17/2016	0.989	10/17/2016	0.7629
10/18/2016	0.9899	10/18/2016	0.7666
10/19/2016	0.989	10/19/2016	0.7722
10/20/2016	0.9927	10/20/2016	0.7627
10/21/2016	0.9937	10/21/2016	0.7608
10/24/2016	0.9935	10/24/2016	0.7611
10/25/2016	0.9943	10/25/2016	0.7646
10/26/2016	0.9935	10/26/2016	0.7651
10/27/2016	0.9936	10/27/2016	0.7589
10/28/2016	0.9881	10/28/2016	0.7599
10/31/2016	0.989	10/31/2016	0.7609
11/1/2016	0.9754	11/1/2016	0.7652
11/2/2016	0.9732	11/2/2016	0.7661
11/3/2016	0.9739	11/3/2016	0.7682
11/4/2016	0.9684	11/4/2016	0.7673
11/7/2016	0.9743	11/7/2016	0.7728
11/8/2016	0.9779	11/8/2016	0.7762
11/9/2016	0.9845	11/9/2016	0.7635
11/10/2016	0.9868	11/10/2016	0.7613
11/11/2016	0.988	11/11/2016	0.7546
11/14/2016	0.9981	11/14/2016	0.7554
11/15/2016	1.0018	11/15/2016	0.7559
11/16/2016	1.0019	11/16/2016	0.748
11/17/2016	1.0071	11/17/2016	0.7406
11/18/2016	1.0101	11/18/2016	0.7338
11/21/2016	1.0088	11/21/2016	0.7369
11/22/2016	1.0113	11/22/2016	0.7402
11/23/2016	1.0167	11/23/2016	0.7385
11/24/2016	1.0163	11/24/2016	0.7408
11/25/2016	1.0141	11/25/2016	0.7443
11/28/2016	1.0127	11/28/2016	0.7482
11/29/2016	1.0117	11/29/2016	0.7484
11/30/2016	1.0173	11/30/2016	0.7385

12/1/2016	1.0106	12/1/2016	0.7415
12/2/2016	1.0111	12/2/2016	0.7457
12/5/2016	1.0064	12/5/2016	0.7472
12/6/2016	1.0102	12/6/2016	0.7461
12/7/2016	1.0075	12/7/2016	0.7482
12/8/2016	1.0163	12/8/2016	0.7463
12/9/2016	1.0171	12/9/2016	0.7449
12/12/2016	1.0134	12/12/2016	0.7497
12/13/2016	1.0121	12/13/2016	0.75
12/14/2016	1.0204	12/14/2016	0.7406
12/15/2016	1.03	12/15/2016	0.7358
12/16/2016	1.0261	12/16/2016	0.7304
12/19/2016	1.0274	12/19/2016	0.7245
12/20/2016	1.0288	12/20/2016	0.7259
12/21/2016	1.0268	12/21/2016	0.7238
12/22/2016	1.0256	12/22/2016	0.7217
12/23/2016	1.0265	12/23/2016	0.7176
12/26/2016	1.0272	12/26/2016	0.7192
12/27/2016	1.028	12/27/2016	0.7185
12/28/2016	1.0284	12/28/2016	0.7177
12/29/2016	1.023	12/29/2016	0.7219
12/30/2016	1.019	12/30/2016	0.7208
1/2/2017	1.0235	1/2/2017	0.7184
1/3/2017	1.0274	1/3/2017	0.7219
1/4/2017	1.0209	1/4/2017	0.7283
1/5/2017	1.0098	1/5/2017	0.7338
1/6/2017	1.018	1/6/2017	0.7301
1/9/2017	1.0153	1/9/2017	0.7354
1/10/2017	1.017	1/10/2017	0.7368
1/11/2017	1.0141	1/11/2017	0.7441
1/12/2017	1.0109	1/12/2017	0.7484
1/13/2017	1.0084	1/13/2017	0.7502
1/16/2017	1.0117	1/16/2017	0.7477
1/17/2017	1.0015	1/17/2017	0.7567
1/18/2017	1.0074	1/18/2017	0.7505
1/19/2017	1.0062	1/19/2017	0.7561
1/20/2017	1.0016	1/20/2017	0.7555
1/23/2017	0.9965	1/23/2017	0.7584
1/24/2017	1.001	1/24/2017	0.7582
1/25/2017	0.9994	1/25/2017	0.7572
1/26/2017	0.9998	1/26/2017	0.7535
1/27/2017	0.9993	1/27/2017	0.7551
1/30/2017	0.9953	1/30/2017	0.7555
1/31/2017	0.9892	1/31/2017	0.7585

2/1/2017	0.9931	2/1/2017	0.7586
2/2/2017	0.9927	2/2/2017	0.7658
2/3/2017	0.993	2/3/2017	0.768
2/6/2017	0.9912	2/6/2017	0.766
2/7/2017	0.9978	2/7/2017	0.7628
2/8/2017	0.9947	2/8/2017	0.7645
2/9/2017	1.0017	2/9/2017	0.7625
2/10/2017	1.0024	2/10/2017	0.7674
2/13/2017	1.0057	2/13/2017	0.764
2/14/2017	1.0062	2/14/2017	0.7663
2/15/2017	1.0055	2/15/2017	0.771
2/16/2017	0.9971	2/16/2017	0.7694
2/17/2017	1.0026	2/17/2017	0.7664
2/20/2017	1.0028	2/20/2017	0.7688
2/21/2017	1.0097	2/21/2017	0.7675
2/22/2017	1.0103	2/22/2017	0.7703
2/23/2017	1.0063	2/23/2017	0.7715
2/24/2017	1.0075	2/24/2017	0.7676
2/27/2017	1.009	2/27/2017	0.7673
2/28/2017	1.0058	2/28/2017	0.7657
3/1/2017	1.0089	3/1/2017	0.7677
3/2/2017	1.0134	3/2/2017	0.7572
3/3/2017	1.0079	3/3/2017	0.7596
3/6/2017	1.0123	3/6/2017	0.7579
3/7/2017	1.0133	3/7/2017	0.7588
3/8/2017	1.0149	3/8/2017	0.7528
3/9/2017	1.0121	3/9/2017	0.7506
3/10/2017	1.0109	3/10/2017	0.7542
3/13/2017	1.0072	3/13/2017	0.7571
3/14/2017	1.0102	3/14/2017	0.7559
3/15/2017	1.0002	3/15/2017	0.7709
3/16/2017	0.9965	3/16/2017	0.7678
3/17/2017	0.9982	3/17/2017	0.7704
3/20/2017	0.9985	3/20/2017	0.7731
3/21/2017	0.9939	3/21/2017	0.7691
3/22/2017	0.9914	3/22/2017	0.7678
3/23/2017	0.9934	3/23/2017	0.7627
3/24/2017	0.9914	3/24/2017	0.7623
3/27/2017	0.9856	3/27/2017	0.7618
3/28/2017	0.9925	3/28/2017	0.7633
3/29/2017	0.9965	3/29/2017	0.767
3/30/2017	1.0012	3/30/2017	0.7641
3/31/2017	1.0026	3/31/2017	0.7629
4/3/2017	1.0015	4/3/2017	0.7605

4/4/2017	1.002	4/4/2017	0.7565
4/5/2017	1.0049	4/5/2017	0.757
4/6/2017	1.005	4/6/2017	0.7545
4/7/2017	1.0091	4/7/2017	0.75
4/10/2017	1.0087	4/10/2017	0.7501
4/11/2017	1.0075	4/11/2017	0.7499
4/12/2017	1.0028	4/12/2017	0.7522
4/13/2017	1.006	4/13/2017	0.7568
4/14/2017	1.0055	4/14/2017	0.7579
4/17/2017	1.0045	4/17/2017	0.7589
4/18/2017	0.9963	4/18/2017	0.756
4/19/2017	0.9984	4/19/2017	0.7497
4/20/2017	0.9987	4/20/2017	0.7527
4/21/2017	0.9963	4/21/2017	0.7541
4/24/2017	0.9958	4/24/2017	0.7571
4/25/2017	0.9938	4/25/2017	0.7535
4/26/2017	0.9933	4/26/2017	0.7474
4/27/2017	0.9941	4/27/2017	0.7465
4/28/2017	0.9946	4/28/2017	0.7488
5/1/2017	0.9963	5/1/2017	0.7526
5/2/2017	0.9916	5/2/2017	0.7536
5/3/2017	0.9948	5/3/2017	0.7423
5/4/2017	0.9864	5/4/2017	0.7409
5/5/2017	0.9877	5/5/2017	0.7424
5/8/2017	0.9988	5/8/2017	0.7387
5/9/2017	1.0074	5/9/2017	0.7345
5/10/2017	1.0089	5/10/2017	0.7367
5/11/2017	1.0078	5/11/2017	0.7379
5/12/2017	1.0009	5/12/2017	0.7387
5/15/2017	0.9966	5/15/2017	0.7413
5/16/2017	0.9859	5/16/2017	0.7426
5/17/2017	0.9789	5/17/2017	0.7432
5/18/2017	0.9799	5/18/2017	0.7419
5/19/2017	0.9729	5/19/2017	0.7459
5/22/2017	0.9734	5/22/2017	0.7477
5/23/2017	0.976	5/23/2017	0.7478
5/24/2017	0.973	5/24/2017	0.7503
5/25/2017	0.9727	5/25/2017	0.7454
5/26/2017	0.9741	5/26/2017	0.7448
5/29/2017	0.9777	5/29/2017	0.744
5/30/2017	0.9746	5/30/2017	0.7465
5/31/2017	0.9678	5/31/2017	0.743
6/1/2017	0.9715	6/1/2017	0.7374
6/2/2017	0.9631	6/2/2017	0.7443

6/5/2017	0.965	6/5/2017	0.7487
6/6/2017	0.9621	6/6/2017	0.7506
6/7/2017	0.9652	6/7/2017	0.7549
6/8/2017	0.9672	6/8/2017	0.7547
6/9/2017	0.9694	6/9/2017	0.7527
6/12/2017	0.9688	6/12/2017	0.7541
6/13/2017	0.9689	6/13/2017	0.7537
6/14/2017	0.9711	6/14/2017	0.7585
6/15/2017	0.9753	6/15/2017	0.7579
6/16/2017	0.9733	6/16/2017	0.7621
6/19/2017	0.9757	6/19/2017	0.76
6/20/2017	0.9751	6/20/2017	0.758
6/21/2017	0.9725	6/21/2017	0.7553
6/22/2017	0.9718	6/22/2017	0.7542
6/23/2017	0.9693	6/23/2017	0.7568
6/26/2017	0.9724	6/26/2017	0.7585
6/27/2017	0.9604	6/27/2017	0.7583
6/28/2017	0.9596	6/28/2017	0.764
6/29/2017	0.9559	6/29/2017	0.7683
6/30/2017	0.9579	6/30/2017	0.7689
7/3/2017	0.9636	7/3/2017	0.7661
7/4/2017	0.9655	7/4/2017	0.7606
7/5/2017	0.964	7/5/2017	0.7603
7/6/2017	0.9604	7/6/2017	0.7586
7/7/2017	0.964	7/7/2017	0.7601
7/10/2017	0.9657	7/10/2017	0.7606
7/11/2017	0.9637	7/11/2017	0.7638
7/12/2017	0.9654	7/12/2017	0.7678
7/13/2017	0.9672	7/13/2017	0.7731
7/14/2017	0.9635	7/14/2017	0.7832
7/17/2017	0.9626	7/17/2017	0.7801
7/18/2017	0.9548	7/18/2017	0.7916
7/19/2017	0.9556	7/19/2017	0.7952
7/20/2017	0.9513	7/20/2017	0.7958
7/21/2017	0.9457	7/21/2017	0.7916
7/24/2017	0.9461	7/24/2017	0.7924
7/25/2017	0.9524	7/25/2017	0.7937
7/26/2017	0.9509	7/26/2017	0.8005
7/27/2017	0.9649	7/27/2017	0.7967
7/28/2017	0.9687	7/28/2017	0.7987
7/31/2017	0.9669	7/31/2017	0.8003
8/1/2017	0.9657	8/1/2017	0.7969
8/2/2017	0.9709	8/2/2017	0.7968
8/3/2017	0.9686	8/3/2017	0.795

8/4/2017	0.9727	8/4/2017	0.7922
8/7/2017	0.973	8/7/2017	0.7912
8/8/2017	0.9742	8/8/2017	0.7914
8/9/2017	0.9637	8/9/2017	0.7888
8/10/2017	0.9626	8/10/2017	0.7875
8/11/2017	0.9618	8/11/2017	0.7894
8/14/2017	0.972	8/14/2017	0.7852
8/15/2017	0.9725	8/15/2017	0.7821
8/16/2017	0.9658	8/16/2017	0.7925
8/17/2017	0.963	8/17/2017	0.7885
8/18/2017	0.9646	8/18/2017	0.7929
8/21/2017	0.9619	8/21/2017	0.7939
8/22/2017	0.9681	8/22/2017	0.7911
8/23/2017	0.9652	8/23/2017	0.7904
8/24/2017	0.9655	8/24/2017	0.7905
8/25/2017	0.957	8/25/2017	0.7932
8/28/2017	0.9553	8/28/2017	0.7963
8/29/2017	0.9558	8/29/2017	0.7951
8/30/2017	0.9636	8/30/2017	0.7905
8/31/2017	0.9587	8/31/2017	0.7947
9/1/2017	0.9648	9/1/2017	0.7975
9/4/2017	0.9582	9/4/2017	0.7944
9/5/2017	0.9552	9/5/2017	0.7996
9/6/2017	0.9567	9/6/2017	0.8
9/7/2017	0.9506	9/7/2017	0.8047
9/8/2017	0.9442	9/8/2017	0.806
9/11/2017	0.9563	9/11/2017	0.8029
9/12/2017	0.9604	9/12/2017	0.8019
9/13/2017	0.9641	9/13/2017	0.7986
9/14/2017	0.9632	9/14/2017	0.8005
9/15/2017	0.9603	9/15/2017	0.8002
9/18/2017	0.9615	9/18/2017	0.7958
9/19/2017	0.9627	9/19/2017	0.801
9/20/2017	0.9698	9/20/2017	0.8031
9/21/2017	0.9706	9/21/2017	0.7929
9/22/2017	0.9693	9/22/2017	0.7962
9/25/2017	0.9666	9/25/2017	0.7937
9/26/2017	0.9687	9/26/2017	0.7886
9/27/2017	0.9721	9/27/2017	0.7849
9/28/2017	0.9702	9/28/2017	0.7856
9/29/2017	0.9683	9/29/2017	0.7834
10/2/2017	0.9747	10/2/2017	0.7827
10/3/2017	0.9737	10/3/2017	0.7836
10/4/2017	0.9753	10/4/2017	0.7865

10/5/2017	0.9783	10/5/2017	0.7795
10/6/2017	0.9797	10/6/2017	0.7767
10/9/2017	0.9798	10/9/2017	0.7753
10/10/2017	0.9752	10/10/2017	0.7778
10/11/2017	0.9735	10/11/2017	0.7788
10/12/2017	0.9755	10/12/2017	0.782
10/13/2017	0.9745	10/13/2017	0.7887
10/16/2017	0.9756	10/16/2017	0.7851
10/17/2017	0.9784	10/17/2017	0.7846
10/18/2017	0.9816	10/18/2017	0.7846
10/19/2017	0.9763	10/19/2017	0.7878
10/20/2017	0.9842	10/20/2017	0.7817
10/23/2017	0.985	10/23/2017	0.7807
10/24/2017	0.9911	10/24/2017	0.7776
10/25/2017	0.9897	10/25/2017	0.7704
10/26/2017	0.9975	10/26/2017	0.766
10/27/2017	0.9981	10/27/2017	0.7677
10/30/2017	0.9943	10/29/2017	0.7681
10/31/2017	0.9976	10/30/2017	0.7688
11/1/2017	1.0033	10/31/2017	0.7656
11/2/2017	0.9994	11/1/2017	0.7676
11/3/2017	1.0007	11/2/2017	0.7713
11/6/2017	0.9974	11/3/2017	0.765
11/7/2017	0.9998	11/6/2017	0.7691
11/8/2017	1.0001	11/7/2017	0.7645
11/9/2017	0.994	11/8/2017	0.7678
11/10/2017	0.9961	11/9/2017	0.768
11/13/2017	0.9963	11/10/2017	0.7661
11/14/2017	0.9893	11/13/2017	0.7623
11/15/2017	0.9884	11/14/2017	0.7631
11/16/2017	0.9941	11/15/2017	0.7589
11/17/2017	0.9891	11/16/2017	0.7588
11/20/2017	0.9934	11/17/2017	0.7564
11/21/2017	0.9914	11/20/2017	0.755
11/22/2017	0.982	11/21/2017	0.7578
11/23/2017	0.9818	11/22/2017	0.7617
11/24/2017	0.9795	11/23/2017	0.7625
11/27/2017	0.9817	11/24/2017	0.7617
11/28/2017	0.9842	11/27/2017	0.7602
11/29/2017	0.9846	11/28/2017	0.7595
11/30/2017	0.9836	11/29/2017	0.757
12/1/2017	0.9762	11/30/2017	0.7566
12/4/2017	0.985	12/1/2017	0.7613
12/5/2017	0.9874	12/4/2017	0.7598

12/6/2017	0.9899	12/5/2017	0.7607
12/7/2017	0.9944	12/6/2017	0.7564
12/8/2017	0.9927	12/7/2017	0.7511
12/11/2017	0.9918	12/8/2017	0.7509
12/12/2017	0.9916	12/11/2017	0.7526
12/13/2017	0.9854	12/12/2017	0.7558
12/14/2017	0.9891	12/13/2017	0.7637
12/15/2017	0.9905	12/14/2017	0.7666
12/18/2017	0.9857	12/15/2017	0.7646
12/19/2017	0.9849	12/18/2017	0.7664
12/20/2017	0.9869	12/19/2017	0.7663
12/21/2017	0.9885	12/20/2017	0.7667
12/22/2017	0.988	12/21/2017	0.7702
12/25/2017	0.99	12/22/2017	0.7709
12/26/2017	0.9893	12/25/2017	0.7717
12/27/2017	0.9863	12/26/2017	0.7728
12/28/2017	0.9786	12/27/2017	0.7768
12/29/2017	0.9743	12/28/2017	0.7794
1/1/2018	0.975	12/29/2017	0.7809
1/2/2018	0.9717	1/1/2018	0.7805
1/3/2018	0.9771	1/2/2018	0.783
1/4/2018	0.9742	1/3/2018	0.7836
1/5/2018	0.9747	1/4/2018	0.7864
1/8/2018	0.9772	1/5/2018	0.7864
1/9/2018	0.983	1/8/2018	0.7842
1/10/2018	0.9782	1/9/2018	0.7824
1/11/2018	0.9758	1/10/2018	0.7843
1/12/2018	0.9673	1/11/2018	0.7892
1/15/2018	0.9631	1/12/2018	0.7917
1/16/2018	0.9595	1/15/2018	0.7965
1/17/2018	0.9659	1/16/2018	0.7961
1/18/2018	0.9589	1/17/2018	0.797
1/19/2018	0.9628	1/18/2018	0.8001
1/22/2018	0.9618	1/19/2018	0.7995
1/23/2018	0.9577	1/22/2018	0.8017
1/24/2018	0.9453	1/23/2018	0.8
1/25/2018	0.9407	1/24/2018	0.8062
1/26/2018	0.9324	1/25/2018	0.8026
1/29/2018	0.9375	1/26/2018	0.811
1/30/2018	0.9348	1/29/2018	0.8094
1/31/2018	0.9313	1/30/2018	0.8083
2/1/2018	0.9265	1/31/2018	0.8055
2/2/2018	0.9314	2/1/2018	0.8039
2/5/2018	0.9317	2/2/2018	0.7931

2/6/2018	0.9359	2/5/2018	0.7878
2/7/2018	0.9439	2/6/2018	0.7906
2/8/2018	0.9362	2/7/2018	0.7823
2/9/2018	0.9386	2/8/2018	0.7781
2/12/2018	0.9393	2/9/2018	0.7813
2/13/2018	0.9349	2/12/2018	0.7862
2/14/2018	0.9294	2/13/2018	0.7859
2/15/2018	0.922	2/14/2018	0.7926
2/16/2018	0.927	2/15/2018	0.7945
2/19/2018	0.9295	2/16/2018	0.7905
2/20/2018	0.9361	2/19/2018	0.7913
2/21/2018	0.939	2/20/2018	0.7883
2/22/2018	0.9329	2/21/2018	0.7804
2/23/2018	0.936	2/22/2018	0.7846
2/24/2018	0.9362	2/23/2018	0.7847
2/25/2018	0.9371	2/24/2018	0.7847
2/26/2018	0.9386	2/25/2018	0.7839
2/27/2018	0.9392	2/26/2018	0.7851
2/28/2018	0.9445	2/27/2018	0.7795
3/1/2018	0.9416	2/28/2018	0.7765
3/2/2018	0.9371	3/1/2018	0.7765
3/3/2018	0.9376	3/2/2018	0.7766
3/4/2018	0.9371	3/3/2018	0.7766
3/5/2018	0.9398	3/4/2018	0.7756
3/6/2018	0.9383	3/5/2018	0.7768
3/7/2018	0.9434	3/6/2018	0.7787
3/8/2018	0.9514	3/7/2018	0.7828
3/9/2018	0.951	3/8/2018	0.7791
3/10/2018	0.9506	3/9/2018	0.7855
3/11/2018	0.9509	3/10/2018	0.7855
3/12/2018	0.9473	3/11/2018	0.7863
3/13/2018	0.9436	3/12/2018	0.7873
3/14/2018	0.9444	3/13/2018	0.7859
3/15/2018	0.9514	3/14/2018	0.7881
3/16/2018	0.9516	3/15/2018	0.779
3/17/2018	0.9516	3/16/2018	0.772
3/18/2018	0.9528	3/17/2018	0.772
3/19/2018	0.951	3/18/2018	0.7717
3/20/2018	0.956	3/19/2018	0.771
3/21/2018	0.9486	3/20/2018	0.769
3/22/2018	0.9465	3/21/2018	0.7776
3/23/2018	0.9469	3/22/2018	0.7695
3/24/2018	0.9469	3/23/2018	0.7701
3/25/2018	0.9471	3/24/2018	0.7701

3/26/2018	0.945	3/25/2018	0.771
3/27/2018	0.9463	3/26/2018	0.7756
3/28/2018	0.9566	3/27/2018	0.7689
3/29/2018	0.9562	3/28/2018	0.7661
3/30/2018	0.9532	3/29/2018	0.7686
3/31/2018	0.9532	3/30/2018	0.7683
4/1/2018	0.9546	3/31/2018	0.7683
4/2/2018	0.9551	4/1/2018	0.7684
4/3/2018	0.9584	4/2/2018	0.7653
4/4/2018	0.9602	4/3/2018	0.7683
4/5/2018	0.9621	4/4/2018	0.7718
4/6/2018	0.9587	4/5/2018	0.7668
4/7/2018	0.9587	4/6/2018	0.7675
4/8/2018	0.9593	4/7/2018	0.7675
4/9/2018	0.9561	4/8/2018	0.7681
4/10/2018	0.9564	4/9/2018	0.77
4/11/2018	0.9574	4/10/2018	0.7765
4/12/2018	0.9623	4/11/2018	0.7766
4/13/2018	0.9618	4/12/2018	0.7758
4/14/2018	0.9618	4/13/2018	0.7768
4/15/2018	0.9631	4/14/2018	0.7768
4/16/2018	0.9595	4/15/2018	0.7774
4/17/2018	0.9666	4/16/2018	0.7774
4/18/2018	0.9686	4/17/2018	0.7768
4/19/2018	0.9716	4/18/2018	0.779
4/20/2018	0.9745	4/19/2018	0.7724
4/21/2018	0.9745	4/20/2018	0.7671
4/22/2018	0.976	4/21/2018	0.7671
4/23/2018	0.978	4/22/2018	0.766
4/24/2018	0.9788	4/23/2018	0.7603
4/25/2018	0.9826	4/24/2018	0.7609
4/26/2018	0.989	4/25/2018	0.7571
4/27/2018	0.9873	4/26/2018	0.7558
4/28/2018	0.9873	4/27/2018	0.7583
4/29/2018	0.9882	4/28/2018	0.7583
4/30/2018	0.9908	4/29/2018	0.7575
5/1/2018	0.9966	4/30/2018	0.7534
5/2/2018	0.9992	5/1/2018	0.7485
5/3/2018	0.9973	5/2/2018	0.7488
5/4/2018	0.9994	5/3/2018	0.7529
5/5/2018	0.9994	5/4/2018	0.7542
5/6/2018	1.0003	5/5/2018	0.7542
5/7/2018	1.0017	5/6/2018	0.7528
5/8/2018	1.0012	5/7/2018	0.752

5/9/2018	1.0055	5/8/2018	0.7449
5/10/2018	1.0031	5/9/2018	0.7459
5/11/2018	0.9997	5/10/2018	0.7527
5/12/2018	0.9997	5/11/2018	0.7547
5/13/2018	1	5/12/2018	0.7547
5/14/2018	0.9998	5/13/2018	0.7552
5/15/2018	1.0014	5/14/2018	0.7528
5/16/2018	1.0006	5/15/2018	0.7469
5/17/2018	1.0017	5/16/2018	0.752
5/18/2018	0.9972	5/17/2018	0.7509
5/19/2018	0.9972	5/18/2018	0.7513
5/20/2018	0.9979	5/19/2018	0.7513
5/21/2018	0.9968	5/20/2018	0.7525
5/22/2018	0.992	5/21/2018	0.7584
5/23/2018	0.9943	5/22/2018	0.7583
5/24/2018	0.9915	5/23/2018	0.7568
5/25/2018	0.9896	5/24/2018	0.7574
5/26/2018	0.9896	5/25/2018	0.7557
5/27/2018	0.9921	5/26/2018	0.7557
5/28/2018	0.9935	5/27/2018	0.7557
5/29/2018	0.9907	5/28/2018	0.7547
5/30/2018	0.9886	5/29/2018	0.7484
5/31/2018	0.9849	5/30/2018	0.7572
6/1/2018	0.988	5/31/2018	0.7564
6/2/2018	0.988	6/1/2018	0.7571
6/3/2018	0.9887	6/2/2018	0.7571
6/4/2018	0.9882	6/3/2018	0.757
6/5/2018	0.9843	6/4/2018	0.7653
6/6/2018	0.986	6/5/2018	0.7625
6/7/2018	0.9808	6/6/2018	0.7665
6/8/2018	0.9846	6/7/2018	0.7618
6/9/2018	0.9846	6/8/2018	0.7604
6/10/2018	0.9848	6/9/2018	0.7604
6/11/2018	0.9864	6/10/2018	0.7602
6/12/2018	0.987	6/11/2018	0.7606
6/13/2018	0.9847	6/12/2018	0.7575
6/14/2018	0.9969	6/13/2018	0.7573
6/15/2018	0.9974	6/14/2018	0.7468
6/16/2018	0.9974	6/15/2018	0.7443
6/17/2018	0.9977	6/16/2018	0.7443
6/18/2018	0.9942	6/17/2018	0.7442
6/19/2018	0.9941	6/18/2018	0.7404
6/20/2018	0.9961	6/19/2018	0.739
6/21/2018	0.9916	6/20/2018	0.7373

6/22/2018	0.9876	6/21/2018	0.7381
6/23/2018	0.9876	6/22/2018	0.7445
6/24/2018	0.9879	6/23/2018	0.7445
6/25/2018	0.987	6/24/2018	0.744
6/26/2018	0.991	6/25/2018	0.7412
6/27/2018	0.9968	6/26/2018	0.7393
6/28/2018	0.9976	6/27/2018	0.7343
6/29/2018	0.9903	6/28/2018	0.7347
6/30/2018	0.9903	6/29/2018	0.7406
7/1/2018	0.9903	6/30/2018	0.7406
7/2/2018	0.9933	7/1/2018	0.74
7/3/2018	0.9921	7/2/2018	0.7339
7/4/2018	0.9924	7/3/2018	0.738
7/5/2018	0.9932	7/4/2018	0.7383
7/6/2018	0.9893	7/5/2018	0.7388
7/7/2018	0.9893	7/6/2018	0.7434
7/8/2018	0.9893	7/7/2018	0.7434
7/9/2018	0.9914	7/8/2018	0.7437
7/10/2018	0.9926	7/9/2018	0.7471
7/11/2018	0.9955	7/10/2018	0.7417
7/12/2018	1.0028	7/11/2018	0.7366
7/13/2018	1.0014	7/12/2018	0.7408
7/14/2018	1.0013	7/13/2018	0.7427
7/15/2018	1.0022	7/14/2018	0.7427
7/16/2018	0.9969	7/15/2018	0.7421
7/17/2018	1.0003	7/16/2018	0.7415
7/18/2018	0.9988	7/17/2018	0.7378
7/19/2018	0.9987	7/18/2018	0.7401
7/20/2018	0.9919	7/19/2018	0.7364
7/21/2018	0.9919	7/20/2018	0.7427
7/22/2018	0.9919	7/21/2018	0.7427
7/23/2018	0.9932	7/22/2018	0.7427
7/24/2018	0.9935	7/23/2018	0.7381
7/25/2018	0.991	7/24/2018	0.7428
7/26/2018	0.994	7/25/2018	0.7459
7/27/2018	0.994	7/26/2018	0.738
7/28/2018	0.994	7/27/2018	0.7407
7/29/2018	0.994	7/28/2018	0.7407
7/30/2018	0.9882	7/29/2018	0.7399
7/31/2018	0.9905	7/30/2018	0.7407
8/1/2018	0.9917	7/31/2018	0.7419
8/2/2018	0.9955	8/1/2018	0.7405
8/3/2018	0.9942	8/2/2018	0.736
8/4/2018	0.9942	8/3/2018	0.7401

8/5/2018	0.9945	8/4/2018	0.7401
8/6/2018	0.9964	8/5/2018	0.7396
8/7/2018	0.9952	8/6/2018	0.7387
8/8/2018	0.9932	8/7/2018	0.7423
8/9/2018	0.994	8/8/2018	0.7427
8/10/2018	0.9955	8/9/2018	0.7372
8/11/2018	0.9955	8/10/2018	0.7303
8/12/2018	0.9946	8/11/2018	0.7303
8/13/2018	0.9934	8/12/2018	0.7288
8/14/2018	0.9942	8/13/2018	0.7266
8/15/2018	0.9935	8/14/2018	0.7237
8/16/2018	0.9974	8/15/2018	0.7236
8/17/2018	0.9956	8/16/2018	0.7259
8/18/2018	0.9956	8/17/2018	0.7316
8/19/2018	0.9952	8/18/2018	0.7316
8/20/2018	0.9905	8/19/2018	0.7308
8/21/2018	0.9844	8/20/2018	0.7337
8/22/2018	0.9833	8/21/2018	0.7359
8/23/2018	0.9863	8/22/2018	0.7341
8/24/2018	0.9833	8/23/2018	0.7245
8/25/2018	0.9833	8/24/2018	0.7326
8/26/2018	0.9823	8/25/2018	0.7326
8/27/2018	0.9795	8/26/2018	0.7344
8/28/2018	0.9767	8/27/2018	0.7348
8/29/2018	0.9705	8/28/2018	0.7341
8/30/2018	0.9688	8/29/2018	0.7312
8/31/2018	0.969	8/30/2018	0.7261
9/1/2018	0.969	8/31/2018	0.7191
9/2/2018	0.9695	9/1/2018	0.7191
9/3/2018	0.9693	9/2/2018	0.7191
9/4/2018	0.9739	9/3/2018	0.7208
9/5/2018	0.9712	9/4/2018	0.7183
9/6/2018	0.9655	9/5/2018	0.7196
9/7/2018	0.9692	9/6/2018	0.719
9/8/2018	0.9692	9/7/2018	0.7109
9/9/2018	0.9688	9/8/2018	0.7107
9/10/2018	0.9749	9/9/2018	0.7115
9/11/2018	0.9731	9/10/2018	0.7109
9/12/2018	0.9702	9/11/2018	0.711
9/13/2018	0.9653	9/12/2018	0.717
9/14/2018	0.9675	9/13/2018	0.7195
9/15/2018	0.9675	9/14/2018	0.7151
9/17/2018	0.9625	9/15/2018	0.7151
9/18/2018	0.9639	9/17/2018	0.7155

9/19/2018	0.9676	9/18/2018	0.7231
9/20/2018	0.9589	9/19/2018	0.7259
9/21/2018	0.9589	9/20/2018	0.729
9/22/2018	0.9589	9/21/2018	0.7301
9/24/2018	0.9648	9/22/2018	0.7301
9/25/2018	0.9655	9/24/2018	0.7252
9/26/2018	0.9649	9/25/2018	0.7249
9/27/2018	0.9767	9/26/2018	0.7264
9/28/2018	0.982	9/27/2018	0.7206
9/29/2018	0.982	9/28/2018	0.7224
10/1/2018	0.9838	9/29/2018	0.7224
10/2/2018	0.9839	10/1/2018	0.7224
10/3/2018	0.9911	10/2/2018	0.7188
10/4/2018	0.9917	10/3/2018	0.7107
10/5/2018	0.9919	10/4/2018	0.7079
10/6/2018	0.9919	10/5/2018	0.7057
10/8/2018	0.9923	10/6/2018	0.7057
10/9/2018	0.9915	10/8/2018	0.7076
10/10/2018	0.9892	10/9/2018	0.7104
10/11/2018	0.9897	10/10/2018	0.7065
10/12/2018	0.9919	10/11/2018	0.7123
10/13/2018	0.9919	10/12/2018	0.7115
10/15/2018	0.9869	10/13/2018	0.7115
10/16/2018	0.9905	10/15/2018	0.7138
10/17/2018	0.9953	10/16/2018	0.7143
10/18/2018	0.9958	10/17/2018	0.7109
10/19/2018	0.996	10/18/2018	0.7099
10/20/2018	0.996	10/19/2018	0.712
10/22/2018	0.9961	10/20/2018	0.712
10/23/2018	0.9949	10/22/2018	0.7078
10/24/2018	0.9969	10/23/2018	0.7084
10/25/2018	0.9997	10/24/2018	0.7066
10/26/2018	0.997	10/25/2018	0.708
10/27/2018	0.997	10/26/2018	0.709
10/29/2018	1.0019	10/27/2018	0.709
10/30/2018	1.0052	10/29/2018	0.7059
10/31/2018	1.0082	10/30/2018	0.7099
11/1/2018	1.0023	10/31/2018	0.7079
11/2/2018	1.0019	11/1/2018	0.7201
11/3/2018	1.0019	11/2/2018	0.721
11/5/2018	1.004	11/3/2018	0.721
11/6/2018	1.0028	11/5/2018	0.7213
11/7/2018	1.002	11/6/2018	0.7235
11/8/2018	1.0059	11/7/2018	0.7273

11/9/2018	1.0055	11/8/2018	0.7261
11/10/2018	1.0055	11/9/2018	0.723
11/12/2018	1.0106	11/10/2018	0.723
11/13/2018	1.007	11/12/2018	0.7176
11/14/2018	1.0064	11/13/2018	0.7221
11/15/2018	1.0067	11/14/2018	0.7232
11/16/2018	0.9999	11/15/2018	0.7278
11/17/2018	0.9999	11/16/2018	0.7331
11/19/2018	0.9937	11/17/2018	0.7331
11/20/2018	0.9952	11/19/2018	0.7292
11/21/2018	0.9945	11/20/2018	0.7203
11/22/2018	0.9941	11/21/2018	0.7261
11/23/2018	0.9972	11/22/2018	0.7254
11/24/2018	0.9972	11/23/2018	0.7237
11/26/2018	0.9982	11/24/2018	0.7237
11/27/2018	0.9986	11/26/2018	0.7219
11/28/2018	0.9936	11/27/2018	0.7226
11/29/2018	0.9961	11/28/2018	0.7304
11/30/2018	0.9984	11/29/2018	0.7314
12/1/2018	0.9984	11/30/2018	0.7316
12/3/2018	0.9981	12/1/2018	0.7316
12/4/2018	0.9975	12/3/2018	0.7357
12/5/2018	0.9975	12/4/2018	0.7338
12/6/2018	0.993	12/5/2018	0.7271
12/7/2018	0.9905	12/6/2018	0.7231
12/8/2018	0.9905	12/7/2018	0.7201
12/10/2018	0.9901	12/8/2018	0.7201
12/11/2018	0.9933	12/10/2018	0.7191
12/12/2018	0.9928	12/11/2018	0.7204
12/13/2018	0.9941	12/12/2018	0.7216
12/14/2018	0.9981	12/13/2018	0.7222
12/15/2018	0.9981	12/14/2018	0.7182
12/17/2018	0.9931	12/15/2018	0.7182
12/18/2018	0.9923	12/17/2018	0.7178
12/19/2018	0.9944	12/18/2018	0.7185
12/20/2018	0.987	12/19/2018	0.7117
12/21/2018	0.9951	12/20/2018	0.7112
12/22/2018	0.9934	12/21/2018	0.7034
12/24/2018	0.9864	12/22/2018	0.7033
12/25/2018	0.9876	12/24/2018	0.7053
12/26/2018	0.9955	12/25/2018	0.7037
12/27/2018	0.9882	12/26/2018	0.7066
12/28/2018	0.9843	12/27/2018	0.7031
12/29/2018	0.9843	12/28/2018	0.7044

12/31/2018	0.9838	12/29/2018	0.7044
1/1/2019	0.9815	12/31/2018	0.704
1/2/2019	0.9887	1/1/2019	0.7045
1/3/2019	0.987	1/2/2019	0.6875
1/4/2019	0.9865	1/3/2019	0.7003
1/5/2019	0.9865	1/4/2019	0.7122
1/7/2019	0.9797	1/5/2019	0.7122
1/8/2019	0.9816	1/7/2019	0.7145
1/9/2019	0.9742	1/8/2019	0.7139
1/10/2019	0.9841	1/9/2019	0.7174
1/11/2019	0.9841	1/10/2019	0.7184
1/12/2019	0.9841	1/11/2019	0.7222
1/14/2019	0.981	1/12/2019	0.7222
1/15/2019	0.9879	1/14/2019	0.7194
1/16/2019	0.9901	1/15/2019	0.7201
1/17/2019	0.9934	1/16/2019	0.7171
1/18/2019	0.9958	1/17/2019	0.7188
1/19/2019	0.9958	1/18/2019	0.7168
1/21/2019	0.9974	1/19/2019	0.7168
1/22/2019	0.9973	1/21/2019	0.7159
1/23/2019	0.9948	1/22/2019	0.7122
1/24/2019	0.9964	1/23/2019	0.714
1/25/2019	0.993	1/24/2019	0.7095
1/26/2019	0.993	1/25/2019	0.719
1/28/2019	0.9917	1/26/2019	0.719
1/29/2019	0.9947	1/28/2019	0.7161
1/30/2019	0.994	1/29/2019	0.7152
1/31/2019	0.9944	1/30/2019	0.7243
2/1/2019	0.9957	1/31/2019	0.7273
2/2/2019	0.9957	2/1/2019	0.7253
2/4/2019	0.9977	2/2/2019	0.7253
2/5/2019	0.9999	2/4/2019	0.722
2/6/2019	1.0022	2/5/2019	0.7234
2/7/2019	1.0023	2/6/2019	0.7112
2/8/2019	1.0003	2/7/2019	0.7101
2/9/2019	1.0003	2/8/2019	0.7114
2/11/2019	1.0041	2/9/2019	0.7114
2/12/2019	1.0062	2/11/2019	0.7059
2/13/2019	1.0094	2/12/2019	0.7095
2/14/2019	1.005	2/13/2019	0.7088
2/15/2019	1.0053	2/14/2019	0.7104
2/16/2019	1.0053	2/15/2019	0.7147
2/18/2019	1.0046	2/16/2019	0.7147
2/19/2019	1.0012	2/18/2019	0.7129

2/20/2019	1.0001	2/19/2019	0.7164
2/21/2019	1.0009	2/20/2019	0.7167
2/22/2019	1.0005	2/21/2019	0.7094
2/23/2019	1.0005	2/22/2019	0.7129
2/25/2019	1.0005	2/23/2019	0.7129
2/26/2019	0.9997	2/25/2019	0.717
2/27/2019	1.0009	2/26/2019	0.7189
2/28/2019	0.998	2/27/2019	0.7139
3/1/2019	0.9989	2/28/2019	0.71
3/2/2019	0.9989	3/1/2019	0.7083
3/4/2019	0.999	3/2/2019	0.7083
3/5/2019	1.0042	3/4/2019	0.7088
3/6/2019	1.0048	3/5/2019	0.7076
3/7/2019	1.0111	3/6/2019	0.7029
3/8/2019	1.008	3/7/2019	0.7015
3/9/2019	1.008	3/8/2019	0.7052
3/11/2019	1.0099	3/9/2019	0.7046
3/12/2019	1.0073	3/11/2019	0.7071
3/13/2019	1.0031	3/12/2019	0.7077
3/14/2019	1.0035	3/13/2019	0.7095
3/15/2019	1.0016	3/14/2019	0.7066
3/16/2019	1.0016	3/15/2019	0.7091
3/18/2019	1.0014	3/16/2019	0.7091
3/19/2019	0.9988	3/18/2019	0.7096
3/20/2019	0.9912	3/19/2019	0.709
3/21/2019	0.9917	3/20/2019	0.7128
3/22/2019	0.9932	3/21/2019	0.7117
3/23/2019	0.9932	3/22/2019	0.7082
3/25/2019	0.9921	3/23/2019	0.7082
3/26/2019	0.9938	3/25/2019	0.7111
3/27/2019	0.9946	3/26/2019	0.7138
3/28/2019	0.9949	3/27/2019	0.7085
3/29/2019	0.9948	3/28/2019	0.7081
3/30/2019	0.9948	3/29/2019	0.7086
4/1/2019	0.9992	3/30/2019	0.7086
4/2/2019	0.9981	4/1/2019	0.7115
4/3/2019	0.9975	4/2/2019	0.7061
4/4/2019	0.9999	4/3/2019	0.7117
4/5/2019	1.0001	4/4/2019	0.7113
4/6/2019	1.0001	4/5/2019	0.7107
4/8/2019	0.999	4/6/2019	0.7107
4/9/2019	0.9997	4/8/2019	0.712
4/10/2019	1.0023	4/9/2019	0.7124
4/11/2019	1.0026	4/10/2019	0.7169

4/12/2019	1.0021	4/11/2019	0.7122
4/13/2019	1.0021	4/12/2019	0.7166
4/15/2019	1.0039	4/13/2019	0.7166
4/16/2019	1.0078	4/15/2019	0.717
4/17/2019	1.0107	4/16/2019	0.7161
4/18/2019	1.0151	4/17/2019	0.7174
4/19/2019	1.0146	4/18/2019	0.7151
4/20/2019	1.0146	4/19/2019	0.7157
4/22/2019	1.0154	4/20/2019	0.7157
4/23/2019	1.0202	4/22/2019	0.7139
4/24/2019	1.0201	4/23/2019	0.7096
4/25/2019	1.02	4/24/2019	0.7015
4/26/2019	1.0199	4/25/2019	0.7019
4/27/2019	1.0199	4/26/2019	0.7038
4/29/2019	1.0193	4/27/2019	0.7038
4/30/2019	1.0192	4/29/2019	0.7056
5/1/2019	1.0171	4/30/2019	0.7043
5/2/2019	1.0193	5/1/2019	0.7019
5/3/2019	1.0169	5/2/2019	0.6999
5/4/2019	1.0169	5/3/2019	0.7021
5/6/2019	1.0174	5/4/2019	0.7021
5/7/2019	1.0195	5/6/2019	0.699
5/8/2019	1.0204	5/7/2019	0.7011
5/9/2019	1.0151	5/8/2019	0.6994
5/10/2019	1.0117	5/9/2019	0.6986
5/11/2019	1.0117	5/10/2019	0.7001
5/13/2019	1.0051	5/11/2019	0.7001
5/14/2019	1.0085	5/13/2019	0.6943
5/15/2019	1.0083	5/14/2019	0.6943
5/16/2019	1.0101	5/15/2019	0.6928
5/17/2019	1.0109	5/16/2019	0.6892
5/18/2019	1.0109	5/17/2019	0.6862
5/20/2019	1.0083	5/18/2019	0.6862
5/21/2019	1.011	5/20/2019	0.691
5/22/2019	1.0091	5/21/2019	0.6885
5/23/2019	1.0031	5/22/2019	0.6881
5/24/2019	1.0018	5/23/2019	0.69
5/25/2019	1.0018	5/24/2019	0.6925
5/27/2019	1.0038	5/25/2019	0.6925
5/28/2019	1.0072	5/27/2019	0.692
5/29/2019	1.0081	5/28/2019	0.6923
5/30/2019	1.0077	5/29/2019	0.6918
5/31/2019	0.9998	5/30/2019	0.6912
6/1/2019	0.9998	5/31/2019	0.6942

6/3/2019	0.9922	6/1/2019	0.6942
6/4/2019	0.9924	6/3/2019	0.6975
6/5/2019	0.994	6/4/2019	0.699
6/6/2019	0.9912	6/5/2019	0.6969
6/7/2019	0.9875	6/6/2019	0.6976
6/8/2019	0.9875	6/7/2019	0.6999
6/10/2019	0.9896	6/8/2019	0.6999
6/11/2019	0.9924	6/10/2019	0.6961
6/12/2019	0.9952	6/11/2019	0.696
6/13/2019	0.9937	6/12/2019	0.6931
6/14/2019	0.9993	6/13/2019	0.6915
6/15/2019	0.9993	6/14/2019	0.6873
6/17/2019	0.9987	6/15/2019	0.6873
6/18/2019	1.0004	6/17/2019	0.6855
6/19/2019	0.9928	6/18/2019	0.6877
6/20/2019	0.9813	6/19/2019	0.6887
6/21/2019	0.9751	6/20/2019	0.692
6/22/2019	0.9751	6/21/2019	0.6932
6/24/2019	0.972	6/22/2019	0.6932
6/25/2019	0.975	6/24/2019	0.6966
6/26/2019	0.9777	6/25/2019	0.6957
6/27/2019	0.9769	6/26/2019	0.6985
6/28/2019	0.9765	6/27/2019	0.7005
6/29/2019	0.9765	6/28/2019	0.7022
7/2/2019	0.9854	6/29/2019	0.7022
7/3/2019	0.9861	7/2/2019	0.6994
7/4/2019	0.9845	7/3/2019	0.7035
7/5/2019	0.9919	7/4/2019	0.7027
7/6/2019	0.9919	7/5/2019	0.6994
7/8/2019	0.9939	7/6/2019	0.6986
7/9/2019	0.9936	7/8/2019	0.6973
7/10/2019	0.9883	7/9/2019	0.6928
7/11/2019	0.9899	7/10/2019	0.6966
7/12/2019	0.9841	7/11/2019	0.6974
7/13/2019	0.9841	7/12/2019	0.7021
7/15/2019	0.9842	7/13/2019	0.7021
7/16/2019	0.9881	7/15/2019	0.7041
7/17/2019	0.987	7/16/2019	0.7013
7/18/2019	0.9834	7/17/2019	0.7011
7/19/2019	0.9818	7/18/2019	0.7058
7/20/2019	0.9818	7/19/2019	0.704
7/22/2019	0.9824	7/20/2019	0.704
7/23/2019	0.9852	7/22/2019	0.7033
7/24/2019	0.9846	7/23/2019	0.7002

7/25/2019	0.9906	7/24/2019	0.6977
7/26/2019	0.9936	7/25/2019	0.6952
7/27/2019	0.9936	7/26/2019	0.6913
7/29/2019	0.9916	7/27/2019	0.6913
7/30/2019	0.9901	7/29/2019	0.6904
7/31/2019	0.9933	7/30/2019	0.6874
8/1/2019	0.9906	7/31/2019	0.6848
8/2/2019	0.9822	8/1/2019	0.6799
8/3/2019	0.9822	8/2/2019	0.6802
8/5/2019	0.972	8/3/2019	0.6802
8/6/2019	0.9755	8/5/2019	0.6765
8/7/2019	0.9748	8/6/2019	0.6764
8/8/2019	0.9739	8/7/2019	0.6762
8/9/2019	0.9718	8/8/2019	0.6799
8/10/2019	0.9718	8/9/2019	0.6787
8/12/2019	0.969	8/10/2019	0.6787
8/13/2019	0.9759	8/12/2019	0.6751
8/14/2019	0.9732	8/13/2019	0.6796
8/15/2019	0.9768	8/14/2019	0.6753
8/16/2019	0.9784	8/15/2019	0.6775
8/17/2019	0.9784	8/16/2019	0.678
8/19/2019	0.9814	8/17/2019	0.678
8/20/2019	0.978	8/19/2019	0.6765
8/21/2019	0.982	8/20/2019	0.6777
8/22/2019	0.9836	8/21/2019	0.6783
8/23/2019	0.9745	8/22/2019	0.6758
8/24/2019	0.9745	8/23/2019	0.6753
8/26/2019	0.9793	8/24/2019	0.6753
8/27/2019	0.9814	8/26/2019	0.6774
8/28/2019	0.9812	8/27/2019	0.6753
8/29/2019	0.9866	8/28/2019	0.6737
8/30/2019	0.9901	8/29/2019	0.6729
8/31/2019	0.9901	8/30/2019	0.6738
9/2/2019	0.9907	8/31/2019	0.6738
9/3/2019	0.9871	9/2/2019	0.6715
9/4/2019	0.9808	9/3/2019	0.6762
9/5/2019	0.9859	9/4/2019	0.6796
9/6/2019	0.9875	9/5/2019	0.6813
9/7/2019	0.9875	9/6/2019	0.6847
9/9/2019	0.992	9/7/2019	0.6847
9/10/2019	0.9915	9/9/2019	0.6865
9/11/2019	0.9931	9/10/2019	0.6859
9/12/2019	0.9906	9/11/2019	0.6862
9/13/2019	0.9904	9/12/2019	0.6862

9/14/2019	0.9904	9/13/2019	0.6877
9/16/2019	0.9929	9/14/2019	0.6877
9/17/2019	0.9927	9/16/2019	0.6869
9/18/2019	0.9968	9/17/2019	0.6866
9/19/2019	0.9928	9/18/2019	0.6829
9/20/2019	0.9909	9/19/2019	0.6795
9/21/2019	0.9909	9/20/2019	0.6769
9/23/2019	0.9895	9/21/2019	0.6769
9/24/2019	0.9856	9/23/2019	0.6775
9/25/2019	0.9914	9/24/2019	0.6801
9/26/2019	0.9936	9/25/2019	0.6755
9/27/2019	0.9909	9/26/2019	0.675
9/28/2019	0.9909	9/27/2019	0.6765
9/30/2019	0.9976	9/28/2019	0.6765
10/1/2019	0.9932	9/30/2019	0.675
10/2/2019	0.997	10/1/2019	0.6702
10/3/2019	0.9984	10/2/2019	0.6705
10/4/2019	0.9954	10/3/2019	0.6747
10/5/2019	0.9954	10/4/2019	0.6771
10/7/2019	0.9945	10/5/2019	0.6771
10/8/2019	0.9926	10/7/2019	0.6733
10/9/2019	0.9923	10/8/2019	0.673
10/10/2019	0.9964	10/9/2019	0.6714
10/11/2019	0.9967	10/10/2019	0.6762
10/12/2019	0.9967	10/11/2019	0.6793
10/14/2019	0.9972	10/12/2019	0.6793
10/15/2019	0.9988	10/14/2019	0.6779
10/16/2019	0.9943	10/15/2019	0.6752
10/17/2019	0.9876	10/16/2019	0.6754
10/18/2019	0.9837	10/17/2019	0.6827
10/19/2019	0.9837	10/18/2019	0.6855
10/21/2019	0.986	10/19/2019	0.6855
10/22/2019	0.9893	10/21/2019	0.6867
10/23/2019	0.9905	10/22/2019	0.6858
10/24/2019	0.9923	10/23/2019	0.6852
10/25/2019	0.9945	10/24/2019	0.6816
10/26/2019	0.9945	10/25/2019	0.6822
10/28/2019	0.9948	10/26/2019	0.6822
10/29/2019	0.9943	10/28/2019	0.6838
10/30/2019	0.9892	10/29/2019	0.686
10/31/2019	0.9867	10/30/2019	0.69
11/1/2019	0.9866	10/31/2019	0.6889
11/2/2019	0.9866	11/1/2019	0.6909
11/4/2019	0.988	11/2/2019	0.6909

11/5/2019	0.9927	11/4/2019	0.6878
11/6/2019	0.9925	11/5/2019	0.6894
11/7/2019	0.995	11/6/2019	0.6884
11/8/2019	0.9974	11/7/2019	0.6892
11/9/2019	0.9974	11/8/2019	0.6859
11/11/2019	0.9935	11/9/2019	0.6859
11/12/2019	0.9928	11/11/2019	0.6848
11/13/2019	0.9898	11/12/2019	0.6842
11/14/2019	0.9881	11/13/2019	0.6837
11/15/2019	0.9899	11/14/2019	0.6785
11/16/2019	0.9899	11/15/2019	0.6811
11/18/2019	0.9893	11/16/2019	0.6811
11/19/2019	0.9909	11/18/2019	0.6807
11/20/2019	0.9906	11/19/2019	0.6825
11/21/2019	0.993	11/20/2019	0.6797
11/22/2019	0.9973	11/21/2019	0.6788
11/23/2019	0.9973	11/22/2019	0.6783
11/25/2019	0.9966	11/23/2019	0.6783
11/26/2019	0.9977	11/25/2019	0.6777
11/27/2019	0.9989	11/26/2019	0.6785
11/28/2019	0.9985	11/27/2019	0.6775
11/29/2019	1.0003	11/28/2019	0.6767
11/30/2019	1.0003	11/29/2019	0.6764
12/2/2019	0.9915	11/30/2019	0.6764
12/3/2019	0.9866	12/2/2019	0.6818
12/4/2019	0.989	12/3/2019	0.6848
12/5/2019	0.9873	12/4/2019	0.6849
12/6/2019	0.9911	12/5/2019	0.6832
12/7/2019	0.9911	12/6/2019	0.6843
12/9/2019	0.9878	12/7/2019	0.6843
12/10/2019	0.9844	12/9/2019	0.6825
12/11/2019	0.9826	12/10/2019	0.6809
12/12/2019	0.9845	12/11/2019	0.6871
12/13/2019	0.9841	12/12/2019	0.6928
12/14/2019	0.9841	12/13/2019	0.6877
12/16/2019	0.9832	12/14/2019	0.6877
12/17/2019	0.9801	12/16/2019	0.6876
12/18/2019	0.9804	12/17/2019	0.6848
12/19/2019	0.9783	12/18/2019	0.6854
12/20/2019	0.9828	12/19/2019	0.6884
12/21/2019	0.9828	12/20/2019	0.69
12/23/2019	0.9818	12/21/2019	0.69
12/24/2019	0.9808	12/23/2019	0.6915
12/25/2019	0.9799	12/24/2019	0.6924

12/26/2019	0.9812	12/25/2019	0.692
12/27/2019	0.9751	12/26/2019	0.6943
12/28/2019	0.9751	12/27/2019	0.6982
12/30/2019	0.9687	12/28/2019	0.6982
12/31/2019	0.9674	12/30/2019	0.7002
		12/31/2019	0.7016

